
Recipient ID 1683 Office of Civil Rights October 2024



CITY OF PHOENIX 2024 TITLE VI PROGRAM UPDATE

TABLE OF CONTENTS

CHAPTER 1: INTRODUCTION

- 1.1 Introduction
- 1.2 History of Public Transit in Phoenix
- 1.3 City of Phoenix Public Transit Department
 - Map 1: Phoenix Metropolitan Area
 - Table 1: Operating Budget & Positions Held Annually
- 1.4 Regional Fixed-Route Services
 - Map 2: Fixed-Route Service by Operator
- 1.5 Regional Light Rail Services
- 1.6 Tempe Streetcar Services
- 1.7 Other Regional Transit Services

CHAPTER 2: GENERAL REPORTING REQUIREMENTS

- 2.1 Title VI Policy Statement
- 2.2 Title VI Notices to the Public:
 - Figure 1: Know Your Rights (English)
 - Figure 2: Know Your Rights (Spanish)
 - Table 2: Public Transit Facility Locations
- 2.3 Title VI Complaint Procedures (English & Spanish)
- 2.4 Title VI Complaint Forms (English & Spanish)
- 2.5 Title VI Investigations, Lawsuits and ComplaintsTable 3: Title VI Complaints
- 2.6 Public Participation Plan

2.6.1 Public Outreach

- Table 4:Public Outreach Tools
- Table 5: Meetings and Canvassing
- Figure 3-6: Bus Route Service Change Samples
- Table 6: Email Sample
- Table 7: Social Media/Messaging Website Sample
- Figure 7: Social Media Messaging
- Table 8: Public Outreach Events
- 2.7 Language Assistance Plan
- 2.8 Membership of Non-Elected Committees and Councils
 - Table 9:
 City of Phoenix Citizen Transportation Commission

Figure 8: Minority Encouragement Letter

 Table 10
 Valley Metro Accessibility Advisory Group

2.9 Determination of Site or Location of Facilities

CHAPTER 3: SUBRECIPIENT MONITORING

- 3.1 Subrecipient Monitoring Overview
- 3.2 Compliance Team
 - Figure 9: Public Transit Compliance Team Organization Chart

Figure 10: Concurrence Letter Sample

Table 11: City of Phoenix Subrecipient List

CHAPTER 4: SYSTEM-WIDE SERVICE STANDARDS AND POLICIES

- 4.1 System-Wide Service Standards & Policies Overview
- 4.2 Service Standards
- 4.2.1 Vehicle Load Standard

Table 12: Vehicle Load Standard

4.2.2 Vehicle Headway Standard

Table 13: Vehicle Headway Standard

- 4.2.3 On-Time Performance Standard
- 4.2.4 Service Availability Standard
- 4.3 Service Policies
- 4.3.1 Distribution of Transit Amenity Policy
 - Table 14: Transit Amenities
- 4.3.2 Vehicle Assignment Policy

CHAPTER 5: DEMOGRAPHIC DATA AND MAPS

- 5.1 Demographic Data Overview
- 5.2 City of Phoenix Title VI Maps
 - Map 3: Valley Metro Service by Operator
 - Map 4: Transit Trip Generators
 - Map 5: Recent and Planned Improvements
 - Map 6: Valley Metro Service Minority Population
 - Map 7: Transit Trip Generators Minority Population
 - Map 8: Recent & Planned Improvements Minority Population
 - Map 9: Valley Metro Service Low Income Population
 - Map 10: Transit Trip Generators Low Income Population
 - Map 11: Recent & Planned Improvements Low Income Population

- Map 12: Phoenix Facilities Minority Population
- Map 13: Phoenix Facilities Low Income Population
- Table 15:
 Minority Population & Minority Percentage by Census Block Groups Chart
- 5.3 Valley Metro Origin & Destination Survey

CHAPTER 6: MONITORING TRANSIT SERVICE

- 6.1 Monitoring Transit Service Overview
- 6.2 City of Phoenix Title VI Service Monitoring Report

CHAPTER 7: SERVICE AND FARE CHANGES

- 7.1 Major Service Change Policy Overview
- 7.2 Major Service Change Policy Standards
- 7.3 Major Service Change Policy
- 7.4 Major Service Change Adverse Effect
- 7.5 Major Service Change Disparate Impact Policy
- 7.6 Major Service Change Disproportionate Burden Policy
- 7.7 Major Service Change Existing Routes Analysis
- 7.8 Major Service Change Route Addition/Expansion AnalysisTable 16: Equity Analysis Data
- 7.9 Major Service Change Service Exemptions
- 7.10 Major Service Change Definitions
- 7.11 Major Service Change Public Participation Procedures
- 7.12 Fare Equity Analysis
- 7.13 Fare Equity Policy Overview
- 7.14 Fare Equity Policy Standards
- 7.15 Fare Equity Data Analysis
- 7.16 Fare Equity Disparate Impact Policy
- 7.17 Fare Equity Disproportionate Burden Policy
- 7.18 Fate Equity Policy Exemptions
- 7.19 Fare Equity Policy Definitions
- 7.20 Fare Equity Policy Public Participatory Procedures
- 7.21 Fare Equity Analysis

CHAPTER 8: SECTION 5310 GRANT PLANNING AND ADMINISTRATION

- 8.1 5310 Grant Program Planning Overview
- 8.2 5310 Grant Planning Responsibilities
- 8.3 Planning Process Description

- 8.4 5310 Grant Program Administration
- 8.5 Award Process
- 8.6 Assistance to Potential Subrecipients
- 8.7 Record Retention
- 8.8 5310 Grant Demographics Maps
 - Map 14: 5310 Grant Service Area
 - Map 15: Hispanic or Latino Population
 - Map 16: Asian Population
 - Map 17: Black or African American Population
 - Map 18: Hawaiian and Other Pacific Islander Population
 - Map 19: Two or More Race Population
 - Map 20: American Indian and Alaska Native Population
 - Map 21: Other Populations
 - Map 22: White Population
- 8.9 Demographic Analysis

CHAPTER 9: BOARD APPROVAL OF THE TITLE VI PROGRAM PLAN

9.1 City of Phoenix Council Approval

CHAPTER 1 INTRODUCTION

SECTION 1.1 INTRODUCTION

According to Section 601 of Title VI of the Civil Rights Act of 1964:

"No person in the United States shall, on the grounds of race, color, or national origin, be excluded from participation in, be denied the benefits of, or be subjected to discrimination under any program or activity receiving federal financial assistance."

The Civil Rights Restoration Act of 1987 clarified the broad, institution-wide application of Title VI. Title VI covers all the operations of covered entities, regardless of whether specific portions of the covered program or activities receive Federal funding. The term "program or activity" refers to all operations of a department, agency, special purpose district, or government; or government entity that distributes assistance, and each such department or agency to which the assistance is extended, in the case of assistance to a State or local government (FTA C 4702.1B, Chap. II-1). The Federal Transit Administration (FTA), from which the City of Phoenix receives Federal funds, is required to fulfill the US Department of Transportation's (USDOT) Title VI regulations (49 CFR part 21).

The City of Phoenix is required to adopt a Title VI Program to ensure compliance with the requirements of Title VI. This document adheres to the guidelines and requirements outlined in FTA's Title VI Circular (FTA C 4702.1B).

SECTION 1.2 HISTORY OF PUBLIC TRANSIT IN PHOENIX

The City of Phoenix was incorporated on February 25, 1881. From 1887 to 1971, public transportation in Phoenix was operated by the City and a small variety of entrepreneurs. The City maintained ownership of the bus system from 1925 through 1959. Transit modes employed during this period included horse-drawn and electrically driven tracked trolleys and buses. However, a trolley barn fire in 1947 marked the end of rail service in Phoenix, leading to a complete transition to bus-based public transit.

In 1959, Tanner Bus Lines purchased the transit system from the City and operated it until 1966, when the American Transit Corporation (ATC), a St. Louis company, acquired the 109-bus system and rebranded it as the Phoenix Transit System.

By 1970, due to the lack of profitability, ATC petitioned the Arizona Corporation Commission to discontinue service in the Phoenix area by February 1971. The Commission, however, ordered the bus company to continue service until at least March 1, 1971.

On February 23, 1971, Phoenix agreed to subsidize ATC and pay a management fee to ensure the continued operation of the bus system. This management-style contract for operating transit service remained in place until 2010, when Phoenix transitioned to a cost-per-mile contract.

The City of Phoenix Public Transit Administration was established in 1972 as a function of the City Manager's Office.

In 1985, Maricopa County voters approved Proposition 300, which increased sales tax to fund regional freeway improvements and create the Regional Public Transportation Authority (RPTA). The proposition established a one-half cent sales tax to fund freeway construction with a portion, or \$5 million per year (adjusted annually for inflation), allocated as seed money for regional transit service expansion. The RPTA began expanding bus service in 1986, introducing express service from the east and west valleys, expanding local service, and launching an initial dial-a-ride service in the east valley.

In 1993, the RPTA Board of Directors adopted the name Valley Metro for the regional transit system. Today, all public transit services in the Phoenix region, including those operated by the City of Phoenix Public Transit Department, operate under the Valley Metro identity.

Public Transit services in the region today are funded through a combination of local, regional, and federal funds. Various cities in the Phoenix metropolitan area, including Phoenix, have sales taxes that are either partially or fully dedicated to transit.

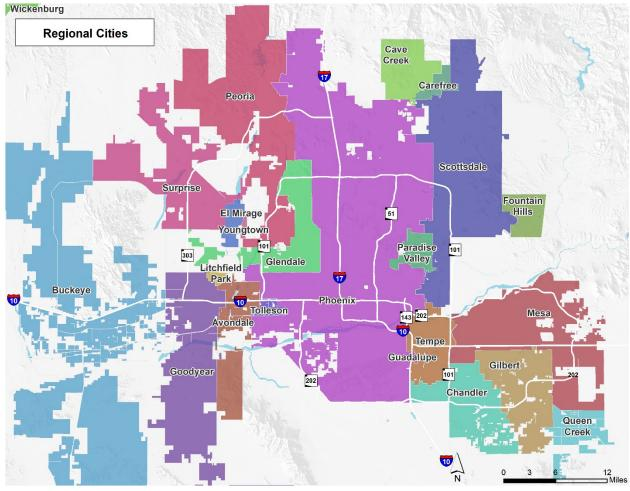
In 2000, Phoenix residents passed a four-tenths of a percent sales tax (T2000) to improve local bus service, commuter routes, light rail, neighborhood circulators, and more. T2000 was set to expire in 2020. In 2015, Phoenix voters approved a seven-tenths cent sales tax increase (T2050) to replace the T2000 tax. This tax is dedicated to funding bus and light rail expansions in Phoenix, as well as street improvements. The Transportation 2050 (T2050) plan places additional emphasis on street needs, including street maintenance, new pavement, bike lanes, sidewalks, and ADA accessibility.

SECTION 1.3 CITY OF PHOENIX PUBLIC TRANSIT AND VALLEY METRO

The Phoenix Public Transit Department is a member of a 19-agency regional transit system operating under the name Valley Metro.

In 1993, the Regional Public Transit Authority board adopted the name Valley Metro to represent the transit system in the Phoenix metropolitan area. Under the Valley Metro brand, local governments collaborated to fund the Valley-wide transit system that serves the public today.

Valley Metro Board member agencies include Avondale, Buckeye, Chandler, El Mirage, Fountain Hills, Gilbert, Glendale, Goodyear, Maricopa County, Mesa, Peoria, Phoenix, Queen Creek, Scottsdale, Surprise, Tempe, Tolleson, Wickenburg and Youngtown. This partnership ensures a cohesive and comprehensive transit network across the region.



MAP 1: PHOENIX METROPOLITAN AREA

The City of Phoenix is the primary recipient of federal funding for public transit in the region. As such, it is responsible for overseeing Valley Metro (RPTA), Valley Metro Rail (VMR), and all Valley Metro members who receive federal funding for public transit. Additionally, Phoenix oversees federal 5310 grant funding recipients, which supports transportation services for seniors and people with disabilities.

With an annual operating budget of \$335 million and an administrative staff of 127 positions, the Phoenix Public Transit Department oversees and monitors two fixed-route operating contracts with Transdev, which provides fixed-route transit services to Phoenix and neighboring cities. Additionally, the department oversees a contract with MV Transportation, which provides paratransit services within the City of Phoenix. The department also provides oversight for the entire system's service providers operating under the Valley Metro brand.

| | 2021-2022 | 2022-2023 | 2023-2024 |
|-------------------|---------------|---------------|-------------|
| Operating Expense | \$277,013,781 | \$293,260,282 | 334,840,200 |
| Total Positions | 121 | 127 | 127 |

TABLE 1: OPERATING BUDGET IN MILLIONS AND POSITIONS HELD ANNUALLY

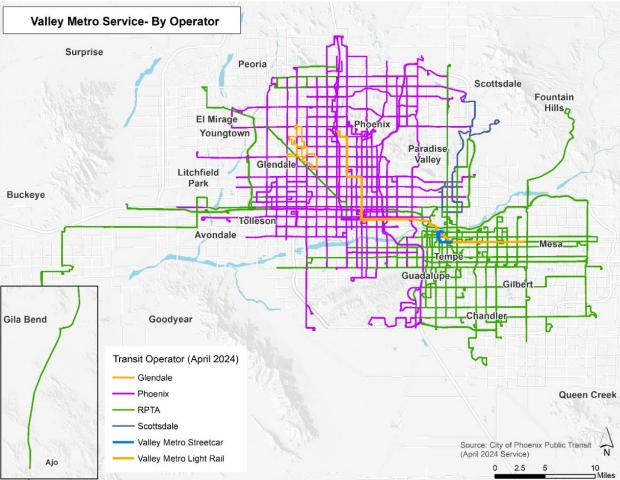
SECTION 1.4 FIXED ROUTE SERVICES PROVIDED IN THE REGION

As of April 2024, four different agencies either directly operate or contract bus service under the Valley Metro brand.

- The City of Glendale directly operates 3 circulator routes within its city boundaries.
- **The City of Scottsdale** contracts with RTW Management to operate 3 circulator routes within its city limits.
- **The Regional Public Transportation Authority (RPTA)** contracts with Keolis and Total Transit to operate 45 routes across the valley.
- **The City of Phoenix Public Transit Department** contracts with Transdev to operate 49 routes, servicing Phoenix and the surrounding cities in the region.

Overall, the four agencies provide a comprehensive array of transit services in the region, including 60 local routes, 19 commuter express routes, one limited stop peak route, one rural route, 19 Circulator routes, one light rail line, and one Streetcar line.

The City of Phoenix manages over 62 percent of the region's bus service. Phoenix operates 39 local routes, 6 commuter express routes (RAPID), and 4 circulators. With a transportation fleet of 516 buses, these routes deliver 21.2 million revenue miles of transit service within Phoenix and its neighboring cities.



MAP 2: FIXED-ROUTE SERVICE BY OPERATOR (REVENUE MILES BASED)

SECTION 1.5 LIGHT RAIL SERVICES PROVIDED IN THE REGION

Valley Metro Rail (VMR) contracts with Alternate Concept International (ACI) to operate the region's – light rail system. The system connects Phoenix, Tempe, and Mesa, providing seamless transit across the region. Valley Metro Rail operates 365 days a year, for over 20 hours each day.

SECTION 1.6 TEMPE STREETCAR SERVICES PROVIDED IN THE REGION

The Tempe Streetcar is the first modern streetcar line in the Valley. It serves one of the highest transit ridership centers in the region and connects riders to neighborhoods, major business centers, and regional events and destinations. The Streetcar travels on Mill and Ash Avenues from Rio Salado Parkway and Marina Heights to Dorsey Lane and Apache Boulevard and differs from light rail in that it shares the roadway with vehicle traffic. Streetcar vehicles are smaller than Light Rail trains and have capacity for 125 people, and travel as a single car. Streetcars arrive at stops every 15-20 minutes.

SECTION 1.7 OTHER TRANSIT SERVICES PROVIDED IN THE REGION

Paratransit

Four of the member cities branded as Valley Metro have coordinated and independently operates ADA Paratransit service. At a minimum, ADA Paratransit service is provided in all areas that are ³/₄ of a mile from local fixed-route bus service or light rail. These services provide regional trips throughout the Valley and local trips in the East Valley, designed to be comparable to fixed-route services. They are specifically for eligible individuals whose disabilities prevent them from using Valley Metro RPTA's fixed route or light rail services.

The Four different agencies that operate or contract out paratransit services under the Valley Metro brand, include:

- **The City of Phoenix** contracts with MV Transportation to provide paratransit trips within the city boundaries.
- **The City of Glendale** provides paratransit service within its city boundaries.
- The City of Peoria provides paratransit service within its city boundaries.
- **The Regional Public Transportation Authority (RPTA)** contracts with Total Transit to provide all other regional paratransit trips anywhere within ³/₄ of a mile from fixed-route bus service and light rail stations.

Vanpool Program

Vanpool is a Transportation Demand Management program designed to reduce traffic congestion in the region by providing commuters with alternatives to driving alone. A vanpool consists of a group of 6 to 15 people who commute to work together in a Valley Metro van. Each vanpool requires a primary and an alternate driver. Riders share the cost of operating the van by paying a monthly fare that covers insurance, maintenance, and roadside assistance. Valley Metro Vanpool helps people connect and share rides, join a vanpool, telecommute when possible, or even bicycle to work, offering flexible and eco-friendly commuting options.

CHAPTER 2: GENERAL REQUIREMENTS SECTION 2.1 TITLE VI POLICY STATEMENT



Title VI Policy Statement

The following policy statement supports the implementation of these activities:

The City of Phoenix Public Transit Department is committed to ensuring that no person is discriminated against on the grounds of color, race, or national origin as provided by Title VI of the Civil Rights Act of 1964 and related legislation. Specifically, Title VI asserts that, "No person in the United States shall, on the grounds of race, color, or national origin, be excluded from participation in, be denied the benefits of, or be subjected to discrimination under any program or activity receiving federal financial assistance."

The City of Phoenix Public Transit Department strives to ensure nondiscrimination in all its programs and activities, whether those programs and activities are federally funded or not. As a primary recipient of federal funding, the City of Phoenix Public Transit Department is responsible for initiating and monitoring Title VI activities, preparing required reports, and other responsibilities as required by the U.S. Department of Justice under 28 Code of Federal Regulations (CFR) § 42.401 *et seq.* and 28 CFR § 50.3. The U.S. Department of Transportation Title VI implementing regulations can be found at 49 CFR part 21.

Jesús Sapien Public Transit Director

4/8/24 Date

SECTION 2.2 TITLE VI NOTICE TO THE PUBLIC

The following notice is posted on the City of Phoenix Public Transit Department website at: <u>https://phoenix.gov/publictransit/title-vi-notice</u>. Additionally, notices are posted in all transit vehicles (including fixed-route buses, express buses, light rail trains, dial-a-ride, and circulators), as well as transit centers, and administrative offices. Table 2 lists the specific locations where these postings are displayed.

The Civil Rights Public Notice has been translated into Spanish, as identified in the City of Phoenix's Language Assistance Plan. The Civil Rights Policy on the City of Phoenix's website has also been translated into Spanish using a Microsoft Translate Web Widget. This widget allows the website to be translated into multiple languages.

Requesting Information

To request information about the City of Phoenix or Valley Metro Title VI Policy, or to request information in alternative formats or languages, please contact Customer Service at <u>csr@valleymetro.org</u> or phone: (602) 253-5000, TTY: (602) 251-2039.

FIGURE 1: TITLE VI NOTICE TO THE PUBLIC (ENGLISH)

Know Your Rights

The City of Phoenix, Valley Metro and local cities provide their services and programs without regard to race, color and national origin in accordance with Title VI of the Civil Rights Act.

All agencies are committed to practicing nondiscrimination and any person who believes they have been aggrieved by any unlawful discriminatory practice under Title VI may file a complaint.

For more information on the civil rights programs and how to file a complaint, contact Valley Metro Customer Service at 602.253.5000, email *csr@valleymetro.org* or visit *www.phoenix.gov/publictransit* or the office at 302 N. 1st Avenue, Phoenix, AZ 85003.



Interior vehicle notice (English)

FIGURE 2: TITLE VI NOTICE TO THE PUBLIC (SPANISH)

Conozca Sus Derechos

La Ciudad de Phoenix, Valley Metro y las cuidades locales proveen sus servicios y programas sin considerar raza, color y origen nacional en conformidad con el Título VI del Decreto de los Derechos Civiles.

Ambas agencias están comprometidas a no discriminar en sus prácticas y cualquier persona que crea que ha sido agraviada por cualquier práctica discriminatoria ilegal bajo el Título VI puede registrar una queja.

Para más información sobre los programas de los derechos civiles y cómo registrar una queja, comuníquese con el Servicio al Cliente de Valley Metro al 602.253.5000 ó por correo electrónico a *csr@valleymetro.org*; o visite *www.phoenix.gov/publictransit* ó la oficina en 302 N. 1st Avenue, Phoenix, AZ 85003.





Interior vehicle notice (Spanish)

TABLE 2: PUBLIC TRANSIT FACILITY LOCATIONS

| | | Facility Type | | Year Built | Site Size (acre) | Building (sq. ft.) |
|-----------------------------------------------------------------------------|-------------|------------------|-------------------|---------------|------------------------|-----------------------|
| Facility | Zip Code | Admin Office | Transit Center | | | |
| 19 th Ave/Montebello Transit Center** 1825 W. Montebello Ave. | 85015 | | х | 2008 | 10.19 | 334 |
| 302 Building (PTD Headquarters) 302 N. First Avenue | 85003 | х | | 1989 | 30,100 SF | 107,318 |
| Central Station Customer Service Center* 300 N. Central Avenue | 85003 | | Х | 1997 | 2.6 | 2,700 |
| Desert Sky Mall Transit Center** 7887 W. Thomas Road | 85033 | | Х | 2015 | 4.06 | 1,624 |
| Ed Pastor Transit Center 10 W. Broadway | 85041 | | Х | 2003 | 4.4 | 4,200 |
| Paradise Valley Mall Transit Center** 4623 E. Paradise Valley Pkwy N | 85032 | | Х | 1990 | 1.0 | 153 |
| Sunnyslope Transit Center 8927 N. Third Street | 85020 | | х | 1989 | 1.8 | 226 |
| Thelda Williams Transit Center** 9804 N. Metro Pkwy E. | 85051 | | х | 2024 | 2.04 | 334 |

*Central Station is being redeveloped, customers are temporarily being served at PTD Headquarters. **Transit Center does not have a public customer service counter at this location.

Title VI Complaint Procedures

What is Title VI?

Title VI is a section of the Civil Rights Act of 1964 which requires that "no person in the United States shall, on the grounds of race, color or national origin, be excluded from participation in, be denied the benefits of, or be subjected to discrimination under any program or activity receiving federal financial assistance."

How do I file a complaint?

Any person who believes that he or she has been excluded from participation in, been denied the benefits of, or otherwise subjected to unlawful discrimination under any Valley Metro or City of Phoenix service, program or activity, and believes the discrimination is based upon race, color or national origin, may file a formal complaint with Valley Metro Customer Service or directly with the City of Phoenix. This antidiscrimination protection also extends to the activities and programs of Valley Metro's and City of Phoenix's third-party Transit Service Provider (TSP) contractors. Valley Metro and the City of Phoenix use the Customer Assistance System (CAS) to capture all complaints received for the regional transit system. Any such complaint must be filed within 180 days of the alleged discriminatory act (or latest occurrence).

To submit a complaint online, complete the online complaint form at the following link: www.valleymetro.org/form/title-vi-complaint-form

Complaints can also be submitted in writing using the Title VI complaint form, or by calling Customer Service at (602) 253-5000, TTY: (602) 251-2039. Completed and signed forms should be mailed to:

Regional Public Transportation Authority 4600 East Washington Street, Suite 101 Phoenix, AZ 85034 Email: <u>csr@valleymetro.org</u> Phone: (602) 253-5000 TTY: (602) 251-2039

The compliant form is located on our website: https://www.valleymetro.org/about/civil-rights

To file a complaint directly with the City of Phoenix:

Attention: Title VI Coordinator City of Phoenix Public Transit Department 302 N. 1st Avenue, Suite 900 Phoenix, AZ 85003 Email: <u>PHXTransitEO@phoenix.gov</u> Phones: (602) 262-7242 <u>https://www.phoenix.gov/publictransit/title-vi-notice</u>

Individuals may also file complaints directly with the Federal Transit Administration (FTA) within the 180-day timeframe:

Federal Transit Administration (FTA) Attention: Title VI Coordinator East Building, 5th Floor –TCR 1200 New Jersey Avenue, SE Washington, D.C. 20590

Customer Service

Complaints received by Valley Metro Customer Service representatives or by the City of Phoenix Title VI Coordinator will be documented and assigned to the appropriate Transit Service Provider (TSP) (operator or administrator of the service) responsible for investigation in accordance with federal standards (28 CFR Part 35 and FTA Circular 4702.1B). The TSP has 30 days to investigate each complaint. If more information is needed to resolve the case, the TSP may contact the complainant and request additional information. Complainants must provide additional information within 10 days of the request or the complaint may be deemed undeterminable and will be administratively closed. Cases may also be administratively closed if a complainant informs Valley Metro or the City of Phoenix that they no longer wish to pursue the complaint. Requests to close a complaint can be requested by phone, email or in writing (see contact information above). Complaints may be administratively closed for non-responsiveness by the complainant.

Following the investigation, all complaints shall be concluded with a determination entered in the CAS system. The determination entry shall state the investigation determined the complaint was valid¹, invalid², or undeterminable³. If the investigation determines the alleged Title VI complaint violations of race, color or national origin discrimination are valid, a detailed corrective resolution to remedy the situation shall be provided to the complainant. If the investigation results determine there was no alleged Title VI discrimination based on race, color or national origin, the case will be closed. The complainant shall be notified of the investigation results in the manner identified (email or phone). A complainant can appeal the decision within 60 days of notification of the investigation results. Appeals must be submitted to Valley Metro or the City of Phoenix.

All Title VI complaints and investigations are reviewed by Valley Metro, the Customer Service Administrator (CSA), and City of Phoenix staff.

For more information on Valley Metro's Title VI Program and procedures by which to file a complaint, contact the Title VI Coordinator at (602) 322-4514.

For more information on the City of Phoenix's Civil Rights Program and the procedures by which to file a complaint, contact the Title VI Coordinator at (602) 262-7242.

 $^{^{1}}$ Valid: fact based, binding, acceptable, enforceable

² Invalid: null and void, unacceptable, unenforceable

³ Undeterminable: incapable of being decided, settled, or fixed; not determinable

Requesting Information

Note: To request information in alternative formats, please contact Customer Service at <u>csr@valleymetro.org</u> or phone: (602) 253-5000 or City of Phoenix (602) 262-7242, TTY: (602) 251-2039

Tracking a Title VI Compliant

As complaints are received, they are logged into the CAS system. Within 24 to 48 hours of logging the complaint, Valley Metro CSA assigns the complaint to the appropriate TSP for investigation and documentation.

The TSP has 30 days to complete their investigation, including obtaining additional information needed from the complainant to investigate or to resolve the case. The investigator will follow the complaint process, and once the investigation is concluded, the case resolution will be documented in the CAS.

The CAS system is programmed to notify the CSA if a complaint has not been responded to within the required time frame. Upon system notification, the CSA will send out a reminder notice to the appropriate TSP that the case is not yet resolved or closed out.

Once the case has been resolved the complainant will receive a response in the manner identified.

Valley Metro and the City of Phoenix monitors the process monthly to ensure Title VI complaints are fully investigated, adequately documented, and that the complainant was responded to in the manner requested. Should an inaccuracy be found, Valley Metro and/or the City of Phoenix will work with CSA and the appropriate TSP to reopen the complaint for further investigation until resolution or completion.

Investigating a Title VI Complaint

Each documented Title VI investigative report must address each of the "Five Federal Investigative" steps found in 28 CFR, Part 35 and FTA Circular 4702.IA. The seven steps are:

STEP ONE: The TSP will review the complaint information entered into CAS by Valley Metro Customer Service staff. Any new issues identified during the investigation should also be documented in CAS.

STEP TWO: Interviews and collections of facts.

- TSP identifies respondents to interview, if needed.
- TSP interviews respondents identified and documents details from the interviews in CAS.
- Investigate every "issue" (stated in the "statement of issues noted in step one).
- Separate facts from opinions.

"Respondent" is not confined to the transit vehicle operator. "Respondent" is defined as *any* source of information that can contribute to the investigation, such as:

- Complainant
- Operator

- Radio/Dispatch/OCC reports
- Maintenance staff
- City Transit staff
- Witnesses
- Other transit employees

The TSP identified, collects, and reviews other information and/or documents that provide facts for the investigation. Any applicable information is to be documented in CAS. Documents to review can include:

- GPS tracking software and programs
- Maintenance records
- Spotter reports
- Video (camera) and/or audio recordings
- Courtesy cards
- Incident reports (supervisor, transit police, fare/security inspectors)
- Route history
- Other documents deemed appropriate by the TSP

STEP THREE: TSP documents pertinent regulations, rules, policies, and procedures that apply to the investigation in CAS under the case number assigned.

Pertinent regulations, rules, policies, and procedures may include:

- Title VI requirements
- Company rules and procedures
- Valley Metro and City of Phoenix policies and service standards
- Contractual requirements

STEP FOUR: Complaint Determination.

- TSP compares each fact from "findings of fact" to the list of regulations, rules, etc.
- TSP makes a fact-based determination of alleged violation(s).

STEP FIVE: Description of resolution for each valid violation.

- TSP describes specific corrective actions for *each* violation found
- TSP documents follow-up action, if applicable
- TSP documents the complaint resolution in CAS

TSP Complaint Resolution(s):

- Must include specific complaint resolutions for each valid violation noted.
- Document a follow-up action plan, where applicable.
- If no valid violations are found, note policies, procedures, etc. reviewed during the investigation and with transit operator.
- Documented complaint information should always include staff initials, title, and dates.

Response to Customer

TSP will respond to the Customer in the manner identified and will document the response provided in CAS under the case number assigned.

Procedimientos de Quejas del Título VI

¿Qué es el Título VI?

El Título VI es una sección del Decreto de los Derechos Civiles de 1964 que requiere que "ninguna persona en los Estados Unidos deberá, basándose en su raza, color u origen nacional, ser excluida de participar en, ser denegada de los beneficios de, o verse sujeta a discriminación bajo cualquier programa o actividad recibiendo asistencia financiera federal."

¿Cómo registro una queja?

Cualquier persona que crea que ha sido excluida de la participación en, se le hayan denegado los beneficios de, o de otra manera se haya visto sujeta a discriminación ilegal bajo cualquier servicio, programa o actividad de Valley Metro o de la Ciudad de Phoenix, y crea que la discriminación se basa en raza, color u origen nacional, puede registrar una queja formal con el Servicio al Cliente de Valley Metro o directamente con la Ciudad de Phoenix. Esta protección antidiscriminatoria también se extiende a las actividades y los programas de los contratistas terceros Proveedores de Servicios de Transporte (TSP por sus siglas en inglés) de Valley Metro y la Ciudad de Phoenix. Valley Metro y la Ciudad de Phoenix usan el Sistema de Asistencia al Cliente (CAS por sus siglas en inglés) para capturar todas las quejas recibidas por el sistema regional de transporte. Cualquier queja de este tipo debe registrarse dentro de los 180 días del presunto acto discriminatorio (o de la última vez que haya ocurrido).

Para enviar una queja en línea, llene la forma de quejas en línea en el siguiente enlace: <u>www.valleymetro.org/form/title-vi-complaint-form</u>

Las quejas también se pueden registrar por escrito usando la forma de quejas del Título VI, ó llamando a Servicio al Cliente al (602) 253-5000, TTY: (602) 251-2039. Las formas llenas y firmadas se deben enviar por correo postal a:

Regional Public Transportation Authority 4600 East Washington Street, Suite 101 Phoenix, AZ 85034 Correo electrónico: <u>csr@valleymetro.org</u> Teléfono: (602) 253-5000 TTY: (602) 251-2039

La forma de la queja se encuentra en nuestro sitio web: <u>https://www.valleymetro.org/about/civil-rights</u>

Para registrar una queja directamente con la Ciudad de Phoenix:

Attention: Title VI Coordinator City of Phoenix Public Transit Department 302 N. 1st Avenue, Suite 900 Phoenix, AZ 85003

Correo electrónico: PHXTransitEO@phoenix.gov Teléfono: (602) 262-7242

https://www.phoenix.gov/publictransit/title-vi-notice

Los individuos también pueden registrar quejas directamente con la Administración Federal de Transporte (FTA por sus siglas en inglés) dentro de un período de tiempo de 180 días:

Federal Transit Administration (FTA) Attention: Title VI Coordinator East Building, 5th Floor –TCR 1200 New Jersey Avenue, SE Washington, D.C. 20590

Servicio al Cliente

Las quejas recibidas por los representantes de Servicio al Cliente de Valley Metro o por el Coordinador del Título VI de la Ciudad de Phoenix serán documentadas y asignadas al Proveedor de Servicios de Transporte (TSP por sus siglas en inglés) (operador o administrador del servicio) apropiado responsable de la investigación en conformidad con los estándares federales (28 CFR Parte 35 y Circular 4702.1B de la administración FTA). El proveedor TSP tiene 30 días para investigar cada queja. Si se necesita más información para resolver el caso, el proveedor TSP puede ponerse en contacto con el/la reclamante y solicitar información adicional. Los reclamantes deben proporcionar la información adicional dentro de los 10 días posteriores a la solicitud o la queja puede considerarse indeterminable y se cerrará administrativamente. Los casos también se pueden cerrar administrativamente si un/a reclamante informa a Valley Metro o a la Ciudad de Phoenix que ya no desea continuar con la queja. Las solicitudes para cerrar una queja se pueden hacer por teléfono, por correo electrónico o por escrito (vea arriba la información de contacto). Las quejas se pueden cerrar administrativamente si el/la reclamante falle en responder.

Después de la investigación, todas las quejas deberán ser concluidas con una determinación ingresada al sistema CAS. La entrada de la determinación deberá indicar que la investigación determinó que la queja era válida¹, inválida² ó indeterminable³. Si la investigación determina que las presuntas infracciones de la queja bajo el Título VI de discriminación por raza, color u origen nacional son válidas, se deberá proveer al/la reclamante una resolución correctiva detallada para remediar la situación. Si los resultados de la investigación determinan que no hubo una presunta discriminación bajo el Título VI basada en raza, color u origen nacional, el caso se cerrará. El/la reclamante deberá ser notificado/a de los resultados de la investigación dentro de los (correo electrónico o teléfono). Un/a reclamante puede apelar la decisión dentro de los 60 días siguientes a la notificación de los resultados de la investigación. Las apelaciones se deben enviar a Valley Metro o a la Ciudad de Phoenix.

¹ Válida: basadas en los hechos, vinculante, aceptable, ejecutable

² Inválida: nula e inválida, inaceptable, inejecutable

³ Indeterminable: incapaz de llegar a una decisión, asentada, osolucionada; no es determinable

Todas las quejas e investigaciones del Título VI son revisadas por Valley Metro, el Administrador de Servicio al Cliente (CSA por sus siglas en inglés), y el personal de la Ciudad de Phoenix.

Para más información sobre el Programa del Título VI de Valley Metro y los procedimientos para registrar una queja, llame al Coordinador del Título VI al (602) 322-4514.

Para más información sobre el Programa de Derechos Civiles de la Ciudad de Phoenix y los procedimientos para registrar una queja, llame al Coordinador del Título VI al (602) 262-7242.

Solicitando Información

Nota: Para solicitar información en formatos alternativos, por favor comuníquese con Servicio al Cliente en <u>csr@valleymetro.org</u> o por teléfono: (602) 253-5000 ó con la Ciudad de Phoenix al (602) 262-7242, TTY: (602) 251-2039

Rastreando Una Queja del Título VI

A medida que se van recibiendo las quejas, éstas son ingresadas al sistema CAS. Dentro de 24 a 48 horas de registrar la queja, el administrador CSA de Valley Metro asigna la queja al proveedor TSP apropiado para su investigación y documentación.

El proveedor TSP tiene 30 días para completar su investigación, incluyendo la obtención de la información adicional necesaria del/la reclamante para investigar o para resolver el caso. El investigador seguirá el proceso de quejas, y una vez que concluya la investigación, la resolución del caso se documentará en el sistema CAS.

El sistema CAS está programado para notificarle al administrador CSA si una queja no ha sido contestada dentro del plazo requerido. Tras la notificación del sistema, el administrador CSA enviará un aviso de recordatorio al proveedor TSP correspondiente de que el caso aún no se ha resuelto o cerrado.

Una vez resuelto el caso, el/la reclamante recibirá una respuesta en la forma identificada.

Valley Metro y la Ciudad de Phoenix monitorean el proceso mensualmente para asegurar que las quejas del Título VI se investiguen a fondo, se documenten adecuadamente, y se le conteste al/la respondiente de la manera solicitada. En caso de que se encuentre un error, Valley Metro y/o la Ciudad de Phoenix trabajarán con el administrador CSA y el proveedor TSP apropiado para volver a abrir la queja para una investigación adicional hasta su resolución o finalización.

Investigando Una Queja del Título VI

Cada reporte de investigación documentado del Título VI debe abordar cada uno de los "Cinco Pasos de Investigaciones Federales" que se encuentran en 28 CFR, Parte 35 y la Circular 4702.IA de la administración FTA. Los siete pasos son:

PASO UNO: El proveedor TSP revisará la información de la queja ingresada al sistema CAS por el personal de Servicio al Cliente de Valley Metro. Cualquier nuevo asunto identificado durante la investigación también se debe documentar en el sistema CAS.

PASO DOS: Entrevistas y recolecciones de los hechos.

- El proveedor TSP identifica a los respondientes a ser entrevistados, si es necesario.
- El proveedor TSP entrevista a los respondientes identificados y documenta los detalles de las entrevistas en el sistema CAS.
- Se investiga cada "asunto" (indicado en la declaración de asuntos que se indica en el paso uno).
- Se separan los hechos de las opiniones.

El/la "respondiente" no se limita al/la conductor/a del vehículo de transporte. El/la "respondiente" se define como *cualquier* fuente de información que pueda contribuir a la investigación, tal como:

- Reclamante
- Conductor/a
- Reportes de radio/despacho/OCC
- Personal de mantenimiento
- Personal de Transporte de la Ciudad
- Testigos
- Otros empleados de transporte

El proveedor TSP identifica, recopila, y revisa otra información y/o documentos que provean los hechos para la investigación. Cualquier información aplicable se debe documentar en el Sistema CAS. Los documentos por revisar pueden incluir:

- Software y programas de rastreo GPS
- Registros de mantenimiento
- Reportes de observador "Spotter"
- Grabaciones de video (cámara) y/o audio
- Tarjetas de cortesía
- Reportes de incidentes (supervisor, policía de transporte, inspectores de pasajes/seguridad)
- Historial de la ruta
- Otros documentos que el proveedor TSP considere apropiados

PASO TRES: El proveedor TSP documenta las regulaciones, reglas, normas, y procedimientos pertinentes que sean aplicables a la investigación en el sistema CAS bajo el número de caso asignado.

Las regulaciones, reglas, normas y procedimientos pertinentes pueden incluir:

- Requerimientos del Título VI
- Reglas y procedimientos de la compañía
- Normas y estándares de servicio de Valley Metro y la Ciudad de Phoenix
- Requerimientos contractuales

PASO CUATRO: Determinación de la queja.

- El proveedor TSP compara cada hecho de "hallazgos de hechos" con la lista de regulaciones, reglas, etc.
- El proveedor TSP hace una determinación basada en hechos de la/s presunta/s infracción/es.

PASO CINCO: Descripción de la resolución para cada infracción válida.

- El proveedor TSP describe las acciones correctivas específicas para *cada* infracción que haya sido encontrada
- El proveedor TSP documenta la acción de seguimiento, si es aplicable
- El proveedor TSP documenta la resolución de la queja en el sistema CAS

Resolución/es de Quejas del Proveedor TSP:

- Debe incluir resoluciones específicas a las quejas para cada infracción válida anotada.
- Documentar un plan de acción de seguimiento, cuando sea aplicable.
- Si no se encuentran infracciones válidas, anotar las normas, los procedimientos, etc. revisados durante la investigación y con el/la conductor/a de transporte.
- La información documentada de la queja siempre debe incluir las iniciales del personal, el título, y las fechas.

Respuesta al/la Cliente

El proveedor TSP le contestará al/la Cliente de la manera identificada y documentará la respuesta provista en el sistema CAS bajo el número de caso asignado.

SECTION 2.4 TITLE VI COMPLAINT FORM ENGLISH

TITLE VI COMPLAINT FORM

Any person who believes that he or she has been discriminated against by Valley Metro or City of Phoenix or any of its service providers and believes the discrimination was based upon race, color or national origin, may file a formal complaint with Valley Metro Customer Service.

Please provide the following information to process your complaint. Alternative formats and languages are available upon request. You can reach Customer Service at 602.253.5000 (TTY: 602.251.2039) or via email at csr@valleymetro.org.

| SECTION 1: CUSTO | MER INFORMATION | | |
|--------------------|-------------------|--------------|---------------------|
| First Name: | | Last Name: | |
| | | | |
| | | | Zip: |
| Home Phone: | | Cell Phone: | |
| Email: | | Preferred me | thod of contact: |
| SECTION 2: INCIDE | NT INFORMATION | | |
| Date of Incident: | Time of Incident: | AM PM City: | |
| Incident Location: | | Direction of | Travel [.] |

| Route #: | Bus/Light Rail/Streetcar #: |
|--------------------------|---------------------------------------------------------------------|
| Service Type: Local Bus | Express/RAPID Circulator/Connector Light Rail Streetcar Dial-a-Ride |
| Operator Name: | |
| Operator Description: | |

Explain as clearly as possible what happened and why you believe you were discriminated against. Describe all persons who were involved. Include the name and contact information of the person(s) who discriminated against you (if known), as well as names and contact information of any witnesses. If more space is needed, please use the back of this form. You may also attach any written materials or other information relevant to your complaint.

If yes, please provide information about a contact person at the FTA where the complaint was filed:

| Name: | | |
|--------------------------------------------------------------------------------------------|------------------------|--|
| Address: | Phone: | |
| Have you previously filed a Title VI complaint with the Signature and date required below: | this agency? 		Yes 	No | |
| Signature | | |

Date



SECTION 2.4 TITLE VI COMPLAINT FORM SPANISH

FORMA DE RECLAMACIÓN BAJO EL TÍTULO VI

Cualquier persona que crea que ha sido discriminada por Valley Metro o la Ciudad de Phoenix o por cualquiera de sus proveedores de servicios y cree que la discriminación fue basada en su raza, color u origen nacional, puede registrar una queja formal ante el Servicio al Cliente de Valley Metro.

Por favor provea la siguiente información para procesar su queja. Hay formatos e idiomas alternativos disponibles si se solicitan. Usted se puede comunicar con el Servicio al Cliente llamando al 602.253.5000 (TTY: 602.251.2039) ó por correo electrónico a *csr@valleymetro.org*.

SECCIÓN 1: INFORMACIÓN DEL CLIENTE

| Nombre: | Apellido: | |
|----------------------------------------------------------------------|----------------------------------------------------------------------------------------------------------------------------------------------------------------------------------------------------------------|-------------------------------------------------------------------------------|
| Domicilio: | | |
| | Estado: | Código Postal: |
| Teléfono del Hogar: | Teléfono Celular: | |
| Correo Electrónico: | Método preferido de conta | acto: 🗌 Teléfono 🗌 Correo Electrónico |
| SECCIÓN 2: INFORMACIÓN | I SOBRE EL INCIDENTE | |
| Fecha del Incidente: | Hora del Incidente: AM | PM Ciudad: |
| | Direcció | |
| | Autobús/Tren Ligero/Tra | |
| Tipo de Servicio: Autobús Loca | al Express/RAPID Circulador/Conector | 🗇 Tren Ligero 🗆 Tranvía 🗆 Dial-a-Ride |
| Descripción del/la Operador/a: | | |
| | ón? (Marque todo lo que sea aplicable): | |
| las personas que estuvieron inv le discriminó/aron (si los conoce | sible lo que sucedió y por qué cree usted o volucradas. Incluya el nombre y la informac e), así como los nombres y la información o r use el reverso de esta forma. Usted tamb levante a su queja. | ión de contacto de la/s persona/s que de contacto de cualquier testigo. Si se |
| | ante la Administración Federal de Transporte información sobre una persona de contacto | |

| Nombre: | Título: | |
|---------------------------------------------------------------------|------------------------------------------------------------|-----------------------|
| Domicilio: | Teléfono: | |
| ¿Ha usted registrado previamento Firma y fecha requeridas abajo: | e una queja bajo el Título VI ante esta agencia? 🗌 Sí 🗌 No | |
| Firma | | |
| Fecha | City of I | Phoenix VALLEY |

SECTION 2.5 TITLE VI INVESTIGATIONS, LAWSUITS, COMPLAINTS

To comply with 49 CFR Section 21.9(b), the City of Phoenix, and Valley Metro, jointly branded as Valley Metro, maintain a comprehensive list of all active complaints, investigations, and lawsuits naming Valley Metro on the basis of race, color and/or national origin. This list includes the date each complaint, investigation, or lawsuit was filed, a summary of the allegations; the current status, and the actions taken in response. The records cover the period from August 1, 2021, to June 30, 2024.

Investigations

There were two Title VI investigations during the reporting period.

| EOD-2022-00032 | Waide Magill v. Public Transit – ACRD Dismissed 7/6/22 |
|----------------|--------------------------------------------------------|
| EOD-2024-0206 | River Forrest v. Public Transit – Resolution Pending |

Lawsuits

There were no Title VI lawsuits during the reporting period.

Complaints

Complaints are logged in the Valley Metro Customer Assistance System (CAS) as Customer Assistance Forms (CAF). The Customer Service Administrator forwards each complaint to the relevant partner cities or transit providers for investigation and resolution. Table 3 lists complaints received during the reporting period.

| Customer Assistance Form (CAF) Number | Date Filed | Case Summary | Case Status (Valid, Invalid, Undetermined) | Case Resolution Action(s) |
|------------------------------------------------|------------|-----------------|--------------------------------------------------|---------------------------------------------------------------------------------------------------------------------------------------------------------------------------------------------------------------------------------|
| 474253 | 9/30/2021 | Pass Up | Undetermined | Video unavailable for review. No violations found to support passenger allegations. |
| 474732 | 10/7/2021 | Discrimination | Invalid | None, operator was followed federal guidelines. |
| | | | | CAF and DVD was requested and viewed for possible violation. The information, /C of C and recording has been sent to supervisor for review. The supervisor will determine discipline. CL To Lonnie J 11/10 |
| 477357 | 11/8/2021 | Discrimination | Undetermined | |
| 478289 | 11/19/2021 | Discrimination | Invalid | DVD was requested and reviewed for possible policy violations; with no conclusive |

TABLE 3: TITLE VI COMPLAINTS

TABLE 3: TITLE VI COMPLAINTS

| Customer Assistance Form (CAF) Number | Date Filed | Case Summary | Case Status (Valid, Invalid, Undetermined) | Case Resolution Action(s) |
|------------------------------------------------|------------|-----------------|--------------------------------------------------|-------------------------------------------------------------------------------------------------------------------------------------------------------------------------------------------|
| | | | | evidence to validate customer A's allegations. CL |
| 478962 | 11/30/2021 | Discrimination | Undetermined | Video unavailable for review. Report forwarded to Operations Manager for further review. |
| 479710 | 12/10/2021 | Discrimination | Undetermined | operator will be C&C by a senior supervisor on enforcement of policy and customer service protocol. |
| 479891 | 12/13/2021 | Discrimination | Undetermined | No action taken; however, Operators are reminded to provide excellent service to all customers and to never discriminate. LS |
| | | | | No violation found. Unable to validate. Customer has the wrong description of the driver. The driver was a male and the customer has claimed the driver to be a female. |
| 480249 | 12/16/2021 | Discrimination | Invalid | None incident did not bernen |
| 480238 | 12/17/2021 | Discrimination | Invalid | None, incident did not happen on time and date given. |
| 480741 | 12/27/2021 | Discrimination | Undetermined | No action taken at this time. CL |
| 483035 | 1/26/2022 | Discrimination | Involid | Complaint found to be invalid, Operator not a match for description provided. |
| 483035 | 1/26/2022 | Discrimination | Invalid | No violations found. |
| 482996 | 1/26/2022 | Discrimination | Invalid | |
| 483805 | 2/4/2022 | Discrimination | Undetermined | Lt. Mann/Capt. Rodriguez Attempt to call Mr. Levi Bailey 2/16/22 no answer left message to get a better description of officer Mr. Levi Bailey Called back on |

TABLE 3: TITLE VI COMPLAINTS

| Customer Assistance Form (CAF) Number | Date Filed | Case Summary | Case Status (Valid, Invalid, Undetermined) | Case Resolution Action(s) |
|------------------------------------------------|------------|------------------------|--------------------------------------------------|------------------------------------------------------------------------------------------------------------------------------------------------------------------------------------------------------------------------------------|
| | | | | 2/26/2022 Left a message making threats and using profanity ended contact. |
| 483932 | 2/7/2022 | Discrimination | Invalid | None No Violation |
| 484069 | 2/9/2022 | Pass Up | Invalid | No violations found. No passengers at the bus stop. |
| 484190 | 2/11/2022 | Discrimination | Invalid | Complaint found to be invalid, Operator not a match for description provided. |
| 484372 | 2/14/2022 | Discrimination | Invalid | No action taken. The Operator was following the fare policy. LS |
| 484583 | 2/16/2022 | Discrimination | Invalid | No action taken, as no policy violation occurred. LS |
| 484652 | 2/18/2022 | Attitude (operator) | Undetermined | No action taken, as no policy violation can be proven. LS |
| 485036 | 2/24/2022 | Policy (operator | Undetermined | Sent to LS 3/1 for viewing |
| 485073 | 2/24/2022 | Discrimination | Invalid | No further action required at this time. CL |
| 485813 | 3/7/2022 | Discrimination | Invalid | NONE |
| 486082 | 3/11/2022 | Policy (operator) | Invalid | NONE |
| 486387 | 3/16/2022 | Forced off/Security | Invalid | No violations found. Passenger was being rude to the operator. |
| 486552 | 3/18/2022 | Discrimination | Invalid | Operator was C&C on giving the customer the opportunity to comply with to mask mandate. RK |
| 487873 | 4/6/2022 | Discrimination | Undetermined | On 12/01/22, I searched for information on this complaint, but none was available. No video or Operator information is available due to this complaint being 7 months old and sent to Operations on 11/30/22. |
| 488651 | 4/16/2022 | Discrimination | Invalid | N/A |
| 490947 | 5/23/2022 | Discrimination | Valid | The video and complaint were sent to upper management to issue discipline. |

TABLE 3: TITLE VI COMPLAINTS

| Customer Assistance Form (CAF) Number | Date Filed | Case Summary | Case Status (Valid, Invalid, Undetermined) | Case Resolution Action(s) |
|------------------------------------------------|------------|------------------------|--------------------------------------------------|------------------------------------------------------------------------------------------------------------------------------------------------------------------------------------------------------------------------------------------------------------------------------------------------------------------------------------------------------|
| 491367 | 6/1/2022 | Discrimination | Invalid | Complaint found to be invalid; Bus given was not on any route this day. Information given was the wrong one or they made it up. |
| | | | | Sent Video to Senior Supervisor Jose Zavala to view video and determine if any discipline is required. 6/10 Requested Jose Z to inform Randy K at Customer Service the outcome of the video and if any violations occurred. CAF OPEN until response from Senior JZ. Operator will be C&C on better Customer service |
| 491699 | 6/8/2022 | Discrimination | Invalid | skills. |
| 492065 | 6/14/2022 | Discrimination | Invalid | Complaint found to be invalid; No altercations occurred on video. |
| 100705 | 0/04/0000 | | | No violation during this clip. The complainant on the bus during the video. I did not witness any behavior to indicate the operator violated |
| 492705 | 6/24/2022 | Board/Deboard | Invalid | any policy. No policy violation, No action |
| 492722 | 6/24/2022 | Discrimination | Invalid | required. CL |
| 493133 | 7/1/2022 | Attitude (operator) | Invalid | Forwarded to Senior Supervisor for further review, coach, counsel. RK/ JZ on 7/7/2022 |
| 494661 | 7/29/2022 | Policy (operator) | Invalid | The witness report was filed for future reference. No violations found. |
| 494665 | 7/29/2022 | Attitude (operator) | Invalid | Complaint found to be invalid; Operator did not get the passenger off the bus and operator did explain that he did confuse himself thinking the passenger did not pay to get on the bus. |

TABLE 3: TITLE VI COMPLAINTS

| Customer Assistance Form (CAF) Number | Date Filed | Case Summary | Case Status (Valid, Invalid, Undetermined) | Case Resolution Action(s) |
|------------------------------------------------|------------|------------------------|--------------------------------------------------|---------------------------------------------------------------------------------------------------------------------------------------------------------------------------------------------------------------------------------------------------------------------------------------------------------|
| 495003 | 8/4/2022 | Pass Up | Undetermined | Operator was coach and counseled by senior supervisor JZ 8/10/20222 |
| 495669 | 8/15/2022 | Pass Stop | Valid | Forwarded to Senior Supervisor for further review and corrective actions if necessary. RK |
| 495733 | 8/16/2022 | Discrimination | Invalid | Complaint found to be invalid; Operator did not have any altercations with any passengers. Operator followed company policies and procedures. No violations found. |
| 496638 | 8/30/2022 | Discrimination | Invalid | No policy violation, no action required. CL CSR Transdev 9/7/2022 |
| 497925 | 9/20/2022 | Attitude (operator) | Invalid | Complaint found to be invalid; Complain was sent to the Operations Department. The research found no attitude problems affiliated with this report. We need the customer to add the date, time, and locations of all these alleged incidents. |
| 499221 | 10/11/2022 | Attitude (operator) | Invalid | Complaint found to be invalid; Operator is following procedures. The passenger was not able to board the bus because the operator left before they could get to the door. The operator was there for a long time while one passenger is taking off their bike from the rack. |
| | | | | Operator will be C&C by a Senior supervisor on the importance of enforcing fare policy on everyone equally if she chooses to enforce |
| 499250 | 10/12/2022 | Discrimination | Invalid | policy. Operator will be C&C by |
| 499347 | 10/13/2022 | Discrimination | Invalid | Senior Supervisor on the |

TABLE 3: TITLE VI COMPLAINTS

| Customer Assistance Form (CAF) Number | Date Filed | Case Summary | Case Status (Valid, Invalid, Undetermined) | Case Resolution Action(s) |
|------------------------------------------------|------------|------------------------|--------------------------------------------------|------------------------------------------------------------------------------------------------------------------------------------------------------------------------------------------------------------------------------------------------------------------------------------------------------|
| | | | | policy stopping at bus stops when customers are waiting and asking if they want the bus. |
| 500165 | 10/25/2022 | Discrimination | Invalid | CS Supervisor BC to View Video and add any additional information needed. CB Agrees with CSR CL |
| 502091 | 11/26/2022 | Sexual Harassment | Valid | The Download was viewed for possible violations; with conclusive results to validate customer Â's allegation of Harassment. Forward information/DVD to Senior for review for corrective actions. RK |
| 502386 | 11/30/2022 | Policy (operator) | Undetermined | DVR requested and reviewed for possible policy violations. Safety Clerk unable to validate or invalidate complaint due to error in connection with DVR. Report forwarded to operations management for operator council. |
| 502798 | 12/8/2022 | Policy (operator) | Invalid | Complaint found to be invalid; In our Code of Conduct it is stated "You may only bring covered, spill-proof, non- alcoholic drink containers on board. Acceptable containers include: hard plastic or metal (non-disposable cups with lids and closeable sports bottles". |
| | - | | | None. Operator was following |
| 503596 | 12/22/2022 | Discrimination | Invalid | fare policy. Operator never |
| 202280 | 12/22/2022 | Attitude | | use any racial comments. No action required. CL |
| 504671 | 1/14/2023 | (operator) | Invalid | |
| 504916 | 1/18/2023 | Attitude (operator) | Undetermined | Incident was investigated as fully as possible at this time. Until further information is available the investigation is unsubstantiated. CL |

TABLE 3: TITLE VI COMPLAINTS

| Customer Assistance Form (CAF) Number | Date Filed | Case Summary | Case Status (Valid, Invalid, Undetermined) | Case Resolution Action(s) |
|------------------------------------------------|------------|------------------------|--------------------------------------------------|------------------------------------------------------------------------------------------------------------------------------------------------------------------------------------------------------------------------------------------------------------------------------------------------------------------------------------------------|
| 508250 | 3/15/2023 | Attitude (operator) | Valid | Operator will be C&C on Customer service skills on how he should be helpful and polite with all customers. |
| 509115 | 3/30/2023 | Policy (operator) | Valid | All available information to be sent to Management for review. If it is determined that there was a policy violation disciplinary action may be issued in accordance with company policy and the current CBA. Please note that the operator did not use racial slurs as the customer stated in the complaint. BC |
| 509115 | 3/30/2023 | | Valiu | Operator followed fare policy |
| 510386 | 4/22/2023 | Attitude (operator) | Invalid | and did not make any derogatory or racial comments to the customer. No further action on this claim. BC |
| 511624 | 5/11/2023 | Discrimination | Invalid | Complaint found to be invalid; No altercations occurred on the bus. Operator followed company policies and procedures. No violations found. |
| 514164 | 6/26/2023 | Discrimination | Invalid | Complaint found to be invalid; Video has been examined thoroughly, operator followed company policies and procedures. No violations found. |
| 514207 | 6/27/2023 | Discrimination | Valid | All available information to be sent to a Sr. Supervisor for review and disciplinary action in accordance with company policy and the current CBA as necessary. |
| 514220 | 6/27/2023 | Policy (operator) | Invalid | Complaint found to be invalid; Operator followed company policy and procedures. No violations found. |
| 515336 | 7/17/2023 | Attitude (operator) | Invalid | A Notice of Infraction been written and all available |

TABLE 3: TITLE VI COMPLAINTS

| Customer Assistance Form (CAF) Number | Date Filed | Case Summary | Case Status (Valid, Invalid, Undetermined) | Case Resolution Action(s) |
|------------------------------------------------|-------------------------|----------------------------------------|--------------------------------------------------|-----------------------------------------------------------------------------------------------------------------------------------------------------------------------------------------------------------------------------------------------------------------------------------------------------------------------------------------------------------------------------------------------------------------------------------------------------------------------------------------------------------------------------|
| | | | | information including video evidence has been sent to a Sr. Supervisor for review and disciplinary action in accordance with company policy and the current CBA. Operator will be coached on the process of extending time to allow a customer to complete their transaction as well as methods to better handle situations that may occur in the future. BC |
| 517396 | 8/16/2023 | Pass Up | Invalid | No further action. BC |
| 518423 | 8/31/2023 | Discrimination | Invalid | No Action needed no violation occurred. |
| 518846 | 9/3/2023 | Discrimination | Undetermined | Sent to ACI Management on 9/8. ACI responded accordingly. Train: 8 LRVs: 121B^145 Operator: ID 516 I reviewed the platform cameras and confirmed 121(B) was the lead car of train #8 and saw a male and female Hispanics or Natives exit the train at CMCN at 22:55. The video appears to show the female upset as both exit the train. Corrective actions are being taken in accordance with the CBA. No follow-up was provided due to no preferred method of response. |
| 518609 | 9/5/2023 | Discrimination | Invalid | Complaint found to be invalid; Operator followed company policies and procedures. |
| 519969 | 9/26/2023 | Pass Up | Invalid | Complaint found to be invalid; Operator followed company policies and procedures. No violations found. |
| 520138 521143 | 9/28/2023 10/12/2023 | Policy (operator) Discrimination | Invalid Invalid | No action required mechanical issue with the front door. No action needed |

TABLE 3: TITLE VI COMPLAINTS

| Customer Assistance Form (CAF) Number | Date Filed | Case Summary | Case Status (Valid, Invalid, Undetermined) | Case Resolution Action(s) |
|------------------------------------------------|------------|------------------------|--------------------------------------------------|-------------------------------------------------------------------------------------------------------------------------------------------------------------------------------------------------------------------------------------------------------------------------------------|
| 521866 | 10/23/2023 | Attitude (operator) | Invalid | No further action required, no policy violation. |
| 523701 | 11/16/2023 | Pass Up | Valid | 2 Hour ADA Training. |
| 524583 | 12/4/2023 | Pass Stop | Valid | All information to be sent to a Sr. Supervisor for review and any disciplinary action in accordance with company policy and the current CBA as necessary MW. (Download 12/05/2023) |
| 525398 | 12/15/2023 | Policy (operator) | Invalid | All available information to be sent to a Sr. Supervisor for review. MW |
| 525620 | 12/19/2023 | Fare Policy | Valid | Complaint sent to Operations department. Operations department is to handle complaint accordingly. |
| 525873 | 12/25/2023 | Discrimination | Invalid | No further action required. |
| 526486 | 1/6/2024 | Sexual Harassment | Invalid | Maintenance sent an Electronic Technician to attempt to retrieve the audio and the system was found inoperable. The system was repaired however the lost audio was not able to be retrieved. BC The operator will be monitored of any further complaints |
| | | Attitude | | Complaint found to be valid; Unable to verify through video due to time frame. Complaint sent to the operations department. Operations department handled the |
| 526677 | 1/10/2024 | (operator) | Valid | complaint accordingly. |
| 526711 | 1/10/2024 | Pass Up | Invalid | No further action required at this time. |
| 530651 | 3/8/2024 | Security Policy | Undetermined | ON 3/11/2024 I spoke too Aria Nunez by phone. We had a good conversation. She explained to me her observations. I told her I would share her concerns |

TABLE 3: TITLE VI COMPLAINTS

| Customer Assistance Form (CAF) Number | Date Filed | Case Summary | Case Status (Valid, Invalid, Undetermined) | Case Resolution Action(s) |
|------------------------------------------------|------------|----------------------|--------------------------------------------------|--------------------------------------------------------------------------------------------------------------------------------------------------------------------------------------------|
| | | | | with the Allied Security Account Leadership team. She agreed to call me back if she sees any more of this type of behavior going on. Nothing further. |
| 531105 | 3/14/2024 | Policy (operator) | Invalid | No further action. BC |
| 533618 | 4/19/2024 | Discrimination | Valid | Complaint was sent to the Safety Department and the Operations Department. Operations department is to handle complaint accordingly. |
| 533619 | 4/19/2024 | Policy (operator) | Invalid | No policy violation, no action needed. |
| 536879 | 6/7/2024 | Policy (operator) | Valid | Referred to Operations Director to review company policy regarding equal treatment of Customers with Operator. Operations department is to handle complaint accordingly. |
| 537894 | | | | All information sent to a Sr. Supervisor for further review and any disciplinary action in accordance with company policy and the current CBA as |
| | 6/24/2024 | Discrimination | Valid | necessary. MW |



Valley Metro Public Participation Plan 2021 Introduction

The regional transit public input/outreach process is conducted by Valley Metro for various transit-related activities and actions. Throughout the year, Valley Metro conducts public outreach activities related to capital projects, transit service changes, fare changes, and other transit-related events. This Title VI Public Participation Plan was established to ensure inclusion of the public throughout the Phoenix metropolitan community in accordance with the content and considerations of Title VI of the Civil Rights Act of 1964. Federal regulations state that recipients of federal funding must "promote full and fair participation in public transportation decision-making without regard to race, color or national origin." Valley Metro uses this Plan to ensure involvement of low-income, minority and limited English proficient (LEP) populations, following guidance from the Title VI Requirements and Guidelines for Federal Transit Administration Recipients Circular¹ (Circular).

Involving the public in Valley Metro practices and decision-making processes provides helpful information to improve the transit system to better meet the needs of the community. Although public participation methods and extent may vary with the type of plan, program and/or service under consideration, as well as the resources available, a concerted effort to involve all affected parties will be conducted in compliance with this Plan along with federal regulations. To include effective strategies for engaging lowincome, minority and LEP populations, the Circular suggests that the following may be considered:

- Scheduling meetings at times and locations that are convenient and accessible for minority and LEP communities.
- Employing different meeting sizes and formats.
- Coordinating with community- and faith-based organizations, educational institutions and other organizations to implement public engagement strategies that reach out specifically to members of affected minority and/or LEP communities.
- Considering transit information in publications and through communication channels that serve LEP populations.
- Providing opportunities for public participation through means other than written communication, such as personal interviews or use of audio or video recording devices to capture oral comments.

¹ United States Department of Transportation, Federal Transit Administration, Circular 4702.1B.

Valley Metro currently practices all these strategies, in compliance with federal regulations, so that minority, low-income and LEP populations have ready access to information and meaningful opportunities to engage in planning activities and provide input as part of the decision-making process.

Typical Public Participation Opportunities

Valley Metro provides opportunities to share information or receive public input through a variety of methods for public participation utilized to engage low-income, minority and LEP populations through many outlets.

Meeting Planning: For planning efforts, including fare and service changes, public meeting locations are held at a centralized location near the affected route or project area and bilingual staff is available. Public notices and announcements are published in minority-focused publications— some examples include: the *Arizona Informant* (African American community), *Asian American Times* (Asian American community), *La Voz* and *Prensa Arizona* (Hispanic community). Press releases are also sent to these media sources regarding fare changes, service changes and other programs. All printed materials are available in English and Spanish and translated, as requested, in any other languages.

Rider Satisfaction Survey: A key participation effort, the Rider Satisfaction Survey, is conducted approximately every two years. This survey is administered on transit routes across the region, reaching transit riders living in minority and/or low-income communities. The survey, administered in English and Spanish, measures rider satisfaction with transit services and captures comments for improvements.

Valley Metro Customer Service: Throughout the year, minority, low-income and LEP populations have access to information through the Valley Metro Customer Service. Valley Metro Customer Service is open 5 a.m. - 10 p.m., Monday through Friday; 6 a.m. - 8 p.m. on Saturdays; and 8 a.m. - 5 p.m. on Sundays and designated holidays. Customer Service staff is multilingual.

Website: Information including meeting announcements, meeting materials and other program information is available on *valleymetro.org* in both English and Spanish. If users would like information in another language, Valley Metro features Google Translate on its website. This allows Valley Metro to reach citizens in five languages with information on transportation services, proposed service changes and other programs.

Public Participation Methods

Valley Metro uses several specific public involvement techniques to ensure that minority, low-income and LEP persons are involved in transit decisions. Using public involvement, media outlets and print or electronic materials, Valley Metro disseminates information regarding planning efforts. These efforts include the activities described below.

A full list of potential outreach methods is found in Appendix A.

2

Common Best Practices:

- Public meetings, hearings and open houses are held regularly at communityfamiliar and centralized locations with public transportation access and at convenient times, in collaboration with city partners. These meetings provide an opportunity to meet with citizens and receive their comments and questions on proposed service changes and other programs. For each program, Valley Metro varies its meeting format to best engage the targeted population.
- Valley Metro has staff available at public meetings, hearings, events and open houses to answer questions and receive comments in both English and Spanish. Valley Metro also uses court reporters to record verbal comments at public hearings.
- Outreach for biannual service changes and other programs are conducted at or near the affected area— for example, along an affected bus route or at an affected transfer location— thus targeting the population that may be most affected by proposed changes to service or routes. Often, these efforts are also executed at transit stops, community centers, civic centers or major transfer locations.
- Coordination with community- and faith-based organizations, educational institutions and other organizations occurs regularly. These coordination efforts assist Valley Metro in executing public engagement strategies that reach out to members of the population that may be affected.
- All public meeting notices for biannual service changes and other programs are translated to Spanish. Notices regarding Valley Metro projects and programs are widely distributed to the public through multiple methods as established by the project team. A full list of potential outreach methods is found in Appendix A.
- Valley Metro publishes advertisements of any proposed service or fare change in minority publications to make this information more easily available to minority populations. Additionally, Valley Metro sends press releases regarding service changes and other programs to Spanish-language media. Depending on the level of impact, a formal media/communications plan can be developed to coordinate overall messaging across multiple stakeholders.
- Valley Metro offers online participation via social media, webinar and email input as an alternative opportunity for comment. Online meetings or hearings are recorded and uploaded to the Valley Metro YouTube channel and/or website.
- Major surveying efforts are conducted in both English and Spanish to ensure that the data collected is representative of the public.
- Valley Metro Customer Service is multilingual.

3

- All comments are documented in a centralized database. Comment summary information is provided to Valley Metro's city partners for review and is also presented to the Valley Metro Board of Directors for consideration when acting upon proposed service changes.
- A public hearing is a formal presentation to the public on specific proposal or subject. Public testimony is recorded into the official record. The rules governing a public hearing are more formal than that of a public meeting, where a variety of tools and techniques may be used to gather feedback from the public. A public hearing may take place in-person, via teleconference, or online. Public comment must be recorded and transcribed, either via electronic means or a court reporter.

A public hearing is required during:

- The development of an Environmental Impact statement.
- A Major Service Change, as defined by the Major Service Change & Service Equity Policy.

Conclusion

Valley Metro conducts public outreach throughout the year to involve the public with agency activities and transit planning processes. Using a variety of communication techniques such as facilitating meetings at varied times and locations, using multiple formats, placing print and digital materials across multiple channels and providing opportunities via phone and online to share or collect input, Valley Metro ensures that outreach efforts include opportunities for minority, low-income and LEP populations who may be impacted by the activity or transit planning process are integrated into the decision-making process. Valley Metro will continue to involve all communities to be inclusive of all populations throughout the metropolitan Phoenix area and to also comply with federal regulations. Valley Metro will continue to monitor and update this Inclusive Public Participation Plan as part of the Title VI Program, which is updated triennially.



Appendix A

Valley Metro reviews public outreach needs with the project/initiative team as part of the initial development of the designated Public Involvement Plan. Major tactics are outlined to develop the overall timeline. Depending upon the scope of the project, program or announcement, public participation methods are customized to ensure that the public is involved in the decision-making process.

A list of commonly used outreach tools, as well as their definition and associated Valley Metro standard of best practice, is listed below.

| Outreach Tool | Definition and Best Practices |
|--------------------------------|-----------------------------------------------------------------------------------------------------------------------------------------------------------------------------------------------------------------------------------------------------------------------------------------------------------------------------------------------------------------------------------------------------------------------------------------------------------------------------------------------------------------------------|
| Public Hearing | A formal meeting with a set agenda during which a presentation is given, and public testimony/feedback is heard and recorded. Can take place in-person, via teleconference, or online. For public hearings, adequate notice to the public is defined as a minimum of 30 days to the hearing date. A hearing is advertised with an appropriate outreach tactic at least four times within 30 days of the meeting date. Public comment must be recorded and transcribed, either via electronic means or via a court reporter. |
| Public Meeting | A meeting during which material is presented and public comment is heard and recorded. The material may be offered via a presentation, workshop or "open house." Can take place in-person, via teleconference, or as a webinar online. For public meetings, adequate notice to the public is defined as a minimum of 15-days prior to the meeting date. A meeting is advertised at least twice via an appropriate outreach tactic within 15 days of the meeting date. |
| Display Ads in Print Media | A paid advertisement in the newspapers or other print media to alert readers about an upcoming event or action. |
| Website/Online Social Media | Information on projects or initiatives located on the Valley Metro website or Valley Metro social channels (Instagram, Facebook, Twitter) |
| Stakeholder meetings | Information provided to local, targeted individuals or groups particularly affected by project. The presentation may be formal, a workshop or in "open house" style. Typically, stakeholder meetings are invitation-only and so do not need to be publicly advertised beforehand. Can take place in-person, via teleconference, or as a webinar online. |

 Table 3: Public Outreach Tools

| Mobile Device Alerts | Electronic push notifications to alert customers to important information on projects or service changes via Valley Metro- owned mobile apps (AlertVM, ConstructVM, mobile fare app). | | | |
|---------------------------------|-----------------------------------------------------------------------------------------------------------------------------------------------------------------------------------------------------------------------------------------------------------------------------------------------------------------|--|--|--|
| Signs | Signs on buses, bus stop locations, transit centers or other locations frequented by stakeholders. This includes temporary signs, A-frames or kiosk posters. | | | |
| Rider Alerts | Notifications regarding immediate rider information on impact to frequency, routing or schedule. Rider Alerts may be web- based, printed on signs and/or submitted as a memo to Customer Service & Operations. | | | |
| Direct Mailings | Mail sent to an affected group or area to educate, notify, or request input. | | | |
| Surveys | A list of questions to solicit opinions or preferences by a selected group of individuals. The survey mechanism may be electronic and/or in-person. The survey population may be intercepted or self-selected. For surveys, the feedback collection period is defined as a minimum of 15 days. | | | |
| Static Display | Table or sign display at a trafficked event or area in an identified area where a targeted stakeholder group may be present. The display may be manned or unmanned and will have specific information on the project/initiative. This may also include a feedback mechanism, such as comment cards. | | | |
| Door Hanger/Flyer Canvassing | Print notice distributed to local businesses and residents in project/affected area. | | | |
| E-mail/E-blast | Digital messaging to an established Valley Metro email list. Stakeholders may opt-in or out of this list based on their needs. | | | |



SECTION 2.6.1 CITY OF PHOENIX PUBLIC OUTREACH

INTRODUCTION

Throughout the year, The City of Phoenix and Valley Metro conduct numerous public outreach activities related to capital projects, transit service changes, service operations, fare changes, and other transit-related events. The public participation program for both the City of Phoenix and Valley Metro's adheres to a rigorous set of standards and best practices ensuring compliance with Title VI of the Civil Rights Act of 1964.

Engaging the public in our practices and decision-making processes provides valuable insights to enhance the transit system to better meet community needs. While public participation methods and their extent may vary depending on the plan, program or service under consideration, as well as the available resources, the agency employs consistent tools across multiple programs and initiatives. Our public outreach efforts are organized as follows:

Canvassing, Tabling, Public Hearings, Meetings, Events, and Presentations

The following types of outreach may be considered by the City of Phoenix and Valley Metro when conducting canvassing, tabling, public hearings, meetings, events, and presentations.

| Outreach Tool | Definition and Best Practices |
|------------------------------------|------------------------------------------------------------------------------------------------------------------------------------------------------------------------------------------------------------------------------------------------------------------------------------------------------------------------------------------------------------------------------------------------------------------------------------------------------------------------------------------------------------------------------------------------|
| Signs | Signs on buses, bus stop locations, transit centers or other locations frequented by stakeholders. This includes temporary signs, A-frames, or kiosk posters. |
| Static Display | Table or sign display at a trafficked event or area in an identified area where a targeted stakeholder group may be present. The display may be manned or unmanned and will have specific information on the project/initiative. This may also include a feedback mechanism, such as comment cards. |
| Door Hanger/Flyer Canvassing | Print notice distributed to local businesses and residents in project/affected area. |
| Public Hearing | A formal meeting with a set agenda during which a presentation is given, and public testimony/feedback is heard and recorded. Can take place in- person, via teleconference, or online. For public hearings, adequate notice to the public is defined as a minimum of 30 days to the hearing date. A hearing is advertised with an appropriate outreach tactic at least four times within 30 days of the meeting date. Public comment must be recorded and transcribed, either via electronic means or via a court reporter. |
| Public Meeting | A meeting during which material is presented and public comment is heard and recorded. The material may be offered via a presentation, a workshop or "open house." Can take place in-person, via teleconference, or as a webinar online. For public meetings, adequate notice to the public is defined as a minimum of 15 days prior to the meeting date. A meeting is |

TABLE 4: PUBLIC OUTREACH TOOLS

| advertised at least twice via an appropriate outreach tactic within 15 days |
|-----------------------------------------------------------------------------|
| of the meeting date. |

From July 2021 through June 2024, the City of Phoenix and Valley Metro conducted nearly 800 canvassing and meeting efforts related to proposed service changes and major capital bus and rail projects in the City of Phoenix. A small sample of these canvassing efforts is included in Table 5.

| Title | Projects | Date |
|----------------------------------------------------------|-------------------------------------------|------------|
| Flyer Distribution on October 2021 Service Changes | October 2021 Proposed Service Change | 10/18/2021 |
| Platform Construction Notifications | Fare Collection System Modernization | 7/28/2022 |
| Information Table Pop-up Outreach | West Phoenix HCT Alternatives Analysis | 6/12/2023 |
| Special Trackwork Construction Notifications | South Central Extension / Downtown Hub | 1/10/2024 |

TABLE 5: MEETING AND CANVASSING SAMPLES

FIGURES 3 & 4: BUS ROUTE SERVICE CHANGE SAMPLES







I-17 RAPID

Additional trips are being added to I–17 RAPID service. Please check the schedule and your drop-off/pickup locations in downtown Phoenix at *valleymetro.org.*

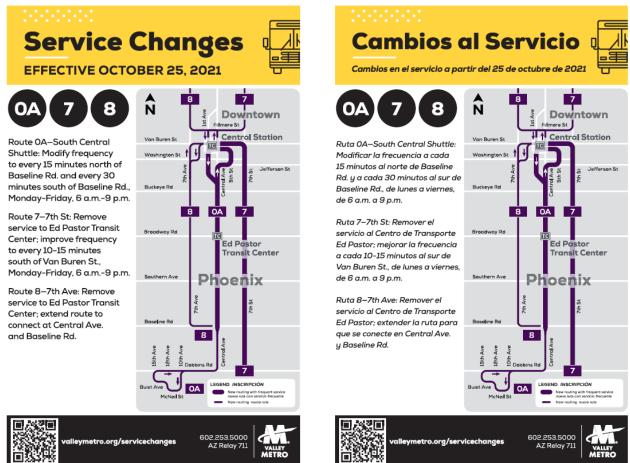
I–17 RAPID

Cambios en el servicio a partir del 25 de octubre de 2021 Se están agregando viajes adicionales al servicio I–17 RAPID. Por favor verifique el horario y las ubicaciones para abordar/bajarse del autobús en el centro de la ciudad de Phoenix en valleymetro.org.

| ines a V | iernes, d | le llega | da por le | a mañar | a | Lunes a V | 'iernes, c | de salido | a por la | tarde | |
|--------------------|------------------|----------------|----------------------------|------------------------------|----------------|----------------|--------------------------|---------------|----------------|-----------------|-------------|
| HAPPYVALLEY PNR | BELL RO/I-17 PNR | METROCENTER IC | 18TH AVE 6 JEFFERSON ST | CENTRALAVE & VAN BUREN ST | ARIZONA CENTER | ARIZONA CENTER | 15T 5T & VAN BUREN ST | STATE CAPITOL | METROCENTER TC | BELL ROV-17 PNR | HAPPYVALLEY |
| 5:06 | 5:12 | 5:25 | *5:45 | *5:55 | *5:58 | 3:05 | 3:06 | 3 16 | * 3:35 | * 3:50 | *4:0 |
| 5:36 | 5:42 | 5:55 | *6:15 | *6:25 | *6:28 | 3:35 | 3:37 | 3:47 | 4:07 | 4.22 | *43 |
| 6:00 | 6:06 | | *6:27 | *6:37 | *6:40 | 4:00 | 4:02 | 4:13 | | 4:38 | *4: |
| | | 6:20 | *6:40 | *6:50 | * 6:53 | 4:03 | 4:05 | 416 | *4:39 | | |
| 6:15 | 6:21 | | *6:44 | *6:54 | *6:57 | 4 20 | 4:22 | 4:33 | | \$5.00 | *5: |
| 6:30 | 6:36 | | *7:00 | *7:10 | * 7:13 | 4:23 | 4:25 | 4:36 | 4:59 | | |
| | | 6:40 | *7:02 | *7:12 | * 7:15 | 4:35 | 4:37 | 4:48 | | \$5.15 | °53 |
| 6:45 | 6:51 | | *7:17 | *7:27 | *7:30 | 4:42 | 4:44 | 4:55 | 15:18 | | |
| | | 7:00 | *7.24 | *7:34 | *7:37 | 4:50 | 4:52 | 5:03 | | * 5:30 | °5/ |
| 7:00 | 7:06 | | *7:32 | *7:42 | *7:45 | 5.02 | 5:04 | 5:15 | * 5:37 | | |
| | | 7:20 | *7:44 | *7:54 | *7:57 | 5:05 | 5:07 | 5.18 | | \$:45 | 6:0 |
| 7:15 | 7:21 | | *7:47 | *7:57 | *8:00 | 5:22 | 5:23 | 5:33 | \$:55 | | |
| 7:30 | 7:36 | | *8:02 | *8:11 | *8:13 | 5:25 | 5:26 | 5.36 | | * 6:03 | *6: |
| | | 7:40 | *8:04 | *8:13 | *8:15 | 5:50 | 5.51 | 6:01 | *6:20 | 6:34 | 6.6 |
| 7:49 | 7:55 | 8:08 | *8:29 | *8:38 | *8:40 | 6 20 | 6 21 | 6:30 | 6:49 | *7:03 | *7: |
| 8:19 | 8:25 | 8:38 | *8:59 | *9:08 | *9:10 | | | | | | |

| valleymetro.org/servicechanges | 602.253.5000 AZ Relay 711 | VALLEY METRO |
|--------------------------------|------------------------------|-----------------|
|--------------------------------|------------------------------|-----------------|

FIGURES 5 & 6: BUS ROUTE SERVICE CHANGE SAMPLES



Email/E-Blasts

The following list includes major e-blasts or email communications sent to stakeholder groups or distribution lists. For brevity, one-on-one stakeholder communication and daily correspondence to small groups of stakeholders have been excluded from this list.

From July 2021 through June 2024 Valley Metro on behalf of the City of Phoenix sent out approximately 828 email blasts with a total of 1,896,731 deliveries to subscribers that participate in the agency's general outreach and for capital rail projects. A small sample of these communications is included in Table 6.

| Outreach Tool | Definition and Best Practices | | | |
|----------------|-----------------------------------------------------------------------------------------------------------------------------------|--|--|--|
| E-mail/E-blast | Digital messaging to an established Valley Metro email list. Stakeholders may opt-in or out of this list based on their needs. | | | |

| Project | Subject Line | Sent Date | Deliveries | |
|--------------|------------------------------------|-----------|------------|--|
| Agency | Give feedback on April 2022 | 11/3/2021 | 4963 | |
| Outreach | proposed service changes | 11/3/2021 | 4000 | |
| Northwest | Northwest Phase II Construction | 3/25/2022 | 1316 | |
| Extension II | Update | 5/25/2022 | 1310 | |
| Agency | Join the Valley Metro mobile fare | 11/2/2022 | 4905 | |
| Outreach | pilot! | 11/2/2022 | 4905 | |
| SCE/DH | South Central Extension / Downtown | 4/28/2023 | 3543 | |
| | Hub Construction Update | +/20/2020 | 0040 | |
| Commute | Commute Solutions Weekly Update | 9/6/2023 | 2992 | |
| Solutions | Commute Solutions weekly opdate | 9/0/2023 | 2992 | |
| Capitol | Capitol Extension Light Rail New | 1/17/2024 | 2114 | |
| Extension | Route Turnaround at 15th Avenue | 1/1//2024 | 2114 | |

Social Media Messaging/Website Outreach

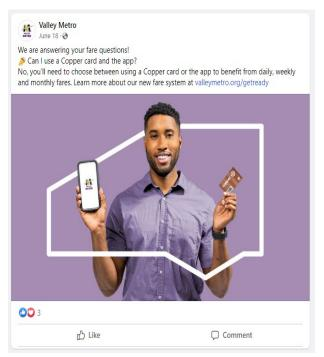
Website updates are not included in the list below. However, updates are made at least monthly for all projects and initiatives, as mentioned earlier in the document. Social media activity is detailed below in a calendar format, with monthly post tallies provided. Examples are included when appropriate.

| Outreach Tool | Definition and Best Practices |
|------------------------------------------|-----------------------------------------------------------------------------------------------------------------------------------------------------------|
| Website/Online Social Media Messaging | Information on projects or initiatives located on the Valley Metro website or Valley Metro social channels (Instagram, Facebook, Twitter, LinkedIn) |

TABLE 7: SOCIAL MEDIA MESSAGING/WEBSITE OUTREACH SAMPLE

| Outreach Topic | FB | TW (X) | IG | Post Example |
|----------------------------------------------|----|-----------|----|------------------------------------------------------|
| Mobile Fare/Copper Card | 6 | 16 | 3 | https://www.facebook.com/share/p/MHmYECEbdtAF5YSd/ |
| Service Changes | 3 | 1 | 3 | https://www.facebook.com/share/v/s5EJJVQaJ8rDzQc1/ |
| Future Projects | 2 | 12 | 6 | https://www.facebook.com/share/p/Z4EitS8vNNmX7eRZ/ |
| Capitol Extension | 5 | 2 | 1 | https://www.facebook.com/share/p/m42MbM6A5b6jUuDR/ |
| South Central Extension – Downtown Hub | 6 | 3 | 4 | https://www.facebook.com/share/p/BHnZ9dEPXUE5p9zg/ |
| Single- Tracking/Construction | 9 | 24 | 1 | https://www.facebook.com/share/p/uNozdRSDtk3qcKdH/ |
| Northwest Extension Phase II | 0 | 5 | 2 | https://x.com/valleymetro/status/1806376095727444278 |
| Heat Relief | 6 | 11 | 9 | https://x.com/valleymetro/status/1807125013692059930 |

FIGURE 7: SOCIAL MEDIA MESSAGING SAMPLE



Public Hearings, Meetings, and Presentations

From July 2021 through June 2024, The City of Phoenix and Valley Metro held approximately 458 public meetings, hearings, events and presentations for our capital bus and rail projects, Bus Rapid Transit projects, Transit Orientated Development projects, fare collection modernization projects, and proposed service changes. These meetings are included in Table 8.

TABLE 8: PUBLIC OUTREACH EVENTS

| Date | Event | Mode |
|-----------|--------------------------------------------------------------------|------------|
| 7/13/2021 | Friends of Transit Tuesday at Chino-Mex | Light Rail |
| 7/15/2021 | Construction Advisory Board North Meeting | Light Rail |
| | Northwest Extension Phase II Construction Advisory Board Public | |
| 7/15/2021 | Meeting | Light Rail |
| | Metro District Community Collaboration meeting - Northwest | |
| 7/20/2021 | Extension Phase II | Light Rail |
| 7/29/2021 | Northwest Extension Phase II 19North Metro District event planning | Light Rail |
| 7/30/2021 | Construction Advisory Board South Meeting | Light Rail |
| 8/6/2021 | Northwest Extension Phase II 19North Community Update | Light Rail |
| 8/17/2021 | Friends of Transit Tuesday at Fast and Friendly Carwash | Light Rail |
| 8/19/2021 | Construction Advisory Board North Meeting | Light Rail |
| 8/19/2021 | Northwest Extension Phase II Presentation - El Caro Block Watch | Light Rail |
| | Northwest Extension Phase II Transportation YOU AZ (Elizabeth | |
| 8/26/2021 | Fretheim, Nikola) | Light Rail |
| 8/27/2021 | Construction Advisory Board South Meeting | Light Rail |

| 8/27/2021 | Northwest Extension Phase II Meeting Attendee - Councilmember O'Brien Monthly Breakfast | Light Rail |
|------------|--------------------------------------------------------------------------------------------|--------------|
| | Northwest Extension Phase II Construction Advisory Board Public | |
| 9/13/2021 | Meeting | Light Rail |
| 9/16/2021 | Construction Advisory Board North Meeting | Light Rail |
| 9/24/2021 | Construction Advisory Board South Meeting | Light Rail |
| 9/28/2021 | Friends of Transit Tuesday at Outback Steakhouse | Light Rail |
| 10/11/2021 | Northwest Extension Phase II Construction Advisory Board Public Meeting | Light Rail |
| 10/19/2021 | October 2021 Route 0A Service Change In-Person Outreach | Bus |
| 10/19/2021 | October 2021 Route 0A Service Change In-Person Outreach | |
| | | Bus |
| 10/19/2021 | October 2021 I-17 RAPID Service Change In-Person Outreach | Bus |
| 10/19/2021 | October 2021 SR-51 RAPID Service Change In-Person Outreach | Bus |
| 10/19/2021 | Northwest Extension Phase II - Metro District Community Meeting | Light Rail |
| 10/20/2021 | October 2021 Route 0A Service Change In-Person Outreach | Bus |
| 10/20/2021 | October 2021 Routes 7, 8 Service Change In-Person Outreach | Bus |
| 10/20/2021 | October 2021 I-17 RAPID Service Change In-Person Outreach | Bus |
| 10/20/2021 | October 2021 SR-51 RAPID Service Change In-Person Outreach | Bus |
| 10/20/2021 | October 2021 I-10W RAPID Service Change In-Person Outreach | Bus |
| 10/20/2021 | October 2021 I-10W RAPID Service Change In-Person Outreach | Bus |
| 10/21/2021 | October 2021Route 7 Service Change In-Person Outreach | Bus |
| 10/21/2021 | Construction Advisory Board North Meeting | Light Rail |
| 11/2/2021 | Northwest Extension Phase II Grand Opening Adelante Healthcare West Phoenix | Light Rail |
| 11/2/2021 | Northwest Extension Phase II Presentation and Tour - Councilmember O'Brien | Light Rail |
| 11/9/2021 | April 2022 MARY Proposed Service Change In-Person Outreach at Desert Sky TC | Bus |
| 11/10/2021 | Northwest Extension Phase II Metro Business Alliance - Safety Committee | Light Rail |
| 11/16/2021 | April 2022 Proposed Service Change Virtual Public Hearing | Bus |
| 11/16/2021 | Northwest Extension Phase II 19 North Fall Trash Pick Up Event | Light Rail |
| 11/18/2021 | Construction Advisory Board North Meeting | Light Rail |
| 11/30/2021 | Friends of Transit Tuesday at South Central Nutrition | Light Rail |
| 12/3/2021 | Construction Advisory Board South Meeting | Light Rail |
| 12/14/2021 | Friends of Transit Tuesday at Jason's Deli | Light Rail |
| | Northwest Extension Phase II - Metro District Community Meeting | |
| 12/14/2021 | Attendees | Light Rail |
| 1/18/2022 | Friends of Transit Tuesday at Trapper's Sushi | Light Rail |
| 1/20/2022 | Construction Advisory Board North Meeting | Light Rail |
| | Valley Metro Webinar: TC Toolkit – Everything You Need for TRP | |
| 1/26/2022 | Success | Valley Metro |
| 1/28/2022 | Construction Advisory Board South Meeting | Light Rail |
| 2/8/2022 | Northwest Extension Phase II Presentation - Transportation YOU AZ | Light Rail |
| | | |

| Northwest Extension Phase II Presentation - Lake Biltmore Block2/9/2022WatchLight Rail2/9/2022SCE Coffee with KiewitLight RailNorthwest Extension Phase II Construction Advisory Board PublicLight Rail2/14/2022MeetingLight Rail2/15/2022Friends of Transit Tuesday at La OlmecaLight Rail2/17/2022Construction Advisory Board North MeetingLight Rail2/17/2022Kettension Phase II -Community Bridges - Supportive2/23/20222/23/2022Housing Development Town Hall AttendeeLight Rail2/25/2022Construction Advisory Board South MeetingLight Rail3/17/2022Construction Advisory Board North MeetingLight Rail3/17/2022Construction Advisory Board North MeetingLight Rail3/18/2022Friends of Transit Friday at Outback SteakhouseLight Rail3/18/2022Friends of Transit Friday at Outback SteakhouseLight Rail3/18/2022Construction Advisory Board South MeetingLight Rail3/18/2022Special Trackwork Installation Open House (virtual)Light Rail4/2/2022Special Trackwork Installation Open House (City Scape)Light Rail |
|-------------------------------------------------------------------------------------------------------------------------------------------------------------------------------------------------------------------------------------------------------------------------------------------------------------------------------------------------------------------------------------------------------------------------------------------------------------------------------------------------------------------------------------------------------------------------------------------------------------------------------------------------------------------------------------------------------------------------------------------------------------------------------------------------------------------------------------------------------------------------------------------------------------------------------------------------------------------------------------------------------------------------|
| 2/9/2022SCE Coffee with KiewitLight RailNorthwest Extension Phase II Construction Advisory Board PublicLight Rail2/14/2022MeetingLight Rail2/15/2022Friends of Transit Tuesday at La OlmecaLight Rail2/17/2022Construction Advisory Board North MeetingLight Rail2/23/2022Housing Development Town Hall AttendeeLight Rail2/23/2022Valley Metro Webinar: This is How We RollValley Metro2/25/2022Construction Advisory Board North MeetingLight Rail3/17/2022Construction Advisory Board South MeetingLight Rail3/18/2022Friends of Transit Friday at Outback SteakhouseLight Rail3/18/2022Northwest Extension Phase II - Community Bridges Town HallLight Rail3/18/2022Gonstruction Advisory Board South MeetingLight Rail3/18/2022Special Trackwork Installation Open House (virtual)Light Rail |
| Northwest Extension Phase II Construction Advisory Board Public2/14/2022MeetingLight Rail2/15/2022Friends of Transit Tuesday at La OlmecaLight Rail2/17/2022Construction Advisory Board North MeetingLight RailNorthwest Extension Phase II -Community Bridges - SupportiveLight Rail2/23/2022Housing Development Town Hall AttendeeLight Rail2/23/2022Valley Metro Webinar: This is How We RollValley Metro2/25/2022Construction Advisory Board South MeetingLight Rail3/17/2022Construction Advisory Board North MeetingLight Rail3/18/2022Friends of Transit Friday at Outback SteakhouseLight Rail3/18/2022Northwest Extension Phase II - Community Bridges Town HallLight Rail3/18/2022Special Trackwork Installation Open House (virtual)Light Rail |
| 2/15/2022Friends of Transit Tuesday at La OlmecaLight Rail2/17/2022Construction Advisory Board North MeetingLight RailNorthwest Extension Phase II -Community Bridges - SupportiveLight Rail2/23/2022Housing Development Town Hall AttendeeLight Rail2/23/2022Valley Metro Webinar: This is How We RollValley Metro2/25/2022Construction Advisory Board South MeetingLight Rail3/17/2022Construction Advisory Board North MeetingLight Rail3/18/2022Friends of Transit Friday at Outback SteakhouseLight Rail3/18/2022Northwest Extension Phase II - Community Bridges Town HallLight Rail3/25/2022Construction Advisory Board South MeetingLight Rail3/18/2022Friends of Transit Friday at Outback SteakhouseLight Rail3/18/2022Special Trackwork Installation Open House (virtual)Light Rail |
| 2/17/2022Construction Advisory Board North MeetingLight RailNorthwest Extension Phase II -Community Bridges - SupportiveLight Rail2/23/2022Housing Development Town Hall AttendeeLight Rail2/23/2022Valley Metro Webinar: This is How We RollValley Metro2/25/2022Construction Advisory Board South MeetingLight Rail3/17/2022Construction Advisory Board North MeetingLight Rail3/18/2022Friends of Transit Friday at Outback SteakhouseLight Rail3/18/2022Northwest Extension Phase II - Community Bridges Town HallLight Rail3/25/2022Construction Advisory Board South MeetingLight Rail3/18/2022Special Trackwork Installation Open House (virtual)Light Rail |
| Northwest Extension Phase II -Community Bridges - Supportive2/23/2022Housing Development Town Hall AttendeeLight Rail2/23/2022Valley Metro Webinar: This is How We RollValley Metro2/25/2022Construction Advisory Board South MeetingLight Rail3/17/2022Construction Advisory Board North MeetingLight Rail3/18/2022Friends of Transit Friday at Outback SteakhouseLight Rail3/18/2022Northwest Extension Phase II - Community Bridges Town HallLight Rail3/25/2022Construction Advisory Board South MeetingLight Rail3/18/2022Special Trackwork Installation Open House (virtual)Light Rail |
| 2/23/2022Housing Development Town Hall AttendeeLight Rail2/23/2022Valley Metro Webinar: This is How We RollValley Metro2/25/2022Construction Advisory Board South MeetingLight Rail3/17/2022Construction Advisory Board North MeetingLight Rail3/18/2022Friends of Transit Friday at Outback SteakhouseLight Rail3/18/2022Northwest Extension Phase II - Community Bridges Town HallLight Rail3/25/2022Construction Advisory Board South MeetingLight Rail3/18/2022Special Trackwork Installation Open House (virtual)Light Rail |
| 2/23/2022Valley Metro Webinar: This is How We RollValley Metro2/25/2022Construction Advisory Board South MeetingLight Rail3/17/2022Construction Advisory Board North MeetingLight Rail3/18/2022Friends of Transit Friday at Outback SteakhouseLight Rail3/18/2022Northwest Extension Phase II - Community Bridges Town HallLight Rail3/25/2022Construction Advisory Board South MeetingLight Rail3/31/2022Special Trackwork Installation Open House (virtual)Light Rail |
| 2/25/2022Construction Advisory Board South MeetingLight Rail3/17/2022Construction Advisory Board North MeetingLight Rail3/18/2022Friends of Transit Friday at Outback SteakhouseLight Rail3/18/2022Northwest Extension Phase II - Community Bridges Town HallLight Rail3/25/2022Construction Advisory Board South MeetingLight Rail3/31/2022Special Trackwork Installation Open House (virtual)Light Rail |
| 3/17/2022Construction Advisory Board North MeetingLight Rail3/18/2022Friends of Transit Friday at Outback SteakhouseLight Rail3/18/2022Northwest Extension Phase II - Community Bridges Town HallLight Rail3/25/2022Construction Advisory Board South MeetingLight Rail3/31/2022Special Trackwork Installation Open House (virtual)Light Rail |
| 3/18/2022Friends of Transit Friday at Outback SteakhouseLight Rail3/18/2022Northwest Extension Phase II - Community Bridges Town HallLight Rail3/25/2022Construction Advisory Board South MeetingLight Rail3/31/2022Special Trackwork Installation Open House (virtual)Light Rail |
| 3/18/2022Northwest Extension Phase II - Community Bridges Town HallLight Rail3/25/2022Construction Advisory Board South MeetingLight Rail3/31/2022Special Trackwork Installation Open House (virtual)Light Rail |
| 3/25/2022Construction Advisory Board South MeetingLight Rail3/31/2022Special Trackwork Installation Open House (virtual)Light Rail |
| 3/31/2022 Special Trackwork Installation Open House (virtual) Light Rail |
| |
| 1/2/2022 Special Trackwork Installation Open House (City Scane) |
| +12/2022 Special Hackwork installation Open House (City Stape) Light Rall |
| 4/5/2022 Special Trackwork Installation Open House (City Hall) Light Rail |
| Special Trackwork Installation Open House (Phoenix Convention |
| 4/6/2022 Center) Light Rail |
| 4/9/2022 Maryvale Resource Fair Bus |
| Northwest Extension Phase II Construction Advisory Board Public 4/11/2022 Meeting Light Rail |
| 4/13/2022 Special Trackwork Installation Open House (virtual) Light Rail |
| Valley Metro Webinar: You Can Make a Difference this Earth Day with |
| 4/14/2022 Tom Szaky Valley Metro |
| 4/15/2022 Friends of Transit Friday at Gino's Pizza Light Rail |
| 4/18/2022 Casa Pedro Ruiz MARY Circulator Presentation Bus |
| Northwest Extension Phase II Presentation - North Mountain Village |
| 4/20/2022 Planning Committee Light Rail |
| 4/21/2022 Construction Advisory Board North Meeting Light Rail |
| 4/27/2022 Valley Metro Webinar: Navigating Construction Valley-Wide Valley Metro |
| 4/28/2022 Construction Advisory Board North & South Construction Sites Tour Light Rail |
| 4/29/2022 Construction Advisory Board South Meeting Light Rail |
| 5/1/2022 Cinco de Mayo 2022 Light Rail |
| 5/10/2022 Engineers of the Future - VH Lassen Elementary Light Rail |
| 5/10/2022 Friends of Transit Tuesday at Oasis Raspados Light Rail |
| 5/11/2022 SCE Coffee with Kiewit Light Rail |
| 5/12/2022 Valley Metro Webinar: Best Workplaces for Commuters Program Valley Metro |
| 5/18/2022 October 2022 Proposed Service Changer Public Hearing Bus |
| 5/19/2022 Construction Advisory Board North Meeting Light Rail |
| 5/25/2022 Valley Metro Webinar: Vanpools – Transit's Secret Weapon Valley Metro |
| 5/27/2022 Construction Advisory Board South Meeting Light Rail |

| 6/9/2022 | Maryvale Village Planning Committee MARY Circulator Presentation | Bus |
|------------|-----------------------------------------------------------------------------------------------------|--------------|
| 6/16/2022 | Construction Advisory Board North Meeting | Light Rail |
| 6/17/2022 | Friends of Transit Friday at Cake Lady Studios & Events | Light Rail |
| 6/22/2022 | Valley Metro Webinar: Preparing for Your TRP Monitoring Session | Valley Metro |
| 6/24/2022 | Construction Advisory Board South Meeting | Light Rail |
| 7/11/2022 | Central Park Neighborhood Association Meeting | Light Rail |
| 7/12/2022 | Friends of Transit Tuesday at The Desmond Spirits & Oven | Light Rail |
| 7/14/2022 | Valley Metro Webinar: Special session - Change Management for Today's World | Valley Metro |
| 7/21/2022 | Northwest Extension Phase II - Meeting Attendee - Metro District Safety Meeting | Light Rail |
| 7/22/2022 | Construction Advisory Board North Meeting | Light Rail |
| 7/27/2022 | Valley Metro Webinar: Winning Advice – Clean Air Campaign Awards Nominations | Valley Metro |
| 7/29/2022 | Construction Advisory Board South Meeting | Light Rail |
| 8/10/2022 | SCE Coffee with Kiewit | Light Rail |
| 8/18/2022 | Northwest Extension Phase II Chillin' With A Cop | Light Rail |
| 8/22/2022 | Construction Advisory Board North Meeting | Light Rail |
| 8/24/2022 | Valley Metro Webinar: Getting There: Fun ways to promote alternative modes | Valley Metro |
| 8/26/2022 | Construction Advisory Board South Meeting | Light Rail |
| 9/13/2022 | Friends of Transit Tuesday at Ultra Suds | Light Rail |
| 9/14/2022 | DASH Phase 1 Public Engagement- Online Survey | Bus |
| 9/14/2022 | DASH Phase 1 Online Survey Email Blasé | Bus |
| 9/15/2022 | Construction Advisory Board North Meeting | Light Rail |
| 9/20/2022 | Central Park Neighborhood Association Meeting | Light Rail |
| 9/21/2022 | DASH Circulator Outreach | Bus |
| 9/22/2022 | DASH Circulator Outreach | Bus |
| 9/22/2022 | Capitol Extension Project Presentation | Light Rail |
| 9/23/2022 | DASH Circulator Outreach | Bus |
| 9/28/2022 | DASH Phase 1 Public Engagement- Meeting | Bus |
| 9/28/2022 | Valley Metro Webinar: Let Share The Ride Support Your Efforts | Valley Metro |
| 9/30/2022 | Construction Advisory Board South Meeting | Light Rail |
| 10/3/2022 | Public Engagement Survey | BRT |
| 10/4/2022 | Northwest Extension Phase II - Cactus Wren Block Watch Northwest Extension Phase II Presentation | Light Rail |
| 10/10/2022 | Northwest Extension Phase II Construction Advisory Board Public Meeting | Light Rail |
| 10/13/2022 | Northwest Extension Phase II Presentation - Flores (Transportation YOU AZ) | Light Rail |
| 10/19/2022 | Friends of Transit Wednesday at El Mesquite Cocina Mexicana | Light Rail |
| 10/20/2022 | Construction Advisory Board North Meeting | Light Rail |
| 10/20/2022 | Transportation YOU AZ (ADOT Traffic Operations Center Tour) | Light Rail |

| 10/22/2022 | GAIN (Washington Activity Center) | Light Rail |
|---------------------------------------------------------------|---------------------------------------------------------------------------------------------------------------------------------------------------------------------------------------------------------------------------------------------------------------------------------------------------------------------------------------------------------------------------------------------------------------------------------|------------------------------------------------------------------------------------|
| 10/23/2022 | Valley Metro Webinar: TRP Unmasked: Who Does What? | Valley Metro |
| 10/28/2022 | Construction Advisory Board South Meeting | Light Rail |
| 11/4/2022 | Train the Travel Trainer Workshop | Valley Metro |
| 11/6/2022 | Maryvale Village Planning Committee MARY Circulator Presentation | Bus |
| | Northwest Extension Phase II Presentation - Lake Biltmore Block | |
| 11/8/2022 | Watch | Light Rail |
| 11/8/2022 | Transportation YOU AZ Presentation (Jessica Mefford-Miller, VM CEO) | Light Rail |
| | Northwest Extension Phase II Construction Advisory Board Public | |
| 11/14/2022 | Meeting | Light Rail |
| 11/15/2022 | Friends of Transit Tuesday at EZ Bachi | Light Rail |
| 11/16/2022 | Supplemental Business Survey | BRT |
| 11/16/2022 | April 2023 Proposed Service Change Public Hearing | Bus |
| 11/16/2022 | Valley Metro Webinar: Managing the TRP Annual Survey | Valley Metro |
| 11/17/2022 | Construction Advisory Board North Meeting | Light Rail |
| 11/18/2022 | Construction Advisory Boards November 2022 OMC Tour | Light Rail |
| 11/29/2022 | Construction Advisory Board South Meeting | Light Rail |
| 12/1/2022 | Central Park Neighborhood Association Meeting | Light Rail |
| 12/3/2022 | Fiesta on Central 2022 | Light Rail |
| 12/6/2022 | APTA Northwest Extension Phase II Corridor Tour | Light Rail |
| 12/7/2022 | Lansford (Transportation YOU AZ) | Light Rail |
| 12/13/2022 | Friends of Transit Tuesday at Jason's Deli | Light Rail |
| | DASH Phase 2 Public Engagement- Central City Village Planning | |
| 1/9/2023 | Committee | Bus |
| 1/9/2023 | DASH Phase 2 Public Engagement- Meeting | Bus |
| | Northwest Extension Phase II Construction Advisory Board Public | |
| 1/9/2023 | Meeting | Light Rail |
| 1/9/2023 | Northwest Extension Phase II Construction Advisory Board Public Meeting | Light Rail |
| 1/12/2023 | VMAAG ADA Station Testing | Light Rail |
| 1/13/2023 | | |
| 1/15/2025 | DASH Dhaca 2 Dublic Engagement, Opling Survey | Duc |
| | DASH Phase 2 Public Engagement- Online Survey | Bus |
| 1/12/2022 | Northwest Extension Phase II Corridor Tour for Construction Advisory | |
| 1/13/2023 | Northwest Extension Phase II Corridor Tour for Construction Advisory Board Members | Light Rail |
| 1/19/2023 | Northwest Extension Phase II Corridor Tour for Construction Advisory Board Members Construction Advisory Board North Meeting | Light Rail Light Rail |
| | Northwest Extension Phase II Corridor Tour for Construction Advisory Board Members Construction Advisory Board North Meeting Friends of Transit Friday at Poncho's | Light Rail |
| 1/19/2023 1/20/2023 | Northwest Extension Phase II Corridor Tour for Construction Advisory Board Members Construction Advisory Board North Meeting Friends of Transit Friday at Poncho's Valley Metro Webinar: Resource Review – Set Yourself Up for TRP | Light Rail Light Rail Light Rail |
| 1/19/2023 1/20/2023 1/25/2023 | Northwest Extension Phase II Corridor Tour for Construction Advisory Board Members Construction Advisory Board North Meeting Friends of Transit Friday at Poncho's Valley Metro Webinar: Resource Review – Set Yourself Up for TRP Success | Light Rail Light Rail Light Rail Valley Metro |
| 1/19/2023 1/20/2023 1/25/2023 1/27/2023 | Northwest Extension Phase II Corridor Tour for Construction Advisory Board Members Construction Advisory Board North Meeting Friends of Transit Friday at Poncho's Valley Metro Webinar: Resource Review – Set Yourself Up for TRP Success Construction Advisory Board South Meeting | Light Rail Light Rail Light Rail Valley Metro Light Rail |
| 1/19/2023 1/20/2023 1/25/2023 | Northwest Extension Phase II Corridor Tour for Construction Advisory Board Members Construction Advisory Board North Meeting Friends of Transit Friday at Poncho's Valley Metro Webinar: Resource Review – Set Yourself Up for TRP Success Construction Advisory Board South Meeting Grand 35/Indian School In-Person Meeting at Alhambra HS | Light Rail Light Rail Light Rail Valley Metro |
| 1/19/2023 1/20/2023 1/25/2023 1/27/2023 1/31/2023 | Northwest Extension Phase II Corridor Tour for Construction Advisory Board Members Construction Advisory Board North Meeting Friends of Transit Friday at Poncho's Valley Metro Webinar: Resource Review – Set Yourself Up for TRP Success Construction Advisory Board South Meeting Grand 35/Indian School In-Person Meeting at Alhambra HS DASH Phase 2 Public Engagement- Phoenix Community Alliance | Light Rail Light Rail Valley Metro Light Rail BRT |
| 1/19/2023 1/20/2023 1/25/2023 1/27/2023 | Northwest Extension Phase II Corridor Tour for Construction Advisory Board Members Construction Advisory Board North Meeting Friends of Transit Friday at Poncho's Valley Metro Webinar: Resource Review – Set Yourself Up for TRP Success Construction Advisory Board South Meeting Grand 35/Indian School In-Person Meeting at Alhambra HS | Light Rail Light Rail Light Rail Valley Metro Light Rail BRT Bus |
| 1/19/2023 1/20/2023 1/25/2023 1/27/2023 1/31/2023 | Northwest Extension Phase II Corridor Tour for Construction Advisory Board Members Construction Advisory Board North Meeting Friends of Transit Friday at Poncho's Valley Metro Webinar: Resource Review – Set Yourself Up for TRP Success Construction Advisory Board South Meeting Grand 35/Indian School In-Person Meeting at Alhambra HS DASH Phase 2 Public Engagement- Phoenix Community Alliance | Light Rail Light Rail Valley Metro Light Rail BRT |

| 2/17/2023 | Train the Travel Trainer Workshop | Valley Metro |
|---------------|----------------------------------------------------------------------------------------------------------------------------------|--------------|
| 2/24/2023 | Construction Advisory Board South Meeting | Light Rail |
| | DASH Phase 2 Public Engagement- Phoenix Community Alliance | |
| 2/28/2023 | Multi-Modal Connectivity Meeting | Bus |
| 2/28/2023 | Friends of Transit Tuesday at Subway | Light Rail |
| 3/3/2023 | Construction Advisory Boards Construction Site Tour | Light Rail |
| a /a /a aa a | West Phoenix Alternative Analysis In-Person Meeting at Trevor Brown | |
| 3/9/2023 | HS | BRT |
| 2 /2 /2 2 2 2 | West Phoenix Alternatives Analysis Public Meeting (Trevor G. Browne | LIGT |
| 3/9/2023 | High School) | НСТ |
| 3/13/2023 | Northwest Extension Phase II Construction Advisory Board Public Meeting | Light Rail |
| 3/16/2023 | West Phoenix Alternatives Analysis Virtual Public Meeting | BRT |
| 3/16/2023 | Construction Advisory Board North Meeting | Light Rail |
| 3/16/2023 | West Phoenix Alternatives Analysis Public Meeting (Virtual) | HCT |
| | West Phoenix Alternatives Analysis Inductive Weeting (Virtual) West Phoenix Alternatives Analysis In-Person Public Meeting at | |
| 3/18/2023 | Maryvale Community Center | BRT |
| | West Phoenix Alternatives Analysis Public Meeting (Desert West | BIII |
| 3/18/2023 | Community Center) | НСТ |
| | District 1 Community Meeting at the DoubleTree by Hilton Phoenix | |
| 3/20/2023 | North at Metrocenter | BRT |
| 3/20/2023 | Engineers of the Future Launch | Light Rail |
| 3/21/2023 | BRT Online Meeting and Survey | BRT |
| 3/21/2023 | In-Person meeting at Carl Hayden Community High School | BRT |
| 3/22/2023 | Valley Metro Webinar: Let's Get Engaged | Valley Metro |
| 3/22/2023 | Valley Metro Webinar: Rolling Toward Valley Bike Month | Valley Metro |
| 2/22/2022 | Alhambra Neighborhood Association Meeting at the Alhambra | |
| 3/23/2023 | Elementary School District | BRT |
| 3/24/2023 | Friends of Transit Friday at Crazy Jim's | Light Rail |
| 3/28/2023 | In-Person Public Meeting at Trinity United Methodist Church | BRT |
| | Capitol Extension at PCA Multi-modal Connectivity Committee | |
| 3/28/2023 | (MMCA) | Light Rail |
| 3/31/2023 | Construction Advisory Board South Meeting | Light Rail |
| 4/3/2023 | West Phoenix Alternatives Analysis Presentation to Encanto VPC | HCT |
| 4/4/2023 | BRT Virtual Public Meeting in English and Spanish | BRT |
| 4/10/2023 | Met with Cade Johnson owner of Gorman Cooler Supply | BRT |
| 11010000 | Northwest Extension Phase II Construction Advisory Board Public | |
| 4/10/2023 | Meeting | Light Rail |
| 4/11/2023 | Pop-Up Event at Metrocenter Transit Center | BRT |
| 4/11/2023 | Friends of Transit Tuesday at La Olmeca | Light Rail |
| | West Phoenix Alternatives Analysis / District 4 Community Chat at | LIOT |
| 4/11/2023 | Neveria Chayos | HCT |
| 4/12/2023 | District 4 Community Chat at Neveria Chayos | BRT |

| 4/12/2023 | In-Person Public Meeting at the Maryvale Village Planning Committee at the Desert West Community Center | BRT |
|-----------|----------------------------------------------------------------------------------------------------------------|--------------------|
| | West Phoenix Alternatives Analysis Maryvale Village Planning | |
| 4/12/2023 | Committee Presentation | НСТ |
| 4/12/2023 | West Phoenix Alternatives Analysis Maryvale VPC Presentation | НСТ |
| 4/13/2023 | In-Person Pop-Up Event at the Central Station Transit Center | BRT |
| 4/13/2023 | In-Person Public Meeting with North Glen Square Neighborhood Association at Trinity United Methodist Church | BRT |
| 4/17/2023 | Central City Village Planning Committee Meeting at Phoenix Elementary School District | BRT |
| 4/17/2023 | Capitol Extension Central City VPC Presentation | Light Rail |
| 4/18/2023 | April 2023 Route 28 In-Person Outreach | Bus |
| 4/18/2023 | April 2023 Route 61 In-Person Outreach | Bus |
| 4/19/2023 | In-Person Meeting with North Mountain Village Planning Committee | BRT |
| 4/19/2023 | April 2023 Route 28 In-Person Outreach | Bus |
| 4/19/2023 | April 2023 Route 61 In-Person Outreach | Bus |
| 4/20/2023 | April 2023 Route 28 In-Person Outreach | Bus |
| 4/20/2023 | April 2023 Route 61 In-Person Outreach | Bus |
| 4/20/2023 | Valley Metro Webinar: Make This Earth Day Matter with Tom Szaky | Valley Metro |
| 4/24/2023 | April 2023 Route 28 In-Person Outreach | Bus |
| 4/24/2023 | April 2023 Route 61 In-Person Outreach | Bus |
| 4/24/2023 | West Phoenix Alternatives Analysis Public Meeting (Desert West Community Center) | НСТ |
| 4/25/2023 | DASH Phase 3 Public Engagement- Phoenix Community Alliance Multi-Modal Connectivity Meeting | Bus |
| 4/25/2023 | West Phoenix Alternatives Analysis Alhambra Village Planning Committee Presentation | НСТ |
| 4/26/2023 | Valley Metro Webinar: Managing Multiple Travel Reduction Program (TRP) Sites | Valley Metro |
| 4/28/2023 | Construction Advisory Board South Meeting | Light Rail |
| 5/7/2023 | South Central TOC/WU Code Education- Online Survey | Light Rail- TOD |
| 5/8/2023 | South Central TOC/WU Code Education- Lincoln/Central area | Light Rail- TOD |
| 5/9/2023 | Friends of Transit Tuesday at Dog Haus | Light Rail |
| 5/10/2023 | October 2023 Proposed Service Change- Route 19 In-Person Outreach | Bus |
| 5/10/2023 | October 2023 Proposed Service Change- Route 70 In-Person Outreach | Bus |
| 5/10/2023 | October 2023 Proposed Service Change- DASH In-Person Outreach | Bus |
| 5/11/2023 | October 2023 Proposed Service Change- Route 0 In-Person Outreach | Bus |
| 5/11/2023 | October 2023 Proposed Service Change- Route 3 In-Person Outreach | Bus |
| 5/11/2023 | October 2023 Proposed Service Change- Route 7 In-Person Outreach | Bus |
| 5/11/2023 | October 2023 Proposed Service Change- Route 19 In-Person Outreach | Bus |
| 5/12/2023 | October 2023 Proposed Service Change- Route 0 In-Person Outreach | Bus |
| | | |

| 5/12/2023 | October 2023 Proposed Service Change- Route 3 In-Person Outreach | Bus |
|-----------|-------------------------------------------------------------------|--------------------|
| 5/12/2023 | October 2023 Proposed Service Change- Route 70 In-Person Outreach | Bus |
| 5/13/2023 | Capitol Extension 15% Design Public Meeting | Light Rail |
| 5/16/2023 | October 2023 Proposed Service Change- Route 0 In-Person Outreach | Bus |
| 5/16/2023 | October 2023 Proposed Service Change- Route 3 In-Person Outreach | Bus |
| 5/16/2023 | October 2023 Proposed Service Change- Route 35 In-Person Outreach | Bus |
| 5/17/2023 | October 2023 Proposed Service Change- Route 7 In-Person Outreach | Bus |
| 5/17/2023 | October 2023 Proposed Service Change- Route 19 In-Person Outreach | Bus |
| 5/17/2023 | October 2023 Proposed Service Change- Route 35 In-Person Outreach | Bus |
| 5/17/2023 | October 2023 Proposed Service Change- DASH In-Person Outreach | Bus |
| 5/18/2023 | October 2023 Proposed Service Change- Route 7 In-Person Outreach | Bus |
| 5/18/2023 | Construction Advisory Board North Meeting | Light Rail |
| 5/22/2023 | October 2023 Proposed Service Change- Route 0 In-Person Outreach | Bus |
| 5/22/2023 | October 2023 Proposed Service Change- Route 7 In-Person Outreach | Bus |
| 5/22/2023 | October 2023 Proposed Service Change- Route 19 In-Person Outreach | Bus |
| 5/22/2023 | October 2023 Proposed Service Change- Route 35 In-Person Outreach | Bus |
| 5/23/2023 | October 2023 Proposed Service Change- Route 0 In-Person Outreach | Bus |
| 5/23/2023 | October 2023 Proposed Service Change- Route 7 In-Person Outreach | Bus |
| 5/24/2023 | October 2023 Proposed Service Change- Route 35 In-Person Outreach | Bus |
| 5/24/2023 | October 2023 Proposed Service Change- DASH In-Person Outreach | Bus |
| 5/24/2023 | Capitol Extension 15% Design Public Meeting (Virtual) | Light Rail |
| 5/24/2023 | October 2023 Proposed Service Changes Hybrid Public Hearing | Bus |
| 5/24/2023 | Valley Metro Webinar: Vanpools: Transit's Secret Weapon | Valley Metro |
| 5/25/2023 | Capitol Extension 15% Design Public Meeting (Virtual) | Light Rail |
| 5/26/2023 | Construction Advisory Board South Meeting | Light Rail |
| 6/1/2023 | West Phoenix Outreach Event at El Oso Park | НСТ |
| 6/3/2023 | West Phoenix Outreach Event at Mariposa Park | НСТ |
| | Northwest Extension Phase II Construction Advisory Board Public | |
| 6/12/2023 | Meeting | Light Rail |
| 6/13/2023 | Friends of Transit Tuesday at Ultra Suds | Light Rail |
| | | Light Rail- |
| 6/16/2023 | South Central TOC/WU Code Education- Audubon/Central area | TOD |
| 6/21/2023 | South Central TOC/WU Code Education- Broadway/Central Station | Light Rail- TOD |
| 0/21/2023 | area | Light Rail- |
| 6/26/2023 | South Central TOC/WU Code Education- Roeser/Central Station area | TOD |
| | | Light Rail- |
| 6/27/2023 | South Central TOC/WU Code Education- Southern/Central area | TOD |
| 6/27/2023 | West Phoenix Alternatives Analysis Public Meeting | НСТ |
| 6/28/2023 | West Phoenix Alternatives Analysis Public Meeting (Virtual) | НСТ |
| 6/29/2023 | District 4 Community Meeting | BRT |
| 6/29/2023 | South Central TOC/WU Code Education- Baseline/Central area | Light Rail- TOD |
| | | |

| | South Control TOC/WILL Code Education Downtown Dhooniy Control | Licht Dail |
|------------------|-----------------------------------------------------------------------------------------------|--------------------|
| 6/30/2023 | South Central TOC/WU Code Education- Downtown Phoenix Central Hub | Light Rail- TOD |
| 6/30/2023 | Construction Advisory Board South Meeting | Light Rail |
| 7/7/2023 | South Central TOC/WU Code Education- Buckeye/Central Station area | Light Rail- TOD |
| 7/10/2023 | West Phoenix Alternatives Analysis Encanto VPC Presentation | НСТ |
| 7/12/2023 | West Phoenix Alternatives Analysis Maryvale VPC Presentation | НСТ |
| 7/18/2023 | Friends of Transit Tuesday at Taqueria Tepehuaje | Light Rail |
| 7/20/2023 | Construction Advisory Board North Meeting | Light Rail |
| 7/25/2023 | West Phoenix Alternatives Analysis Alhambra VPC Presentation | НСТ |
| 7/26/2023 | Valley Metro Webinar: Winning Advice – Clean Air Campaign Nominations | Valley Metro |
| 7/28/2023 | Construction Advisory Board South Meeting | Light Rail |
| 7/29/2023 | West Phoenix D5 Back to School Backpack Event | НСТ |
| 8/2/2023 | Fare System Upgrades Public Hearing | Valley Metro |
| 8/8/2023 | Capitol Extension Public Art Services: Pre-Submittal Conference | Light Rail |
| 8/8/2023 | Friends of Transit Tuesday at The Yard Milkshake Bar | Light Rail |
| 8/17/2023 | Construction Advisory Board North Meeting | Light Rail |
| 8/23/2023 | Valley Metro Webinar: Is Prop 400E for Me? | Valley Metro |
| 9/20/2023 | North Mountain Village Planning Committee | Light Rail- TOD |
| 9/20/2023 | Friends of Transit Tuesday at Central BBQ House | Light Rail |
| 9/21/2023 | Construction Advisory Board North Meeting | Light Rail |
| 9/21/2023 | West Phoenix Alternatives Analysis Public Meeting (Virtual) | НСТ |
| 9/26/2023 | West Phoenix Alternatives Analysis Alhambra VPC Presentation | НСТ |
| 9/27/2023 | Valley Metro Webinar: Supporting the Bunny Slipper Brigade: Managing Work-at-Home Programs | Valley Metro |
| 9/27/2023 | West Phoenix Alternatives Analysis Public Meeting (Desert West Community Center) | НСТ |
| 9/29/2023 | Construction Advisory Board South Meeting | Light Rail |
| 10/2/2023 | West Phoenix Alternatives Analysis Encanto VPC Presentation | НСТ |
| 10/4/2023 | 19North Community Alliance Meeting | Light Rail- TOD |
| 10/4/2023 | Northwest Extension Phase II Public Meeting - 19North Community Alliance Update | Light Rail |
| 10/10/2023 | Friends of Transit Tuesday at Sticklers | Light Rail |
| 10/11/2023 | West Phoenix Alternatives Analysis Maryvale VPC Presentation | НСТ |
| 10/12/2023 | West Phoenix Alternatives Analysis Public Meeting (Adam Diaz Senior Center) | НСТ |
| 10/17/2023 | October 2023 Route 3 Outreach | Bus |
| 10/17/2023 | October 2023 Route 7 Outreach | Bus |
| 10/17/2023 | October 2023 Route 70 Outreach | Bus |
| 10/18/2023 | October 2023 Route 3 Outreach | Bus |
| _ 2, _ 2, _ 2020 | | |

| October 2023 Route 7 Outreach | Bus |
|----------------------------------------------------------|-------------------------------------------------------------------------------------------------------------------------------------------------------------------------------------------------------------------------------------------------------------------------------------------------------------------------------------------------------------------------------------------------------------------------------------------------------------------------------------------------------------------------------------------------------------------------------------------------------------------------------------------------------------------------------------------------------------------------------------------------------------------------------------------------------------------------------------------------------------------------------------------------------------------------------------------------------------------------------------------------------------------------------------------------------------|
| October 2023 Route 19 Outreach | Bus |
| October 2023 Route 35 Outreach | Bus |
| | Light Rail- |
| | TOD |
| October 2023 Route 3 Outreach | Bus |
| October 2023 Route 7 Outreach | Bus |
| October 2023 Route 19 Outreach | Bus |
| October 2023 Route 27 Outreach | Bus |
| October 2023 Route 35 Outreach | Bus |
| October 2023 Route 70 Outreach | Bus |
| Construction Advisory Board North Meeting | Light Rail |
| Construction Advisory Boards worksite tour | Light Rail |
| Valley Metro Webinar: Transit 101 | Valley Metro |
| Construction Advisory Board South Meeting | Light Rail |
| | Light Rail- |
| Alta Vista Neighborhood Block Watch GAIN Event | TOD |
| | Light Rail- |
| | TOD |
| | Light Rail |
| | Light Rail |
| | Light Rail- |
| First Watch | TOD |
| Friends of Transit Tuesday at Red Velvet Bakery | Light Rail |
| Trunk or Treat 2023 | Light Rail |
| April 2024 Proposed Service Change Hybrid Public Hearing | Bus |
| | Light Rail |
| Thelda Williams Transit Center Dedication and Memorial | Light Rail |
| Fiesta on Central 2023 | Light Rail |
| | Light Rail- |
| Thrive Point High School | TOD |
| Train the Travel Trainer Workshop | Valley Metro |
| Construction Advisory Board South Meeting | Light Rail |
| | Light Rail- |
| General Plan Symposium- Surveys | TOD |
| | Light Rail- |
| Shaw Butte Neighborhood Alliance Open House | TOD |
| Conversing Multiple Pusinesses | Light Rail- |
| | TOD |
| Friends of fransic weathesday at GINO'S PIZZa | Light Rail Light Rail- |
| | |
| | October 2023 Route 35 OutreachOctober 2023 Route 35 OutreachNorth Mountain Village Planning CommitteeOctober 2023 Route 3 OutreachOctober 2023 Route 7 OutreachOctober 2023 Route 19 OutreachOctober 2023 Route 27 OutreachOctober 2023 Route 35 OutreachOctober 2023 Route 70 OutreachOctober 2023 Route 70 OutreachOctober 2023 Route 70 OutreachConstruction Advisory Board North MeetingConstruction Advisory Board South MeetingConstruction Advisory Board South MeetingAlta Vista Neighborhood Block Watch GAIN EventFirst Friday Career Fair - Cortez High SchoolNorthwest Extension Phase II Presentation - Metro Block WatchNorthwest Extension Phase II Presentation and Tour - MPactConferenceFirends of Transit Tuesday at Red Velvet BakeryTrunk or Treat 2023April 2024 Proposed Service Change Hybrid Public HearingConstruction Advisory Board North MeetingThelda Williams Transit Center Dedication and MemorialFiesta on Central 2023Thrive Point High SchoolTrain the Travel Trainer WorkshopConstruction Advisory Board South Meeting |

| 1/4/2024 | Thelda Williams Transit Center and Metro Parkway Station Tour for Community Organizations | Light Rail |
|-----------|-------------------------------------------------------------------------------------------------|--------------------|
| 1/5/2024 | Thelda Williams Transit Center and Metro Parkway Station Tour for VM and COP Staff (Night Tour) | Light Rail |
| 1,5,2024 | | Light Rail- |
| 1/9/2024 | Lake Biltmore Block Watch | TOD |
| | Northwest Extension Phase II Presentation - Lake Biltmore Block | |
| 1/9/2024 | Watch (Project Train Testing and Opening) | Light Rail |
| 1/11/2024 | Thelda Williams Transit Center and Metro Parkway Station Tour for Industry Members | Light Rail |
| | Thelda Williams Transit Center and Metro Parkway Station Tour for | |
| 1/12/2024 | Local School Administrators and City of Phoenix Staff | Light Rail |
| | | Light Rail- |
| 1/13/2024 | Superhero Saturday and Metro District Office Grand Opening | TOD |
| 1/13/2024 | Superhero Saturday | Light Rail |
| | | Light Rail- |
| 1/16/2024 | Bell Road Business Alliance Meeting | TOD |
| 1/16/2024 | Friends of Transit Tuesday at EZBachi | Light Rail |
| 1/18/2024 | Construction Advisory Board North Meeting | Light Rail |
| 1/19/2024 | Si Se Puede/Maricopa County | Light Rail- TOD |
| 1/22/2024 | Metrocenter Transit Center Relocation Outreach | Bus |
| 1/23/2024 | Metrocenter Transit Center Relocation Outreach | Bus |
| 1/23/2024 | Advance Community Organization | Light Rail- TOD |
| 1/24/2024 | Metrocenter Transit Center Relocation Outreach | Bus |
| 1/24/2024 | Northwest Extension Phase II Presentation - Cactus Park Community Alliance Presentation | Light Rail |
| 1/24/2024 | Valley Metro Webinar: New Year - New Start: Set Yourself Up for TRP Success Webinar | Valley Metro |
| 1/25/2024 | Metrocenter Transit Center Relocation Outreach | Bus |
| 1/25/2024 | Northwest Extension Phase II Presentation - VMAAG Project Presentation | Light Rail |
| 1/26/2024 | Metrocenter Transit Center Relocation Outreach | Bus |
| 1/27/2024 | Light Rail Grand Opening Event | Light Rail- TOD |
| 1/27/2024 | Northwest Extension Phase II Opening Celebration | Light Rail |
| 1/29/2024 | District One Councilmember O'Brien Community Meeting | Light Rail- TOD |
| | | Light Rail- |
| 1/30/2024 | North Phoenix Chamber of Commerce | TOD |
| 1/30/2024 | Northwest Extension Phase II Presentation - North Phoenix Chamber of Commerce | Light Rail |
| | | |

| | | Light Rail- |
|-----------|----------------------------------------------------------------------------------------------|--------------------|
| 1/31/2024 | Try Me Bicycle Event | TOD |
| 2/1/2024 | Phoenix West Rotary Club | Light Rail- TOD |
| 2/1/2024 | Northwest Extension Phase II Presentation - Phoenix West Rotary Club | Light Rail |
| 2/3/2024 | Future Phoenix High-Capacity Transit Projects Meeting at Burton Barr Central Library | BRT |
| 2/3/2024 | Future Phoenix High-Capacity Transit Projects Joint COP/VM | Light Rail- TOD |
| 2/3/2024 | Valley Metro/City of Phoenix Future High-capacity Transit Projects | Light Rail- TOD |
| 2/3/2024 | Future Phoenix High-Capacity Transit Public Meeting #1 (Burton Barr Library) | Light Rail |
| 2/5/2024 | Metro Block Watch | Light Rail- TOD |
| 2/7/2024 | Coffee with a Cop – Cactus Park | Light Rail- TOD |
| 2/8/2024 | Future Phoenix High-Capacity Transit Projects Meeting at the Desert West Community Center | BRT |
| 2/8/2024 | Future Phoenix High-Capacity Transit Projects Joint COP/VM | Light Rail- |
| | | Light Rail- |
| 2/8/2024 | City of Phoenix Isaac Redevelopment Area Meeting | Light Rail- |
| 2/8/2024 | Valley Metro/City of Phoenix Future High-capacity Transit Projects | TOD |
| 2/8/2024 | Future Phoenix High-Capacity Transit Public Meeting #2 (Desert West Community Center) | Light Rail |
| 2/9/2024 | Cafecito con los oficiales | Light Rail- TOD |
| 2/13/2024 | Salud en Balance | Light Rail- TOD |
| 2/13/2024 | Friends of Transit Tuesday at El Tacazo | Light Rail |
| 2/14/2024 | Wesley Community & Health Center at Golden Gate | Light Rail- TOD |
| 2/14/2024 | 117-51st Ave School Canvassing | Light Rail- TOD |
| 2/14/2024 | Valley Metro Webinar: Vanpool Program Changes You'll Love Webinar | Valley Metro |
| 2/15/2024 | Future Phoenix High-Capacity Transit Projects Virtual Meeting | BRT |
| 2/15/2024 | Future Phoenix High-Capacity Transit Projects Joint COP/VM | Light Rail- TOD |
| 2/15/2024 | Valley Metro/City of Phoenix Future High-capacity Transit Projects | Light Rail- TOD |
| 2/15/2024 | Transqueer Pueblo | Light Rail- TOD |

| 2/15/2024 | Future Phoenix High-Capacity Transit Public Meeting #3 (Virtual) | Light Rail |
|-----------|-------------------------------------------------------------------------------------|---------------------------|
| 2/16/2024 | Construction Advisory Board North Meeting | Light Rail |
| | | Light Rail- |
| 2/21/2024 | Isaac Middle School | TOD |
| 2/24/2024 | | Light Rail- |
| 2/21/2024 | Wesley Community & Health Center at Golden Gate | TOD |
| 2/22/2024 | Neighborhood Ministries | Light Rail- TOD |
| | | |
| 2/23/2024 | Construction Advisory Board South Meeting | Light Rail Light Rail- |
| 2/26/2024 | Community Engagement Workshop- Cortez High School | |
| 2/20/2024 | contrainty Engagement Workshop Cortez righ School | Light Rail- |
| 2/27/2024 | Community Engagement Workshop- Cortez High School | TOD |
| | | Light Rail- |
| 2/27/2024 | Community Engagement Mini-Workshop- Phoenix City Hall Atrium | TOD |
| 2/27/2024 | West Phoenix Alternatives Analysis Alhambra VPC Presentation | НСТ |
| | | Light Rail- |
| 2/28/2024 | Community Engagement Workshop- Cortez High School | TOD |
| | | Light Rail- |
| 2/28/2024 | Planners Day | TOD |
| | | Light Rail- |
| 2/28/2024 | | TOD |
| 2/28/2024 | Valley Metro Webinar: Exploring E-Bikes and Valley Bike Month | Valley Metro |
| | West Phoenix Alternatives Analysis Public Meeting (Westwood | |
| 2/28/2024 | Elementary School) | НСТ |
| | | Light Rail- |
| 2/29/2024 | Community Engagement Workshop- Cortez High School | TOD |
| 2/20/2024 | Issas School District Drosontation | Light Rail- |
| 2/29/2024 | Issac School District- Presentation | TOD Light Rail- |
| 2/29/2024 | Desert West Community Center- Presentation | TOD |
| 2/25/2024 | | 100 |
| 2/29/2024 | West Phoenix Alternatives Analysis Public Meeting (Desert West Community Center) | НСТ |
| 2/23/2024 | | Light Rail- |
| 3/2/2024 | Community Engagement Workshop- Cortez High School | TOD |
| 3/4/2024 | | HCT |
| 5, 7,2024 | | Light Rail- |
| 3/5/2024 | Capitol Elementary School | TOD |
| | West Phoenix Alternatives Analysis District 4 Coffee Chat | |
| 3/5/2024 | | НСТ |
| | | Light Rail- |
| 3/6/2024 | Oakland Neighborhood Association | TOD |
| 3/6/2024 | West Phoenix Alternatives Analysis Public Meeting (Virtual) | НСТ |
| | | Light Rail- |
| 3/7/2024 | Unlimited Potential- Project Presentation | TOD |

| Park RX- Project Presentation | Light Rail- TOD |
|---------------------------------------------------------------------------------------------------|---------------------------------------------------------------------------------------------------------------------------------------------------------------------------------------------------------------------------------------------------------------------------------------------------------------------------------------------------------------------------------------------------------------------------------------------------------------------------------------------------------------------------------------------------------------------------------------------------------------------------------------------------------------------------------------------------------------------------------------------------------------------------------------------------------------------------------------------------------------------------------------------------------------------------------------------------------------------------------------------------------------------------------------------------------------------------------------------------------------------------------------------------------------------------------------------------------------------------------------------------------------------------------------------------------------------------------------------------------------------------------------------------------------------------------------------------------------------------------------------------------------|
| West Phoenix Alternatives Analysis Maryvale VPC Presentation | НСТ |
| Carl Hayden- Project Presentation | Light Rail- TOD |
| Friends of Transit Tuesday at La Tapatia | Light Rail |
| | Light Rail- |
| Si Se Puede- Project Presentation | TOD |
| Human Services Campus/Key to Change- Project Presentation | Light Rail- TOD |
| Construction Advisory Board North Meeting | Light Rail |
| | Light Rail- |
| | TOD |
| Transit Fare Modernization News | Valley Metro |
| | Light Rail |
| | Light Rail |
| | Valley Metro |
| | Valley Metro |
| Fiesta on Central 2024 | Light Rail |
| | Light Rail- |
| Poder Latinx Earth Day Block Party- Project Presentation | TOD |
| Fare System Town Hall - Tempe (Tempe Transportation Center) | Valley Metro |
| Valley Metro Webinar: Location 1, 2, 3: Managing Multiple Travel Reduction Program (TRP) Sites | Valley Metro |
| Carl Hayden High School Dual Registration Event- Project | Light Rail- TOD |
| | Valley Metro |
| | Light Rail |
| · · · · · · | Light Rail- TOD |
| Fare System Town Hall - Mesa (Mesa Main Library) | Valley Metro |
| | Light Rail- TOD |
| | Valley Metro |
| | , Light Rail |
| | Light Rail- TOD |
| - | Light Rail |
| | Light Rail- |
| Maryvale Village Planning Committee- Project Presentation | TOD |
| | |
| Fare System Town Hall - Peoria (Peoria Community Center) | Valley Metro Light Rail- |
| | West Phoenix Alternatives Analysis Maryvale VPC Presentation Carl Hayden- Project Presentation Friends of Transit Tuesday at La Tapatia Si Se Puede- Project Presentation Human Services Campus/Key to Change- Project Presentation Construction Advisory Board North Meeting Puente Human Rights Movement- Project Presentation Transit Fare Modernization News Construction Advisory Board South Meeting Friends of Transit Tuesday at El Portal Fare System Town Hall - Phoenix (Ability360) Valley Metro Webinar: Be an Earth Day Hero! LIVE presentation by Tom Szaky Fiesta on Central 2024 Poder Latinx Earth Day Block Party- Project Presentation Center) Valley Metro Webinar: Location 1, 2, 3: Managing Multiple Travel Reduction Program (TRP) Sites Carl Hayden High School Dual Registration Event- Project Presentation Fare System Town Hall - Virtual Construction Advisory Board South Meeting Poder In Action: The Pueblo's Resource Fair- Project Presentation Fare System Town Hall - Mesa (Mesa Main Library) First Things First- Project Presentation Fare System Town Hall - Chandler (Chandler Downtown Library) Cinco de Mayo 2024 Isaac Middle School- Project Presentation Friends of Transit Tuesday at La Olmeca |

| 5/11/2024 | Downtown Voices Coalition- Project Presentation | Light Rail- TOD |
|-----------|-------------------------------------------------------------------------------------------|-------------------------|
| 5/11/2024 | Fare System Town Hall - Glendale (GESD System of Care Center) | Valley Metro |
| 5/15/2024 | Artsline - CAPEX Informational Meeting | Light Rail |
| 5/15/2024 | Fare System Town Hall - Phoenix (Ability360) | Valley Metro |
| 5/16/2024 | Construction Advisory Board North Meeting | Light Rail |
| 5/18/2024 | Wesley Community & Health Center: Summer Safety Event- Project Presentation | Light Rail- TOD |
| 5/18/2024 | PoderLatinx: Mother's Day Event- Workshop | Light Rail- TOD |
| 5/18/2024 | Valley Metro/City of Phoenix Capitol District Projects (Design & TOC)- Workshop | Light Rail- TOD |
| 5/18/2024 | Capitol Extension Public Meeting (Capitol Elementary School) | Light Rail |
| 5/18/2024 | Fare System Town Hall - Scottsdale (Civic Center Library) | Valley Metro |
| 5/20/2024 | Valley Metro/City of Phoenix Capitol District Projects (Design & TOC)- Workshop | Light Rail- TOD |
| 5/20/2024 | Capitol Extension Public Meeting (Virtual) | Light Rail |
| 5/21/2024 | Community Engagement Planning Workshop | Light Rail- TOD |
| 5/21/2024 | Capitol District Workshop 1A Morning & Evening Sessions | Light Rail |
| 5/21/2024 | Fare System Town Hall - Avondale (Civic Center Library) | Valley Metro |
| 5/22/2024 | Community Engagement Planning Workshop- Spanish | , Light Rail- TOD |
| 5/22/2024 | Capitol District Workshop 1A Morning & Evening Sessions | Light Rail |
| 5/22/2024 | Fare System Town Hall - Phoenix (South Mountain Community Center) | Valley Metro |
| 5/22/2024 | October 2024 Proposed Service Changes Hybrid Public Hearing | Bus |
| 5/22/2024 | Valley Metro Webinar: Oh, No, It's Ozone Season + Fare Collection System Modernization | Valley Metro |
| 5/25/2024 | Listening Session | Light Rail- TOD |
| 5/30/2024 | Fare System Town Hall - Virtual | Valley Metro |
| 5/31/2024 | Construction Advisory Board South Meeting | Light Rail |
| 6/1/2024 | Fare System Town Hall - Phoenix (Sunnyslope Community Center) | Valley Metro |
| 6/3/2024 | Friends of Transit Monday at El Nuevo Taquito | Light Rail |
| 6/19/2024 | Midtown Neighborhood Association Meeting | Valley Metro |
| 6/21/2024 | Construction Advisory Board North Meeting | Light Rail |
| | | |
| 6/26/2024 | Valley Metro Webinar: Transportation Coordinator Boot Camp | Valley Metro |

Conclusion

The examples provided in this narrative outline the overall framework of the community outreach efforts conducted by the City of Phoenix and Valley Metro. These methods are reviewed on a triennial basis. Please refer to the Title VI Public Participation Plan for special considerations regarding community outreach to non-English speakers, low income, and minority groups. Although not included in this list, paid targeted social media, surveys, news media releases and marketing advertisements are also commonly used as communication tools that support the public involvement process.

The City of Phoenix and Valley Metro conduct public outreach throughout the year to engage the public in agency activities and the transit planning process. Outreach methods are consistently evaluated for impact, effectiveness, and alignment with developing industry best practices. The City of Phoenix and Valley Metro are committed to involving all communities, ensuring inclusivity of all populations throughout the region, and complying with federal regulations.

VALLEY METRO

Title VI Program August 2024

Language Assistance Plan



ington St

Westbound



DONO

AUGUST 2024

1.0 INTRODUCTION

In 1993, the Valley Metro Regional Public Transportation Authority (RPTA) board adopted the name "Valley Metro" as the identity for the regional transit system in the Phoenix metropolitan area. Under the Valley Metro brand, local governments joined to fund the Valley-wide transit system that serves more than 36 million rides annually. Valley Metro provides fixed-route bus service, light rail service, streetcar service and complementary paratransit service across the region. Valley Metro provides services with and distributes transit funds from the countywide transit sales tax to its member agencies including Maricopa County and the cities of Tempe, Mesa, Glendale, Phoenix, Buckeye, Tolleson, Wickenburg, Surprise, Peoria, Chandler, Gilbert, El Mirage, Avondale, Goodyear, Scottsdale, Fountain Hills, Queen Creek, and Youngtown. For the most part, Valley Metro and its member agencies use private service providers for the operation of bus, light rail and paratransit services. The Cities of Glendale, Scottsdale, Peoria and Phoenix contract some of their service directly to service providers.

Currently, fixed-route transit service in the metropolitan area is operated by the City of Phoenix, Valley Metro, Scottsdale and Glendale. There is a total of 872 fixed-route buses, 61 light rail vehicles and 6 streetcar vehicles operating in the region.

The regional transit system has 61 local bus routes that consist of the following: 45 local bus routes, 15 key local bus routes and 1 limited-stop peak route. The region also has 19 Express/RAPID routes, 17 community circulator routes, 1 rural connector route, 1 light rail line and one streetcar line. Valley Metro customers made over 36.8 million boardings during fiscal year 2023.

Four entities in the region provide Dial-a-Ride service for seniors and persons with disabilities, as well as Americans with Disabilities Act (ADA) paratransit service for those who are unable to use fixed-route bus service. Annual regional ridership for ADA paratransit and regional ridership for non-ADA general Dial-a-Ride was over 900,000

In addition, Valley Metro's Commute Solutions team supports Valley organizations in the mandatory Maricopa County Travel Reduction Program. Toward that goal, the team provides a multipurpose platform at <u>www.ShareTheRide.com</u> that allows commuters to search for carpools, vanpools, transit and bike buddies. In addition to providing this multimodal support, it provides pollution and commute information. In an ongoing effort to educate, the team also provides online training, informational webinars, special promotions for the general public and transportation coordinators.

In 2002, Valley Metro Rail, Inc., a nonprofit agency, was created and charged with the design, construction, and operation of the region's 57-mile high-capacity transit system. Valley Metro Rail Board member cities include Phoenix, Tempe, Mesa and Chandler. The Board establishes overall policies and provides general oversight of the agency and its responsibilities.

In November 2004, Maricopa County voters passed Proposition 400, which provides funding from a portion of a half-cent sales tax to fund transit projects in the Regional

Transportation Plan. The 20-mile light rail starter line (Central Phoenix/East Valley) became operational within the cities of Phoenix, Tempe and Mesa on December 27, 2008. Since 2008, the completion of four light rail extensions have increased the length of the light rail system to 30 miles. The Mesa Dr/Main St. extension, a 3.1-mile project that brought light rail into downtown Mesa, began operations in 2015. In March 2016, the 19th Ave/Dunlap extension in Phoenix opened—adding 3.2 miles to the system. The Gilbert Road Extension, a 1.9-mile project on Main Street to Gilbert Road in Mesa, began operations in 2019. And the Northwest Phase II extension, a 1.6-mile project extending the system northwest from 19th Ave/Dunlap to Metro Center, opened in January 2024. In addition, Valley Metro and the City of Tempe opened a 3-mile streetcar project in May 2022, running through Downtown Tempe and the Arizona State University-Tempe campus. Valley Metro and the City of Phoenix are progressing construction of the South Central Extension/Downtown Hub, a 5.5-mile extension of light rail on Central Avenue to Baseline Road, which is expected to open in mid-2025.

Valley Metro and the region support the goal of the U.S. Department of Transportation (USDOT) limited English proficient (LEP) guidance to provide meaningful access to its services by LEP persons. The Federal Transit Administration (FTA) notes that transit agencies that provide language assistance to LEP persons in a competent and effective manner will help ensure that their services are safe, reliable, convenient, and accessible to those persons. These efforts may attract riders who would otherwise be excluded from using the service because of language barriers and, ideally, will encourage riders to continue using the system after they are proficient in English and/or have more transportation options.

1.1 Regulatory Guidance

Title VI of the Civil Rights Act of 1964, provides that no person in the United States shall, on the grounds of race, color, or national origin, be excluded from participation in, be denied the benefits of, or be otherwise subjected to discrimination under any program or activity that receives federal financial assistance.

Executive Order 13166, "Improving Access to Services for Persons with Limited English Proficiency," issued on August 11, 2000, directs each federal agency to publish guidance for its respective recipients to assist with its obligations to LEP persons under Title VI. The Executive Order states that recipients must take reasonable steps to ensure meaningful access to their programs and activities by LEP persons. Providing English-only services may constitute national origin discrimination in violation of Title VI and its implementing regulations.

The FTA Circular 4702.1B, "Title VI Requirements and Guidelines for Federal Transit Administration Recipients", issued in October 2012 reiterates this requirement. Chapter III states that "...FTA recipients must take responsible steps to ensure meaningful access to the benefits, services, information, and other important portions of their programs and activities for individuals who are Limited English Proficient (page III-6)."

In the Phoenix Metropolitan Area, there are more than sixty different languages identified in households where English is not the predominate language. Using the "Four Factor Analysis" prescribed by FTA, this plan was developed to ensure that all transit providers effectively communicate with all users of the public transportation agency's services provided.

1.2 Four Factor Analysis

FTA Circular 4702.1B identifies four factors that recipients of federal funds should follow when determining what reasonable steps should be taken to ensure meaningful access for LEP persons.

The four-factor analysis involves the following:

- 1. Identify the number or proportion of LEP persons eligible to be served or likely to be encountered with transit service.
- 2. Determine the frequency with which LEP individuals come in contact with transit service.
- 3. Determine the nature and importance of transit service provided to LEP individuals.
- 4. Assess the resources available to the recipient for LEP outreach, as well as costs associated with that outreach.

This document describes Valley Metro's four-factor analysis and summarizes its LEP efforts, including staff training, followed by a description of how the plan will be monitored and updated.



2.0 LIMITED ENGLISH PROFICIENT POPULATION (FACTOR 1)

Factor 1 assesses the number and proportion of persons with limited English speaking proficiency likely to be encountered within the region's service area, which is defined as a three-quarter mile radial buffer around all fixed route services and a three-mile buffer around park-and-ride and transit facilities for express bus service. The LEP population is those individuals who reported to the Census Bureau that they speak English "less than very well."

2.1 Evaluation Methods and Data Source

In accordance with FTA's policy guidance, the initial step for providing meaningful access to services for LEP persons and maintaining an effective LEP program is to identify LEP populations in the service area and their language characteristics through an analysis of available data. The presence of LEP populations in the regional service area was determined by analyzing the U.S. Census Bureau, 2022 American Community Survey (ACS) 5-year Sample.

2.2 LEP Population Identification

FTA describes LEP persons as having a limited ability to read, write, speak, or understand English. For this LEP analysis, those who reported to the Census Bureau that they speak English "less than very well" were used to tabulate the LEP population for the regional service area.

2.3 American Community Survey

The ACS is a continuous nationwide survey conducted monthly by the U.S. Census Bureau to produce annually updated estimates for the same small area (census tracts and block groups) formerly surveyed through the decennial census long-form survey. It is intended to measure changing socioeconomic characteristics and conditions of the population on a recurring basis. It is important to note that the ACS does not provide official counts of the population between each decennial census, but instead provides weighted population estimates. This analysis uses the 2022 ACS 5-Year data (2018 to 2022).

ACS data include the number of persons ages five and above who self-identified their ability to speak English as "very well," "well," "not well," and "not at all." **Figure 1** depicts Valley Metro's service area. **Table 1** shows the number of LEP people within Valley Metro's service area in comparison to Maricopa County. There are over 4 million residents in Maricopa County, and 3.5 million reside within Valley Metro's service area. The incidence of LEP persons within Valley Metro's service area is slightly higher than in the county. 8.3 percent of residents in Maricopa County speak English less than "very well," while 9.3 percent of residents within Valley Metro's service area speak English less than "very well."

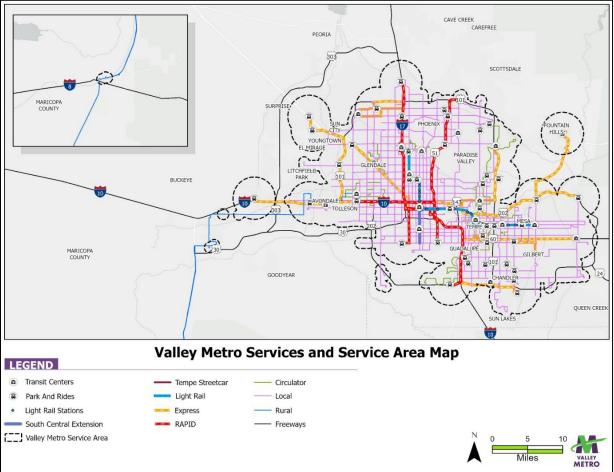


FIGURE 1: VALLEY METRO SERVICE AREA

TABLE 1: 2022 ACS DATA, BY LOCATION

| | Total Bonulation | Speake | Speaks | Percentage | | |
|------------------------------------------------|------------------------------------|-----------|---------|------------------------|------------------------|--|
| County or Area | Total Population Age 5 and Over | | | Less than Very Well | Less than Very Well | |
| Maricopa County | 4,171,400 | 3,068,856 | 756,667 | 345,877 | 8.29 | |
| Census tracts within service area ^a | 3,418,601 | 2,420,722 | 678,529 | 319,350 | 9.34 | |

^a Service area is defined as a ³/₄-mile buffer within local fixed-route service and a 3-mile buffer within park-and-ride and transit facilities for express bus service.

Table 2 shows English proficiency for the census tracts within the service area population age five years and above by the linguistic categories identified by the U.S. Census Bureau. This includes English, Spanish, Indo-European, Asian or Pacific Islander, and all other languages. The 2022 ACS data show the population self-identified as speaking English less than "very well" was predominantly the Spanish-language group, encompassing 251,891 people, or 7.37 percent of the total population age five years and

over. Indo-European, Asian or Pacific Islander, and all other languages groups account for 67,459 people, or 1.9 percent of the population. Of all those speaking English less than "very well," the Spanish group makes up 79 percent of the total population over age five with limited English proficiency.

| | Total | | Percentage | | | |
|---------------------------------|---------------------------------|-----------|------------|----------|---------------|------------------------|
| Language Category | Population Age 5 and Over | Very Well | Well | Not Well | Not At All | Less than Very Well |
| Total | 3,418,601 | 678,529 | 148,286 | 115,239 | 55,825 | 9.34 |
| English | 2,420,722 | — | — | — | _ | — |
| Spanish | 774,086 | 522,195 | 104,440 | 96,515 | 50,936 | 7.37 |
| Asian or Pacific Islander | 88,365 | 55,237 | 20,420 | 9,973 | 2,735 | 0.97 |
| Indo- European | 84,788 | 65,337 | 13,667 | 4,844 | 940 | 0.57 |
| All other languages | 50,640 | 35,760 | 9,759 | 3,907 | 1,214 | 0.44 |

TABLE 2: 2022 ACS DATA, BY LANGUAGE CATEGORY

The 2022 ACS data also provide information on linguistically isolated households: "A linguistically isolated household is one in which no member 14 years old and over (1) speaks only English and (2) speaks a non-English language and speaks English 'very well.' In other words, all members 14 years old and over have at least some difficulty with English" (ACS 2022). In total, the 2022 ACS data identified 1,448,742 households to be linguistically isolated. The entire membership of a linguistically isolated household would be considered LEP. **Table 3** details those data for linguistically isolated and non-linguistically isolated households by language category within the service area.

| Language Category | Total Households | lsolated Households | Non-isolated Households | Percentage Isolated Households |
|-------------------------------|---------------------|------------------------|----------------------------|--------------------------------------|
| Census tracts in service area | 1,448,742 | 58,003 | 365,330 | 4 |
| English | 1,007,048 | | | — |
| Spanish | 301,679 | 38,366 | 263,313 | 2.6 |
| Asian or Pacific Islander | 45,200 | 7,767 | 37,433 | 0.54 |
| Indo-European | 71,129 | 4,745 | 43,983 | 0.33 |
| All other languages | 23,686 | 7,125 | 20,601 | 0.49 |

Within the transit service area, 4 percent of households are considered linguistically isolated. Again, these are predominantly Spanish households, making up 2.6 percent of the total. Remaining languages make up 1.36 percent of households that are classified as linguistically isolated.

Figure 2 shows concentrations of linguistically isolated households in census tracts within the service area. Most areas throughout the region are mixed, although a few pockets of census blocks have concentrations of linguistically isolated households, thus identified as persons with limited English proficiency.

Figure 3 shows the ACS 2022 census tracts within the three-quarter mile buffer of local fixed-route service and a three-mile buffer around park-and-ride and transit facilities for express bus service. Census tracts encapsulated within this area are included in the estimates, although they may not be within one-quarter mile of a fixed route.

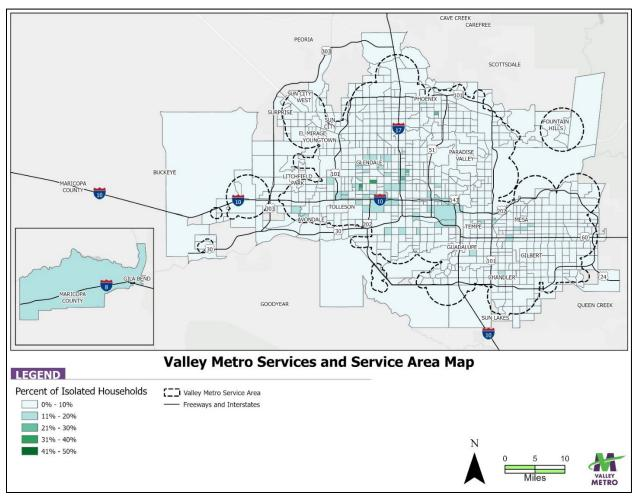


FIGURE 2: CENSUS TRACTS WITH LINGUISTICALLY ISOLATED HOUSEHOLDS



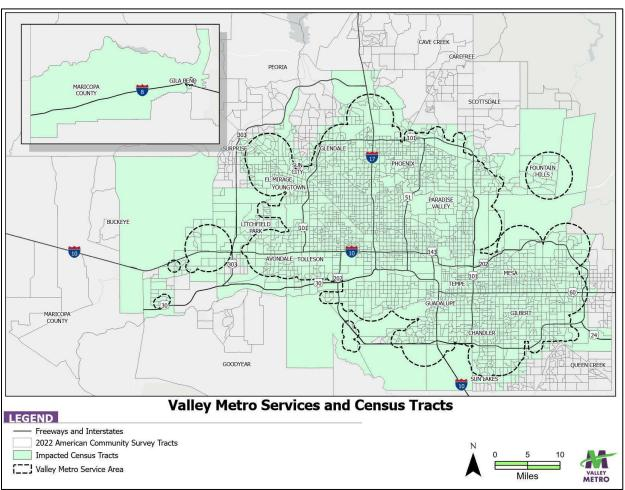


FIGURE 3: CENSUS TRACTS WITHIN SERVICE AREA

The 2022 ACS data show 12 languages or language groups with 1,000 or more LEP persons. Only one LEP population exceeds both the 1,000 or more individuals and the five percent of the total population of persons eligible to be served or likely encountered. **Table 4** shows the populations that meet either of these thresholds using ACS 2022 population by language and ability, sorted by percentage of LEP population.

Within the service area, the majority of the 2022 LEP populations is the Spanish-speaking population; this is the only language group to exceed both 1,000 individuals and five percent of the LEP population. The Spanish LEP population consists of 251,606 individuals within the service area. The other Indo-European, Mandarin Chinese, and other and unspecified speaking populations followed with 3.90 percent, 3.06 percent and 2.76 percent respectively. The Vietnamese, other Asian and Pacific Island and Arabic speaking populations follow with 2.51 percent, 3.02 percent and 1.90 percent, respectively. This is followed by Russian and Filipino with 1.37 percent and 1.08 percent, respectively, and then by Korean (0.8 percent), French (0.7 percent) and German (0.2 percent).

| | Speak | English | | Percentage of Language LEP of Total LEP Population | |
|---------------------------------|------------------------|-----------|---------------------|-------------------------------------------------------------|--|
| Language | Less Than Very Well | Very Well | Total Population | | |
| All languages | 319,427 | — | — | 100 | |
| Spanish | 251,606 | 522,128 | 773,734 | 78.77 | |
| French, Haitian or Cajun | 2,072 | 8,077 | 10,149 | 0.65 | |
| German | 692 | 8,819 | 9,511 | 0.22 | |
| Russian, Polish or Other Slavic | 4,370 | 12,051 | 16,421 | 1.37 | |
| Other Indo-European languages | 12,462 | 36,475 | 48,937 | 3.90 | |
| Korean | 2,425 | 2,995 | 5,420 | 0.76 | |
| Mandarin Chinese | 9,785 | 11,285 | 21,070 | 3.06 | |
| Vietnamese | 8,023 | 7,458 | 15,481 | 2.51 | |
| Filipino | 3,463 | 10,932 | 14,395 | 1.08 | |
| Other Asian Pacific Island | 9,648 | 22,228 | 31,876 | 3.02 | |
| Arabic | 6,080 | 10,820 | 16,900 | 1.90 | |
| Other and unspecified languages | 8,801 | 24,971 | 33,772 | 2.76 | |

TABLE 4: 2022 ACS DATA, BY LANGUAGE WITHIN ONE-HALF MILE OF FIXED-ROUTE SERVICE

Figure 4 shows concentrations of populations speaking English less than very well throughout the service area. Most areas throughout the region are mixed, although there are a few pockets of Census blocks with concentrations of persons with limited English proficiency.



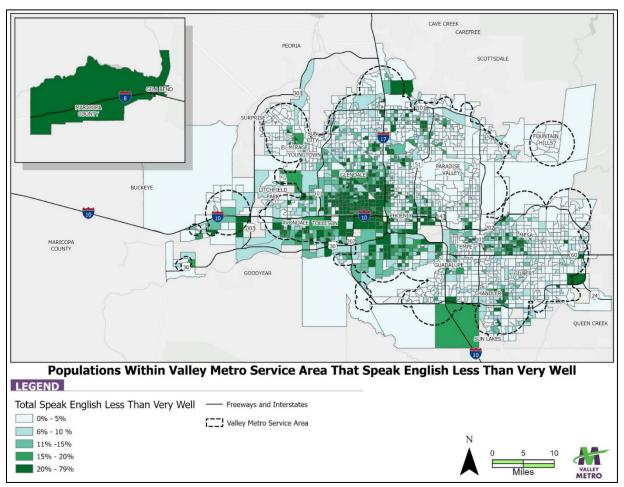


FIGURE 4: POPULATION SPEAKING ENGLISH "LESS THAN VERY WELL"

3.0 FREQUENCY OF CONTACT WITH LIMITED ENGLISH PROFICIENT POPULATION (FACTOR 2)

The first step of the four-factor LEP needs assessment revealed that the largest language group is overwhelmingly Spanish, followed by the ACS language categories of other Indo-European, Mandarin Chinese and other and unspecified. Factor 2 is intended to assess the frequency with which LEP persons interact with Valley Metro programs, activities or services. The DOT Policy Guidance Concerning Recipients' Responsibilities to Limited English Proficient (LEP) Persons (2005) advises that:

Recipients should assess, as accurately as possible, the frequency with which they have or should have contact with LEP individuals from different language groups seeking assistance, as the more frequent the contact, the more likely enhanced language services will be needed (emphasis added). The steps that are reasonable for a recipient that serves an LEP person on a one-time basis will be very different than those expected from a recipient that serves LEP persons daily.

The frequency of use was evaluated by assessing current resources, available data and a short survey of transit employees.

3.1 Evaluation Methods and Data Sources

To determine the frequency with which LEP persons interact with Valley Metro, both quantitative and qualitative methods were used to analyze access to services. Anecdotal information regarding interactions with LEP persons, garnered through conversations with Valley Metro employees, is also included in this section. More structured analysis is included using several sources of information:

- Transit employee surveys
- Customer Service Interactive Voice Response (IVR) call log
- Transit education program
- Valley Metro website translation data
- Together, these sources provide a picture of the interaction of LEP persons with programs, activities or services provided by the agency.

3.2 Frequency of Contact Analyses

Valley Metro recognizes the value of providing convenient and efficient information to transit riders. Understanding how often LEP persons are using services will assist in serving customers better in the future with quality services, programs and activities.

Customer Service Interactive Voice Response Call Log

The Customer Service Center updated its automated phone system in mid-2014 to establish the IVR feature. With this expansion, the system is able to provide a log listing the frequency with which line callers have requested to be transferred. Available are five topic categories, each in English and Spanish, for ten total options. The topics available include:

- Americans with Disabilities Act (ADA)
- Customer Relations (CR)
- Light Rail
- Lost and Found
- Transit Information (TI)

This system allows Spanish-speaking callers to be automatically transferred to a bilingual representative, reducing the time it takes to be served in the preferred language. Currently, eight bilingual customer service representatives are employed by Valley Metro. The phone system prioritizes selection of Spanish calls received. **Table 5** shows the distribution of calls by option selected, followed by the sum of calls by language for calendar year 2022.



| Call | Total Calls | % of Total Calls |
|--------------------------|-------------|------------------|
| ADA – English | 328 | 0.38 |
| ADA – Spanish | 934 | 1.08 |
| CR – English | 8,522 | 9.89 |
| CR – Spanish | 135 | 0.15 |
| Light Rail – English | 8 | 0.01 |
| Light Rail – Spanish | 0 | 0.00 |
| Lost and Found – English | 259 | 0.30 |
| Lost and Found – Spanish | 0 | 0.00 |
| TI – English | 69,124 | 80.28 |
| TI – Spanish | 6,685 | 7.76 |
| English (Total) | 78,339 | 91.00 |
| Spanish (Total) | 7,754 | 90.99 |
| Total Calls | 86,095 | 100.00 |

TABLE 5: 2022 CUSTOMER SERVICE CALL LOG

FIGURE 5: CUSTOMER SERVICE CALLS BY LANGUAGE

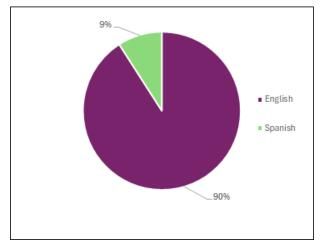


Figure 5 shows a pie chart of the calls by language. Approximately 90 percent of calls were for English and nine percent of calls were for Spanish. At the time of this report, 24 Customer Service representatives were on staff; of these, six were bilingual (25 percent).When evaluating the Customer Service call logs, the bulk of calls received are through the English phone lines, with a small portion (9 percent) selecting a Spanish option.

Transit Education Program

Valley Metro has a Transit Education program that presents information to various groups to teach about public transit, benefits of transit and how to use the system. Staff members visit schools, businesses, social service agencies and present to new residents and refugee groups, senior citizens and persons with disabilities. Additionally, transit information and assistance are provided at community or special events including environmental advocacy events, transportation or vehicle days, career days and more. This team also conducts general presentations by request to any group who wants to learn more about Valley Metro services.

The many Spanish-speaking passengers are accommodated because much of the transit information is available in Spanish. Additionally, a bilingual Valley Metro staff member will generally give the transit education presentation in Spanish upon request. Prior to the COVID-19 pandemic, the transit education staff would also conduct monthly presentations with refugee resettlement groups. Given the varied backgrounds of refugee

groups, the hosting organizations would generally provide the necessary interpreters. Valley Metro staff members have developed training materials that are mostly images to help bridge the language issues.

Website Translation

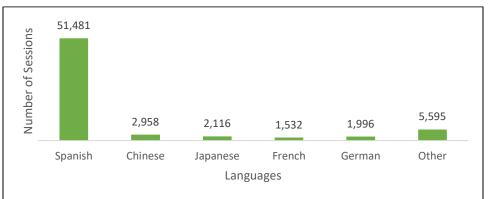
Apart from accessing information from transit employees—whether by phone, email, in person or another method—many customers use the <u>www.valleymetro.org</u> website for information. The website is equipped with the Google Translate feature, which allows translation into over 100 languages. As of 2024, users have translated the Valley Metro website into over 80 different languages using this feature. Approximately 99 percent of interactions with the Valley Metro website used the default English setting. Note only partial statistics are available for 2023 due to an error in the Google content management system responsible for collecting this data. In **Table 6**, the following data from 2022 offers a complete insight into the languages translated and the percentage of sessions in 2022. Note that only those languages accounting for at least 0.01 percent of the total sessions are included.

| Language | Number of Sessions | Percentage of Total Sessions |
|------------|--------------------|------------------------------|
| English | 2,792,742 | 97.59 |
| Spanish | 51,481 | 1.80 |
| Chinese | 2,958 | 0.07 |
| Japanese | 2,116 | 0.10 |
| French | 1,532 | 0.06 |
| German | 1,996 | 0.07 |
| Korean | 1,148 | 0.04 |
| Portuguese | 550 | 0.02 |
| Russian | 816 | 0.03 |
| Dutch | 406 | 0.01 |
| Italian | 429 | 0.01 |
| Other | 5,595 | 0.2 |

TABLE 6: 2022 WEBSITE SESSIONS, BY LANGUAGE

Once again, Spanish was overwhelmingly the most widely used language with the website translation service, accounting for 1.80 percent of sessions, followed by Chinese (0.10 percent), Japanese (0.07 percent), German (0.07 percent), Korean (0.04 percent), French (0.04 percent), Russian (0.03 percent, Portuguese (0.02 percent and Other (0.20 percent). **Figure 6** shows the number of translated sessions by language.

FIGURE 6: NUMBER OF TRANSLATED WEBSITE SESSIONS, BY LANGUAGE (EXCLUDING ENGLISH)



Historically, the website has been translated to over 80 other languages that collectively accounted for 0.2 percent of all sessions. These languages include:

- Afrikaans
- Arabic
- Bulgarian
- Catalan
- Croatian
- Czech
- Danish
- Farsi
- Filipino
- Finnish
- Greek
- Hebrew
- Hindi
- Hungarian
- Indonesian

- Latin
- Norwegian
- Polish
- Romanian
- Samoan
- Serbian
- Slovak
- Slovenian
- Swedish
- Telugu
- Thai
- Tonga
- Ukrainian
- Vietnamese

Many documents on Valley Metro's website are translated into Spanish since they are disseminated as paper materials to the public. Individuals may use these documents without translating the website into Spanish. Some of these documents include project updates, route maps and schedules, instructions and applications for a Reduced Fare ID, service change information, policies, brochures and forms.

Conclusion

The Factor 2 analysis revealed that there is regular contact between the LEP population and Valley Metro personnel. The Customer Service call log showed that nine percent of customers used one of the five Spanish options. Information from the Transit Education team qualitatively identified Spanish as the main language group. Finally, translation data from the Valley Metro website indicated 2.4 percent of sessions were translated—most of which were translated to Spanish. Historically, the website has been translated to over 80 different languages. Overall, there is broad diversity in the Phoenix region population that accesses regional transit services; however, most people using the Valley Metro system speak English or Spanish.

4.0 NATURE AND IMPORTANCE OF THE PROGRAM, ACTIVITY OR SERVICE PROIVDED (FACTOR 3)

The third step in the four-factor LEP needs assessment is an evaluation of the importance of Valley Metro services to persons with limited English proficiency. The first component of the Factor 3 analysis was to identify critical services. Next, input from community organizations was used to identify ways to improve these services for LEP populations. The DOT Policy Guidance Concerning Recipients' Responsibilities to Limited English Proficient (LEP) Persons (2005) advises that:

The more important the activity, information, service, or program, or the greater the possible consequences of the contact to the LEP individuals, the more likely language services are needed. The obligations to communicate rights to an LEP person who needs public transportation differ, for example, from those to provide recreational programming. A recipient needs to determine whether denial or delay of access to services or information could have serious or even life-threatening implications for the LEP individual . . . providing public transportation access to LEP persons is crucial. An LEP person's inability to utilize effectively public transportation may adversely affect his or her ability to obtain health care, education, or access to employment.

With assistance from Valley Metro's Community Relations and Marketing departments, a list of services provided was prepared and prioritized. Input from community organizations and LEP persons was incorporated to ensure views of the importance of services provided are adequately prioritized.

4.1 Services Provided

In cooperation with Valley Metro's Communications and Operations departments, services currently provided to LEP persons were queried. All printed materials are translated into Spanish, and materials in both English and Spanish are available on both bus and light rail services. Below is a list of available materials and services in Spanish that includes bus- and light rail-specific services:

- Press releases
- Public materials including, but not limited to:
 - Route Scout (announcements on buses and light rail)
 - Ride Guide and Destinations Guide
 - Service changes materials
 - o Transit Book
 - o Website
 - COVID-19 updates
 - Project updates

- Title VI forms
- Large special events materials (for example, Super Bowl public materials)
- Direct mailers or door hangers for targeted outreach
- Ticket vending machines (Spanish and Braille)
- Bilingual Customer Service staff
- Email list messages
- Bus-specific services:
 - Car cards (on-board advertisements)
 - Bus signage (priority seating, caution signs, entry/exit, etc.)
 - Variable message sign (VMS)⁶ that displays audio announcements on buses
- Light rail-specific services:
 - Light rail transit (LRT) vehicle signage, including priority seating, code of conduct, and other train information
 - VMS¹ announcements on vehicles and at stations
 - System maps and auxiliary information
 - o Operator call boxes on trains
 - Emergency call box at stations
 - o Safe place notices

4.2 Critical Services

Public transit is a key means of mobility for persons with limited English proficiency. Of those services identified above, a subset of critical services was prioritized to ensure that those services imperative to use Valley Metro public transportation options are available to all users.

Basic trip information is available both printed and electronically in Spanish, including service hours, tickets, trip planning, airport and transit connections, parking, bicycles and services for persons with disabilities. Also available in Spanish is information regarding how to use transit, acceptable user conduct, priority seating, caution signs and exit locations on vehicles. Ticket vending is available in both Spanish and Braille. Many documents are available in Braille upon request. Emergency notification measures are also translated, including audio VMS announcements on vehicles (bus and rail), operator call boxes, emergency call boxes and safe place notices.

Bilingual Customer Service representatives are available during regular call center hours. Representatives use the same procedures for comments and note that the inquiry was in Spanish so that a bilingual representative is assigned in any follow-up response if needed. Outside of Customer Service hours, the website is available for translation to most languages at any time. For public meetings and hearings, a Spanish translator is usually available; additional translators are available upon request or in the appropriate context. Typically, additional translation services requested are provided for American Sign Language through an on-call contract.

¹ Variable message signs are audio announcements that occur on transit services to inform riders of relevant information and updates. Light rail stations and vehicles are equipped with VMS announcements; most fixed-route vehicles are also equipped with VMS capabilities.

5.0 CURRENT RESOURCES AVAILABLE AND THE COSTS TO PROVIDE LANGUAGE ASSISTANCE SERVICES (FACTOR 4)

The final step of the four-factor LEP analysis was an evaluation of the current and projected financial and personnel resources available to meet the current and future needs for language assistance. The first component of the Factor 4 analysis was to identify current language assistance measures and associated costs. The next step was to determine what additional services may be needed to provide meaningful access. The DOT Policy Guidance Concerning Recipients' Responsibilities to Limited English Proficient (LEP) Persons (2005) advises that:

A recipient's level of resources and the costs imposed may have an impact on the nature of the steps it should take in providing meaningful access for LEP persons. Smaller recipients with more limited budgets are not expected to provide the same level of language services as larger recipients with larger budgets. In addition, 'reasonable steps may cease to be reasonable where the costs imposed substantially exceed the benefits.

Valley Metro has a strong commitment to reducing the barriers encountered by LEP persons in accessing its services and benefits, to the extent resources are available. Valley Metro currently does not break down all cost expenditures related to providing language assistance; however, language assistance costs are evaluated on a triennial basis to include in Title VI reporting.

5.1 Current Measures and Costs

Costs incurred by Valley Metro for the language assistance measures currently being provided include:

- Translation of materials
- Printing, advertising or other marketing costs
- Interpretation services
- Staff costs associated with Title VI efforts in adhering to language assistance measures

Typically, an amount is embedded into the project costs by activity (logged under printing or other direct expenses) for translation and production of any materials. Agency-wide, there is an on-call contract for any interpretation needs. Any production costs are included in printing and public meetings budgets. Furthermore, bilingual employees provide intermittent language assistance needs as part of their other duties. The Valley Metro community outreach team hires with a preference towards bilingual speakers, especially for projects where LEP residents are prominent. Multiple employees in the community outreach team are fluent in Spanish. These employees may be assigned to prepare press releases or media events with Spanish-speaking publications in addition to their typical duties. These costs are not tracked, although most of the formal interpretation services are contracted.

Interpreters are contracted on a case-by-case basis for public meetings or hearings to ensure that any language assistance needs are met so that public relations staff can focus on facilitating the event. All hearings are staffed with interpreters while public meetings are staffed depending on the anticipated number of persons reached and upon request. Valley Metro provides headsets to those wishing to hear the presentation in the translated language. To accommodate Spanish speakers, Valley Metro has held some events fully in Spanish, with an English translator. Those wishing to listen to the presentation in English used headphones and printed materials in English.

Valley Metro currently contracts for interpreters at public meetings. In FY24 the cost for language interpreter services at public meetings in total was \$20,545. Costs for translating and producing written materials such as meeting notices, display boards, news releases and project update sheets are also budgeted annually. In FY24 the cost for this service was \$25,502The total for all translation services therefore in FY24 was \$48,853.

Additional costs include other staff time used on an ad hoc or regular basis to provide translation or interpretive services. Exactly 25 percent of Customer Service representatives are bilingual, assisting both Spanish- and English-speaking customers. Being bilingual is a preferred qualification when hiring Customer Service staff, although not required. Bilingual employees also may assist on an informal, ad hoc basis to communicate with LEP individuals in other departments.

5.2 Cost-effective Practices

Valley Metro will continue to evaluate ways to improve the cost-effectiveness and the quality of its language services. Additional strategies for saving costs or improving quality may include developing internal and external language services, with the opportunity to coordinate across multiple agencies in the region. Current measures to ensure services are cost-effective include:

- Bilingual staff trained to act as interpreters and translators
- Shared Customer Service center and other information for combined translation and interpretation resources
- Some standardized common documents with transit and other public agencies
- Using the free Google Translate service on the Valley Metro website
- Translated vital documents currently posted on <u>www.valleymetro.org</u>
- Strategies for consolidating the regional language assistance measures to achieve efficiencies may include:
- Further development of a LEP information center for Valley Metro employees
- Surveying Valley Metro staff to determine any additional existing multilingual resources
- Conducting outreach to various community organizations to secure volunteers for translation and interpretation services that are currently contracted or completed in-house
- Consolidating contract services for oral and written translation to secure the most cost-effective rates

Valley Metro continues to use qualified translators and interpreters to uphold the quality of language assistance measures. Valley Metro strives to provide basic informational training for volunteer staff on its language assistance measures.

5.3 Additional Services and Budget Analysis

Valley Metro is committed to reducing the barriers encountered by LEP persons in accessing its services to the extent funding is available. While Valley Metro currently does break down contracted cost expenditures related to providing language assistance, expenditures of efforts for translation and interpretation completed in-house are less well-documented. As part of the Language Assistance Plan, Valley Metro will better monitor efforts in the future. Valley Metro will further evaluate how to consolidate its language assistance measures to deliver the most cost-effective services.

The information received from community organizations provided some insight on additional services that may ease access for LEP persons to regional transit services. Services requested were centered on service expansions that included increased frequencies and later services at night. However, these would be improvements for consideration and prioritization of the system rather than specific services for LEP persons. Therefore, they were excluded here and assigned to the general public process for service requests.

Other requests included using more symbols to depict messaging and system routes. Audio messaging using VMS could potentially show messaging in another language as well. The light rail system VMS currently shows messages in English and Spanish. Bus messaging is typically location data and in close proximity, depending on stop locations. Some audio messages on buses are announced in Spanish. The feasibility and helpfulness of VMS translation should be evaluated.

As applicable and through the annual budget process, additional services requested or identified may be considered for implementation. In 2015, Valley Metro shifted to a zerobased budget that is approved by two boards of directors: Valley Metro Rail Board and the Valley Metro RPTA Board. The budgets are developed and approved annually as appropriate to the unique needs and demands of each agency at that point in time.

5.4 Projected Costs

With a commitment to providing reasonable language assistance measures, Valley Metro would assess current symbols used on vehicles, at station locations and elsewhere to determine the sort of improvements that could be made so that the system is more easily understood visually. Biannually, in coordination with the service changes, updated system maps are produced.

Other improvements would be considered after analyzing the staff costs, third-party contract costs and costs related to volunteer or community organization coordination. These would be evaluated in comparison with anticipated benefits to the LEP population. Other considerations may include operational issues and implementation time.

6.0 LANGUAGE ASSISTANCE MEASURES

Valley Metro is committed to full compliance with Title VI and Executive Order 13166 to provide meaningful access and reduce barriers to services and benefits for persons with limited English proficiency.

6.1 Current Language Assistance Measures

Spanish Language Assistance

As discussed earlier, Valley Metro currently provides both oral and written language assistance in Spanish. Oral language assistance includes bilingual customer service representatives, speaking Spanish. Additionally, Spanish interpreters are available at public meetings. On vehicles and at stations, VMS announcements are provided in Spanish.

Written Spanish language assistance includes signs, press releases, list serve messages, service change materials, Title VI complaint forms, policies and procedures. Additional translation of some vital documents is provided, such as schedules, maps, Ride and Destination Guides, route scouts and more. Meeting notices and public input surveys at public meetings are translated.

Notices to the public of language assistance measures are typically provided side-by-side with an English version of the document. For example, Ride Guide documents are provided in both English and Spanish and are available together wherever disseminated. Where available, documents are printed on both sides with an English version and a Spanish version on each side of the paper. When calling into the Customer Service line, the interactive voice response system will automatically ask if Spanish is the preferred language prior to being connected with a representative.

Languages Other Than Spanish

Valley Metro provides oral and written translations into other languages when applicable. For written translations, the Valley Metro website is equipped with the Google Translate feature, which allows translation into over 100 languages. For oral translations, the agency uses an existing contract that can provide translations into all languages identified in the Language Assistance Plan, as well as American Sign Language. Translators under this contract are used for public meetings, canvassing and other community outreach as needed. Valley Metro also provides sign language interpreters for public meetings when requested, and provides Braille translations on fare vending machines and for printed documents upon request.

As the region grows and diversifies the agency will translate vital documents into languages other than English and Spanish as practicable for language populations over 1,000 that speak English less than very well. These vital documents include:

- Title VI Notice to the Public
- Title VI complaint forms
- Title VI procedures
- Notices to public
- Service and Fare Changes
- Bus and Rail Schedules

These items are currently translated into Spanish as well as English. The agency will continue to monitor the demographics of the region as these printed offerings are expanded to meet federal requirements.

6.2 Staff Training

Specific policies and procedures for interacting with LEP persons are not formally adopted on a stand-alone basis. These policies and procedures are, in essence, for all customers and have been embedded into multiple documents (including the Title VI Plan, trainings, instructions, etc.).

Using the Customer Service Center as an example, Spanish calls are assigned directly to a Spanish-speaking representative through the phone system. In the CAS, a note is made that the customer speaks Spanish so that if Customer Service cannot respond to the query immediately, any future response is assigned to a bilingual representative. This training is integrated into general customer assistance staff training to ensure cost-effective practices and efficient use of training resources. Title VI is distributed to new Customer Service employees and, where applicable, employees are expected to know how to file discrimination claims based on race, color or national origin. Additionally, there are related trainings available including quarterly Civil Rights Workshops, training sessions for conducting complaint investigations according to federal guidelines and streamlining the complaint investigative process.

Training for employees who regularly encounter the public may also include:

- Type of language services available
- How staff and/or LEP customers can obtain these services
- How to respond to LEP callers
- How to respond to correspondence from LEP customers
- How to respond to LEP customers in person
- How to document LEP needs

Valley Metro continues to consider opportunities to provide quality services for LEP persons throughout the service area.

6.3 Future Language Assistance Services

With the development of subsequent Language Assistance Plans, the monitoring, evaluation and update process would identify additional services to be considered for feasibility of implementation. Valley Metro strives to serve LEP populations adequately with an equal opportunity to use transportation options available. Section 7 provides more information about the plan's monitoring and update process.

7.0 MONITORING AND UPDATING THE LANGUAGE ASSISTANCE PLAN

Triennially, Valley Metro will review, monitor and update the language assistance plan. Feedback from agency staff and community members will be accepted throughout the year at the email address: <u>TitleVICoordinator@ValleyMetro.org</u>. Additional community feedback may be elicited during the update process. Internal monitoring will be conducted using the template provided from the FTA handbook Implementing the Department of Transportation's Policy Guidance Concerning Recipients' Responsibilities to Limited English Proficient (LEP) Persons (2007). Using this checklist, stations, vehicles, Customer Service, community outreach and public relations are periodically monitored.

Using this information, changes may be made to the language assistance plan recognizing any cost implications and resources available. Depending on cost and resource evaluation, language assistance measures may be expanded, modified or eliminated based on their effectiveness.

As the transit service area is modified through service changes, the demographics served will be reviewed to ensure that those areas with high concentrations of LEP persons are reflected accurately in an effort to provide language assistance measures to areas with expanded transit services.

Throughout the monitoring period, Valley Metro will continue to follow the recommendations and use the resources provided by Executive Order 13166, FTA Circular 4702.1B, the DOT's Policy Guidance Concerning Recipients' Responsibilities to Limited English Proficient (LEP) Persons (2005), and the FTA handbook Implementing the Department of Transportation's Policy Guidance Concerning Recipients' Responsibilities to Limited English Proficient (LEP) Persons (2007). Valley Metro will be better able to apply the DOT LEP guidance's four-factor framework and will continue to determine an appropriate mix of language assistance in the preparation of language assistance implementation plans.



SECTION 2.8 MEMBERSHIP OF NON-ELECTED COMMITTEES AND COUNCILS

Introduction

In accordance with 49 CFR Section 21.5 (b)(1)(vii) and the requirements outlined in FTA C 4702.1B, the City of Phoenix maintains a list detailing the racial composition of the members of its transit-related non-elected planning boards, advisory councils, and committees. These boards, councils, and committees are as follows:

- i) City of Phoenix Citizens Transportation Commission (CTC)
- ii) Valley Metro Accessibility Advisory Group (VMAAG)

Description of Efforts Made to Encourage Minority Participation

i) City of Phoenix Citizens Transportation Commission (CTC)

The purpose of the City of Phoenix Citizens Transportation Commission is to ensure accountability for theT2050 plan, which mandates a 15-member commission to represent various facets of the community and oversee the plans implementation. The commission addresses streets, transit needs, and oversees the expenditure of funds, and makes recommendations on plan elements and potential revenue generation methods for the future.

The CTC meets monthly for the General Assembly Committee meeting. Each board member is appointed by elected officials of the City of Phoenix. To fill the seats, mayoral appointees represent educational communities, business communities, disability communities, transit user and a transportation expert. Additionally, the City of Phoenix Council represents eight council districts with one elected council member for each district. The CTC includes one commissioner appointed by a council member from each of the city's eight council districts.

The Public Transit Department's Director's office serves as the board secretary and collaborates with the Mayor's Office and Councilmembers during candidate consideration. To encourage minority participation for vacant commissioner appointments, the Public Transit Department Staff will contact the Mayor and Councilmembers providing a letter of encouragement (Figure 8) prior to the selection of a candidate.

| Body | African American | Asian American | Caucasian | Latino | Native American | Non- disclosed |
|-------------------------------------------|---------------------|-------------------|-----------|--------|--------------------|-------------------|
| Citizen's Transportation Commission | 2 | 0 | 6 | 1 | 0 | 3 |
| Population | 16.67% | 0% | 50% | 8.33% | 0% | 25% |

TABLE 9: CITY OF PHOENIX CITIZEN TRANSPORTATION COMMISSION (CTC)

*There are currently three commissioner vacancies

FIGURE 8: MINORITY ENCOURAGEMENT LETTER



DATE

City of Phoenix Councilmember 200 W. Washington St. Phoenix, AZ 85003

Re: Appointment to Citizens Transportation Commission

Dear Mayor or Councilmember:

With the recent departure of Commissioner NAME, I am reaching out to request your assistance to appoint a new commissioner to represent your office/district on the Phoenix's Citizens Transportation Commission (CTC).

When Phoenix voters approved the Phoenix Transportation 2050 plan in 2015, they also approved the creation of the CTC to provide transparency and oversight of the plan. The CTC accomplishes these goals by working with city staff on the plan, providing input and direction, and ultimately providing recommendations on the plan's progress to the Phoenix City Council. Your decision on the next CTC commissioner will play an important role in how the T2050 plan continues to be implemented.

As you consider this important decision, please keep in mind that your appointee not only represents your office, but also the residents of *Phoenix/District #*, which is why I would like to remind you that the consideration of all candidates, especially those who represent the various communities of Phoenix, be considered in your decision-making process.

Of note, as federal recipient, the city of Phoenix Transit Department adheres to the Federal Transit Administration's (FTA) requirements and guidelines in order to maintain good standing. The FTA's Circular 4702.1B, Title 49 CFR Section 21.5(b)(1)(vii) addresses minority representation on planning and advisory Bodies. As a result, the department provides racial information of the CTC with the FTA, as well as a description of efforts made to encourage the participation of minorities on the CTC.

If you have questions, or I can assist with your decision, please reach out anytime.

Sincerely,

FROM NAME FROM TITLE

c: Transit Director Deputy City Manager Transit Federal Oversight Staff

ii) Valley Metro Accessibility Advisory Group (VMAAG)

The purpose of Valley Metro's Accessibility Advisory Group is to offer insight, feedback, and understanding by advising Valley Metro staff on products and services.

The VMAAG meets once a month and its members strive to reflect the geographic, gender, ethnic and disability diversity of the Metro Phoenix area. This 15-member group consists of Maricopa County residents who meet any of the following criteria: A senior age 65 or older, a person with a disability, a caregiver for a senior or person with disability, an employee or volunteer for an organization that serves seniors or people with disabilities. VMAAG member terms last for two years and may be reappointed for up to two additional terms. Valley Metro actively recruits for open membership positions in the event of a vacancy, with vacancies posted on the VMAAG advisory group webpage along with an application for interested individuals.

| Representative | Term Expiration | Terms Remaining | Race/Ethnicity |
|------------------|-----------------|-----------------|----------------|
| Katie Griffith | 6/30/2023* | 0 | Caucasian |
| Howard May | 6/30/2023* | 0 | Caucasian |
| Catherine Morgan | 6/30/2025 | 1 | Caucasian |
| Kyle Straight | 6/30/2025 | 1 | Caucasian |
| Katie Schmidt | 6/30/2025 | 2 | Caucasian |

TABLE 10: VALLEY METRO ACCESSIBILITY ADVISORY GROUP (VMAAG) DEMOGRAPHICS

*Term extended due to lack of members

SECTION 2.9 DETERMINATION OF SITE OR LOCATION OF FACILITIES

Since the last Title VI Program submission in 2021, The City of Phoenix Public Transit Department has not selected a site for a facility that meets the applicable definitions under Title VI, and thereby did not need to conduct an equity analysis.

In determining the site or location of facilities, the City will not make selections with the purpose or effect of excluding persons from, or denying benefits of, or subjecting them to discrimination with regard to race, color or national origin following the guidance provided in the Circular 4702.1B, Chapter III, Section 13 – Determination of Site or Location of Facilities.

According to FTA Circular 4702.1B for facilities covered by this provision, The City of Phoenix is required to:

- Complete a Title VI equity analysis: During the planning stage conduct an equity analysis regarding the location or site of a project to ensure the selection is made without regard to race, color, or national origin. Engage in outreach to individuals potentially impacted by the siting of facilities. The Title VI equity analysis must compare the equity impacts of various siting alternatives and must occur before selecting the preferred site.
- Evaluate Locations of Facilities: When assessing potential locations pay attention to other facilities with similar impacts in the area to determine if cumulative adverse impacts might result. Conduct an analysis at the Census tract or block group level, where appropriate, to ensure a proper perspective on localized impacts.
- Address Disparate Impacts: If it is determined that the location of the project will result in a disparate impact based on race, color, or national origin, the project may only proceed in that location if there is a substantial legitimate justification and no alternative locations with less disparate impact. To demonstrate that both criteria have been met, the City of Phoenix must consider and analyze reasonable, feasible, and prudent alternatives to determine whether those alternatives would result in less of a disparate impact. The least discriminatory alternative must then be implemented.

CHAPTER 3: SUBRECIPIENT MONITORING

Introduction

In accordance with FTA Circular 4702.1B, the City of Phoenix is committed to ensuring that we distribute FTA funding without regard to race, color, or national origin. We are equally dedicated to ensuring that our subrecipients comply with FTA Title VI regulations.

SECTION 3.1 PROGRAM OVERVIEW OF SUBRECIPIENT MONITORING

The City of Phoenix currently oversees approximately 60 subrecipients. Due dates for triennial Title VI Program plan submission are assigned on a rolling basis, based on the subrecipient agency Board of Director program acceptance dates (*Table 11*). The City of Phoenix's operating procedures guide the Civil Rights Coordinator in providing technical assistance to all subrecipients, ensuring oversight and compliance with FTA Title VI regulations. Available resources include training, monitoring, workshops, and technical assistance.

The City of Phoenix has developed a subrecipient compliance training program. This program includes annual training sessions, one-on-one meetings, workshops, webinars, and website resources to inform subrecipients about FTA Title VI regulations and assist them in creating their Title VI implementation program plans. The City of Phoenix provides additional support to subrecipients through supplemental materials, including:

- Sample Documents: Subrecipients can access sample documents such as the Program Requirement Checklist, Program Plan Update Template, Notices to the Public, Complaint Forms, and Language Assistance Plans via our Subrecipient Resource page located at: https://www.phoenix.gov/publictransit/subrecipient-resources
- II. **Demographic Information:** Access to Census data and other demographic information if needed.
- III. **Document Review and Feedback:** The City of Phoenix assists subrecipients with organizing their program updates by reviewing their Title VI plan submission documents, providing suggestions, and making corrections prior to board approval.
- IV. Annual Reports: The City's monitoring includes documenting any suggested changes made to the subrecipient's Title VI Program plan. Subrecipients are required to submit an Annual Title VI report by October 15th of each year. This assists subrecipients in monitoring their public notices and websites and identifying any significant changes. The City of Phoenix conducts random sampling to verify that subrecipient websites comply with the annual Title VI reporting summary.

SECTION 3.2 COMPLIANCE TEAM

The City of Phoenix Compliance Team is assigned under the Transit Compliance Administrator. The team is comprised of two sections Civil Rights and Oversight.

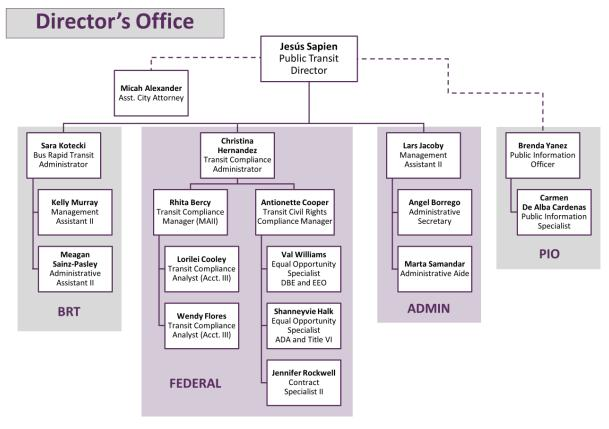


FIGURE 9: PUBLIC TRANSIT DEPARTMENT/COMPLIANCE TEAM ORG CHART

PUBLIC TRANSIT DEPARTMENT

Updated Aug. 12, 2024

The Civil Rights Team conducts a full review of each subrecipient's Title VI Program plan update. After thoroughly examining the subrecipient's program plan submission and website, the Civil Rights Team determines if the plan and website are compliant or noncompliant in accordance with the regulations. If the Title VI Program plan update is compliant, the Civil Rights Team issues a written Concurrence Memo along with a Program Review Assessment (*FIGURE 10*) informing the subrecipient of their compliance and the next triennial due date for their Title VI Program plan update. All final subrecipient Title VI Program plan updates are stored electronically.

If the subrecipient's program plan update is found to be non-compliant, the City of Phoenix notifies the subrecipient in writing via email and/or by phone, outlining the deficient areas and offering technical assistance to cure the deficiencies. The goal of the City of Phoenix is to work closely with subrecipients to cure deficiencies within 60 days. After multiple technical assistance attempts to achieve full subrecipient compliance, the Civil Rights

Team may refer the subrecipient to the Oversight Team for additional support through potential desk and/or onsite reviews.

The Oversight and Civil Rights Teams collaborate to conduct periodic discretionary reviews of grant subrecipients to ensure compliance with program requirements. Prior to an onsite visit, the Oversight Team will conduct a risk assessment on all subrecipients, collect information from all grant recipients, and conduct reviews on all twenty-three program areas as applicable, which include but are not limited to reviewing recipients' legal, financial records, technical capacity information, asset management, maintenance, civil rights, school/charter bus compliance, and safety. During the site visit, the team inspects the subrecipient's vehicle(s), facilities, and records to ensure compliance with Title VI requirements. This includes verifying Notice to the Public postings, evidence of outreach to the limited English populations as identified in the subrecipient's LEP plan, the availability and distribution of complaint procedures, and website compliance. Once the review is complete, the Oversight Team issues a Subrecipient Compliance Review Final Report detailing any corrective actions required.

FIGURE 10: SAMPLE CONCURRENCE LETTER

| submitted on XXXXXXXXXXXXXXXXXXXXXXXXXXXXXXXXXXX | | |
|---------------------------------------------------------------------------------------------------------------------------------------------------------------------------------------------------------------------------------------------------------------------------------------------------------------------------------------------------------------------------------------------------------------------------------------------------------------------------------------------------------------------------------------------------------------------------------------------------------------------------------------------------------------------------------------------------------------------------------------------------------------------------------------------------------------------------------------------------------------------------------------------------------------------------------------------------------------------------------------------------------------------------------------------------------------------------------------------------------------------------------------------------------------------------------------------------------------------------------------------------------------------------------------------------------------------------------------------------------------------------------------------------------------------------------------------------------------------------------------------------------------------------------------------------------------------------------------------------------------------------------------------------------------------------------------------------------------------------------------------------------------------------------------------------------------------------------------------------------------------------------------------------------------------------------------------------------------------------------------------------------------------------------------------------------------------------------------------------------------------------------------------------------------------------------------------------------------------------|---------------------------------------------------------------------------------------------------------------|--------------------------------------------------------------------------------------------------------------------------------------------------------------------------------------------------------------------------------------------------------------------------------|
| First Name, Last Name Agency Name Address 1 Address 1 Address 2 Re: Triennial Title VI Program Plan Review - Concur Letter & Program Review Assessment Dear XXX XXXXX The City of Phoenix Public Transit Department has received and reviewed the XXXXXXX Title VI Program plar submitted on XXXXXX X, XXXX. This Title VI Program plan will be effective XXXX X, XXXX, to XXXXX, XXXX. The City of Phoenix Public Transit Department has received and reviewed the XXXXXXXX, to XXXXX, to XXXXX, XXXX. The Federal Transit Administration (FTA) requires recipients of federal funds to demonstrate compliance with Tit VI of the Civil Rights Act of 1984 through regular compliance reports. The Federal Transit Administration's (FTA) Circular 4702.18, "Title VI Program Guidelines for Federal Transit Administration Grantees" sets forth the information that should be included in these updates, and requires they be submitted as Title VI Programs every three years. The Public Transit Department's review of your Title VI Program considered all elements required by Department of Transportation regulation found at 40 C.F.R. § 21, as outlined in Circular 4702.18, Chapter III. The review assessment attached to this letter identifies the specific areas reviewed, any concerns, and relevant reviewer comments. XXXXXXX must promptly address and correct the deficiency concerns identified in the review assessment within 60 days. Notify the City of Phoenix, Title VI Coordinator when this has been completed. Your program status is now Concur. You must continue to properly implement your program to ensure public transportation services are provided in a nondiscriminatory manner, as required by Title VI of the Civil Rights Act of 1994. XXXXXXXX plan is good for three years. Please submit your next triennial Title VI Program plan to the City of Phoenix sistly (60) days prior to the due date of XXXXXX along with the requested changes to this submission. The City of Phoenix has implemented a Title VI Coordinator no later than October 15 th of each year. Sincere | | |
| Agency Name Address 1 Address 2 Re: Triennial Title VI Program Plan Review - Concur Letter & Program Review Assessment Dear XXX XXXXX: The City of Phoenix Public Transit Department has received and reviewed the XXXXXXX Title VI Program plan submitted on XXXXXX X, XXXX. This Title VI Program plan will be effective XXXX X, XXXX, to XXXXX X, XXXX. The Federal Transit Administration (FTA) requires recipients of federal funds to demonstrate compliance with Tit VI of the Civil Rights Act of 1964 through regular compliance reports. The Federal Transit Administration's (FTA) Circular 4702.18, "Title VI Program Guidelines for Federal Transit Administration are every three years. The Public Transit Department's review of your Title VI Program considered all elements required by Departmen of Transportation regulation found at 49 C.F.R. § 21, as outlined in Circular 4702.18, Chapter III. The review assessment attached to this letter identifies the specific areas reviewed, any concerns, and relevant reviewer comments. XXXXXXX must promptly address and correct the deficiency concerns identified in the reviewer comments. XXXXXXX must promptly address and correct the deficiency concerns identified in the reviewer comments. XXXXXXXX plan is good for three years. Please submit your next triennial Title VI Program plan to the City of Phoenix sixty (60) days prior to the due date of XXXXXX along with the requested changes to this submission. The City of Phoenix has implemented a Title VI Annual reporting requirement attached to this document. The annual reporting period will begin on October 1 ⁴⁴ through september 30 th of each year. The Annual Title VI report must be returned to the City of Phoenix Title VI Coordinator no later than October 15 th of each year. Sincerely, XxxxxXX | Date | |
| Re: Triennial Title VI Program Plan Review - Concur Letter & Program Review Assessment Dear XXX XXXX: The City of Phoenix Public Transit Department has received and reviewed the XXXXXXX Title VI Program plan submitted on XXXXXX XXXXX. This Title VI Program plan will be effective XXXXXXX, to XXXXXX, to XXXXXX, XXXX. The Federal Transit Administration (FTA) requires recipients of federal funds to demonstrate compliance with Titl VI of the Civil Rights Act of 1964 through regular compliance reports. The Federal Transit Administration's (FTA) Circular 4702.1B, "Title VI Program Guidelines for Federal Transit Administration Grantees" sets forth the information that should be included in these updates, and requires they be submitted as Title VI Programs every three years. The Public Transit Department's review of your Title VI Program considered all elements required by Department of Transportation regulation found at 40 C.F.R. § 21, as outlined in Circular 4702.1B, Chapter III. The review assessment attached to this letter identifies the specific areas reviewed, any concerns, and relevant reviewer comments. XXXXXXX must promptly address and correct the deficiency concerns identified in the review assessment within 60 days. Notify the City of Phoenix, Title VI Coordinator when this has been completed. Your program status is now Concur. You must continue to properly implement your program to ensure public transportation services are provided in a nondiscriminatory manner, as required by Title VI Program plan to the City of Phoenix sixty (60) days prior to the due date of X/XX/XX along with the requested changes to this submission. The City of Phoenix has implemented a Title VI Annual reporting requirement attached to this document. The annual reporting period will beig in October 1 st through September 30 th of each year. The Annual Title VI report must be returned to the City of Phoenix Title VI Coordinator no later than October 15 th of each year. | Agency Name Address 1 | |
| The City of Phoenix Public Transit Department has received and reviewed the XXXXXXX Title VI Program plan submitted on XXXXXX. This Title VI Program plan will be effective XXXX XX, XXXX, to XXXX, XXXX. The Federal Transit Administration (FTA) requires recipients of federal funds to demonstrate compliance with Titl VI of the Civil Rights Act of 1984 through regular compliance reports. The Federal Transit Administration's (FTA) Circular 4702.1B, "Title VI Program Guidelines for Federal Transit Administration Grantees" sets forth the information that should be included in these updates, and requires they be submitted as Title VI Programs every three years. The Public Transit Department's review of your Title VI Program considered all elements required by Department of Transportation regulation found at 49 C.F.R. § 21, as outlined in Circular 4702.1B, Chapter III. The review assessment attached to this letter identifies the specific areas reviewed, any concerns, and relevant reviewer comments. XXXXXXX must promptly address and correct the deficiency concerns identified in the review assessment within 60 days. Notify the City of Phoenix, Title VI Coordinator when this has been completed. Your program status is now <i>Concur</i> . You must continue to properly implement your program to ensure public transportation services are provided in a nondiscriminatory manner, as required by Title VI of the Civil Rights Act of 1984. XXXXXXXX plan is good for three years. Please submit your next triennial Title VI Program plan to the City of Phoenix has implemented a Title VI Annual reporting requirement attached to this concern. The Annual reporting requirement 30 th of each year. The Annual reporting period will begin on October 1 ^{df} through September 30 th of each year. The Annual Title VI report must be returned to the City of Phoenix Title VI Coordinator no later than October 15 th of each year. | | gram Plan Review - Concur Letter & Program Review Assessment |
| XXXX. The Federal Transit Administration (FTA) requires recipients of federal funds to demonstrate compliance with Titl VI of the Civil Rights Act of 1984 through regular compliance reports. The Federal Transit Administration's (FTA) Circular 4702.1B, "Title VI Program Guidelines for Federal Transit Administration Grantees" sets forth the information that should be included in these updates, and requires they be submitted as Title VI Programs every three years. The Public Transit Department's review of your Title VI Program considered all elements required by Department of Transportation regulation found at 49 C.F.R. § 21, as outlined in Circular 4702.1B, Chapter III. The review assessment attached to this letter identifies the specific areas reviewed, any concerns, and relevant reviewer comments. XXXXXXX must promptly address and correct the deficiency concerns identified in the review assessment within 60 days. Notify the City of Phoenix, Title VI Coordinator when this has been completed. Your program status is now Concur. You must continue to properly implement your program to ensure public transportation services are provided in a nondiscriminatory manner, as required by Title VI of the Civil Rights Act of 1984. XXXXXXXX plan is good for three years. Please submit your next triennial Title VI Program plan to the City of Phoenix sixty (60) days prior to the due date of X/XX/XX along with the requested changes to this submission. The City of Phoenix has implemented a Title VI Annual reporting requirement attached to this document. The annual reporting period will begin on October 1 st through September 30 th of each year. The Annual Title VI report must be returned to the City of Phoenix Title VI Coordinator no later than October 15 th of each year. Sincerely, Xxxxxxxx | Dear XXX XXXXXX: | |
| information that should be included in these updates, and requires they be submitted as Title VI Programs every three years. The Public Transit Department's review of your Title VI Program considered all elements required by Department of Transportation regulation found at 49 C.F.R. § 21, as outlined in Circular 4702.1B, Chapter III. The review assessment attached to this letter identifies the specific areas reviewed, any concerns, and relevant reviewer comments. XXXXXX must promptly address and correct the deficiency concerns identified in the review assessment within 80 days. Notify the City of Phoenix, Title VI Coordinator when this has been completed. Your program status is now <i>Concur</i> . You must continue to properly implement your program to ensure public transportation services are provided in a nondiscriminatory manner, as required by Title VI of the Civil Rights Act of 1964. XXXXXX plan is good for three years. Please submit your next triennial Title VI Program plan to the City of Phoenix sixty (60) days prior to the due date of X/XX/XX along with the requested changes to this submission. The City of Phoenix has implemented a Title VI Annual reporting requirement attached to this document. The annual reporting period will begin on October 1st through September 30th of each year. The Annual Title VI report must be returned to the City of Phoenix Title VI Coordinator no later than October 15th of each year. | submitted on XXXXXX X | |
| assessment attached to this letter identifies the specific areas reviewed, any concerns, and relevant reviewer comments. XXXXXX must promptly address and correct the deficiency concerns identified in the review assessment within 60 days. Notify the City of Phoenix, Title VI Coordinator when this has been completed. Your program status is now <i>Concur</i> . You must continue to properly implement your program to ensure public transportation services are provided in a nondiscriminatory manner, as required by Title VI of the Civil Rights Act of 1964. XXXXXX plan is good for three years. Please submit your next triennial Title VI Program plan to the City of Phoenix sixty (60) days prior to the due date of X/XX/XX along with the requested changes to this submission. The City of Phoenix has implemented a Title VI Annual reporting requirement attached to this document. The annual reporting period will begin on October 1 st through September 30 th of each year. The Annual Title VI report must be returned to the City of Phoenix Title VI Coordinator no later than October 15 th of each year. | VI of the Civil Rights Act Circular 4702.1B, "Title V information that should b | of 1984 through regular compliance reports. The Federal Transit Administration's (FTA) /I Program Guidelines for Federal Transit Administration Grantees" sets forth the |
| transportation services are provided in a nondiscriminatory manner, as required by Title VI of the Civil Rights Act of 1984. XXXXXXXX plan is good for three years. Please submit your next triennial Title VI Program plan to the City of Phoenix sixty (60) days prior to the due date of X/XX/XX along with the requested changes to this submission. The City of Phoenix has implemented a Title VI Annual reporting requirement attached to this document. The annual reporting period will begin on October 1st through September 30 th of each year. The Annual Title VI report must be returned to the City of Phoenix Title VI Coordinator no later than October 15 th of each year. Sincerely, | of Transportation regulati assessment attached to t comments. XXXXXXX m | ion found at 49 C.F.R. § 21, as outlined in Circular 4702.1B, Chapter III. The review this letter identifies the specific areas reviewed, any concerns, and relevant reviewer ust promptly address and correct the deficiency concerns identified in the review |
| of Phoenix sixty (60) days prior to the due date of X/XX/XX along with the requested changes to this submission. The City of Phoenix has implemented a Title VI Annual reporting requirement attached to this document. The annual reporting period will begin on October 1 st through September 30 th of each year. The Annual Title VI report must be returned to the City of Phoenix Title VI Coordinator no later than October 15 th of each year. Sincerely, | transportation services a | · · · · · · · · · |
| کر سرمک Antionette Cooper | of Phoenix sixty (60) da submission. The City of P document. The annual re Annual Title VI report mu | ays prior to the due date of X/XX/XX along with the requested changes to this Phoenix has implemented a Title VI Annual reporting requirement attached to this porting period will begin on October 1 st through September 30 th of each year. The |
| Antionette Cooper | Sincerely, | |
| | Sutana Baja | |
| | | nager |
| | | |
| | | |
| | | |

TABLE 11: SUBRECIPIENT MONITORING SCHEDULE AND TITLE VI PLAN EXPIRATION DATES



Title VI Program Subrecipient Monitoring Schedule

All Title VI plans are reviewed every three years. The following outlines the City of Phoenix Public Transit monitoring schedule for all City of Phoenix federally funded recipients:

FTA 4702.1B

| Activities for each review cycle 1 through 3 | | |
|----------------------------------------------|----------------------------------------------------|--|
| Subrecipient Training and Kickoff | Once Annually | |
| Meeting | | |
| Subrecipient Title VI Draft Due | 60 days prior to current plan expiration date | |
| Comments provided back to recipients | Within 30 days of receipt | |
| from the City of Phoenix | | |
| Subrecipients provide Final Title VI Plan | Varies depending on plan expiration | |
| with Board of Director's approval | | |
| City of Phoenix to complete concurrence | Within 30 days of final plan submission | |
| and plan review assessment | _ | |
| Annual Title VI Reporting form | Once Annually – October 15 th each year | |

List of City of Phoenix Subrecipients and Title VI Plan expiration dates

The table below reflects subrecipients awarded FTA section 5307 & 5310 grant funds.

| | Cycle 1: January 2025 – December 2025 | | | | |
|---|-------------------------------------------------------|---------------|------------------------------|--|--|
| | Subrecipient | Plan Expires | Agency Type/ Funding Type | | |
| 1 | Arizona Center for the Blind and Visually Impaired | November 2025 | 5310 Non-profit | | |
| 2 | Arizona Recreation Center for the Handicapped | February 2025 | 5310 Non-profit | | |
| 3 | Chandler Gilbert ARC | February 2025 | 5310 Non-profit | | |
| 4 | City of Avondale | February 2025 | 5307 Public | | |
| 5 | City of Chandler | February 2025 | 5307 Public | | |

| | Cycle 1: January 2025 – December 2025 Continued | | | | |
|----|---------------------------------------------------------------------|---------------|-----------------|--|--|
| 6 | City of El Mirage | May 2025 | 5307 Public | | |
| 7 | City of Glendale | February 2025 | 5307 Public | | |
| 8 | City of Goodyear | July 2025 | 5307 Public | | |
| 9 | City of Mesa | May 2025 | 5307 Public | | |
| 10 | City of Peoria | April 2025 | 5307 Public | | |
| 11 | City of Surprise | March 2025 | 5307 Public | | |
| 12 | City of Tempe | March 2025 | 5307 Public | | |
| 13 | Development Enrichment Centers | May 2025 | 5310 Non-profit | | |
| 14 | Friendship Village | February 2025 | 5310 Non-profit | | |
| 15 | Hacienda Healthcare | February 2025 | 5310 Non-profit | | |
| 16 | Horizon Health and Wellness | February 2025 | 5310 Non-profit | | |
| 17 | Marc Community Resources | November 2025 | 5310 Non-profit | | |
| 18 | Northwest Valley Connect | February 2025 | 5310 Non-profit | | |
| 19 | One Step Beyond (OSBI) | February 2025 | 5310 Non-profit | | |
| 20 | Scottsdale Training and Rehabilitation Services (STARS) | May 2025 | 5310 Non-profit | | |
| 21 | Southern AZ Associations for Visually Impaired (SAAVI) | April 2025 | 5310 Non-profit | | |
| 22 | Tanner Community Development Corporation | October 2025 | 5310 Non-profit | | |
| 23 | Town of Guadalupe | December 2025 | 5307 Public | | |
| 24 | Treasure House | June 2025 | 5310 Non-profit | | |
| 25 | United Cerebral Palsy Association of Central Arizona, Inc. (UCP) | February 2025 | 5310 Non-profit | | |

| | Cycle 2: January 2026 – December 2026 | | | | |
|----|-------------------------------------------------------------|----------------|------------------------------|--|--|
| | Subrecipient | Plan Expires | Agency Type/ Funding Type | | |
| 26 | Aster Aging | September 2026 | 5310 Non-profit | | |
| 27 | Beacon Group | March 2026 | 5310 Non-profit | | |
| 28 | Central AZ Council on Developmental Disabilities (CACDD) | December 2026 | 5310 Non-profit | | |
| 29 | Center for Health and Recovery (CHR) | April 2026 | 5310 Non-profit | | |
| 30 | City of Scottsdale | January 2026 | 5307 Public | | |
| 31 | City of Tolleson | May 2026 | 5307 Public | | |
| 32 | Civitan Foundation | October 2026 | 5310 Non-profit | | |
| 33 | Foundation for Senior Living (FSL) | November 2026 | 5310 Non-profit | | |
| 34 | Goldensun Peace Ministries | March 2026 | 5310 Non-profit | | |
| 35 | Independence Plus (Ind Plus) | April 2026 | 5310 Non-profit | | |
| 36 | Lifewell Behavioral Wellness | November 2026 | 5310 Non-profit | | |
| 37 | Native American Connections | December 2026 | 5310 Non-profit | | |
| 38 | NAU Center for Service and Volunteerism | July 2026 | 5310 Non-profit | | |

| Subrecipient | Plan Expires | Agency Type/ Euroding |
|-----------------------------------------------------------|----------------------------------------------------------------------------------------------------------------------------------------------------|----------------------------------------------------------------------------------------------------------------------------------------------------------------------------------------------|
| | | Agency Type/ Funding Type |
| Ability 360 | September 2027 | 5310 Non-profit |
| ACCEL | August 2027 | 5310 Non-profit |
| Ahwatukee Foothills Family YMCA (YOPUS) | October 2027 | 5310 Non-profit |
| Arizona United Spinal Cord Injury Association (AZSCIA) | January 2027 | 5310 Non-profit |
| Beatitudes Campus | March 2027 | 5310 Non-profit |
| Benevilla | November 2024 | 5310 Non-profit |
| City of Buckeye | September 2024 | 5307 Public |
| | ACCEL Ahwatukee Foothills Family YMCA (YOPUS) Arizona United Spinal Cord Injury Association (AZSCIA) Beatitudes Campus Benevilla | ACCELAugust 2027Ahwatukee Foothills Family YMCA (YOPUS)October 2027Arizona United Spinal Cord Injury Association (AZSCIA)January 2027Beatitudes CampusMarch 2027BenevillaNovember 2024 |

| | Cycle 3: January 2027 – December 2027 Continued | | | | |
|----|-------------------------------------------------|----------------|-----------------|--|--|
| 46 | Foothills Caring Corps | November 2027 | 5310 Non-profit | | |
| 47 | Gompers | January 2027 | 5310 Non-profit | | |
| 48 | Hope Lives | August 2027 | 5310 Non-profit | | |
| 49 | Lura Turner Homes | March 2027 | 5310 Non-profit | | |
| 50 | Nobody's Perfect | May 2027 | 5310 Non-profit | | |
| 51 | Opportunity Tree | June 2027 | 5310 Non-profit | | |
| 52 | Rise Services | February 2027 | 5310 Non-profit | | |
| 53 | Stand Together and Recover | December 2027 | 5310 Non-profit | | |
| 54 | Sun Valley Lodge | April 2027 | 5310 Non-profit | | |
| 55 | The Centers for Habilitation | October 2027 | 5310 Non-profit | | |
| 56 | Valley Center for the Deaf | September 2027 | 5310 Non-profit | | |
| 57 | Valley Life | September 2027 | 5310 Non-profit | | |
| 58 | Valley Metro | September 2027 | 5307 Public | | |

CHAPTER 4: SYSYEM-WIDE SERVICE STANDARDS AND POLICIES

SECTION 4.1 OVERVIEW

To comply with FTA Title VI regulations, recipients of federal funding assistance must safeguard against discriminatory actions based on race, color, or national origin by ensuring equal treatment on transit services and maintaining consistent service quality. As the designated recipient of federal funding and a transit service provider for the region, the City of Phoenix is required to establish system-wide service standards and policies for transit service design and delivery. Additionally, the City of Phoenix is obligated to monitor the performance of its transit services relative to these system-wide standards and policies at least every three years.

FTA Circular 4702.1B Chapter IV-4 mandates that all fixed-route transit providers set service standards and policies for each specific fixed-route mode of service they offer. As of April 2024, the City of Glendale, the City of Scottsdale, the Regional Public Transportation Authority (RPTA) (also known as Valley Metro), and the City of Phoenix are the four agencies that directly operate or contract bus services under the Valley Metro brand. The City of Phoenix has coordinated with RPTA to develop a system-wide service standards and policies applicable to the transit services provided by both agencies. The City of Glendale and the City of Scottsdale have the option to adopt the service standards and policies developed by the City of Phoenix and Valley for the transit service they provide for the region. For information on the standards, policies, and the monitoring of services operated by Glendale, Scottsdale, and RPTA, please refer to their respective Title VI programs.

The service standards required by FTA Circular 4702.1B Chapter IV-5 are:

- Vehicle load standard for each mode
- Vehicle headway for each mode
- On-Time Performance for each mode
- Service Availability for each mode.

The service policies required by FTA are:

- Distribution of transit amenities
 - Seating
 - o Shelters
 - Passenger Information
 - Escalators
 - Elevators
 - Waste receptacles.
- Vehicle assignment for each mode

SECTION 4.2 SERVICE STANDARDS

4.2.1 VEHICLE LOAD STANDARD

Vehicle load is expressed as the ratio of passengers to the total number of seats on a vehicle. For example, on a 40-seat bus, a vehicle load of 1.3 means all seats are occupied, and there are approximately 12 standing passengers. FTA requires transit providers to establish vehicle load standards for peak and off-peak times for each mode of fixed-route service.

The City of Phoenix vehicle load standard by service mode operated are summarized in Table 12.

| TABLE 12: | VEHICL | E LOAD | STANDARD |
|------------------|--------|--------|----------|
| | | | |

| Service Type | Peak Load* | Off-Peak Load* |
|----------------------------|------------|----------------|
| Local Fixed Route | 1.25 | 1.25 |
| Commuter Express | 1.25 | N/A |
| RAPID Service/Limited Stop | 1.25 | N/A |
| Community Circulator | 1.35 | 1.25 |

*Standard is ratio of seats to overall capacity standard (e.g., 38 seats with load of 1.5 has a load standard of 38 X 1.5= 57

Peak times are defined as service periods on weekdays between 6:00 a.m. to 9 a.m. and between 2:30 p.m. to 6:00 p.m.

Off-peak times are service outside of peak times including weekends and Holidays.

4.2.2 VEHICLE HEADWAY STANDARD

Vehicle headway is the amount of time between two vehicles traveling in the same direction on a given line or combination of lines. A shorter headway corresponds to more frequent service. Vehicle headways are measured in minutes, while service frequency is measured in vehicles per hour.

The City of Phoenix Vehicle Headway Standards are based on the region's Transit Standards and Performance Measures (TSPM). These are standards and performance measures have been agreed upon for services operating under the Valley Metro Brand. Table 13 represents the vehicle headway standards for the City of Phoenix and the region:

TABLE 13: VEHICLE HEADWAY STANDARD

| Service Type | Minimum Headway or Daily Trips ¹ | Minimum Span Week / Sat / Sun | Minimum Operating Days |
|--------------------------------|--------------------------------------------------------------|---------------------------------------|---------------------------|
| Dial-a-Ride (ADA) | ADA service shal NA throughout the same as fixed route | | ne hours and days |
| Vanpool | NA | NA | NA |
| Demand Response/Flex Route | NA | NA | NA |
| Rural Connector | 4 trips inbound / 4 trips outbound | NA | Mon – Fri |
| Community/Circulator | 30 min | 12 hrs / 0 hrs / 0 h | nrs Mon – Fri |
| Local Bus | 30 min ² | 16 hrs / 14 hrs / 12 | hrs Mon – Sun |
| Key Local Bus | 15 min peak / 30 min base | 16 hrs / 14 hrs / 12 | hrs Mon – Sun |
| Limited Stop Peak | 4 trips AM / 4 trips PM | NA | Mon – Fri |
| Limited Stop All-Day | Headways same as LRT, up to 2X Peak | 16 hrs / 14 hrs / 12 (Same as LRT) | Mon – Fri |
| Commuter Express | 4 trips AM / 4 trips PM | NA | Mon – Fri |
| Light Rail Transit | 12 min all day / 20 min base | 18 hrs / 14 hrs / 12 | hrs Mon – Sun |
| Streetcar ³ | 12 min all day / 20 min base | 18 hrs / 14 hrs / 12 | hrs Mon – Sun |
| Bus Rapid Transit ³ | 12 min all day / 20 min base | 18 hrs / 14 hrs / 12 | hrs Mon – Sun |

¹ Standards require service to be bi-directional unless otherwise noted

² 60 minute frequency during off-peak hours (before 6:00 AM and after 6:00 PM)

³ New Service Type

4.2.3 ON-TIME PERFORMANCE STANDARD

On-time performance measures how well transit runs adhere to their schedules. To define what constitutes "on time." a transit provider may consider it a vehicle acceptable if completes a scheduled run between zero and five minutes late compared to the established schedule. On-time performance can be measured against route origins and destinations only, or against origins and destinations as well as specified time points along the route. Some transit providers set on-time performance standards that prohibit vehicles from running early while others allow vehicles to run early within a specified window of time. An acceptable level of performance is typically defined as a percentage.

The City of Phoenix calculates on-time performance for fixed-route bus service by obtaining departure times at all designated time points along a route, including published time points contained within a route schedule. For the region's bus services, a bus is considered on time if it arrives at a time point no more than one minute before the scheduled time and departs no more than five minutes and fifty-nine seconds past the scheduled time. A bus is considered early if it departs at a time point one or more minutes before the scheduled time, and late if it departs a time point six or more minutes past the scheduled time.

The City of Phoenix On-Time Performance Standard for fixed-route transit service is 85% for local bus, express bus, and circulators.

4.2.4 SERVICE AVAILABILITY STANDARD

Service availability measures the distribution of routes within a transit provider's service area. The City of Phoenix's Service Availability Standard mandates that at least 75% of the city's population should reside in census block groups located within one-half mile of fixed-route service.

SECTION 4.3 SERVICE POLICIES

4.3.1 DISTRIBUTION OF TRANSIT AMENITY POLICY

Transit amenities refer to items of comfort, convenience, and safety available to the general riding public. As required by FTA, the City of Phoenix as a transit provider, must establish a policy to ensure the equitable distribution of transit amenities across the system. The City of Phoenix's transit amenities distribution policy applies only to amenities within the city boundaries, as those are the only transit amenities over which the City has decision-making authority.

Since January 2016, the City of Phoenix has maintained a policy to provide amenities at all bus stop locations, which may include shade structures, seating, and trash receptacles. This policy is implemented as funding is approved and allocated for new shade structures and associated amenities. Maintaining all existing bus stops in a state of good repair is a top priority, with funding allocations directed accordingly.

Seating: Seating is a standard amenity provided by the City of Phoenix at transit centers and park-and-ride locations with the number of seats determined by the ridership levels at each transit center. At bus stops, seating is considered an optional amenity, with priority given to stops with higher ridership.

Shelters: Shelters or shade structures are a standard amenity provided by the City of Phoenix at transit centers and park-and-ride locations. The number of shelters or shade structures provided are determined by the ridership levels at each transit center. At bus stops, shelters or shade structures are considered an optional amenity with priority given to stops with higher ridership.

Passenger Information - Bus Stop signs: There are approximately 4,000 bus stops within the City of Phoenix. Every bus stop has a bus stop sign and/or shelters indicating this is a transit stop. In downtown Phoenix where many bus routes service the same bus stop, Phoenix provides route identifiers on the bus stop signs to help passengers navigate to the correct bus stop.

Stop IDs: All bus stops in City of Phoenix have a unique stop identification number that can be used by passengers to access scheduled and real-time information on bus arrivals and departures. Passengers can utilize the region's NextRide program by calling (602) 253-5000 or texting the stop ID to 22966. The Stop ID can also be used to look up transit information at valleymetro.org or through various third-party transit applications. At bus stops and transit centers, NextRide IDs are posted on the stop signpost, shelter, or on system map displays where available.

Route Maps and Schedules: The City of Phoenix provides route maps and schedules at transit centers and park-and-rides. In Downtown Phoenix, select high-ridership bus stops served by multiple routes feature displays that provide transit information, including the routes servicing the stop and the scheduled arrival times.

Escalators: The City of Phoenix does not have any transit centers or bus stops with escalators. Regional transit amenities may include escalators at stations not at grade.

Elevators: The City of Phoenix does not have any transit centers or bus stops with elevators. Regional transit amenities may include elevators at stations not at grade.

Waste Receptacles: Waste receptacles are a standard feature provided by the City of Phoenix at transit centers. All bus stops with shelters are equipped with waste receptacle, and at higher ridership stops, multiple waste receptacles may be provided.

| Distribution of Tree | | | | | | |
|--------------------------|---------------------------------------------------------------------|---------------------------------------------------------------|--|--|--|--|
| | Distribution of Transit Amenities | | | | | |
| Transit Amenities | Transit Centers | Bus Stops | | | | |
| Seating | Provided | Optional- Provided based on ridership | | | | |
| Shelters | Provided | Optional- Provided based on ridership | | | | |
| Passenger Information | Provided- System Maps, Route Identifier, Stop ID | Provided- Bus stop Sign, Stop ID | | | | |
| Escalators | Provides escalators and/or elevators at stations not at grade | Provides escalators and/or elevators at stations not at grade | | | | |
| Elevators | Provides escalators and/or elevators at stations not at grade | Provides escalators and/or elevators at stations not at grade | | | | |
| Waste Receptacles | Provided | Optional-Provided based on ridership | | | | |

TABLE 14: TRANSIT AMENITIES

4.3.2 VEHICLE ASSIGNMENT POLICY

Vehicle assignment refers to the process by which transit vehicles are allocated to depots and routes throughout the transit provider's system. Incompliance with FTA regulations, the City of Phoenix's vehicle assignment policy aims to prevent discrimination against minority populations.

The City of Phoenix operates local bus service from the North, South, and West garages. all of which are currently contracted to a single service provider. Multiple bus types are assigned to each garage based on the routes operated from each respective location. Typical 40-foot or articulated buses are assigned to local routes, with articulated vehicles allocated to high ridership blocks. RAPID vehicles are assigned to RAPID routes, with articulated RAPID vehicles designated for higher-ridership blocks. Circulator vehicles are exclusively assigned to circulator routes.

To ensure equitable vehicle assignment, the City of Phoenix's policy mandates that the average age of vehicle assigned to predominantly minority routes should be approximately equal to the average age of vehicles assigned to other routes of the same type.

CHAPTER 5: DEMOGRAPHIC DATA AND MAPS

SECTION 5.1 DEMOGRAPHIC DATA OVERVIEW

As noted in FTA C4702.1B Chapter IV Section 5, transit providers that operate 50 or more fixed-route vehicles in peak service located in Urbanized Areas (UZA) with populations of 200,000 or more are required to prepare demographic and service profile maps and charts, as well as customer demographics and travel patterns.

The City of Phoenix uses demographic data to assess equity of services, facilities, and amenity distribution in relation to minority, low-income and limited English proficient populations. This data enables the City to monitor ongoing service performance, analyze the impacts of policies and programs on these populations, and take appropriate measures to avoid or mitigate potential disparities. The maps and charts must be updated: 1) at least every three years, 2) after each release Federal census data, and 3) when there are significant changes in the transit system.

The following maps and charts are listed in Section 5.2

- Map 3: Valley Metro Services By Operator
- Map 4 Transit Trip Generators
- Map 5: Recent and Planned Improvements
- Map 6: Valley Metro Service with Minority Population
- Map 7: Transit Trip Generators with Minority Population
- Map 8: Recent and Planned Improvements with Minority Populations
- Map 9: Valley Metro Service with Low-Income Populations
- Map 10: Transit Trip Generators with Low-Income Populations
- Map 11: Recent and Planned Improvements with Low-Income Populations
- Map 12: Phoenix Facilities with Minority Populations
- Map 13: Phoenix Facilities with Low-Income Populations
- Table 15: Minority Block Group Chart (2022 ACS)

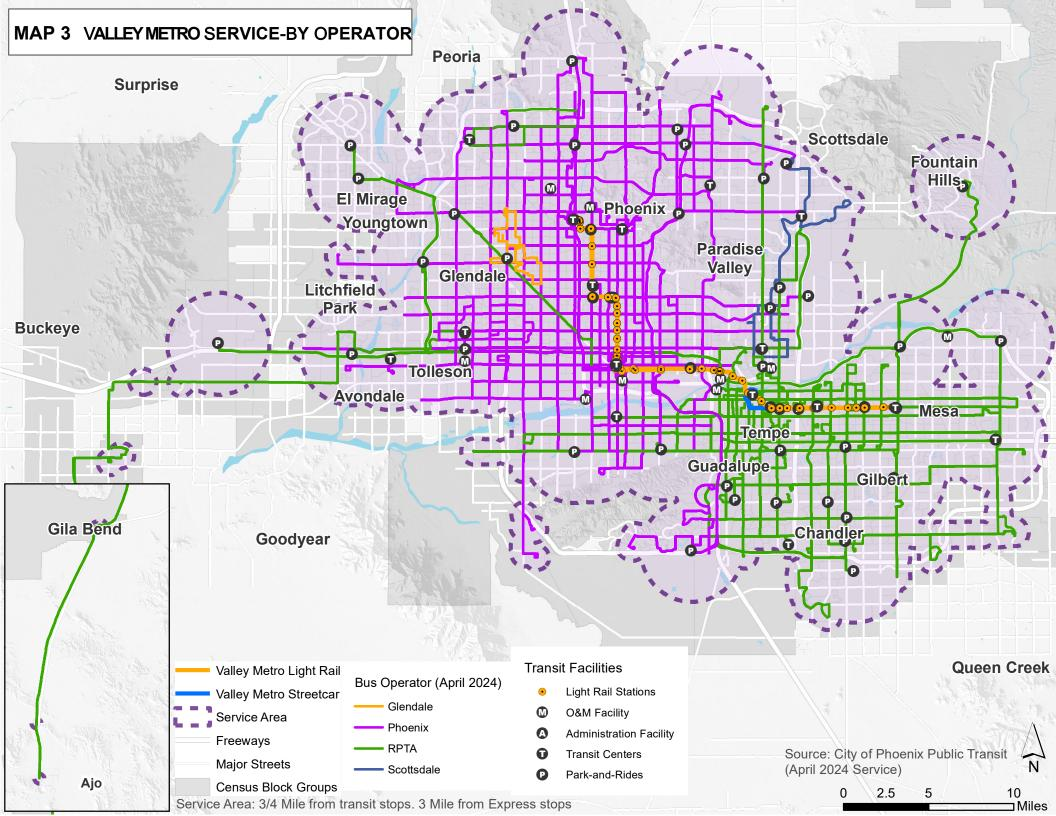
Information on the race, color, national origin, English proficiency, language spoken at home, household income and travel patterns of riders in the Phoenix transit system is collected through the region's Origin and Destination Survey. The most recent survey was conducted in 2023. Section 5.4 includes Valley Metro's 2023 Origin and Destination Survey Final Report.

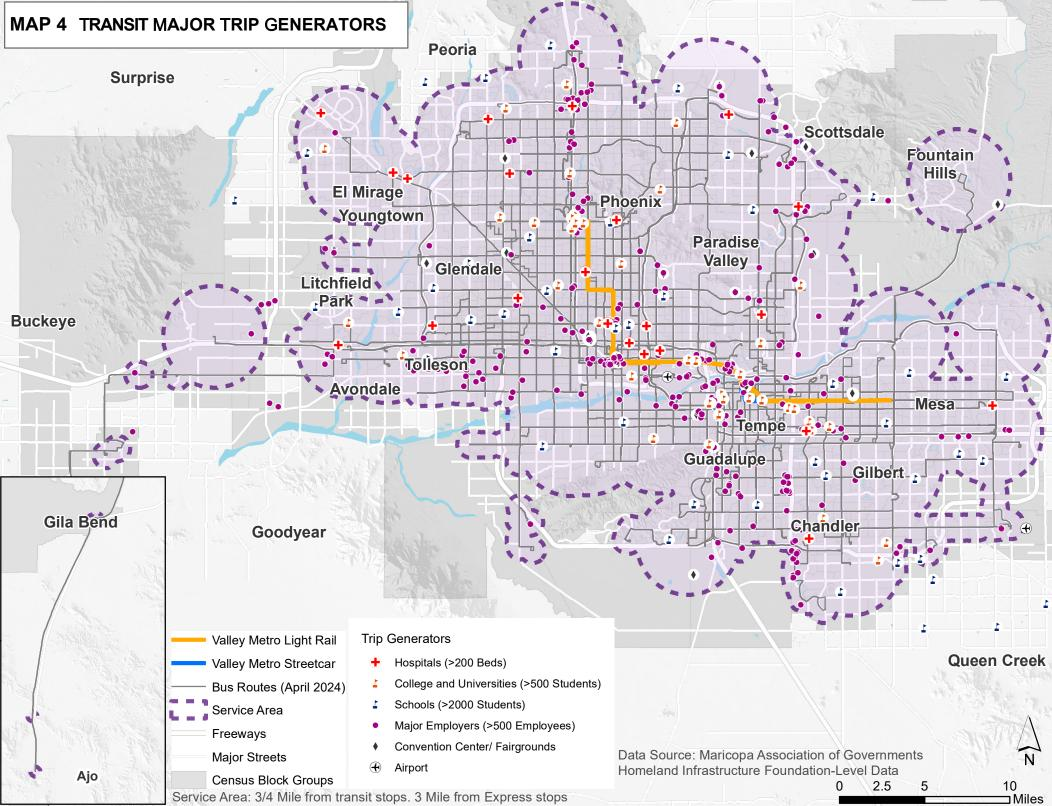
SECTION 5.2 CITY OF PHOENIX TITLE VI MAPS

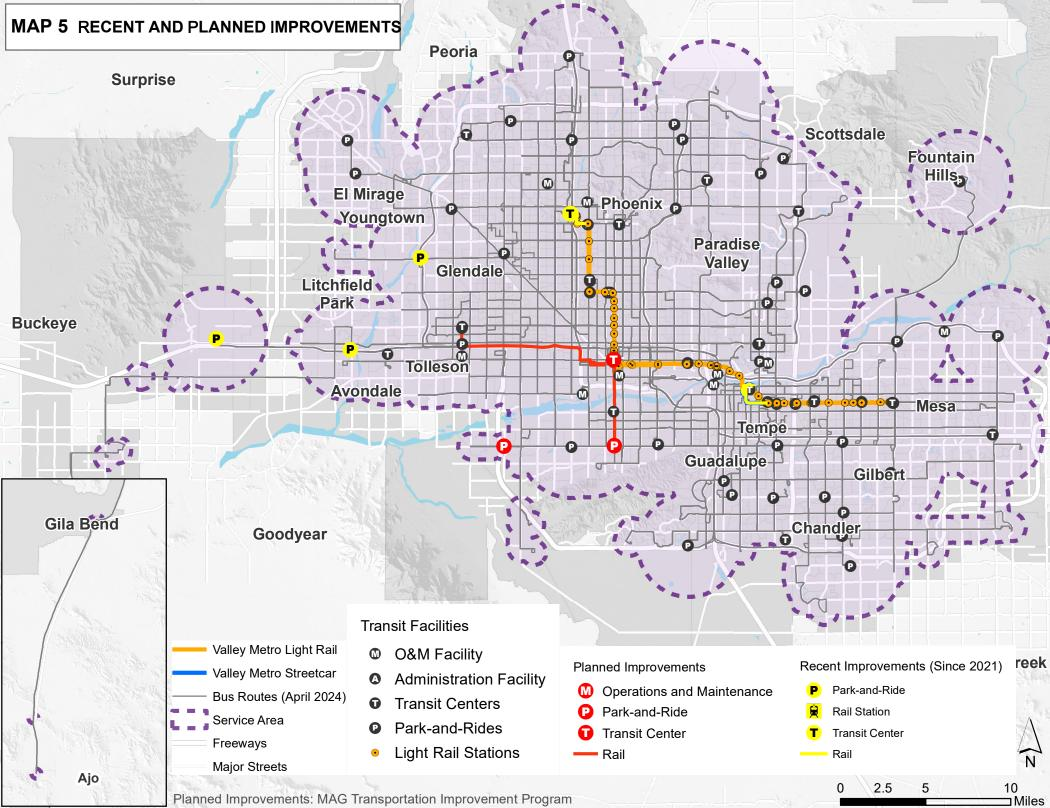
City of Phoenix Title VI Maps 2024



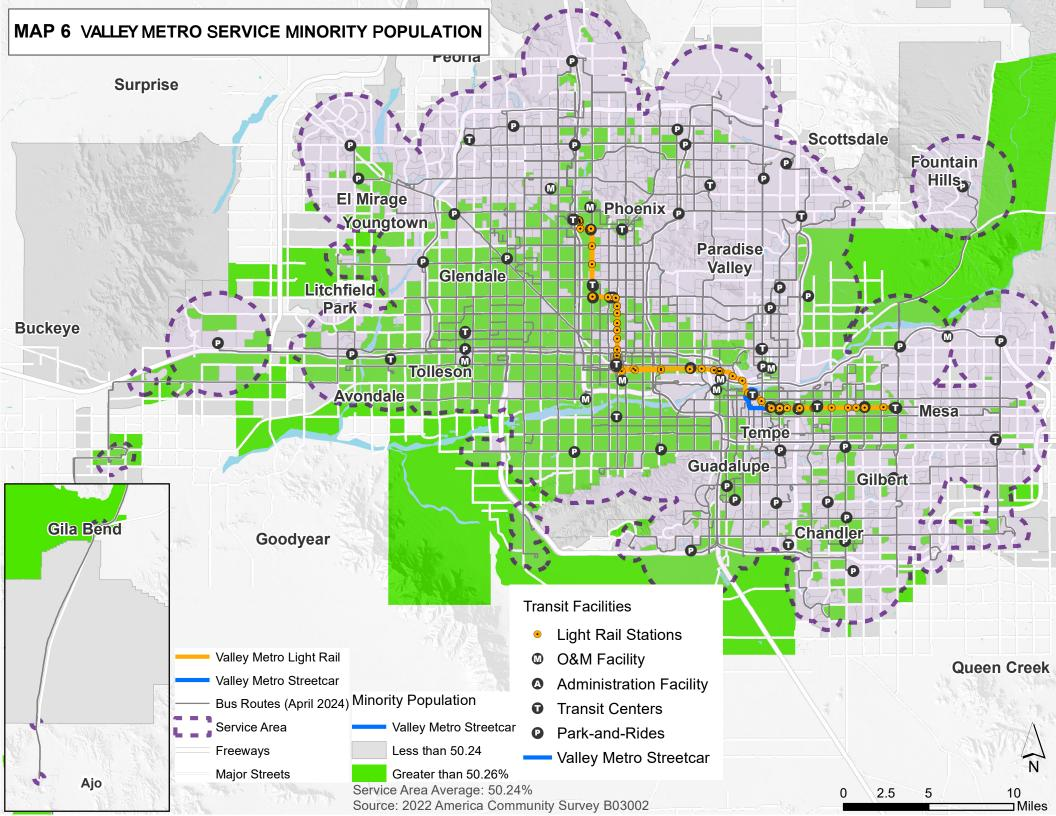
City of Phoenix Public Transit Department

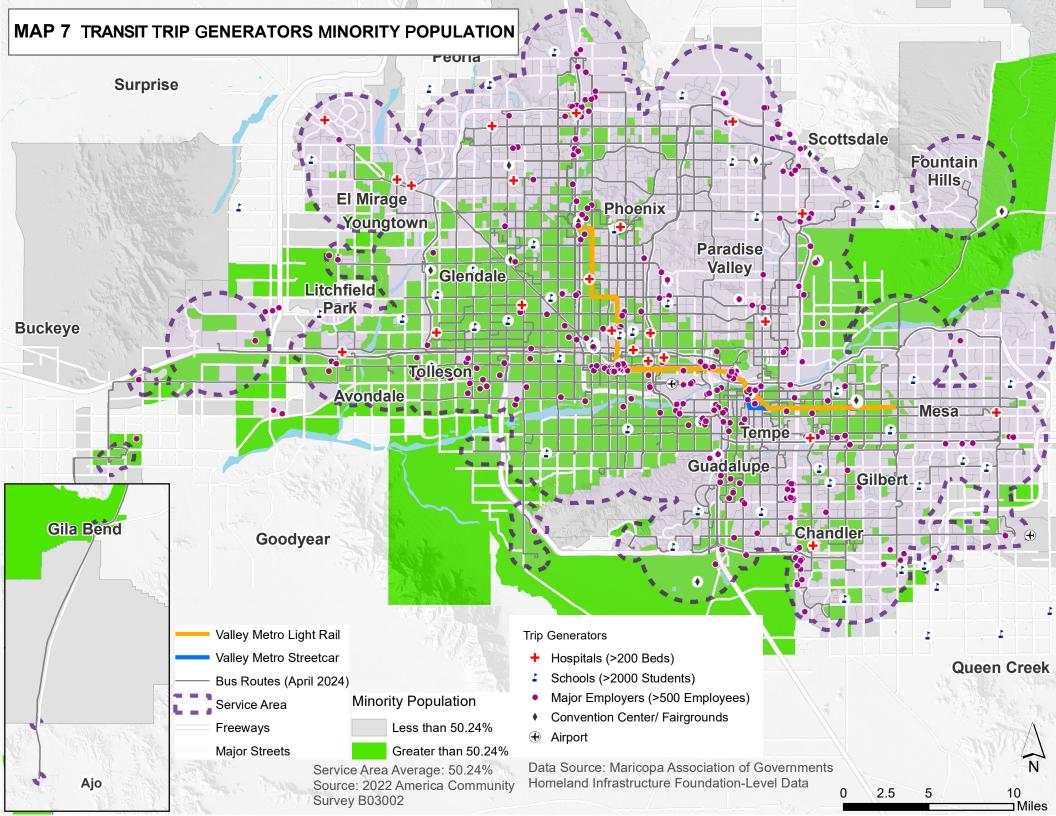


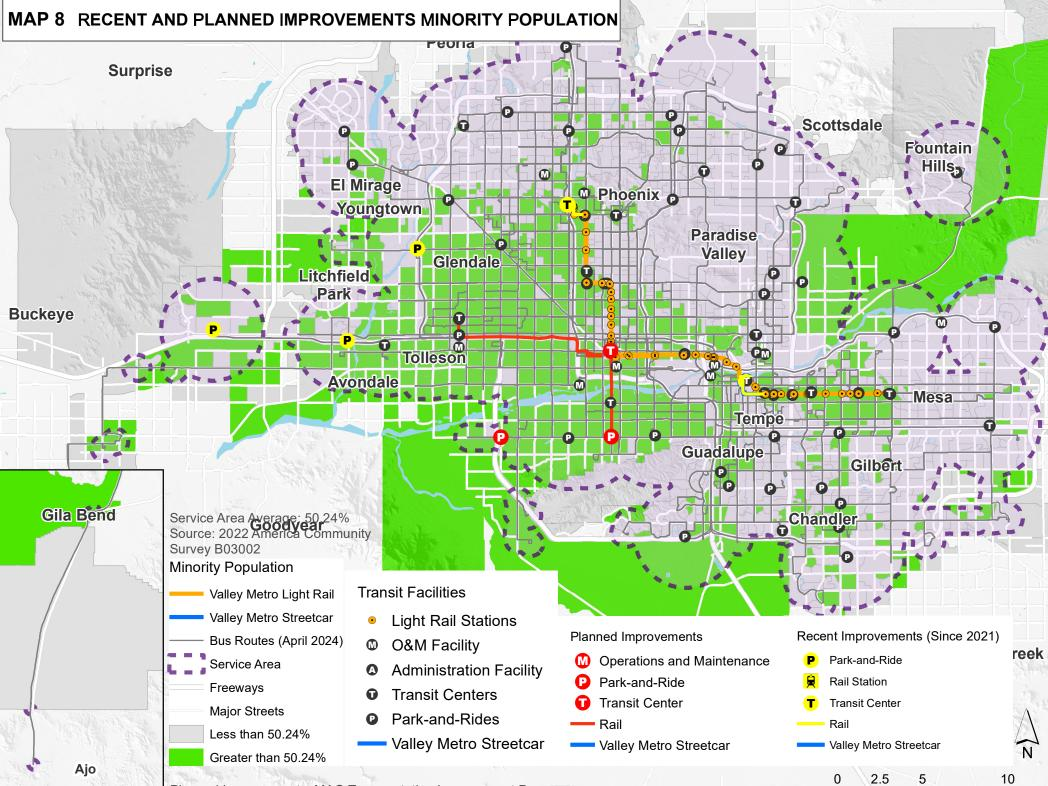




Planned Improvements: MAG Transportation Improvement Program

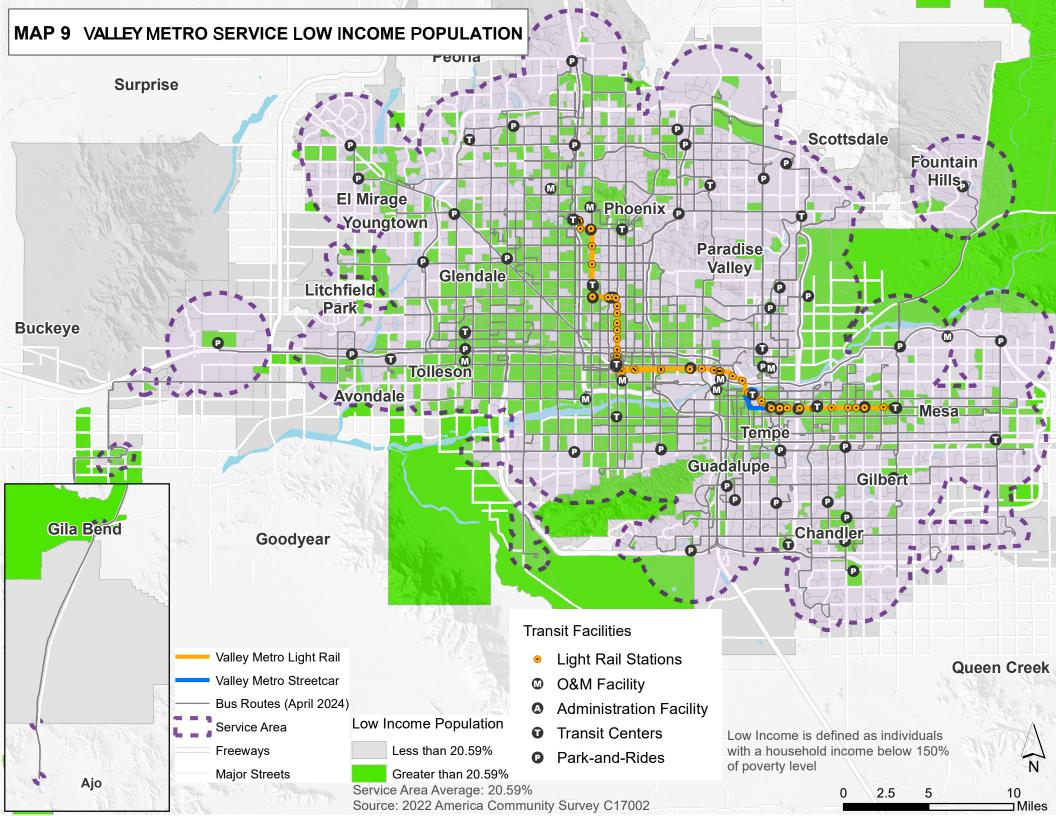


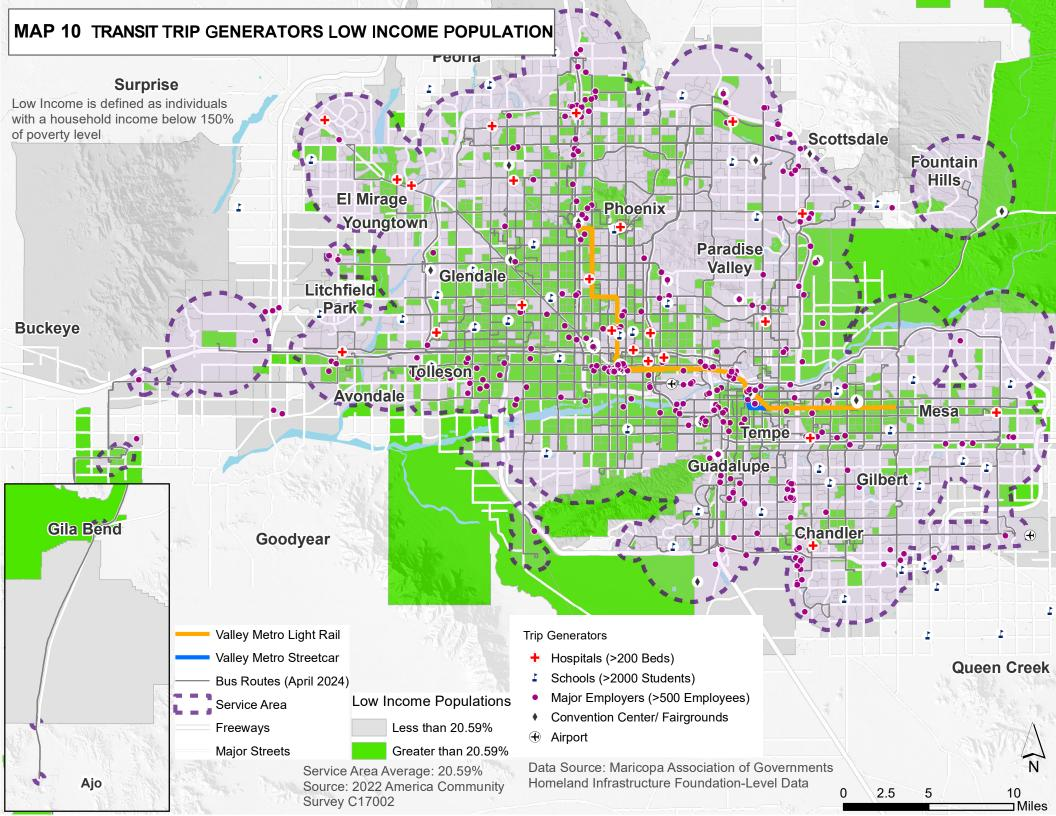


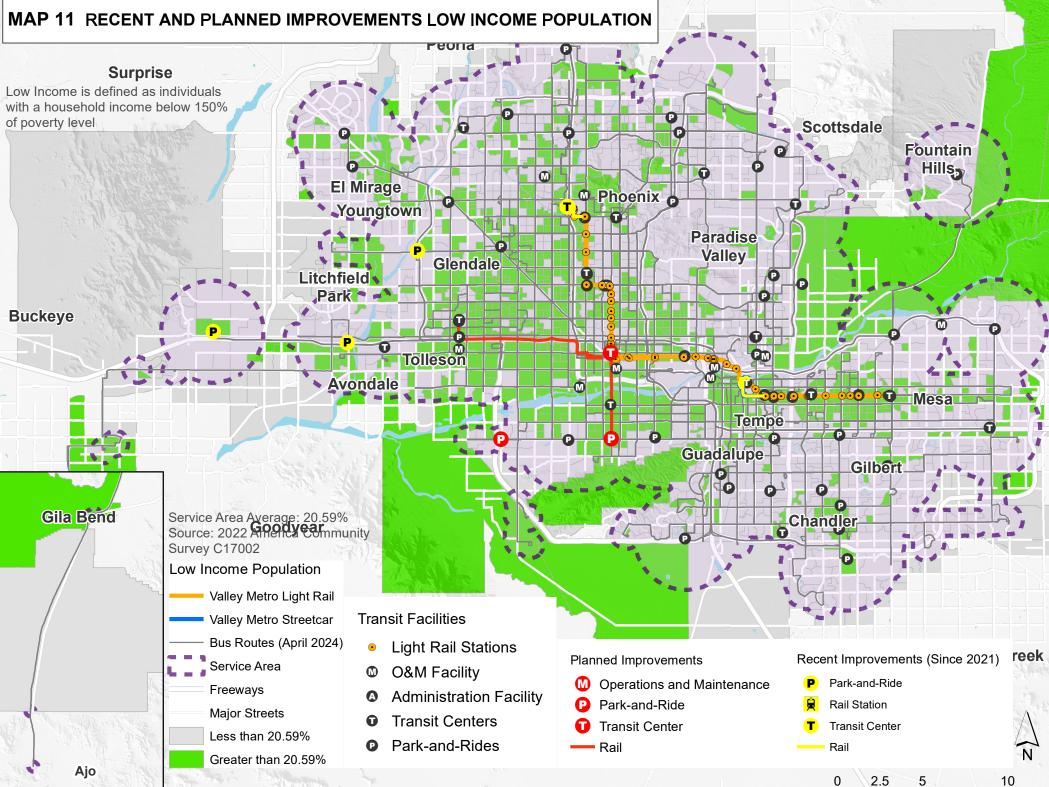


Planned Improvements: MAG Transportation Improvement Program

Miles

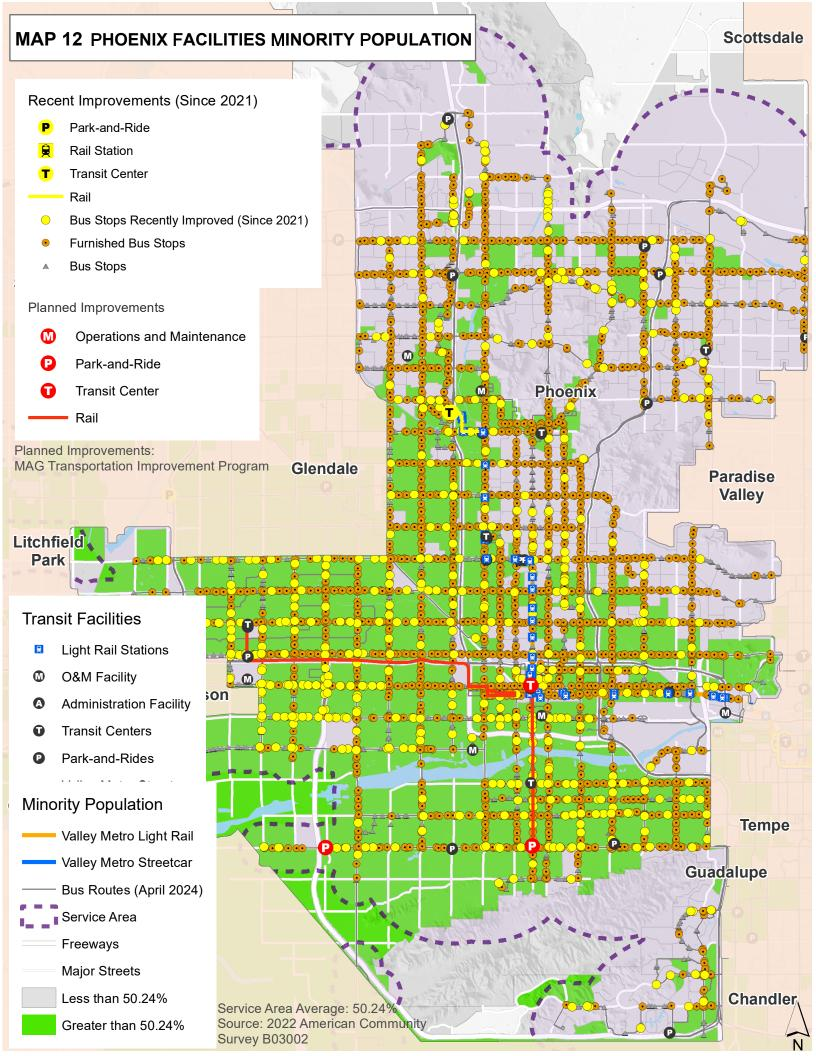


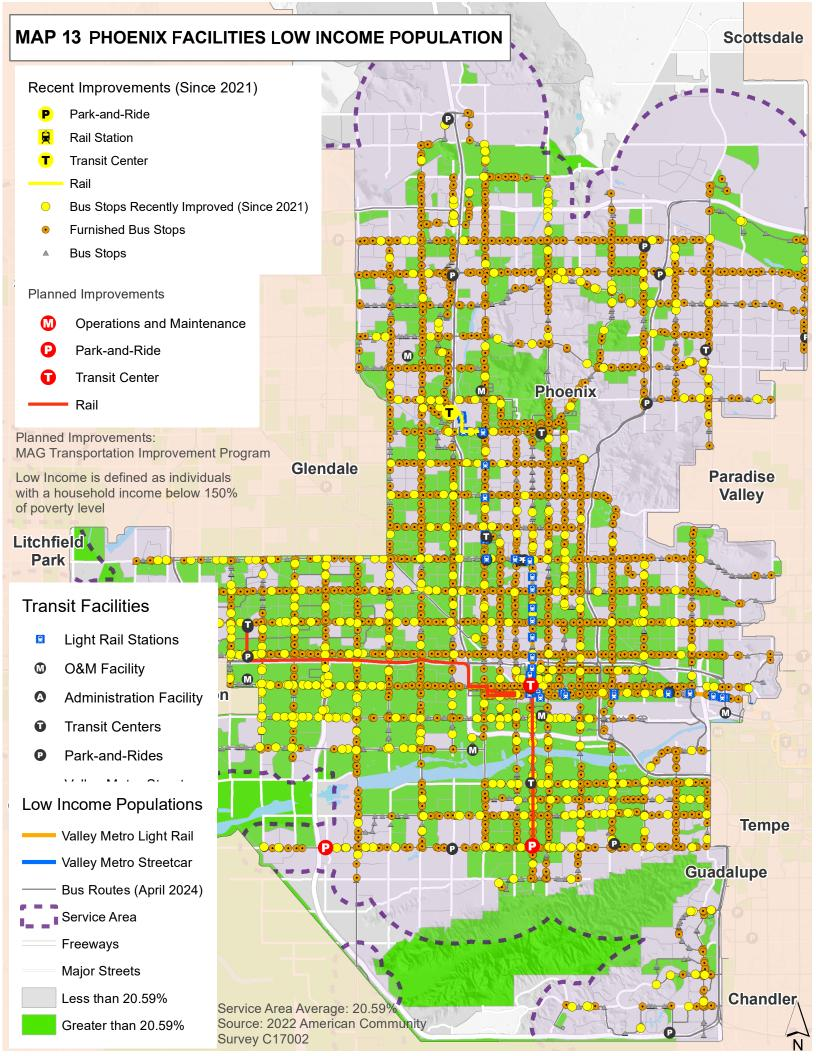




Planned Improvements: MAG Transportation Improvement Program

⊐Miles





| | Minority Above Average | Total | | Hispanic or | | American | | Native | | |
|--------------|---------------------------|------------|-------|-------------|-------|----------|-------|----------|-------|----------|
| GEO ID | %? | Population | White | Latino | Black | Indian | Asian | Hawaiian | Other | TwoRaces |
| 040130101021 | No | 1226 | 1222 | 369 | 4 | 0 | 0 | 0 | 0 | 0 |
| 040130101022 | No | 1916 | 1714 | 93 | 33 | 0 | 0 | 0 | 13 | 156 |
| 040130101023 | No | 2703 | 2594 | 40 | 0 | 0 | 45 | 0 | 0 | 64 |
| 040130101031 | No | 1476 | 1455 | 8 | 0 | 0 | 0 | 0 | 0 | 21 |
| 040130101032 | No | 1973 | 1950 | 111 | 10 | 0 | 0 | 0 | 0 | 13 |
| 040130101041 | No | 520 | 474 | 0 | 0 | 0 | 27 | 0 | 0 | 19 |
| 040130101042 | No | 1185 | 1131 | 33 | 0 | 0 | 0 | 0 | 0 | 54 |
| 040130101043 | No | 1237 | 1237 | 0 | 0 | 0 | 0 | 0 | 0 | 0 |
| 040130304011 | No | 1470 | 1391 | 44 | 24 | 0 | 24 | 0 | 3 | 28 |
| 040130304012 | No | 1783 | 1783 | 32 | 0 | 0 | 0 | 0 | 0 | 0 |
| 040130304013 | No | 1683 | 1451 | 14 | 0 | 0 | 69 | 0 | 0 | 163 |
| 040130304021 | No | 746 | 727 | 8 | 0 | 0 | 0 | 0 | 0 | 19 |
| 040130304022 | No | 1654 | 1553 | 104 | 0 | 21 | 58 | 0 | 0 | 22 |
| 040130304023 | No | 1768 | 1638 | 52 | 0 | 0 | 0 | 0 | 31 | 99 |
| 040130405021 | No | 488 | 469 | 0 | 8 | 11 | 0 | 0 | 0 | 0 |
| 040130405022 | No | 333 | 333 | 27 | 0 | 0 | 0 | 0 | 0 | 0 |
| 040130405023 | No | 1396 | 1391 | 272 | 0 | 0 | 0 | 0 | 0 | 5 |
| 040130405024 | No | 888 | 888 | 56 | 0 | 0 | 0 | 0 | 0 | 0 |
| 040130405025 | No | 1416 | 1359 | 7 | 16 | 8 | 0 | 0 | 7 | 26 |
| 040130405061 | No | 1889 | 1801 | 21 | 0 | 0 | 2 | 0 | 71 | 15 |
| 040130405062 | No | 1241 | 1241 | 0 | 0 | 0 | 0 | 0 | 0 | 0 |
| 040130405063 | No | 1139 | 1123 | 16 | 0 | 0 | 0 | 0 | 16 | 0 |
| 040130405064 | No | 1339 | 1265 | 36 | 0 | 0 | 38 | 0 | 0 | 36 |
| 040130405071 | No | 1944 | 1885 | 6 | 27 | 0 | 26 | 0 | 0 | 6 |
| 040130405072 | No | 1204 | 1111 | 32 | 29 | 0 | 29 | 0 | 0 | 35 |
| 040130405073 | No | 970 | 844 | 29 | 30 | 9 | 16 | 0 | 29 | 42 |
| 040130405074 | No | 1660 | 1604 | 17 | 14 | 12 | 0 | 0 | 17 | 13 |
| 040130405075 | No | 805 | 728 | 0 | 0 | 0 | 34 | 0 | 0 | 43 |
| 040130405121 | No | 1524 | 1444 | 12 | 7 | 0 | 28 | 0 | 0 | 45 |
| 040130405131 | No | 1460 | 1418 | 24 | 11 | 0 | 9 | 0 | 0 | 22 |
| 040130405132 | No | 1355 | 1348 | 17 | 7 | 0 | 0 | 0 | 0 | 0 |
| 040130405141 | No | 1855 | 1825 | 10 | 0 | 0 | 20 | 0 | 10 | 0 |
| 040130405142 | No | 1073 | 1020 | 22 | 16 | 7 | 19 | 0 | 0 | 11 |
| 040130405151 | No | 2444 | 2251 | 433 | 0 | 111 | 0 | 0 | 17 | 65 |
| 040130405152 | No | 2279 | 1866 | 153 | 40 | 24 | 25 | 0 | 0 | 324 |
| 040130405161 | No | 1562 | 1492 | 46 | 43 | 0 | 0 | 0 | 0 | 27 |
| 040130405162 | No | 1119 | 1091 | 0 | 0 | 0 | 28 | 0 | 0 | 0 |
| 040130405163 | No | 4326 | 3621 | 1420 | 6 | 0 | 44 | 13 | 305 | 337 |
| 040130405164 | No | 1259 | 1158 | 61 | 0 | 17 | 0 | 0 | 59 | 25 |
| 040130405165 | No | 238 | 238 | 0 | 0 | 0 | 0 | 0 | 0 | 0 |
| 040130405221 | No | 1629 | 1573 | 32 | 0 | 0 | 21 | 0 | 0 | 35 |
| 040130405222 | No | 1611 | 1592 | 35 | 0 | 0 | 0 | 0 | 0 | 19 |
| 040130405223 | No | 876 | 854 | 17 | 15 | 0 | 0 | 0 | 0 | 7 |
| 040130405231 | No | 1466 | 1346 | 18 | 21 | 0 | 22 | 0 | 76 | 1 |
| 040130405232 | No | 1599 | 1529 | 34 | 19 | 0 | 14 | 0 | 0 | 37 |
| 040130405241 | No | 1657 | 1498 | 103 | 38 | 0 | 22 | 0 | 0 | 99 |
| 040130405251 | No | 1477 | 1442 | 31 | 0 | 0 | 17 | 0 | 0 | 18 |
| 040130405252 | No | 1488 | 1445 | 66 | 9 | 0 | 24 | 0 | 10 | 0 |
| 040130405261 | No | 1129 | 1106 | 25 | 9 | 0 | 8 | 0 | 0 | 6 |
| 040130405262 | No | 1234 | 1174 | 26 | 8 | 0 | 13 | 0 | 17 | 22 |
| 040130405271 | No | 411 | 409 | 0 | 0 | 0 | 2 | 0 | 0 | 0 |
| 040130405272 | No | 1381 | 1278 | 19 | 0 | 0 | 9 | 0 | 50 | 44 |
| 040130405273 | No | 2706 | 2099 | 496 | 17 | 24 | 208 | 9 | 94 | 255 |
| 040130405281 | No | 988 | 910 | 0 | 46 | 0 | 0 | 0 | 0 | 32 |
| 040130405282 | No | 722 | 722 | 0 | 0 | 0 | 0 | 0 | 0 | 0 |
| 040130405283 | No | 734 | 734 | 0 | 0 | 0 | 0 | 0 | 0 | 0 |
| 040130405284 | No | 650 | 509 | 101 | 40 | 0 | 0 | 0 | 0 | 101 |
| 040130405285 | No | 1511 | 1339 | 69 | 33 | 0 | 68 | 0 | 17 | 54 |
| 040130405286 | No | 1365 | 1327 | 34 | 0 | 0 | 36 | 0 | 0 | 2 |
| 040130405291 | No | 1094 | 1048 | 0 | 0 | 14 | 11 | 0 | 0 | 21 |
| 040130405292 | No | 1258 | 1215 | | 19 | 16 | 0 | 8 | 0 | 0 |
| 040130405293 | No | 950 | 907 | 16 | 18 | 0 | 15 | 0 | 0 | - |

| | Minority | | | | | | | | | |
|------------------------------|---------------|------------|-------|-------------|-------|----------|-------|----------|------------|----------|
| | Above Average | Total | | Hispanic or | | American | | Native | | |
| GEO ID | %? | Population | White | Latino | Black | Indian | Asian | Hawaiian | Other | TwoRaces |
| 040130405301 | Yes | 1494 | 924 | 524 | 33 | 138 | 52 | 0 | 167 | 180 |
| 040130405302 | No | 2165 | 1788 | 245 | 134 | 0 | 86 | 0 | 32 | 125 |
| 040130405311 | No | 1316 | 898 | 80 | 178 | 0 | 21 | 0 | 0 | 219 |
| 040130405312 | No | 883 | 829 | 42 | 0 | 0 | 3 | 0 | 0 | 51 |
| 040130405313 | No | 528 | 471 | 32 | 25 | 0 | 0 | 0 | 32 | 0 |
| 040130405314 | No | 986 | 964 | 53 | 22 | 0 | 0 | 0 | 0 | 0 |
| 040130405321 | No | 1619 | 1255 | 364 | 0 | 0 | 0 | 0 | 121 | 243 |
| 040130405322 | No | 1363 | 1122 | 129 | 13 | 0 | 37 | 0 | 0 | 191 |
| 040130405323 | No | 4144 | 3472 | 337 | 360 | 0 | 68 | 0 | 32 | 212 |
| 040130405331 | No | 2610 | 2047 | 542 | 139 | 0 | 137 | 0 | 68 | 219 |
| 040130405341 | No | 1327 | 1296 | 0 | 16 | 0 | 0 | 0 | 0 | 15 |
| 040130405342 | No | 2098 | 1971 | 35 | 13 | 0 | 32 | 0 | 0 | 82 |
| 040130405351 | No | 1988 | 1776 | 261 | 37 | 17 | 50 | 0 | 0 | 108 |
| 040130405352 | No | 1339 | 1199 | 216 | 33 | 0 | 0 | 0 | 0 | 107 |
| 040130405353 | No | 2376 | 2184 | 273 | 0 | 8 | 51 | 0 | 0 | 133 |
| 040130405354 | No | 39 | 39 | 0 | 0 | 0 | 0 | 0 | 0 | 0 |
| 040130405361 | No | 3244 | 2750 | 259 | 52 | 0 | 265 | 0 | 14 | 163 |
| 040130405362 | No | 2921 | 2475 | 338 | 225 | 16 | 89 | 0 | 59 | 57 |
| 040130405371 | No | 2668 | 2074 | 128 | 312 | 0 | 108 | 0 | 7 | 167 |
| 040130405381 | Yes | 1318 | 929 | 497 | 0 | 0 | 0 | 0 | 23 | 366 |
| 040130405382 | No | 2135 | 1385 | 158 | 85 | 0 | 61 | 0 | 352 | 252 |
| 040130405383 | No | 1029 | 896 | 69 | 0 | 0 | 78 | 0 | 27 | 28 |
| 040130405391 | No | 428 | 195 | 7 | 93 | 0 | 0 | 0 | 140 | 0 |
| 040130405392 | No | 2211 | 1708 | 141 | 169 | 0 | 201 | 0 | 0 | 133 |
| 040130405393 | No | 638 | 551 | 18 | 25 | 0 | 0 | 0 | 0 | 62 |
| 040130405394 | No | 2017 | 1858 | 320 | 0 | 0 | 20 | 0 | 75 | 64 |
| 040130405395 | No | 172 | 146 | 26 | 0 | 0 | 0 | 0 | 0 | 26 |
| 040130405396 | No | 1271 | 1216 | 26 | 0 | 10 | 3 | 0 | 0 | 42 |
| 040130405401 | No | 1999 | 1330 | 435 | 0 | 0 | 0 | 0 | 0 | 669 |
| 040130405402 | No | 2262 | 1635 | 616 | 90 | 0 | 0 | 0 | 357 | 180 |
| 040130405403 | Yes | 1279 | 748 | 965 | 41 | 0 | 0 | 0 | 28 | 462 |
| 040130405411 | No | 1347 | 974 | 342 | 0 | 0 | 0 | 0 | 178 | 195 |
| 040130405412 | No | 954 | 858 | 140 | 0 | 23 | 8 | 0 | 12 | 53 |
| 040130405413 | No | 2549 | 1964 | 629 | 28 | 101 | 27 | 0 | 149 | 280 |
| 040130506031 | No | 539 | 430 | 220 | 1 | 6 | 0 | 0 | 81 | 21 |
| 040130506032 | No | 2846 | 2272 | 1060 | 20 | 31 | 4 | 4 | 104 | 411 |
| 040130506033 | Yes | 853 | 551 | 334 | 0 | 0 | 0 | 0 | 68 | 234 |
| 040130506034 | No | 1680 | 1352 | 662 | 13 | 0 | 0 | 0 | 266 | 49 |
| 040130506041 | No | 2369 | 1958 | 844 | 0 | 10 | 15 | 0 | 141 | 245 |
| 040130506042 | No | 1088 | 860 | 305 | 4 | 11 | 18 | 0 | 110 | |
| 040130506091 | No | 1624 | 1521 | 64 | 78 | 0 | 0 | 0 | 0 | |
| 040130506092 | Yes | 2020 | 1318 | 1355 | 25 | 0 | 107 | 0 | 321 | 249 |
| 040130506093 | No | 19 | 19 | 0 | 0 | 0 | 0 | 0 | 0 | |
| 040130506094 | Yes | 2003 | 1213 | 1053 | 0 | 0 | 0 | 4 | 418 | |
| 040130506111 | Yes | 1236 | 480 | 801 | 0 | 0 | 0 | 0 | 62 | 694 |
| 040130506112 | Yes | 1748 | 1337 | 810 | 0 | 0 | 0 | 18 | 248 | 145 |
| 040130506113 | Yes | 2019 | 996 | 1066 | 85 | 40 | 16 | 9 | 533 | 340 |
| 040130506114 | Yes | 2241 | 1589 | 1054 | 185 | 27 | 0 | 102 | 243 | 95 |
| 040130506115 | Yes | 244 | 244 | 211 | 0 | 0 | 0 | 0 | 0 | 0 |
| 040130506121 | Yes | 2809 | 1803 | 1095 | 288 | 190 | 0 | 0 | 391 | 137 |
| 040130506122 | Yes | 3730 | 1875 | 2233 | 259 | 0 | 48 | 0 | 703 | 845 |
| 040130506123 | Yes | 4298 | 3246 | 3081 | 0 | 49 | 0 | 0 | 602 | 401 |
| 040130506131 | Yes | 867 | 646 | 542 | 0 | 0 | 0 | 0 | 129 | 92 |
| 040130506132 | No | 1292 | 1061 | 184 | 0 | 0 | 3 | 0 | 124 | 104 |
| 040130506133 | Yes | 3479 | 2435 | 2356 | 390 | 12 | 0 | 0 | 348 | 294 |
| 040130506141 | Yes | 1145 | 618 | 784 | 60 | 0 | 0 | 0 | 327 | 140 |
| 040130506142 | Yes | 778 | 324 | 454 | 0 | 0 | 0 | 0 | 364 | 90 |
| 040130506143 | Yes | 2131 | 1176 | 1178 | 177 | 0 | 33 | 0 | 627 | 118 |
| | Yes | 2503 | 1599 | 1671 | 129 | 0 | 15 | 0 | 235 | 525 |
| 040130506151 | 105 | | | | | | | | | |
| 040130506151 040130506152 | Yes | 2627 | 1877 | 1131 | 104 | 30 | 0 | 0 | 186 | 430 |
| | | | | 1131 | | | | 0 0 | 186 135 | |

| 040130506171 040130506172 040130506173 040130506173 040130506173 040130506173 040130506173 040130506174 040130506181 040130506191 040130506192 040130506193 040130506193 040130506194 040130506201 040130506212 040130506213 040130506214 040130506215 040130507011 040130507012 040130507013 040130507013 040130507013 040130507013 | %? Yes Yes Yes Yes No Yes Yes | Population 2758 1507 393 882 3589 4720 1967 2938 1893 1893 1442 2119 1086 4825 3790 1213 2817 1690 3453 | White 1471 848 327 491 1343 3884 1009 1688 1688 993 1396 966 3019 0 0 0 0 0 0 0 2055 732 1253 | Latino 1373 554 207 368 2193 980 1262 1316 92 683 492 683 492 340 2112 0 0 164 | Black 396 276 10 4 18 52 2 2 2 2 9 18 0 45 0 56 0 56 0 0 0 446 | Indian 33 37 0 0 18 18 18 0 0 0 0 0 0 0 0 0 0 0 0 0 | Asian 384 122 0 0 111 176 0 33 59 0 48 0 80 0 0 0 0 0 0 0 0 0 0 0 0 0 | Hawaiian | 288 100 45 228 0 241 245 654 0 432 20 0 432 20 0 1101 0 0 | TwoRaces 186 186 124 111 159 2099 349 711 534 128 17 610 120 569 0 0 0 0 0 0 0 0 0 0 0 0 0 0 0 0 0 0 0 |
|-------------------------------------------------------------------------------------------------------------------------------------------------------------------------------------------------------------------------------------------------------------------------------------------------------------------------------------------------------------------------------------------------------------------------------------------------------------------------------------------------------------------------------------------------------------------------------------------------------------------------------|-------------------------------------------------------------------------------------------------------------------------------------------------------------------------------------------------------------------------------------------------------------------------------------------------------------------------------------------------------------------------------------------------------------------------------------------------------------------------------------------------------------------------------------------------------------------------------------------------------------------------------------------------------|---------------------------------------------------------------------------------------------------------------------------------------------------------------------------------------------------------------------------|--------------------------------------------------------------------------------------------------------------------------------------------------------------------|-------------------------------------------------------------------------------------------------------------------------------------------------------|----------------------------------------------------------------------------------------------------------------------------------|-----------------------------------------------------------------------------------------------|-----------------------------------------------------------------------------------------------------------------------------------------------------|---------------------------------------------------------------------------------------------|--------------------------------------------------------------------------------------------------------------|--------------------------------------------------------------------------------------------------------|
| 040130506173 040130506174 040130506181 040130506181 040130506191 040130506191 040130506193 040130506193 040130506193 040130506193 040130506194 040130506201 040130506202 040130506202 040130506211 040130506213 040130506212 040130506213 040130506213 040130506214 040130506214 040130506215 040130507011 040130507012 040130507012 040130507012 040130507013 040130507013 | Yes Yes No Yes No Yes No Yes No Yes No Yes No Yes | 393 882 3589 4720 1967 2938 1893 1442 2119 1086 4825 0 3790 1213 2817 1690 3453 | 327 491 1343 3884 1009 1688 1688 993 1396 3019 0 0 2055 732 1253 | 207 368 2193 980 1262 1316 92 683 492 340 2112 0 0 0 1643 660 | 10 4 18 52 2 9 18 0 45 0 56 0 0 0 0 0 446 | 0 0 18 18 0 0 0 0 0 0 0 0 0 0 0 0 0 0 0 | 0 0 111 176 0 33 59 0 48 0 48 0 80 80 | 0 0 0 0 0 0 0 0 0 0 0 0 0 0 0 0 0 0 0 | 45 228 0 241 654 0 432 20 0 1101 0 | 11 159 2099 349 711 534 128 128 17 610 120 569 0 0 |
| 040130506174 040130506181 040130506181 040130506191 040130506191 040130506193 040130506193 040130506193 040130506194 040130506201 040130506202 040130506202 040130506203 040130506211 040130506213 040130506213 040130506214 040130506213 040130506215 040130506214 040130507011 040130507011 040130507012 040130507012 040130507013 040130507013 040130507013 040130507013 | Yes No Yes No Yes No Yes No No Yes No No Yes Yes Yes Yes Yes Yes Yes Yes Yes | 882 3589 4720 1967 2938 1893 1442 2119 1086 4825 0 3790 1213 2817 1690 3453 | 491 1343 3884 1009 1688 1688 993 1396 966 3019 0 0 2055 732 1253 | 368 2193 980 1262 1316 92 683 492 340 2112 0 1643 660 | 4 18 52 2 29 18 0 45 0 0 56 0 0 0 0 0 | 0 18 18 0 0 0 0 0 0 0 0 0 0 0 0 0 0 0 0 | 0 111 176 0 33 59 0 48 0 48 0 80 80 | 0 0 0 0 0 0 0 0 0 0 0 0 0 0 0 0 0 0 0 | 228 0 241 654 0 432 20 0 1101 | 159 2099 349 711 534 128 17 610 120 569 0 0 |
| 040130506181 040130506182 040130506191 040130506191 040130506193 040130506193 040130506194 040130506201 040130506202 040130506202 040130506203 040130506211 040130506213 040130506213 040130506214 040130506214 040130506215 040130506215 040130507011 040130507011 040130507012 040130507012 040130507013 040130507013 | Yes No Yes No Yes No No Yes No Yes Yes Yes Yes Yes Yes Yes Yes Yes | 3589 4720 1967 2938 1893 1442 2119 1086 4825 0 3790 1213 2817 1690 3453 | 1343 3884 1009 1688 1688 993 1396 966 3019 0 0 2055 732 1253 | 2193 980 1262 1316 92 683 492 340 2112 0 0 0 1643 660 | 18 52 2 9 18 0 45 0 56 0 0 0 446 | 18 18 0 0 0 0 0 0 0 0 0 0 0 0 0 0 0 0 0 | 111 176 0 33 59 0 48 0 80 80 | 0 0 0 0 0 0 0 0 0 0 0 0 0 0 | 0 241 245 654 0 432 20 0 1101 | 2099 349 711 534 128 17 610 120 569 0 0 |
| 040130506182 040130506191 040130506193 040130506193 040130506201 040130506202 040130506203 040130506203 040130506211 040130506212 040130506213 040130506214 040130506215 040130506215 040130507011 040130507012 040130507013 040130507013 | No Yes No Yes No No Yes No Yes | 4720 1967 2938 1893 1442 2119 1086 4825 0 0 3790 1213 2817 1690 3453 | 3884 1009 1688 993 1396 966 3019 0 0 2055 732 1253 | 980 1262 1316 92 683 492 340 2112 0 0 1643 660 | 52 29 18 0 45 0 56 0 0 0 446 | 18 0 0 0 0 0 0 0 0 0 0 0 0 0 | 176 0 33 59 0 48 0 80 80 0 | 0 0 0 0 0 0 0 0 0 0 0 0 0 | 241 245 654 0 432 20 0 1101 0 | 349 711 534 128 17 610 120 569 0 0 |
| 040130506191 040130506192 040130506193 040130506194 040130506201 040130506202 040130506203 040130506203 040130506211 040130506212 040130506213 040130506214 040130506215 040130506215 040130507011 040130507012 040130507013 040130507013 | Yes No Yes No No Yes No No Yes Yes Yes Yes Yes Yes Yes Yes Yes | 1967 2938 1893 1442 2119 1086 4825 0 3790 1213 2817 1690 3453 | 1009 1688 993 1396 966 3019 0 0 2055 732 1253 | 1262 1316 92 683 492 340 2112 0 1643 660 | 2 29 18 0 45 0 56 0 0 0 0 446 | 0 0 0 0 0 0 0 0 0 0 0 0 | 0 33 59 0 48 0 80 0 | 0 0 0 0 0 0 0 0 0 0 0 | 245 654 0 432 20 0 1101 0 | 711 534 128 17 610 120 569 0 0 |
| 040130506192 040130506193 040130506194 040130506201 040130506202 040130506203 040130506203 040130506211 040130506212 040130506213 040130506214 040130506215 040130506215 040130507011 040130507012 040130507013 040130507013 | Yes No Yes No No Yes No Yes Yes Yes Yes Yes Yes Yes Yes Yes Yes | 2938 1893 1442 2119 1086 4825 0 0 3790 1213 2817 1690 3453 | 1688 1688 993 1396 966 3019 0 0 2055 732 1253 | 1316 92 683 492 340 2112 0 1643 660 | 29 18 0 45 0 56 0 0 0 446 | 0 0 0 0 0 0 0 0 0 | 33 59 0 48 0 80 0 | 0 0 0 0 0 0 0 0 | 654 0 432 20 0 1101 0 | 534 128 17 610 120 569 0 0 |
| 040130506193 040130506201 040130506202 040130506203 040130506203 040130506211 040130506212 040130506213 040130506214 040130506215 040130506215 040130507011 040130507012 040130507013 040130507013 | No Yes No Yes No No Yes | 1893 1442 2119 1086 4825 0 3790 1213 2817 1690 3453 | 1688 993 1396 966 3019 0 2055 732 1253 | 92 683 492 340 2112 0 0 1643 660 | 18 0 45 0 56 0 0 0 | 0 0 0 0 0 0 0 | 59 0 48 0 80 0 | 0 0 0 0 0 0 | 0 432 20 0 1101 0 | 128 17 610 120 569 0 0 |
| 040130506194 040130506201 040130506202 040130506203 040130506211 040130506212 040130506213 040130506214 040130506215 040130506214 040130506215 040130507011 040130507012 040130507013 040130507013 | Yes No Yes No Yes | 1442 2119 1086 4825 0 3790 1213 2817 1690 3453 | 993 1396 966 3019 0 2055 732 1253 | 683 492 340 2112 0 0 1643 660 | 0 45 0 56 0 0 446 | 0 0 0 0 0 | 0 48 0 80 0 | 0 0 0 0 | 432 20 0 1101 0 | 17 610 120 569 0 0 |
| 040130506201 040130506202 040130506203 040130506211 040130506212 040130506213 040130506214 040130506215 040130506215 040130507011 040130507012 040130507013 040130507013 | No No No No Yes Yes Yes Yes Yes Yes Yes Yes Yes | 2119 1086 4825 0 3790 1213 2817 1690 3453 | 1396 966 3019 0 2055 732 1253 | 492 340 2112 0 0 1643 660 | 45 0 56 0 0 446 | 0 0 0 0 | 48 0 80 0 | 0 0 0 0 | 20 0 1101 0 | 610 120 569 0 0 |
| 040130506202 040130506203 040130506211 040130506212 040130506213 040130506214 040130506215 040130506215 040130507011 040130507012 040130507013 040130507013 | No Yes No Yes Yes Yes Yes Yes Yes Yes Yes | 1086 4825 0 3790 1213 2817 1690 3453 | 966 3019 0 2055 732 1253 | 340 2112 0 1643 660 | 0 56 0 0 446 | 0 0 0 0 | 0 80 0 | 0 0 0 | 0 1101 0 | 120 569 0 0 |
| 040130506203 040130506211 040130506212 040130506213 040130506214 040130506215 040130506215 040130507011 040130507012 040130507013 040130507013 | Yes No No Yes Yes Yes Yes Yes Yes Yes Yes | 4825 0 3790 1213 2817 1690 3453 | 3019 0 2055 732 1253 | 2112 0 0 1643 660 | 56 0 0 446 | 0 0 | <mark>80</mark> 0 | 0 0 | 1101 0 | 569 0 0 |
| 040130506211 040130506212 040130506213 040130506214 040130506215 040130507011 040130507012 040130507013 040130507021 | No No Yes Yes Yes Yes Yes Yes Yes Yes | 0 3790 1213 2817 1690 3453 | 0 0 2055 732 1253 | 0 0 1643 660 | 0 0 446 | 0 0 | 0 | 0 | 0 | 0 0 |
| 040130506212 040130506213 040130506214 040130506215 040130507011 040130507012 040130507013 040130507021 | No Yes Yes Yes Yes Yes Yes Yes | 0 3790 1213 2817 1690 3453 | 0 2055 732 1253 | 0 1643 660 | 0 446 | 0 | - | - | - | 0 |
| 040130506213 040130506214 040130506215 040130507011 040130507012 040130507013 040130507021 | Yes Yes Yes Yes Yes Yes Yes | 3790 1213 2817 1690 3453 | 2055 732 1253 | 1643 660 | 446 | - | 0 | 0 | 0 | - |
| 040130506214 040130506215 040130507011 040130507012 040130507013 040130507021 | Yes Yes Yes Yes Yes Yes | 1213 2817 1690 3453 | 732 1253 | 660 | | | | | | |
| 040130506215 040130507011 040130507012 040130507013 040130507021 | Yes Yes Yes Yes Yes | 2817 1690 3453 | 1253 | | | 0 | 0 | 0 | 154 | 1135 |
| 040130507011 040130507012 040130507013 040130507021 | Yes Yes Yes Yes | 1690 3453 | | | 9 | 31 | 0 | 0 | 186 | 255 |
| 040130507012 040130507013 040130507021 | Yes Yes Yes | 3453 | | 1002 | 514 | 194 | 16 | 0 | 354 | 486 |
| 040130507013 040130507021 | Yes Yes | | 1258 | 962 | 0 | 0 | 0 | 0 | 310 | 122 |
| 040130507021 | Yes | | 2199 | 1082 | 324 | 76 | 118 | 0 | 205 | 531 |
| | | 2476 | 1351 | 1368 | 137 | 0 | 26 | 0 | 543 | 419 |
| 040130507022 | Yes | 1119 | 780 | 556 | 26 | 0 | 0 | 0 | 217 | 96 |
| | | 1908 | 1258 | 1269 | 76 | 132 | 30 | 0 | 355 | 57 |
| 040130507023 | Yes | 2767 | 1651 | 1291 | 82 | 47 | 0 | 0 | 574 | 413 |
| 040130507024 | Yes | 650 | 307 | 568 | 46 | 80 | 0 | 0 | 217 | 0 |
| 040130608011 | Yes | 824 | 221 | 642 | 25 | 32 | 10 | 0 | 102 | 434 |
| 040130608012 | Yes | 1705 | 764 | 1305 | 86 | 8 | 0 | 0 | 103 | 744 |
| 040130608013 | Yes | 859 | 634 | 761 | 1 | 0 | 12 | 0 | 151 | 61 |
| 040130608014 | No | 1233 | 1098 | 58 | 65 | 0 | 0 | 0 | 0 | 70 |
| 040130608015 | Yes | 1301 | 562 | 1248 | 0 | 7 | 0 | 0 | 349 | 383 |
| 040130608021 | No | 1030 | 827 | 233 | 127 | 0 | 0 | 0 | 23 | 53 |
| 040130608022 | Yes | 2032 | 1024 | 994 | 96 | 5 | 10 | 81 | 155 | 661 |
| 040130609011 | Yes | 662 | 300 | 339 | 0 | 34 | 24 | 0 | 95 | 209 |
| 040130609012 | Yes | 2184 | 750 | 823 | 308 | 0 | 99 | 168 | 410 | 449 |
| 040130609013 | Yes | 1964 | 1128 | 950 | 328 | 0 | 1 | 0 | 91 | 416 |
| 040130609021 | Yes | 763 | 475 | 285 | 209 | 6 | 0 | 0 | 12 | 61 |
| 040130609022 | Yes | 1490 | 420 | 1329 | 112 | 0 | 0 | 0 | 363 | 595 |
| 040130609023 | Yes | 1552 | 404 | 1450 | 0 | 0 | 0 | 0 | 388 | 760 |
| 040130609031 | Yes | 774 | 450 | 363 | 0 | 248 | 0 | 0 | 36 | 40 |
| 040130609032 | Yes | 788 | 133 | 768 | 6 | 0 | 0 | 0 | 351 | 298 |
| 040130609033 | Yes | 2527 | 710 | 1251 | 229 | 49 | 0 | 0 | 662 | 877 |
| 040130609034 | No | 1490 | 1134 | 443 | 91 | 0 | 34 | 0 | 37 | 194 |
| 040130609041 | Yes | 1034 | 431 | 944 | 0 | 0 | 0 | 0 | 361 | 242 |
| 040130609042 | Yes | 1975 | 1273 | 821 | 135 | 62 | 0 | 0 | 230 | 275 |
| 040130609043 | Yes | 1026 | 585 | 659 | 43 | 32 | 27 | 7 | 124 | 208 |
| 040130610101 | No | 1759 | 1287 | 625 | 26 | 0 | 61 | 0 | 121 | 264 |
| 040130610102 | No | 1671 | 1467 | 169 | 61 | 0 | 68 | 25 | 10 | 40 |
| 040130610103 | No | 2750 | 2094 | 577 | 15 | 11 | 137 | 0 | 81 | 412 |
| 040130610111 | Yes | 3462 | 1936 | 1936 | 58 | 64 | 184 | 0 | 350 | 870 |
| 040130610112 | Yes | 1461 | 532 | 596 | 107 | 243 | 197 | 0 | 71 | 311 |
| 040130610113 | Yes | 3174 | 1742 | 1303 | 277 | 0 | 60 | 0 | 168 | 927 |
| 040130610131 | No | 2450 | 1510 | 419 | 480 | 0 | 193 | 0 | 73 | 194 |
| 040130610132 | No | 4523 | 3061 | 1202 | 51 | 183 | 203 | 0 | 256 | 769 |
| 040130610141 | Yes | 2579 | 1689 | 915 | 28 | 99 | 89 | 0 | 143 | 531 |
| 040130610142 | Yes | 2688 | 900 | 1446 | 418 | 0 | 0 | 20 | 486 | 864 |
| 040130610143 | Yes | 998 | 614 | 376 | 0 | 0 | 31 | 0 | 244 | 109 |
| 040130610151 | No | 2281 | 1756 | 723 | 208 | 0 | 0 | 0 | 119 | 198 |
| 040130610152 | Yes | 497 | 262 | 115 | 133 | 0 | 13 | 0 | 71 | 18 |
| 040130610153 | Yes | 2647 | 1635 | 1623 | 72 | 104 | 43 | 11 | 390 | 392 |
| 040130610171 | Yes | 4665 | 2978 | 1557 | 494 | 235 | 61 | 0 | 464 | 433 |
| 040130610181 040130610182 | No No | 2344 1647 | 2208 1457 | 37 30 | 92 104 | 0 | 0 56 | 0 | 28 0 | 16 30 |

| GEO ID | Minority Above Average %? | Total Population | White | Hispanic or Latino | Black | American Indian | Asian | Native Hawaiian | Other | TwoRaces |
|------------------------------|---------------------------------|---------------------|--------------|-----------------------|------------|--------------------|-----------|--------------------|------------------|------------|
| 040130610183 | No | 1521 | 1360 | 118 | 28 | 0 | 0 | 0 | 0 | 133 |
| 040130610201 | No | 905 | 711 | 209 | 29 | 35 | 100 | 0 | 0 | 30 |
| 040130610202 | Yes | 1165 | 640 | 260 | 204 | 20 | 0 | 0 | 142 | 159 |
| 040130610203 | Yes | 1506 | 900 | 695 | 36 | 8 | 22 | 0 | 43 | 497 |
| 040130610211 | Yes | 1843 | 981 | 703 | 175 | 5 | 96 | 9 | 253 | 324 |
| 040130610241 | Yes | 2237 | 1466 | 924 | 31 | 11 | 2 | 64 | 325 | 338 |
| 040130610261 | No | 2608 | 2056 | 602 | 125 | 0 | 66 | 0 | 147 | 214 |
| 040130610262 | No | 1246 | 1037 | 433 | 20 | 0 | 5 | 0 | 20 | 164 |
| 040130610263 | No | 2395 | 1948 | 533 | 127 | 0 | 88 | 0 | 9 | 223 |
| 040130610271 | No | 879 | 815 | 337 | 0 | 0 | 0 | 55 | 0 | 9 |
| 040130610272 | No | 2363 | 2291 | 136 | 63 | 0 | 0 | 0 | 9 | 0 |
| 040130610273 | No | 1687 | 1250 | 314 | 276 | 0 | 54 0 | 0 | 107 | 0 |
| 040130610274 040130610281 | No No | 1371 2866 | 1128 2610 | 145 352 | 201 55 | 0 | 44 | 0 | 42 56 | 101 |
| 040130610291 | No | 1763 | 1222 | 538 | 156 | 0 | 0 | 0 | 305 | 80 |
| 040130610291 | No | 570 | 493 | 47 | 130 | 0 | 0 | 16 | 9 | 42 |
| 040130610293 | No | 1650 | 1386 | 207 | 121 | 7 | 0 | 44 | 18 | 74 |
| 040130610294 | No | 1127 | 738 | 135 | 166 | 14 | 9 | 0 | 19 | 181 |
| 040130610311 | No | 40 | 40 | 0 | 0 | 0 | 0 | 0 | 0 | 0 |
| 040130610312 | No | 1663 | 1070 | 381 | 114 | 0 | 158 | 0 | 72 | 249 |
| 040130610313 | No | 2083 | 1901 | 986 | 0 | 0 | 150 | 0 | 0 | 32 |
| 040130610314 | No | 470 | 456 | 126 | 0 | 0 | 0 | 0 | 0 | 14 |
| 040130610315 | No | 2003 | 1575 | 434 | 197 | 0 | 0 | 0 | 50 | 181 |
| 040130610316 | No | 0 | 0 | 0 | 0 | 0 | 0 | 0 | 0 | 0 |
| 040130610317 | No | 679 | 592 | 73 | 29 | 11 | 0 | 0 | 0 | 47 |
| 040130610321 | No | 1659 | 1233 | 442 | 123 | 0 | 0 | 0 | 271 | 32 |
| 040130610322 | No | 2420 | 1797 | 543 | 225 | 0 | 47 | 0 | 28 | 323 |
| 040130610323 | No | 1006 | 892 | 151 | 25 | 0 | 9 | 0 | 61 | 19 |
| 040130610324 | No | 886 | 716 | 242 | 21 | 7 | 0 | 0 | 16 | 126 |
| 040130610331 | No | 1585 | 1036 | 180 | 95 | 0 | 57 | 0 | 325 | 72 |
| 040130610332 | No | 1988 | 1418 | 438 | 0 | 0 | 138 | 0 | 187 | 245 |
| 040130610333 | No | 1814 2630 | 1490 2082 | 309 643 | 87 256 | 9 | 188 60 | 0 76 | 12 0 | 28 156 |
| 040130610341 040130610342 | No No | 1919 | 1633 | 150 | 230 | 2 | 202 | 0 | 0 | 66 |
| 040130610342 | No | 3045 | 1055 | 316 | 0 | 41 | 3 | 0 | 18 | 1016 |
| 040130610344 | Yes | 740 | 464 | 262 | 121 | 0 | 79 | 0 | 0 | 76 |
| 040130610351 | No | 2219 | 1310 | 417 | 514 | 0 | 6 | 0 | 92 | 297 |
| 040130610352 | Yes | 1723 | 1081 | 845 | 0 | 0 | 0 | 17 | 9 | 616 |
| 040130610353 | No | 1782 | 1004 | 187 | 482 | 0 | 57 | 0 | 187 | 52 |
| 040130610354 | No | 1307 | 1160 | 459 | 17 | 0 | 43 | 0 | 55 | 32 |
| 040130610361 | No | 2898 | 2129 | 991 | 121 | 0 | 139 | 12 | 56 | 441 |
| 040130610362 | No | 2075 | 1385 | 462 | 208 | 5 | 53 | 8 | 149 | 267 |
| 040130610371 | No | 2385 | 1686 | 606 | 212 | 0 | 19 | 0 | 234 | 234 |
| 040130610372 | No | 2088 | 1743 | 603 | 5 | 0 | 80 | 28 | 100 | |
| 040130610373 | No | 1757 | 1034 | 339 | 107 | 0 | 166 | 0 | 159 | 291 |
| 040130610381 | No | 1627 | 1447 | 314 | 15 | 11 | 36 | 0 | 26 | |
| 040130610382 | No | 998 | 640 | 290 | 26 | 0 | 8 | 0 | 174 | 150 |
| 040130610383 | Yes | 2359 | 977 | 1264 | 1 | 155 | 58 | 0 | 818 | |
| 040130610391 | No | 2019 | 1214 | 367 | 300 | 0 | 84 | 0 | 223 | 198 |
| 040130610392 040130610393 | No | 685 3024 | 568 2282 | 169 600 | 117 170 | 0 | 0 110 | 0 | 0 48 | |
| 040130610393 040130610401 | No Yes | 3024 2148 | 2282 853 | 960 962 | 170 441 | 0 | 011 0 | 0 | 48 412 | 414 442 |
| 040130610401 | Yes | 742 | 445 | 384 | 441 | 0 | 21 | 0 | 207 | 22 |
| 040130610402 | No | 1874 | 1016 | 202 | 199 | 22 | 24 | 0 | 62 | 551 |
| 040130610403 | No | 757 | 525 | 202 | 0 | 0 | 24 | 0 | 139 | |
| 040130610412 | Yes | 1148 | 403 | 725 | 10 | 0 | 28 | 41 | 39 | |
| 040130610413 | Yes | 2021 | 869 | 1140 | 136 | 12 | 77 | 45 | 293 | |
| 040130610414 | No | 786 | 715 | 335 | 0 | 0 | 0 | 0 | 32 | 39 |
| 040130610421 | Yes | 1481 | 627 | 714 | 107 | 9 | 0 | 0 | 252 | |
| 040130610422 | No | 958 | 953 | 12 | 0 | 0 | 0 | 0 | 0 | 5 |
| 040130610431 | Yes | 116 <mark>2</mark> | 784 | 677 | 75 | 0 | 46 | 0 | 79 | 178 |
| 040130610432 | Yes | 915 | 458 | 325 | 0 | 0 | 6 | 0 | 189 | 262 |

| | Minority | Total | | Hispanis or | | Amorican | | Nativo | | |
|------------------------------|---------------------|---------------------|--------------------------|-----------------------|------------------|--------------------|-----------------|--------------------|------------------|-------------------|
| GEO ID | Above Average %? | Total Population | White | Hispanic or Latino | Black | American Indian | Asian | Native Hawaiian | Other | TwoRaces |
| 040130610433 | Yes | 369 | 197 | 192 | 3 | 0 | | liawanan 0 | 89 | 80 |
| 040130610441 | Yes | 3356 | 1804 | 871 | 663 | 0 | 141 | 0 | 133 | 615 |
| 040130610442 | No | 2256 | 1751 | 678 | 0 | 0 | 50 | 0 | 200 | 255 |
| 040130610443 | No | 3301 | 2241 | 838 | 241 | 60 | 138 | 52 | 153 | 416 |
| 040130610444 | Yes | 575 | 386 | 230 | 20 | 0 | 0 | 0 | 0 | 169 |
| 040130610451 | No | 1959 | 1268 | 121 | 50 | 232 | 76 | 0 | 94 | 239 |
| 040130610452 | Yes | 1889 | 1038 | 506 | 445 | 0 | 68 | 0 | 104 | 234 |
| 040130610453 | No | 2033 | 1509 | 270 | 41 | 37 | 116 | 0 | 77 | 253 |
| 040130610454 | Yes | 2328 | 1327 | 966 | 63 | 0 | 80 | 0 | 90 | 768 |
| 040130610461 | Yes | 2657 | 1275 | 983 | 815 | 35 | 100 | 0 | 134 | 298 |
| 040130610462 | Yes | 1758 | 1041 | 1142 | 23 | 0 | 0 | 0 | 563 34 | 131 |
| 040130610463 040130610471 | Yes No | 1773 2485 | <mark>848</mark> 1727 | 462 679 | 247 60 | 24 | 33 61 | 22 0 | 34 175 | 589 438 |
| 040130610471 040130610472 | Yes | 1541 | 813 | 660 | 74 | 24 | 185 | 0 | 175 161 | 438 308 |
| 040130610481 | No | 2629 | 1817 | 693 | 287 | 4 | 93 | 0 | 245 | 183 |
| 040130610482 | No | 1741 | 1483 | 440 | 30 | 0 | 22 | 0 | 83 | 103 |
| 040130610491 | Yes | 2668 | 1102 | 991 | 275 | 63 | 15 | 0 | 88 | 1125 |
| 040130610492 | Yes | 3147 | 2012 | 1564 | 142 | 0 | 13 | 0 | 705 | 275 |
| 040130610501 | Yes | 1594 | 1184 | 736 | 0 | 0 | 40 | 0 | 152 | 218 |
| 040130610502 | Yes | 1191 | 478 | 658 | 7 | 133 | 0 | 0 | 252 | 321 |
| 040130610503 | Yes | 3506 | 2463 | 1438 | 333 | 39 | 122 | 136 | 242 | 171 |
| 040130610511 | Yes | 3398 | 1906 | 2047 | 67 | 0 | 121 | 0 | 91 | 1213 |
| 040130610512 | Yes | 1268 | 349 | 810 | 154 | 0 | 112 | 0 | 265 | 388 |
| 040130610521 | Yes | 3975 | 1864 | 2528 | 30 | 0 | 134 | 0 | 343 | 1604 |
| 040130610522 | Yes | 4046 | 1764 | 1680 | 488 | 0 | 413 | 0 | 291 | 1090 |
| 040130610523 | Yes | 497 | 331 | 186 | 61 | 0 | 0 | 0 | 105 | 0 |
| 040130610531 040130610532 | Yes Yes | 3951 1861 | 1555 1129 | 1740 636 | 798 144 | 397 0 | 99 12 | 0 | 524 298 | 578 275 |
| 040130610532 | No | 1692 | 1123 | 545 | 190 | 44 | 45 | 0 | 106 | 133 |
| 040130610541 | No | 1763 | 1316 | 223 | 56 | 208 | 145 | 0 | 21 | 133 |
| 040130610542 | No | 2327 | 2141 | 33 | 115 | 0 | 13 | 0 | 34 | 24 |
| 040130610543 | Yes | 2675 | 1434 | 783 | 122 | 19 | 273 | 0 | 235 | 592 |
| 040130610551 | Yes | 2918 | 1784 | 844 | 9 | 274 | 203 | 0 | 185 | 463 |
| 040130610552 | No | 3074 | 1967 | 814 | 208 | 0 | 375 | 0 | 291 | 233 |
| 040130610561 | No | 3615 | 2486 | 797 | 185 | 0 | 277 | 0 | 106 | 561 |
| 040130610571 | Yes | 1559 | 935 | 629 | 87 | 0 | 0 | 0 | 87 | 450 |
| 040130610572 | Yes | 438 | 164 | 274 | 0 | 0 | 0 | 0 | 274 | 0 |
| 040130610573 | Yes | 208 | 101 | 142 | 0 | 0 | 0 | 0 | 107 | 0 |
| 040130610574 | No | 1195 | 788 | 325 | 49 | 17 | 9 | 0 | 177 | 155 |
| 040130610581 040130610582 | Yes Yes | 355 3050 | 346 1926 | 274 1084 | 0 296 | 0 107 | 0 116 | 0 | 0 234 | 9 371 |
| 040130610582 | No | 2393 | 2086 | 271 | 115 | 0 | 011 | 0 | 234 | 192 |
| 040130610592 | No | 2887 | 2598 | 730 | 60 | 0 | 0 | 0 | 19 | 210 |
| 040130610601 | No | 3083 | 2264 | 665 | 426 | 0 | 23 | 0 | 138 | 232 |
| 040130610611 | No | 2955 | 2161 | 778 | 169 | 0 | 77 | 0 | 56 | 492 |
| 040130610612 | No | 1993 | 1727 | 301 | 27 | 0 | 133 | 0 | 106 | 0 |
| 040130610621 | No | 2913 | 2005 | 851 | 35 | 0 | 246 | 0 | 357 | 270 |
| 040130610622 | No | 2674 | 2143 | 442 | 72 | 378 | 0 | 0 | 14 | 67 |
| 040130610623 | No | 2165 | 1313 | 505 | 377 | 0 | 45 | 0 | 0 | 430 |
| 040130610631 | Yes | 1421 | 750 | 699 | 78 | 0 | 33 | 61 | 125 | 374 |
| 040130610641 | No | 2688 | 1775 | 751 | 0 | 0 | 274 | 0 | 119 | 520 |
| 040130611001 | Yes | 784 | 404 | 223 | 186 73 | 0 | 44 | 22 | 52 | 76 |
| 040130611002 | No | 682 | 501 818 | 152 170 | 73 94 | 44 | 0 26 | 0 | 9 23 | 55 |
| 040130611003 040130612001 | No Yes | 1107 731 | 818 234 | 619 | 94 0 | 0 | 26 0 | 0 | 23 253 | 146 244 |
| 040130612001 | No | 1994 | 1459 | 721 | 286 | 30 | 11 | 0 | 148 | 60 |
| 040130612002 | Yes | 1554 1721 | 321 | 1580 | 0 | 32 | 0 | 0 | 757 | 611 |
| 040130612004 | No | 459 | 261 | 90 | 71 | 0 | 25 | 0 | 43 | 59 |
| 040130612005 | Yes | 1004 | 490 | 975 | 0 | 0 | 0 | 0 | 347 | 167 |
| 040130613001 | Yes | 2380 | 1073 | 1627 | 69 | 7 | 48 | 8 | 727 | 448 |
| 040130614011 | Yes | 610 | 328 | 471 | 0 | 0 | 0 | 0 | 282 | 0 |
| 040130614012 | Yes | 1465 | 739 | 1039 | 157 | 41 | 0 | 0 | 300 | 228 |

| | Minority Above Average | Total | | Hispanic or | | American | | Native | | |
|------------------------------|---------------------------|--------------|-------------|-------------|-----------|----------|----------|----------|----------|-----------|
| GEO ID | Above Average %? | Population | White | Latino | Black | Indian | Asian | Hawaiian | Other | TwoRaces |
| 040130614021 | Yes | 2203 | 826 | 2005 | 64 | 14 | 0 | 0 | 400 | 899 |
| 040130614022 | Yes | 1838 | 527 | 1544 | 168 | 0 | 0 | 0 | 725 | 418 |
| 040130614023 | Yes | 2469 | 1163 | 1445 | 478 | 0 | 9 | 123 | 558 | 138 |
| 040130715031 | No | 750 | 600 | 150 | 0 | 0 | 0 | 0 | 0 | 150 |
| 040130715032 | No | 572 | 572 | 0 | 0 | 0 | 0 | 0 | 0 | 0 |
| 040130715033 | No | 1077 | 1059 | 18 | 18 | 0 | 0 | 0 | 0 | 0 |
| 040130715034 | No | 1408 | 1308 | 108 | 30 | 3 | 16 | 0 | 0 | 51 |
| 040130715035 | No | 537 | 494 | 0 | 43 | 0 | 0 | 0 | 0 | 0 |
| 040130715041 | No | 714 | 714 | 0 | 0 | 0 | 0 | 0 | 0 | 0 |
| 040130715042 | No | 1018 | 938 | 0 | 38 | 0 | 17 | 0 | 15 | 10 |
| 040130715043 | No | 650 | 619 | 0 | 0 | 0 | 0 | 16 | 0 | 15 |
| 040130715044 | No | 1024 | 1024 | 0 | 0 | 0 | 0 | 0 | 0 | 0 |
| 040130715051 | No | 1577 | 1209 | 324 | 23 | 0 | 0 | 0 | 22 | 323 |
| 040130715052 | No | 976 | 863 | 22 | 26 | 10 | 38 | 0 | 0 | 39 |
| 040130715053 | No | 1107 | 1012 | 79 | 0 | 0 | 17 33 | 0 | 62 56 | 16 81 |
| 040130715054 040130715061 | No | 2539 914 | 2321 880 | 94 21 | 48 | 0 | 33 0 | 0 | 0 | 34 |
| 040130715061 | No No | 1868 | 1775 | 70 | 40 | 0 | 0 | 0 | 5 | 48 |
| 040130715062 | No | 548 | 531 | 0 | 40 | 0 | 0 | 0 | 0 | 40 |
| 040130715064 | No | 793 | 774 | 18 | 9 | 0 | 0 | 0 | 0 | 17 |
| 040130715091 | No | 1285 | 1081 | 132 | 0 | 0 | 143 | 0 | 0 | 61 |
| 040130715092 | No | 1203 | 1584 | 271 | 96 | 0 | 143 | 0 | 45 | 215 |
| 040130715093 | No | 592 | 436 | 191 | 0 | 38 | 0 | 0 | 86 | 32 |
| 040130715094 | No | 462 | 278 | 51 | 19 | 0 | 140 | 0 | 12 | 13 |
| 040130715095 | No | 1009 | 787 | 234 | 6 | 0 | 12 | 0 | 119 | 85 |
| 040130715101 | No | 1853 | 1582 | 272 | 72 | 8 | 33 | 0 | 24 | 134 |
| 040130715102 | No | 1258 | 1177 | 355 | 0 | 0 | 10 | 12 | 59 | 0 |
| 040130715103 | No | 1192 | 873 | 318 | 0 | 23 | 67 | 0 | 152 | 77 |
| 040130715111 | No | 2663 | 2092 | 486 | 39 | 1 | 207 | 0 | 48 | 276 |
| 040130715112 | No | 1100 | 777 | 232 | 0 | 0 | 58 | 0 | 0 | 265 |
| 040130715121 | No | 1790 | 1169 | 501 | 23 | 0 | 91 | 0 | 0 | 507 |
| 040130715122 | No | 1700 | 1652 | 398 | 10 | 0 | 0 | 0 | 0 | 38 |
| 040130715123 | Yes | 1570 | 1076 | 554 | 15 | 0 | 0 | 0 | 18 | 461 |
| 040130715124 | No | 1250 | 1165 | 78 | 20 | 42 | 0 | 0 | 0 | 23 |
| 040130715131 | No | 836 | 579 | 165 | 77 | 0 | 108 | 0 | 18 | 54 |
| 040130715132 | No | 803 | 606 | 131 | 60 | 0 | 12 | 0 | 83 | 42 |
| 040130715141 | No | 838 | 772 | 82 | 0 | 0 | 0 | 0 | 0 | 66 |
| 040130715142 | No | 2323 | 1700 | 552 | 63 | 17 | 77 | 0 | 78 | 388 |
| 040130715143 | No | 1177 | 916 | 191 | 35 | 0 | 14 | 0 | 212 | 0 |
| 040130715151 | No | 1461 1400 | 1206 | 378 137 | 9 84 | 62 25 | 0 | 0 26 | 25 0 | 159 74 |
| 040130715152 040130715153 | No No | 682 | 1191 427 | 22 | 84 178 | 25 | 36 | 20 | 22 | 19 |
| 040130715153 | No | 347 | 250 | 62 | 0 | 0 | 42 | 0 | 0 | 55 |
| 040130715161 | No | 3556 | 230 | 1048 | 130 | 56 | 34 | 0 | 58 | 430 |
| 040130715162 | No | 807 | 634 | 94 | 63 | 11 | 19 | 0 | 22 | 58 |
| 040130715171 | No | 1365 | 1025 | 273 | 52 | 0 | 15 | 0 | 131 | 142 |
| 040130715172 | No | 744 | 592 | 100 | 17 | 0 | 59 | 0 | 0 | 76 |
| 040130715173 | Yes | 1664 | 1076 | 494 | 99 | 4 | 106 | 0 | 233 | 146 |
| 040130716001 | Yes | 1889 | 1229 | 608 | 81 | 22 | 17 | 0 | 208 | 332 |
| 040130716002 | Yes | 2016 | 1358 | 1357 | 23 | 44 | 10 | 0 | 180 | 401 |
| 040130717011 | No | 3249 | 2189 | 980 | 42 | 10 | 34 | 58 | 440 | 476 |
| 040130717021 | No | 984 | 965 | 0 | 0 | 0 | 0 | 0 | 0 | 19 |
| 040130717022 | No | 328 | 268 | 34 | 0 | 21 | 0 | 0 | 22 | 17 |
| 040130717023 | No | 570 | 514 | 103 | 18 | 0 | 0 | 0 | 0 | 38 |
| 040130717024 | No | 802 | 757 | 33 | 0 | 22 | 0 | 0 | 11 | 12 |
| 040130717025 | No | 506 | 347 | 142 | 17 | 0 | 0 | 0 | 0 | 142 |
| 040130718011 | No | 1859 | 1732 | 110 | 42 | 10 | 0 | 0 | 0 | 75 |
| 040130718012 | No | 571 | 555 | 0 | 0 | 0 | 0 | 0 | 0 | 16 |
| 040130718013 | No | 1159 | 1000 | 111 | 27 | 0 | 0 | 0 | 0 | 132 |
| 040130718014 | No | 751 | 615 | 74 | 62 | 0 | 0 | 0 | 74 | 0 |
| | No | 336 | 336 | 17 | 0 | 0 | 0 | 0 | 0 | 0 |
| 040130718015 040130718016 | No | 330 | 359 | | 0 | 23 | 0 | 0 | 0 | |

| | Minority Above Average | Total | | Hispanic or | | American | | Native | | |
|------------------------------|---------------------------|--------------|--------------|--------------|-----------|----------|-----------|----------|--------------------|------------|
| GEO ID | %? | Population | White | Latino | Black | Indian | Asian | Hawaiian | Other | TwoRaces |
| 040130718021 | No | 974 | 847 | 15 | 39 0 | 40 | 0 | 0 | 14 | 34 |
| 040130718022 040130718023 | No | 618 724 | 589 724 | 14 89 | 0 | 0 | 15 0 | 0 | 0 | 14 0 |
| 040130718023 | No No | 997 | 831 | 165 | 0 | 1 | 0 | 0 | 125 | 40 |
| 040130718024 | No | 830 | 780 | 366 | 0 | 17 | 0 | 0 | 33 | 40 |
| 040130719031 | Yes | 955 | 596 | 449 | 0 | 90 | 95 | 0 | 55 51 | 123 |
| 040130719033 | No | 1142 | 787 | 243 | 16 | 0 | 20 | 0 | 200 | 119 |
| 040130719034 | No | 565 | 452 | 0 | 0 | 47 | 0 | 0 | 0 | 66 |
| 040130719035 | Yes | 909 | 410 | 671 | 0 | 330 | 0 | 0 | 169 | 0 |
| 040130719036 | No | 656 | 469 | 0 | 0 | 0 | 69 | 0 | 52 | 66 |
| 040130719037 | No | 1558 | 1315 | 161 | 125 | 0 | 0 | 0 | 0 | 118 |
| 040130719061 | Yes | 1543 | 908 | 627 | 211 | 3 | 33 | 0 | 130 | 258 |
| 040130719062 | Yes | 2020 | 1249 | 1020 | 34 | 38 | 52 | 0 | 328 | 319 |
| 040130719063 | Yes | 1418 | 832 | 744 | 127 | 16 | 24 | 0 | 242 | 177 |
| 040130719064 | Yes | 883 | 631 | 579 | 19 | 18 | 97 | 0 | 118 | 0 |
| 040130719091 | No | 836 | 663 | 167 | 33 | 14 | 13 | 0 | 52 | 61 |
| 040130719092 | Yes | 1261 | 750 | 461 | 44 | 132 | 157 | 0 | 83 | 95 |
| 040130719093 | Yes | 1134 | 649 | 558 | 64 | 30 | 20 | 0 | 297 | 74 |
| 040130719094 | No | 623 | 560 | 210 | 0 | 37 | 0 | 0 | 0 | 26 |
| 040130719101 | No | 1300 | 884 | 294 | 0 | 29 | 149 | 0 | 137 | 101 |
| 040130719102 | Yes | 764 | 480 | 473 | 104 | 49 | 0 | 0 | 119 | 12 |
| 040130719103 | No | 738 | 701 | 11 | 17 | 0 | 0 | 0 | 0 | 20 |
| 040130719104 | Yes | 2489 | 775 | 1441 | 33 | 0 | 125 | 70 | 1008 | 478 |
| 040130719105 040130719111 | Yes Yes | 1645 1437 | 1124 813 | 630 440 | 37 137 | 158 0 | 75 101 | 0 | 52 130 | 199 256 |
| 040130719111 | No | 1457 | 1387 | 644 | 22 | 0 | 257 | 0 | 1 30 197 | 104 |
| 040130719112 040130719121 | Yes | 1907 1542 | 1387 1167 | 723 | 58 | 3 | 237 | 0 | 288 | 26 |
| 040130719122 | Yes | 1603 | 946 | 677 | 113 | 0 | 30 | 0 | 128 | 386 |
| 040130719131 | No | 2463 | 1709 | 780 | 13 | 97 | 163 | 0 | 152 | 329 |
| 040130719132 | Yes | 2918 | 1289 | 704 | 622 | 0 | 0 | 0 | 204 | 803 |
| 040130719133 | Yes | 1239 | 652 | 699 | 0 | 9 | 11 | 0 | 195 | 372 |
| 040130719141 | Yes | 592 | 212 | 369 | 56 | 13 | 0 | 13 | 48 | 250 |
| 040130719142 | Yes | 1226 | 636 | 847 | 0 | 0 | 0 | 0 | 365 | 225 |
| 040130719143 | Yes | 1348 | 819 | 664 | 41 | 0 | 88 | 17 | 143 | 240 |
| 040130719151 | Yes | 886 | 587 | 488 | 22 | 47 | 0 | 0 | 197 | 33 |
| 040130719152 | No | 849 | 584 | 169 | 66 | 71 | 8 | 0 | 0 | 120 |
| 040130719153 | Yes | 1934 | 974 | 726 | 148 | 20 | 56 | 0 | 228 | 508 |
| 040130820021 | Yes | 2475 | 1002 | 1435 | 353 | 0 | 0 | 0 | 432 | 688 |
| 040130820022 | Yes | 1857 | 1267 | 1029 | 214 | 18 | 90 | 25 | 25 | 218 |
| 040130820023 | Yes | 1933 | 1189 | 1397 | 0 | 0 | 0 | 0 | 59 | 685 |
| 040130820071 | Yes | 1783 | 1059 | 1063 | 201 | 0 | 8 | 0 | 99 | 416 |
| 040130820072 | Yes | 2036 | 1194 | 1751 | 35 | 0 | 12 | 0 | 140 | 655 |
| 040130820081 | Yes | 1413 | 601 | 1154 | 31 | 0 | 0 | 0 | 227 | 554 |
| 040130820082 | Yes | 2823 | 1183 | 2103 | 0 | 0 | 95 | 266 | 154 | 1125 |
| 040130820083 | Yes | 1584 | 779 | 1116 | 38 | 0 | 10 | 0 | 328 | 429 |
| 040130820091 040130820092 | Yes | 2251 | 1039 1791 | 1845 | 159 | 100 | 0 | 0 | 266 | 687 621 |
| 040130820092 | Yes Yes | 2848 2041 | 1791 | 2331 1477 | 7 92 | 141 9 | 0 0 | 0 | 288 613 | 187 |
| 040130820102 | Yes | 3476 | 1033 | 1739 | 978 | 37 | 0 | 0 | 224 | 1204 |
| 040130820121 | Yes | 1804 | 932 | 805 | 96 | 0 | 77 | 0 | 250 | 449 |
| 040130820122 | Yes | 3398 | 1857 | 2439 | 107 | 36 | 133 | 16 | 370 | 879 |
| 040130820123 | Yes | 1937 | 834 | 1154 | 231 | 31 | 6 | 0 | 405 | 430 |
| 040130820161 | No | 0 | 0 | 0 | 0 | 0 | 0 | 0 | 0 | 0 |
| 040130820162 | Yes | 3178 | 1332 | 1756 | 318 | 17 | 360 | 0 | 679 | 472 |
| 040130820171 | Yes | 2398 | 1074 | 1236 | 893 | 50 | 49 | 0 | 220 | 112 |
| 040130820172 | No | 0 | 0 | 0 | 0 | 0 | 0 | 0 | 0 | 0 |
| 040130820173 | Yes | 2748 | 927 | 1508 | 643 | 0 | 170 | 0 | 364 | 644 |
| 040130820181 | Yes | 2655 | 1019 | 1847 | 104 | 83 | 163 | 0 | 594 | 692 |
| 040130820182 | Yes | 2738 | 980 | 1998 | 430 | 80 | 52 | 49 | 684 | 463 |
| 040130820191 | Yes | 707 | 408 | 233 | 98 | 0 | 27 | 0 | 42 | 132 |
| 040130820192 | Yes | 1818 | 853 | 640 | 124 | 7 | 400 | 0 | 182 | 252 |
| 040130820201 | Yes | 2016 | 1091 | 875 | 138 | 0 | 88 | 0 | 524 | 175 |

| | Minority Above Average | Total | | Hispanic or | | American | | Native | | |
|--------------|---------------------------|------------|-------|-------------|-------|----------|--------|----------|------------|----------|
| GEO ID | %? | Population | White | Latino | Black | Indian | Asian | Hawaiian | Other | TwoRaces |
| 040130820202 | Yes | 2688 | 1498 | 911 | 278 | 0 | 277 | 0 | 545 | 90 |
| 040130820211 | Yes | 1587 | 811 | 668 | 212 | 12 | 43 | 0 | 107 | 402 |
| 040130820212 | Yes | 1040 | 932 | 570 | 1 | 2 | 0 | 0 | 45 | 60 |
| 040130820221 | Yes | 4191 | 1452 | 2310 | 612 | 0 | 79 | 25 | 467 | 1556 |
| 040130820222 | Yes | 1523 | 848 | 786 | 56 | 147 | 16 | 0 | 98 | 358 |
| 040130820231 | Yes | 1146 | 531 | 537 | 11 | 54 | 26 | 0 | 269 | 255 |
| 040130820232 | Yes | 2420 | 1184 | 1298 | 167 | 87 | 108 | 11 | 105 | 758 |
| 040130820233 | Yes | 2062 | 1078 | 773 | 340 | 0 | 124 | 0 | 268 | 252 |
| 040130820241 | Yes | 1306 | 908 | 758 | 36 | 0 | 47 | 0 | 213 | 102 |
| 040130820242 | Yes | 2956 | 1624 | 1453 | 282 | 39 | 72 | 0 | 245 | 694 |
| 040130820251 | Yes | 3253 | 2197 | 1554 | 282 | 0 | 105 | 0 | 358 | 311 |
| 040130820261 | Yes | 3214 | 1510 | 1269 | 339 | 25 | 293 | 0 | 479 | 568 |
| 040130820262 | Yes | 2006 | 924 | 968 | 411 | 0 | 0 | 0 | 209 | 462 |
| 040130820263 | Yes | 1858 | 1026 | 796 | 407 | 53 | 13 | 0 | 262 | 97 |
| 040130820271 | Yes | 1718 | 772 | 1000 | 217 | 21 | 126 | 0 | 360 | 222 |
| 040130820272 | Yes | 318 | 179 | 166 | 0 | 81 | 0 | 0 | 47 | 11 |
| 040130820273 | Yes | 3363 | 1268 | 1252 | 947 | 29 | 174 | 0 | 316 | 629 |
| 040130820281 | Yes | 1951 | 760 | 1671 | 167 | 26 | 38 | 0 | 347 | 613 |
| 040130820282 | Yes | 2846 | 1536 | 2543 | 31 | 122 | 0 | 12 | 385 | 760 |
| 040130822041 | Yes | 4409 | 2549 | 3247 | 590 | 11 | 46 | 0 | 188 | 1025 |
| 040130822042 | Yes | 1015 | 191 | 439 | 369 | 54 | 0 | 0 | 59 | 342 |
| 040130822043 | Yes | 1680 | 635 | 1132 | 28 | 58 | 100 | 0 | 340 | 519 |
| 040130822051 | Yes | 2731 | 1339 | 1812 | 391 | 39 | 0 | 0 | 160 | 802 |
| 040130822052 | Yes | 1558 | 688 | 1169 | 38 | 0 | 63 | 0 | 306 | 463 |
| 040130822053 | Yes | 2678 | 1159 | 1910 | 433 | 110 | 17 | 0 | 483 | 476 |
| 040130822061 | Yes | 781 | 239 | 500 | 146 | 0 | 16 | 0 | 64 | 316 |
| 040130822062 | Yes | 1110 | 457 | 823 | 151 | 0 | 0 | 0 | 89 | 413 |
| 040130822063 | Yes | 2538 | 1036 | 1991 | 191 | 0 | 68 | 4 | 469 | 767 |
| 040130822071 | Yes | 1201 | 858 | 939 | 0 | 4 | 0 | 0 | 242 | 97 |
| 040130822071 | Yes | 2367 | 1203 | 1446 | 167 | 21 | 83 | 0 | 242 | 645 |
| 040130822072 | Yes | 1787 | 937 | 1507 | 55 | 196 | 7 | 0 | 423 | 169 |
| 040130822081 | Yes | 858 | 386 | 466 | 162 | 150 | , 0 | 0 | 148 | 105 |
| 040130822082 | Yes | 876 | 445 | 686 | 102 | 0 | 0 | 0 | 336 | 95 |
| 040130822083 | Yes | 1009 | 614 | 781 | 112 | 0 | 0 | 0 | 238 | 45 |
| 040130822091 | Yes | 2137 | 989 | 2110 | 0 | 0 | 0 | 0 | 230 544 | 604 |
| 040130822092 | | | | | - | | - | | | |
| | Yes | 2487 | 1580 | 1752 | 67 | 62 | 0 | 0 | 380 | 398 |
| 040130822102 | Yes | 987 | 361 | 422 | 430 | 0 | 0 | 0 | 9 | 187 |
| 040130822103 | Yes | 1641 | 567 | 1021 | 283 | 35 | 0 | 0 | 344 | 412 |
| 040130822111 | Yes | 740 | 512 | 449 | 90 | 0 | 32 | 0 | 3 | 103 |
| 040130822112 | Yes | 3399 | 1051 | 2407 | 329 | 48 | 36 | 0 | 474 | 1461 |
| 040130822113 | Yes | 2794 | 878 | 2056 | 288 | 0 | 18 | 0 | 242 | 1368 |
| 040130822114 | Yes | 945 | 207 | 346 | 203 | 0 | 79 | 27 | 101 | 328 |
| 040130822121 | Yes | 2035 | 935 | 1405 | 39 | 13 | 70 | 0 | 787 | 191 |
| 040130822122 | Yes | 4176 | 1369 | 3456 | 199 | 72 | 36 | 0 | 1073 | 1427 |
| 040130822131 | Yes | 1845 | 874 | 1447 | 125 | 0 | 0 | 0 | 846 | 0 |
| 040130822132 | Yes | 3555 | 1819 | 2338 | 167 | 0 | 0 | 0 | 840 | 729 |
| 040130822133 | Yes | 1573 | 591 | 1371 | 0 | 0 | 20 | 0 | 754 | 208 |
| 040130830001 | Yes | 2928 | 1537 | 1798 | 472 | 39 | 0 | 0 | 610 | 270 |
| 040130830002 | Yes | 1638 | 616 | 1619 | 0 | 0 | 0 | 0 | 265 | 757 |
| 040130830003 | No | 0 | 0 | 0 | 0 | 0 | 0 | 0 | 0 | 0 |
| 040130830004 | Yes | 1088 | 454 | 873 | 0 | 60 | 0 | 0 | 50 | 524 |
| 040130830005 | Yes | 1567 | 690 | 1567 | 0 | 0 | 0 | 0 | 501 | 376 |
| 040130923051 | No | 2108 | 1711 | 241 | 31 | 126 | 81 | 10 | 21 | 128 |
| 040130923052 | Yes | 2765 | 1113 | 1359 | 159 | 38 | 294 | 0 | 157 | 1004 |
| 040130923061 | No | 856 | 547 | 94 | 111 | 0 | 55 | 0 | 0 | 143 |
| 040130923062 | Yes | 1596 | 832 | 450 | 99 | 0 | 25 | 0 | 236 | 404 |
| 040130923063 | Yes | 1302 | 703 | 376 | 0 | 0 | 150 | 0 | 241 | 208 |
| 040130923064 | No | 2197 | 1958 | 379 | 73 | 34 | 15 | 35 | 0 | 82 |
| 040130923071 | Yes | 1424 | 819 | 403 | 436 | 58 | 45 | 0 | 0 | 66 |
| 040130923072 | Yes | 1736 | 348 | 1086 | 72 | 22 | 328 | 0 | 727 | 239 |
| 040130923073 | No | 1229 | 1058 | 536 | 38 | 17 | 28 | 0 | 18 | 70 |
| | Yes | 1239 | 687 | 415 | 98 | 10 | 0 | 0 | 208 | 236 |

| | Minority Above Average | Total | | Hispanic or | | American | | Native | | |
|------------------------------|---------------------------|------------|--------------|-------------|------------------|----------|-----------|----------|-------|------------|
| GEO ID | %? | Population | White | Latino | Black | Indian | Asian | Hawaiian | Other | TwoRaces |
| 040130923081 | Yes | 1006 | 652 | 353 | 29 | 0 | 143 | 0 | 52 | 130 |
| 040130923082 | Yes | 3123 | 2231 | 1443 | 357 | 0 | 15 | 0 | 185 | 335 |
| 040130923083 | Yes | 1685 | 1256 | 689 | 167 | 0 | 0 | 32 | 37 | 193 |
| 040130923084 | Yes | 1853 | 1058 | 1074 | 26 | 0 | 211 | 0 | 73 | 485 |
| 040130923091 | Yes | 1072 | 660 | 326 | 29 | 9 | 21 | 0 | 55 | 298 |
| 040130923092 | Yes | 1595 | 1153 | 597 | 27 | 52 | 0 | 0 | 70 | 293 |
| 040130923093 | Yes | 1868 | 937 | 498 | 26 | 15 | 424 | 0 | 34 | 432 |
| 040130923094 | Yes | 1494 | 615 | 638 | 50 | 0 | 22 | 0 | 48 | 759 |
| 040130923111 | Yes | 960 | 452 | 329 | 238 | 30 | 11 | 0 | 194 | 35 |
| 040130923112 | Yes | 1790 | 756 | 830 | 342 | 211 | 0 | 0 | 282 | 199 |
| 040130923121 | Yes | 882 | 389 | 201 | 102 | 0 | 233 | 0 | 97 | 61 |
| 040130923122 | No | 2901 | 2174 | 559 | 199 | 82 | 0 | 0 | 331 | 115 |
| 040130923123 | Yes | 1564 | 514 | 215 | 835 | 0 | 0 | 0 | 107 | 108 |
| 040130923124 | No | 1004 | 509 | 153 | 77 | 0 | 378 | 0 | 0 | 40 |
| 040130924011 | No | 1043 | 761 | 298 | 117 | 79 | 0 | 0 | 26 | 60 |
| 040130924012 | Yes | 1285 | 770 | 521 | 163 | 0 | 0 | 0 | 42 | 310 |
| 040130924013 | Yes | 1804 | 1085 | 1130 | 7 | 18 | 136 | 0 | 339 | 219 |
| 040130924021 | No | 920 | 628 | 291 | 0 | 1 | 81 | 0 | 103 | 107 |
| 040130924022 | Yes | 1081 | 414 | 357 | 196 | 0 | 38 | 0 | 117 | 316 |
| 040130924023 | Yes | 1437 | 957 | 566 | 78 | 0 | 40 | 0 | 34 | 328 |
| 040130925001 | Yes | 1372 | 792 | 323 | 102 | 33 | 194 | 0 | 36 | 215 |
| 040130925002 | Yes | 1498 | 767 | 865 | 40 | 0 | 0 | 0 | 446 | 245 |
| 040130925003 | Yes | 1015 | 242 | 749 | 0 | 0 | 0 | 0 | 0 | 773 |
| 040130925004 | Yes | 892 | 519 | 570 | 5 | 0 | 0 | 0 | 68 | 300 |
| 040130926001 | Yes | 1085 | 531 | 272 | 107 | 13 | 0 | 0 | 0 | 434 |
| 040130926002 | Yes | 1559 | 540 | 1121 | 20 | 25 | 0 | 0 | 63 | 911 |
| 040130926002 | Yes | 638 | 340 | 339 | 38 | 59 | 26 | 0 | 121 | 74 |
| | Yes | 2062 | | 1413 | 266 | 67 | 31 | 0 | 507 | 74 |
| 040130927051 | | 2002 | 453 1353 | | 312 | 42 | 150 | 0 | 749 | |
| 040130927052 | Yes | | | 1399 | | | | | | 198 |
| 040130927081 | Yes | 214 | 63 | 29 | 82 | 0 | 16 | 0 | 0 | 53 |
| 040130927082 | Yes | 1907 | 1162 | 654 | 177 | 22 | 82 | 0 | 231 | 233 |
| 040130927091 | Yes | 1968 | 1413 | 785 | 70 | 3 | 62 | 0 | 219 | 201 |
| 040130927092 | Yes | 1725 | 823 | 587 | 181 | 0 | 149 | 0 | 381 | 191 |
| 040130927093 | No | 889 | 805 | 311 | 0 | 0 | 30 | 0 | 20 | 34 |
| 040130927101 | Yes | 2705 | 1887 | 1601 | 73 | 24 | 92 | 0 | 249 | 380 |
| 040130927102 | Yes | 2996 | 1981 | 1496 | 18 | 0 | 44 | 11 | 93 | 849 |
| 040130927111 | Yes | 2556 | 1799 | 1265 | 179 | 1 | 75 | 0 | 294 | 208 |
| 040130927112 | Yes | 1581 | 727 | 788 | 125 | 0 | 171 | 32 | 291 | 235 |
| 040130927121 | Yes | 3097 | 936 | 1305 | 1015 | 81 | 127 | 0 | 312 | 626 |
| 040130927122 | Yes | 2214 | 1395 | 1134 | 31 | 56 | 208 | 0 | 283 | 241 |
| 040130927131 | Yes | 2952 | 1110 | 1696 | 172 | 18 | 61 | 0 | 575 | 1016 |
| 040130927132 | Yes | 2142 | 755 | 1669 | 176 | 0 | 38 | 0 | 598 | 575 |
| 040130927151 | Yes | 774 | 207 | 593 | 49 | 0 | 0 | 0 | 174 | 344 |
| 040130927152 | Yes | 1602 | 576 | 912 | 149 | 0 | 50 | 0 | 292 | 535 |
| 040130927153 | Yes | 2002 | 824 | 1487 | 27 | 22 | 11 | 0 | 515 | 603 |
| 040130927161 | Yes | 1037 | 616 | 613 | 0 | 23 | 223 | 0 | 135 | 40 |
| 040130927162 | Yes | 1979 | 1562 | 1401 | 59 | 102 | 0 | 0 | 117 | 139 |
| 040130927163 | Yes | 956 | 705 | 566 | 63 | 35 | 0 | 0 | 0 | 153 |
| 040130927171 | Yes | 3918 | 1208 | 2154 | 1131 | 0 | 0 | 0 | 393 | 1186 |
| 040130927172 | Yes | 2214 | 743 | 1212 | 101 | 139 | 327 | 0 | 358 | 546 |
| 040130927181 | Yes | 1855 | 992 | 1117 | 5 | 331 | 0 | 0 | 286 | 241 |
| 040130927182 | Yes | 2662 | 730 | 1887 | 316 | 3 | 0 | 0 | 196 | 1417 |
| 040130927191 | Yes | 2980 | 1777 | 1358 | 189 | 104 | 163 | 0 | 318 | 429 |
| 040130927192 | Yes | 1915 | 1175 | 1066 | 189 | 0 | 18 | 0 | 181 | 352 |
| 040130927201 | Yes | 1217 | 787 | 553 | 0 | 261 | 0 | 0 | 51 | 118 |
| 040130927202 | Yes | 1700 | 671 | 1092 | 131 | 5 | 53 | 0 | 688 | 110 |
| 040130927202 | No | 2165 | 1835 | 735 | 45 | 0 | 7 | 0 | 111 | 167 |
| 040130927203 040130927204 | Yes | 1838 | 1055 1159 | 699 | 45 414 | 19 | / 103 | 0 | 0 | 107 143 |
| 040130927204 | | | | | | | | - | - | 214 |
| | Yes | 2183 | 1124 | 767 | 119 | 0 | 407 97 | 0 | 319 | |
| 040130927212 | Yes | 1421 | 686 | 530 | 155 | 6 | 87 | 0 | 45 | 442 |
| 040130927231 | Yes | 2923 | 1913 | | 177 | 39 | 92 | 6 | 295 | 401 |
| 040130927232 | Yes | 1442 | 768 | 525 | 94 | 0 | 119 | 7 | 70 | 384 |

| GEO ID | Minority Above Average %? | Total Population | White | Hispanic or Latino | Black | American Indian | Asian | Native Hawaiian | Other | TwoRaces |
|------------------------------|---------------------------------|---------------------|-------------|-----------------------|------------|--------------------|---------|--------------------|------------|------------------|
| 040130927241 | %r Yes | 2505 | 1456 | 1053 | ыаск 17 | 32 | Asian 0 | | 882 | 1 WORaces 118 |
| 040130927241 | No | 1522 | 984 | 371 | 51 | 18 | 0 | 0 | 101 | 368 |
| 040130927243 | No | 991 | 982 | 443 | 0 | 0 | 9 | 0 | 0 | 0 |
| 040130927243 | Yes | 2606 | 898 | 2353 | 0 | 0 | 0 | 0 | 322 | 1386 |
| 040130928012 | Yes | 515 | 318 | 359 | 132 | 0 | 0 | 0 | 12 | 53 |
| 040130928013 | Yes | 1665 | 632 | 1248 | 80 | 64 | 45 | 0 | 197 | 647 |
| 040130928014 | Yes | 1180 | 240 | 673 | 29 | 147 | 0 | 0 | 87 | 677 |
| 040130928021 | Yes | 2059 | 1226 | 1317 | 227 | 109 | 26 | 0 | 96 | 375 |
| 040130928022 | Yes | 1027 | 452 | 676 | 186 | 29 | 28 | 0 | 28 | 304 |
| 040130928023 | Yes | 18 32 | 636 | 800 | 4 | 0 | 0 | 0 | 255 | 937 |
| 040130928024 | Yes | 1216 | 609 | 1105 | 0 | 0 | 0 | 0 | 208 | 399 |
| 040130929001 | Yes | 1808 | 809 | 1480 | 225 | 12 | 0 | 0 | 415 | 347 |
| 040130929002 | Yes | 1603 | 729 | 1180 | 71 | 0 | 31 | 0 | 393 | 379 |
| 040130930011 | Yes | 3458 | 1136 | 2617 | 358 | 0 | 0 | 0 | 275 | 1689 |
| 040130930012 | Yes | 1686 | 912 | 823 | 62 | 12 | 220 | 0 | 374 | 106 |
| 040130930013 | No | 965 | 537 | 180 | 163 | 107 | 0 | 0 | 72 | 86 |
| 040130930021 | Yes | 579 | 553 | 544 | 0 | 0 | 0 | 0 | 26 | 0 |
| 040130930022 040130930023 | Yes Yes | 2355 1308 | 924 603 | 1492 899 | 263 61 | 0 58 | 0 | 0 | 325 263 | 843 323 |
| 040130930023 | Yes | 1308 | 603 278 | 451 | 61 29 | 58 32 | 0 | 0 | 263 304 | 323 69 |
| 040130931011 | Yes | 1794 | 1170 | 1400 | 29 50 | 0 | 62 | 0 | 216 | 296 |
| 040130931012 | Yes | 2059 | 175 | 1719 | 30 | 58 | 27 | 0 | 515 | 1245 |
| 040130931013 | Yes | 1107 | 439 | 764 | 122 | 0 | 27 | 0 | 69 | 477 |
| 040130931041 | Yes | 1694 | 424 | 677 | 529 | 25 | 48 | 0 | 45 | 623 |
| 040130931042 | Yes | 764 | 267 | 739 | 0 | 0 | 0 | 0 | 89 | 408 |
| 040130931043 | Yes | 2120 | 951 | 1299 | 460 | 50 | 0 | 0 | 131 | 528 |
| 040130931044 | Yes | 544 | 148 | 249 | 217 | 0 | 0 | 0 | 108 | 71 |
| 040130931051 | Yes | 1133 | 418 | 792 | 39 | 0 | 0 | 0 | 383 | 293 |
| 040130931052 | Yes | 299 | 72 | 148 | 66 | 38 | 0 | 0 | 98 | 25 |
| 040130931053 | Yes | 2535 | 1145 | 1579 | 251 | 0 | 5 | 0 | 110 | 1024 |
| 040130931054 | Yes | 1289 | 563 | 1187 | 298 | 0 | 0 | 0 | 106 | 322 |
| 040130931061 | Yes | 1374 | 604 | 907 | 0 | 32 | 0 | 0 | 127 | 611 |
| 040130931062 | Yes | 1049 | 622 | 916 | 26 | 13 | 0 | 0 | 172 | 216 |
| 040130931063 | Yes | 1922 | 522 | 1448 | 98 | 0 | 0 | 0 | 217 | 1085 |
| 040130932001 | No | 774 | 416 | 93 | 245 | 12 | 28 | 0 | 0 | 73 |
| 040130932002 | Yes | 220 | 141 | 79 | 0 | 0 | 0 | 0 | 28 | 51 |
| 040130932003 | Yes | 3502 | 1303 | 2086 | 353 | 87 | 315 | 0 | 964 | 480 |
| 040131032051 | No | 1055 | 966 | 93 | 6 | 3 | 0 | 0 | 4 | 76 |
| 040131032052 | No | 1416 | 1193 | 94 | 0 | 8 | 102 | 0 | 43 | 70 |
| 040131032061 040131032062 | No No | 1032 1246 | 935 1090 | 29 247 | 8 | 5 | 10 9 | 0 6 | 14 | 60 140 |
| 040131032002 | No | 1240 | 931 | 247 | 16 | 0 | 45 | 0 | 49 | 207 |
| 040131032072 | No | 1027 | 873 | 89 | 0 | 24 | 18 | 0 | 15 | 97 |
| 040131032081 | No | 940 | 887 | 16 | 3 | 0 | 50 | 0 | 0 | 0 |
| 040131032082 | No | 1448 | 1357 | 105 | 36 | 0 | 0 | 0 | 0 | 55 |
| 040131032083 | No | 884 | 804 | 53 | 53 | 0 | 0 | 0 | 0 | 27 |
| 040131032091 | No | 818 | 773 | 0 | 0 | 0 | 45 | 0 | 0 | 0 |
| 040131032092 | No | 419 | 384 | 35 | 0 | 0 | 0 | 0 | 0 | 35 |
| 040131032093 | No | 1780 | 1503 | 158 | 0 | 28 | 42 | 0 | 135 | 72 |
| 040131032094 | No | 1797 | 1603 | 116 | 25 | 0 | 0 | 0 | 13 | 156 |
| 040131032101 | Yes | 1319 | 761 | 372 | 0 | 66 | 176 | 0 | 109 | 207 |
| 040131032102 | No | 2042 | 1384 | 286 | 130 | 0 | 117 | 0 | 48 | 363 |
| 040131032103 | No | 1261 | 1172 | 391 | 14 | 42 | 0 | 0 | 33 | 0 |
| 040131032104 | No | 947 | 796 | 145 | 33 | 0 | 0 | 0 | 118 | 0 |
| 040131032105 | No | 2190 | 1641 | 183 | 253 | 0 | 54 | 0 | 78 | 164 |
| 040131032111 | No | 1105 | 941 | 135 | 23 | 0 | 35 | 0 | 8 | 98 |
| 040131032112 | No | 1711 | 1245 | 225 | 34 | 0 | 47 | 0 | 23 | 362 |
| 040131032113 | No | 1792 | 1494 | 238 | 31 | 6 | 18 | 0 | 27 | 216 |
| 040131032121 | No | 1116 | 1064 | 47 | 0 | 8 | 4 | 0 | 8 | 32 |
| 040131032122 040131032123 | No | 1619 | 1453 | 211 | 0 | 0 | 8 | 0 | 122 | 36 |
| | No | 1488 | 1180 | 202 | 0 | 0 | 11 | 0 | 0 | 297 |

| | Minority | | | | | | | | | |
|------------------------------|---------------------|---------------------|--------------|-----------------------|-----------|--------------------|----------|--------------------|-----------|-----------|
| GEO ID | Above Average %? | Total Population | White | Hispanic or Latino | Black | American Indian | Asian | Native Hawaiian | Other | TwoRaces |
| 040131032142 | No | 2143 | 1847 | 168 | 33 | 0 | 37 | 0 | 0 | 226 |
| 040131032142 | No | 879 | 750 | 98 | 8 | 8 | 67 | 0 | 0 | 46 |
| 040131032151 | No | 1323 | 1202 | 140 | 25 | 30 | 0 | 0 | 28 | 38 |
| 040131032152 | No | 1786 | 1328 | 301 | 0 | 0 | 67 | 0 | 245 | 146 |
| 040131032161 | No | 1087 | 935 | 35 | 12 | 0 | 0 | 0 | 29 | 111 |
| 040131032162 | No | 1241 | 1233 | 64 | 8 | 0 | 0 | 0 | 0 | 0 |
| 040131032163 | No | 1654 | 1437 | 63 | 27 | 0 | 141 | 0 | 0 | 49 |
| 040131032164 | No | 1457 | 947 | 424 | 79 | 0 | 157 | 0 | 195 | 79 |
| 040131032171 | No | 947 | 657 | 49 | 18 | 33 | 121 | 0 | 0 | 118 |
| 040131032172 | No | 1443 | 1163 | 171 | 0 | 0 | 139 | 0 | 0 | 141 |
| 040131032173 | No | 1359 | 1036 | 211 | 0 | 0 | 83 | 0 | 68 | 172 |
| 040131032174 | Yes | 1927 | 889 | 236 | 61 | 11 | 764 | 0 | 120 | 82 |
| 040131032191 | No | 1690 | 1514 | 56 | 21 | 0 | 50 | 0 | 9 | 96 |
| 040131032192 | No | 977 | 830 | 134 | 0 | 0 | 51 | 0 | 41 | 55 |
| 040131032193 | No | 794 | 668 | 106 | 0 | 0 | 76 | 0 | 0 | 50 |
| 040131032201 | No | 735 | 594 | 56 | 22 | 4 | 62 | 0 | 0 | 53 |
| 040131032202 | No | 790 | 718 | 14 | 0 | 0 | 28 | 0 | 10 | 34 |
| 040131032203 | No | 1024 | 554 | 138 | 88 | 0 | 211 | 0 | 48 | 123 |
| 040131033021 | Yes | 1943 | 1435 | 1326 | 17 | 0 | 0 | 0 | 267 | 224 |
| 040131033022 | No | 1911 | 1720 | 109 | 20 | 0 | 67 | 0 | 30 | 74 |
| 040131033023 | No | 366 | 306 | 0 | 60 | 0 | 0 | 0 | 0 | 0 |
| 040131033024 | Yes | 1421 | 793 | 875 | 0 | 0 | 0 | 0 | 0 | 628 |
| 040131033025 | No | 366 | 266 | 61 | 0 | 67 | 33 | 0 | 0 | 0 95 |
| 040131033031 | No | 1788 | 1319 | 467 | 12 | 130 0 | 151 | 1 | 80 | 95 59 |
| 040131033032 040131033033 | No | 1216 796 | 1045 691 | 181 68 | 10 15 | 0 | 0 90 | 0 | 102 0 | 59 0 |
| 040131033033 040131033041 | No Yes | 796 1647 | 691 687 | 947 | 261 | 81 | 90 32 | 0 | 274 | 312 |
| 040131033041 | Yes | 1323 | 530 | 897 | 43 | 12 | 52 10 | 0 | 534 | 194 |
| 040131033042 | Yes | 1021 | 499 | 584 | 43 88 | 12 | 92 | 0 | 120 | 208 |
| 040131033051 | Yes | 1311 | 572 | 790 | 69 | 4 | 57 | 0 | 343 | 266 |
| 040131033052 | Yes | 2686 | 915 | 2250 | 0 | - 17 | 0 | 0 | 387 | 1367 |
| 040131033061 | Yes | 1550 | 672 | 1180 | 39 | 0 | 21 | 0 | 31 | 787 |
| 040131033062 | Yes | 2589 | 1719 | 1230 | 295 | 114 | 35 | 0 | 176 | 250 |
| 040131034001 | No | 936 | 753 | 93 | 32 | 27 | 22 | 0 | 0 | 102 |
| 040131034002 | No | 1693 | 1395 | 452 | 0 | 0 | 0 | 0 | 24 | 274 |
| 040131034003 | No | 555 | 422 | 0 | 1 | 26 | 8 | 74 | 0 | 24 |
| 040131034004 | No | 857 | 752 | 43 | 1 | 0 | 0 | 0 | 0 | 104 |
| 040131035011 | No | 1074 | 715 | 263 | 35 | 134 | 24 | 0 | 84 | 82 |
| 040131035012 | No | 1014 | 791 | 55 | 110 | 0 | 0 | 46 | 0 | 67 |
| 040131035013 | No | 876 | 832 | 18 | 1 | 1 | 10 | 0 | 22 | 10 |
| 040131035021 | Yes | 1669 | 872 | 493 | 125 | 0 | 0 | 0 | 413 | 259 |
| 040131035022 | No | 1063 | 825 | 70 | 0 | 0 | 23 | 0 | 30 | 185 |
| 040131035023 | No | 1500 | 1179 | 525 | 0 | 0 | 0 | 0 | 71 | 250 |
| 040131035024 | No | 908 | 872 | 61 | 13 | 0 | 0 | 14 | 0 | 9 |
| 040131035025 | No | 911 | 609 | 159 | 0 | 42 | 0 | 76 | 0 | 184 |
| 040131036041 | Yes | 1658 | 824 | 1138 | 0 | 12 | 12 | 0 | 571 | 239 |
| 040131036042 | No | 1263 | 1031 | 100 | 33 | 0 | 128 | 10 | 40 | 21 |
| 040131036043 | No | 1520 | 1060 | 173 | 109 | 0 | 215 | 0 | 42 | 94 |
| 040131036051 | No | 1230 | 953 | 43 | 5 | 0 | 109 | 0 | 0 | 163 |
| 040131036052 | No | 1726 | 1590 | 194 | 0 | 0 | 72 | 0 | 0 | 64 |
| 040131036053 | No | 1141 | 1003 | 38 | 75 | 0 | 17 | 23 | 0 | 23 |
| 040131036054 | No | 1689 | 1437 | 42 | 177 | 0 | 0 | 0 | 0 | 75 |
| 040131036061 | No | 860 | 721 | 81 | 0 | 23 | 41 | 0 | 25 | 50 285 |
| 040131036062 040131036063 | No No | 2015 1797 | 1558 1571 | 270 150 | 0 44 | 43 0 | 5 66 | 0 | 124 17 | 285 99 |
| 040131036063 | NO | 973 | 644 | 150 | 24 | 0 | 30 | 0 | 90 | 185 |
| 040131036071 | NO | 1549 | 1228 | 314 | 24 17 | 10 | 30 | 0 | 90 20 | 263 |
| 040131036072 | NO | 764 | 630 | 48 | 17 | 0 | 88 | 0 | 20 | 36 |
| 040131036073 | No | 920 | 874 | 48 | 20 | 5 | 00 | 0 | 0 | 21 |
| 040131036074 | Yes | 920 2174 | 074 1155 | 42 595 | 20 153 | 0 | 532 | 0 | 120 | 21 214 |
| | No | 2174 | 1622 | 597 | 183 | 1 | 14 | 0 | 84 | 181 |
| 040131036082 | 1 1 1 1 1 | 2001 | | | | | | | | |

| | Minority | | | | | | | | | |
|--------------|------------------|---------------------|-------|-----------------------|-------------|--------------------|-------------|--------------------|-----------|----------|
| GEO ID | Above Average %? | Total Population | White | Hispanic or Latino | Black | American Indian | Asian | Native Hawaiian | Other | TwoRaces |
| 040131036092 | No | 1323 | 929 | 229 | 51aCK 78 | 12 Indian | Asian 48 | nawalian | 0 Other 0 | |
| 040131036093 | No | 1323 | 732 | 223 | 391 | 0 | 51 | 0 | 37 | 137 |
| 040131036094 | No | 1210 | 651 | 119 | 46 | 85 | 200 | 0 | 17 | 211 |
| 040131036111 | No | 1544 | 1305 | 113 | 74 | 4 | 0 | 48 | 45 | 68 |
| 040131036112 | No | 1132 | 949 | 205 | 1 | 17 | 15 | 0 | 59 | 91 |
| 040131036113 | No | 2406 | 2204 | 280 | 46 | 10 | 0 | 0 | 0 | |
| 040131036121 | No | 1217 | 891 | 114 | 121 | 30 | 23 | 0 | 81 | 71 |
| 040131036122 | No | 924 | 801 | 28 | 45 | 0 | 35 | 0 | 14 | 29 |
| 040131036123 | No | 1469 | 1142 | 232 | 217 | 0 | 0 | 0 | 73 | 37 |
| 040131036124 | No | 1545 | 920 | 15 | 457 | 0 | 127 | 0 | 15 | 26 |
| 040131036141 | No | 1748 | 1221 | 330 | 100 | 25 | 67 | 0 | 146 | 189 |
| 040131036142 | No | 1140 | 1066 | 89 | 0 | 0 | 0 | 0 | 0 | 74 |
| 040131036151 | No | 1051 | 927 | 376 | 114 | 0 | 0 | 0 | 0 | |
| 040131036152 | Yes | 2283 | 1145 | 1291 | 319 | 48 | 19 | 0 | 215 | 537 |
| 040131036153 | Yes | 2129 | 758 | 1176 | 854 | 14 | 0 | 0 | 317 | 186 |
| 040131037011 | Yes | 1372 | 985 | 663 | 24 | 19 | 22 | 0 | 322 | 0 |
| 040131037012 | No | 2021 | 1413 | 318 | 213 | 0 | 269 | 0 | 0 | 126 |
| 040131037013 | Yes | 1465 | 708 | 710 | 44 | 365 | 13 | 0 | 93 | 242 |
| 040131037021 | Yes | 967 | 598 | 342 | 0 | 178 | 20 | 0 | 0 | 171 |
| 040131037022 | No | 1327 | 1053 | 182 | 50 | 0 | 56 | 0 | 21 | 147 |
| 040131037023 | No | 1225 | 928 | 41 | 54 | 96 | 29 | 17 | 24 | 77 |
| 040131039001 | No | 1577 | 1174 | 89 | 0 | 0 | 49 | 0 | 0 | 354 |
| 040131039002 | Yes | 1409 | 805 | 530 | 157 | 0 | 30 | 0 | 161 | 256 |
| 040131039003 | Yes | 1772 | 1068 | 586 | 0 | 34 | 36 | 0 | 394 | 240 |
| 040131039004 | No | 1996 | 1293 | 293 | 501 | 0 | 39 | 0 | 23 | 140 |
| 040131040001 | Yes | 1960 | 1379 | 711 | 162 | 0 | 0 | 0 | 59 | 360 |
| 040131040002 | Yes | 1083 | 455 | 251 | 292 | 0 | 61 | 0 | 153 | 122 |
| 040131040003 | Yes | 1986 | 1244 | 779 | 26 | 151 | 129 | 39 | 0 | 397 |
| 040131040004 | Yes | 2617 | 1906 | 1094 | 71 | 0 | 56 | 0 | 373 | 211 |
| 040131041001 | Yes | 2067 | 1280 | 875 | 199 | 298 | 0 | 0 | 192 | 98 |
| 040131041002 | No | 1668 | 1041 | 361 | 25 | 0 | 345 | 0 | 135 | 122 |
| 040131041003 | No | 2213 | 1479 | 636 | 14 | 18 | 10 | 0 | 170 | 522 |
| 040131041004 | Yes | 1632 | 765 | 743 | 41 | 23 | 42 | 0 | 18 | 743 |
| 040131042021 | No | 1185 | 946 | 193 | 9 | 0 | 140 | 0 | 3 | 87 |
| 040131042022 | No | 1828 | 1487 | 673 | 38 | 0 | 118 | 0 | 95 | 90 |
| 040131042023 | No | 1655 | 1341 | 428 | 94 | 19 | 0 | 5 | 167 | 29 |
| 040131042031 | Yes | 1402 | 728 | 655 | 0 | 41 | 0 | 0 | 186 | 447 |
| 040131042032 | Yes | 1633 | 806 | 992 | 56 | 0 | 24 | 0 | 8 | 739 |
| 040131042033 | Yes | 894 | 486 | 338 | 14 | 0 | 0 | 0 | 394 | 0 |
| 040131042034 | No | 1709 | 1554 | 176 | 0 | 0 | 155 | 0 | 0 | 0 |
| 040131042035 | No | 1775 | 1362 | 687 | 11 | 0 | 0 | 0 | 66 | 336 |
| 040131042041 | Yes | 1327 | 883 | 537 | 47 | 0 | 10 | 0 | 0 | |
| 040131042042 | No | 1825 | 1607 | 391 | 10 | 0 | 0 | 0 | 208 | |
| 040131042051 | No | 1530 | 1292 | 372 | 0 | 0 | 19 | 0 | 89 | |
| 040131042052 | Yes | 1797 | 911 | 604 | 278 | 0 | 21 | 21 | 77 | |
| 040131042053 | Yes | 831 | 423 | 477 | 0 | 36 | 0 | 0 | 83 | |
| 040131042054 | Yes | 2099 | 606 | 453 | 233 | 142 | 741 | 0 | 46 | |
| 040131042061 | Yes | 1093 | 668 | 570 | 25 | 16 | 0 | 0 | 128 | |
| 040131042062 | Yes | 1619 | 920 | 895 | 78 | 354 | 31 | 0 | 61 | |
| 040131042063 | No | 999 | 741 | 226 | 52 | 23 | 120 | 0 | 43 | 20 |
| 040131042071 | No | 1229 | 1076 | 124 | 8 | 0 | 17 | 0 | 44 | |
| 040131042072 | No | 1765 | 1376 | 260 | 4 | 0 | 258 | 0 | 48 | |
| 040131042073 | No | 1304 | 1099 | 197 | 65 | 33 | 0 | 0 | 99 | |
| 040131042121 | No | 538 | 454 | 71 | 39 | 0 | 21 | 0 | 24 | |
| 040131042122 | Yes | 2052 | 984 | 1020 | 24 | 0 | 24 | 0 | 387 | 633 |
| 040131042123 | No | 1511 | 922 | 157 | 20 | 71 | 348 | 0 | 62 | |
| 040131042124 | Yes | 2239 | 1408 | 804 | 0 | 7 | 0 | 0 | 87 | |
| 040131042141 | No | 1280 | 1123 | 217 | 0 | 4 | 36 | 0 | 74 | 43 |
| 040131042142 | No | 903 | 723 | 137 | 0 | 10 | 6 | 0 | 25 | |
| 040131042151 | No | 651 | 492 | 58 | 0 | 0 | 0 | 0 | 58 | |
| 040131042152 | No | 459 | 347 | 0 | 67 | 0 | 0 | 0 | 0 | |
| 040131042153 | No | 742 | 617 | 154 | 0 | 11 | 0 | 0 | 68 | 46 |

| | Minority | | | | | | | | | |
|------------------------------|---------------|------------|-------|-------------|----------------|----------|---------|----------|------------|----------|
| | Above Average | Total | | Hispanic or | | American | | Native | | |
| GEO ID | %? | Population | White | Latino | Black | Indian | Asian | Hawaiian | Other | TwoRaces |
| 040131042154 | No | 921 | 592 | 9 | 8 | 0 | 55 | 0 | 9 | 257 |
| 040131042155 | No | 1378 | 1043 | 356 | 0 | 216 | 59 | 0 | 13 | 47 |
| 040131042161 | No | 1123 | 716 | 271 | 58 | 165 | 0 | 0 | 128 | 56 |
| 040131042162 | No | 1203 | 1063 | 103 | 76 | 0 | 39 | 0 | 5 | 20 |
| 040131042163 | No | 2530 | 2264 | 352 | 48 | 1 | 36 | 0 | 42 | 139 |
| 040131042171 | Yes | 1810 | 1155 | 830 | 0 | 0 | 69 | 0 | 9 | 577 |
| 040131042172 | No | 2202 | 1478 | 590 | 50 | 3 | 184 | 0 | 141 | 346 |
| 040131042173 | No | 1526 | 1393 | 219 | 14 | 53 | 17 | 0 | 15 | 34 |
| 040131042181 | No | 1129 | 800 | 255 | 0 | 11 | 126 | 0 | 0 | 192 |
| 040131042182 | No | 1022 | 861 | 251 | 1 | 2 | 0 | 0 | 79 | 79 |
| 040131042183 | Yes | 1656 | 1242 | 753 | 11 | 37 | 6 | 0 | 66 | 294 |
| 040131042191 | No | 2306 | 1878 | 382 | 165 | 36 | 29 | 9 | 98 | 91 |
| 040131042192 | No | 1600 | 1353 | 395 | 41 | 15 | 11 | 0 | 23 | 157 |
| 040131042211 | Yes | 1633 | 632 | 882 | 40 | 291 | 89 | 0 | 290 | 291 |
| 040131042212 | No | 1420 | 1102 | 275 | 14 | 20 | 71 | 0 | 134 | 79 |
| 040131042213 | No | 918 | 816 | 127 | 26 | 0 | 40 | 0 | 0 | 36 |
| 040131042214 | No | 1617 | 1484 | 272 | 35 | 8 | 56 | 0 | 2 | 32 |
| 040131042221 | No | 1642 | 1115 | 325 | 0 | 0 | 79 | 0 | 92 | 356 |
| 040131042222 | No | 1330 | 1167 | 347 | 42 | 0 | 27 | 0 | 54 | 40 |
| 040131042223 | Yes | 1942 | 1028 | 980 | 5 | 0 | 69 | 0 | 196 | 644 |
| 040131042224 | Yes | 2188 | 1072 | 686 | 286 | 0 | 136 | 0 | 34 | 660 |
| 040131042231 | No | 972 | 610 | 267 | 4 | 18 | 12 | 0 | 72 | 256 |
| 040131042232 | No | 1243 | 875 | 238 | 0 | 0 | 23 | 0 | 206 | 139 |
| 040131042241 | No | 683 | 415 | 78 | 225 | 10 | 33 | 0 | 0 | 0 |
| 040131042242 | No | 1912 | 1543 | 532 | 0 | 1 | 68 | 0 | 147 | 153 |
| 040131042243 | Yes | 1971 | 1132 | 666 | 165 | 35 | 51 | 0 | 349 | 239 |
| 040131042244 | No | 1811 | 1600 | 428 | 0 | 0 | 3 | 0 | 0 | |
| 040131042251 | No | 1932 | 1593 | 389 | 25 | 11 | 0 | 0 | 0 | |
| 040131042252 | No | 1012 | 861 | 205 | 0 | 0 | 28 | 0 | 54 | 69 |
| 040131042253 | No | 685 | 617 | 11 | 0 | 0 | 57 | 0 | 11 | 0 |
| 040131042261 | No | 1103 | 843 | 194 | 158 | 0 | 0 | 0 | 11 | 90 |
| 040131042262 | No | 1103 | 1077 | 230 | 0 | 7 | 0 | 0 | 134 | 22 |
| 040131042263 | No | 572 | 475 | 41 | 0 | 57 | 0 | 0 | 11 | 22 |
| 040131042263 | No | 1258 | 1106 | 389 | 0 | 0 | 11 | 0 | 0 | 141 |
| 040131042204 | No | 1238 | 100 | 131 | 22 | 0 | 25 | 0 | 117 | 38 |
| 040131042271 040131042272 | Yes | 834 | 446 | 405 | 22 28 | 0 | 23 8 | 11 | 65 | 276 |
| 040131042272 | Yes | 2248 | 1696 | 1298 | 37 | 0 | 26 | 11 | 155 | 322 |
| | | | | | 37 8 | - | | 0 | | |
| 040131043012 | No | 1707 | 1465 | 402 | | 22 | 25 | | 18 | 169 |
| 040131043021 | No | 1552 | 1214 | 430 | 100 | 0 | 36 | 0 | 127 | 75 |
| 040131043022 | Yes | 2357 | 1053 | 604 | 420 | 308 | 28 | 25 | 156 | |
| 040131044011 | Yes | 2987 | 1545 | 1905 | 0 | 511 | 0 | 0 | 85 | |
| 040131044012 | Yes | 1172 | 646 | 480 | 16 | 111 | 0 | 0 | 334 | |
| 040131044013 | No | 1392 | 1185 | 114 | 197 | 10 | 0 | 0 | 0 | |
| 040131044021 | No | 558 | 494 | 75 | 0 | 41 | 11 | 0 | 0 | |
| 040131044022 | Yes | 1916 | 189 | 387 | 863 | 0 | 422 | 27 | 134 | |
| 040131045011 | Yes | 1068 | 647 | 606 | 63 | 64 | 0 | 0 | 169 | 125 |
| 040131045012 | Yes | 1355 | 531 | 712 | 196 | 49 | 0 | 8 | 241 | |
| 040131045013 | Yes | 1647 | 742 | 797 | 112 | 39 | 52 | 0 | 63 | |
| 040131045021 | Yes | 1651 | 1049 | 802 | 79 | 35 | 0 | 0 | 197 | |
| 040131045022 | Yes | 2126 | 1038 | 1089 | 143 | 213 | 0 | 0 | 371 | 361 |
| 040131045023 | Yes | 1799 | 596 | 936 | 443 | 47 | 17 | 0 | 444 | 252 |
| 040131046001 | No | 2051 | 1289 | 234 | 307 | 207 | 41 | 0 | 17 | 190 |
| 040131046002 | Yes | 1186 | 589 | 619 | 62 | 19 | 8 | 0 | 283 | 225 |
| 040131046003 | Yes | 719 | 323 | 404 | 0 | 15 | 5 | 0 | 34 | 342 |
| 040131047011 | Yes | 1434 | 915 | 926 | 93 | 50 | 0 | 0 | 329 | 47 |
| 040131047012 | No | 933 | 855 | 52 | 11 | 0 | 27 | 0 | 0 | 40 |
| 040131047013 | No | 577 | 510 | 45 | 23 | 15 | 0 | 7 | 11 | 11 |
| 04010104/010 | | 780 | 510 | 416 | 18 | 111 | 0 | 34 | 97 | 10 |
| 040131047013 | Yes | 700 | | | | | | | | |
| | Yes | 734 | 337 | 387 | 0 | 9 | 0 | 22 | 105 | 261 |
| 040131047021 | | | | 387 815 | 0 117 | 9 149 | 0 | 22 0 | 105 263 | |
| 040131047021 040131047022 | Yes | 734 | 337 | | | | | | | 324 |

| | Minority | | | | | | | | | |
|--------------|---------------------|--------------------|-------|-----------------------|-------------------|--------------------|----------|--------------------|-------|----------|
| GEO ID | Above Average %? | Total | White | Hispanic or Latino | Black | American Indian | Asian | Native Hawaiian | Other | TwoRaces |
| 040131048012 | %r No | Population 1439 | 1114 | 400 | ыаск 14 | 19 | Asian 11 | nawalian 0 | 24 | 257 |
| 040131048012 | No | 1439 | 1114 | 193 | 14 | 0 | 1 | 0 | 0 | 66 |
| 040131048021 | No | 1234 | 1069 | 193 | 84 | 26 | 15 | 11 | 233 | 65 |
| 040131048022 | No | 1503 | 1365 | 50 | 0 | 0 | 24 | 29 | 233 | 115 |
| 040131048023 | No | 875 | 658 | 20 | 172 | 0 | 0 | 0 | 20 | 25 |
| 040131048025 | No | 437 | 272 | 64 | 0 | 47 | 15 | 0 | 26 | 77 |
| 040131049001 | No | 1102 | 975 | 314 | 0 | 0 | 6 | 0 | 0 | 121 |
| 040131049002 | No | 1102 | 965 | 108 | 28 | 0 | 81 | 0 | 0 | 36 |
| 040131049003 | No | 482 | 464 | 100 | 7 | 0 | 3 | 0 | 0 | 8 |
| 040131049004 | No | 1356 | 1257 | 171 | 0 | 0 | 32 | 0 | 0 | 67 |
| 040131050021 | No | 756 | 725 | 138 | 9 | 0 | 0 | 0 | 0 | 22 |
| 040131050022 | No | 1708 | 1576 | 162 | 0 | 0 | 0 | 0 | 18 | 114 |
| 040131050031 | No | 2402 | 2163 | 203 | 8 | 0 | 56 | 0 | 102 | 73 |
| 040131050032 | No | 1557 | 1268 | 31 | 0 | 7 | 111 | 27 | 0 | 144 |
| 040131050041 | No | 1440 | 1157 | 113 | 0 | 0 | 141 | 0 | 54 | 88 |
| 040131050042 | No | 883 | 793 | 60 | 0 | 0 | 12 | 0 | 0 | 78 |
| 040131050043 | Yes | 1232 | 743 | 441 | 0 | 0 | 42 | 0 | 0 | 447 |
| 040131051011 | No | 880 | 760 | 0 | 40 | 7 | 12 | 0 | 0 | 61 |
| 040131051012 | No | 2118 | 1666 | 172 | 29 | 0 | 29 | 0 | 74 | 320 |
| 040131051013 | No | 1301 | 1204 | 61 | 5 | 17 | 0 | 0 | 17 | 58 |
| 040131051021 | No | 632 | 568 | 64 | 0 | 0 | 0 | 0 | 0 | 64 |
| 040131051022 | No | 1719 | 1440 | 72 | 40 | 0 | 6 | 0 | 0 | 233 |
| 040131051023 | No | 1185 | 868 | 54 | 0 | 12 | 145 | 25 | 38 | 97 |
| 040131051024 | No | 1151 | 985 | 215 | 0 | 3 | 13 | 0 | 96 | 54 |
| 040131051031 | No | 607 | 607 | 17 | 0 | 0 | 0 | 0 | 0 | 0 |
| 040131051032 | No | 381 | 370 | 21 | 0 | 0 | 11 | 0 | 0 | 0 |
| 040131051033 | No | 1981 | 1329 | 294 | 3 | 54 | 49 | 425 | 96 | 25 |
| 040131052001 | No | 736 | 551 | 119 | 0 | 0 | 50 | 0 | 64 | 71 |
| 040131052002 | No | 1702 | 1578 | 283 | 39 | 16 | 13 | 0 | 56 | 0 |
| 040131052003 | No | 1333 | 856 | 271 | 176 | 0 | 0 | 0 | 149 | 152 |
| 040131052004 | Yes | 2488 | 1081 | 1155 | 421 | 458 | 0 | 45 | 200 | 283 |
| 040131053001 | No | 1305 | 1177 | 293 | 3 | 0 | 58 | 0 | 0 | 67 |
| 040131053002 | Yes | 2316 | 1179 | 1438 | 36 | 0 | 31 | 0 | 295 | 775 |
| 040131053003 | No | 1247 | 1158 | 186 | 0 | 15 | 10 | 0 | 5 | 59 |
| 040131054001 | No | 1231 | 995 | 175 | 127 | 0 | 0 | 0 | 12 | 97 |
| 040131054002 | No | 1186 | 788 | 326 | 59 | 0 | 0 | 0 | 145 | 194 |
| 040131054003 | Yes | 1260 | 800 | 405 | 73 | 80 | 19 | 0 | 77 | 211 |
| 040131055011 | Yes | 1335 | 636 | 577 | 197 | 34 | 78 | 0 | 139 | 251 |
| 040131055012 | Yes | 968 | 527 | 351 | 86 | 24 | 32 | 0 | 125 | 174 |
| 040131055021 | Yes | 824 | 369 | 210 | 242 | 25 | 20 | 23 | 49 | 96 |
| 040131055022 | Yes | 1041 | 327 | 102 | 386 | 102 | 83 | 0 | 22 | 121 |
| 040131055031 | Yes | 527 | 215 | 121 | 148 | 74 | 0 | 0 | 84 | 6 |
| 040131055032 | Yes | 3598 | 1660 | 1265 | 631 | 159 | 11 | 0 | 260 | 877 |
| 040131056011 | Yes | 2657 | 946 | 1980 | 80 | 77 | 0 | 0 | 361 | 1193 |
| 040131056012 | No | 1404 | 1012 | 452 | 0 | 0 | 125 | 0 | 60 | 207 |
| 040131056021 | Yes | 1504 | 942 | 590 | 44 | 0 | 0 | 0 | 409 | 109 |
| 040131056022 | Yes | 2040 | 950 | 922 | 538 | 45 | 132 | 0 | 130 | 245 |
| 040131056023 | Yes | 2855 | 1186 | 783 | 875 | 17 | 22 | 0 | 431 | 324 |
| 040131057011 | Yes | 1574 | 934 | 637 | 23 | 91 | 88 | 0 | 137 | 301 |
| 040131057012 | Yes | 1920 | 1075 | 1064 | 19 | 381 | 103 | 0 | 89 | 253 |
| 040131057021 | Yes | 2595 | 1633 | 1238 | 58 | 100 | 90 | 0 | 234 | 480 |
| 040131057022 | Yes | 1692 | 873 | 890 | 87 | 27 | 0 | 0 | 85 | 620 |
| 040131058001 | Yes | 1710 | 878 | 832 | 0 | 4 | 0 | 0 | 158 | 670 |
| 040131058002 | Yes | 1517 | 437 | 904 | 0 | 0 | 225 | 0 | 424 | 431 |
| 040131058003 | Yes | 1628 | 750 | 1099 | 0 | 0 | 157 | 14 | 220 | 487 |
| 040131058004 | Yes | 1418 | 692 | 712 | 0 | 36 | 82 | 0 | 283 | 325 |
| 040131059001 | Yes | 2076 | 1274 | 1137 | 158 | 18 | 17 | 0 | 235 | 374 |
| 040131059002 | Yes | 1499 | 803 | 615 | 330 | 0 | 19 | 17 | 102 | 228 |
| 040131059003 | Yes | 1785 | 985 | 493 | 192 | 0 | 176 | 23 | 89 | 320 |
| 040131060011 | Yes | 1856 | 785 | 1037 | 170 | 161 | 0 | 2 | 294 | 444 |
| 040131060021 | Yes | 1711 | 730 | 575 | 177 | 12 | 48 | 0 | 258 | 486 |
| 040131060022 | Yes | 892 | 556 | 278 | 27 | 22 | 0 | 0 | 23 | 264 |

| Defilis 00001 Yes 1278 614 1395 438 97 0 0 277 63 0013106010 No 1094 1005 77 64 00 10 0 0 0 0013106102 Yes 1277 645 00 100 10 15 26 52 0013106102 No 1287 1287 128 22 23 0 0 0 12 00131061020 No 1287 1287 128 22 23 0 0 12 0013106201 No 1555 1219 224 133 20 29 0 0 23 0013106301 No 1712 1513 32 120 0 32 0 0 32 0 0 123 121 0 141 0 0 123 121 0 131 121 0 131 121 0 <th></th> <th>Minority Above Average</th> <th>Total</th> <th></th> <th>Hispanic or</th> <th></th> <th>American</th> <th></th> <th>Native</th> <th></th> <th></th> | | Minority Above Average | Total | | Hispanic or | | American | | Native | | |
|----------------------------------------------------------------------------------------------------------------------------------------------------------------------------------------------------------------------------------------------------------------------------------------------------------------------------------------------------------------------------------------------------------------------------------------------------------------------------------------------------------------------------------------------------------------------------------------------------------------------------------------------------------------------------------------------------------------------------------------------------------------------------------------------------------------------------------------------------------------------------------------------------------------------------------------------------------------------------------------------------------------------------------------------------------------------------------------------------------------------------------------------------------------------------------------------------------------------------------------------------------------------------------------------------------------------|--------------|---------------------------|------------|-------|-------------|-------|----------|-------|----------|-------|------------------|
| Obd13106002 Ym 1778 691 919 84 279 0 0 0 0 0 0 0 0 0 0 0 0 0 0 0 0 0 0 0 0 0 0 0 0 0 0 0 0 0 0 0 0 0 0 0 0 0 0 0 0 0 0 0 0 0 0 0 0 0 0 0 0 0 0 0 0 0 0 0 0 0 0 0 0 0 0 0 0 0 0 0 0 0 0 0 0 0 0 0 0 0 0 0 0 0 0 0 0 0 0 0 0 0 0 0 0 0 <th0< th=""> <th0< th=""></th0<></th0<> | GEO ID | %? | Population | White | Latino | Black | Indian | Asian | Hawaiian | Other | TwoRaces |
| No. No. 1004 1003 73 00 0 00 00 00 00 0403104003 No. 938 6.03 244 6.00 0 449 0.0 0.0 0.0 0403104003 No. 1928 1.01 29 5.2 2.3 0.0 0.0 0.0 0403104003 No. 1.556 1.219 2.14 1.3 0.0 0.0 0.0 0.0 0.0 0.0 0.0 0.0 0.0 0.0 0.0 0.0 0.0 0.0 0.0 0.0 0.0 0.0 0.0 0.0 0.0 0.0 0.0 0.0 0.0 0.0 0.0 0.0 0.0 0.0 0.0 0.0 0.0 0.0 0.0 0.0 0.0 0.0 0.0 0.0 0.0 0.0 0.0 0.0 0.0 0.0 0.0 0.0 0.0 0.0 0.0 0.0 0.0 0.0 0.0 | | | | | | | | | | | 345 |
| De0131061002 Ne 157 775 483 00 0 170 137 26 57 000131061004 No 1287 1067 223 2 2 3 00 0 12 000131061005 No 1287 1067 231 22 2 3 00 0 1 000131061005 No 1556 1279 174 13 00 22 00 00 2 000131063005 No 1579 1173 327 13 28 00 196 12 0 120 00 120 00 120 00 120 00 120 00 120 00 120 00 120 00 120 00 120 00 120 00 120 00 120 00 120 00 120 00 120 00 120 00 120 00 120 00 120 | | | | | | | | | | | 627 |
| 0p0.11001000 No 9.98 6.62 9.244 6.00 0.9 9.49 0.00 0.0 0p0.11001000 No 9.79 8.46 0.10 2.29 2.33 0.0 0.0 0p0.11001000 No 1556 1.279 1.213 2.21 1.33 0.0 2.29 0.0 0.0 1.22 0p0.11005000 No 1.579 1.173 3.27 1.3 3.28 0.0 0.0 1.23 0p0.11005000 No 1.579 1.173 3.27 1.3 3.22 0.0 0.3 1.00 0.20 0p0.131050001 No 1.324 1.35 0.1 3.1 1.00 1.23 1.00 0p0.13105001 No 1.224 1.919 3.55 1.01 3.1 1.00 1.01 1.01 1.010 1.010 1.010 1.010 1.010 1.010 1.010 1.010 1.010 1.010 1.010 1.010 1.010 1.010 | | | | | | | - | - | | | 91 |
| De0131001004 No 1227 1077 223 2 2 3 0 0 1 D00131061005 No 1384 1579 194 24 3 222 00 00 D00131062002 No 1356 1229 13 202 3 222 00 100 22 D00131062002 No 1579 1173 232 13 28 00 02 2003105300 No 1677 485 0 134 3 225 00 190 101 2003105300 No 1647 485 133 120 00 141 100 100 130 100 0 141 100 130 100 140 100 130 100 141 100 130 100 100 100 100 100 100 100 100 100 100 100 100 100 100 100 100 100 | | | | | | - | | | | | 561 |
| 0H021105000 NO 979 846 010 279 52 52 00 0 0H0311052002 NO 1556 1219 214 13 0 29 0 0 2 0H0311052002 NO 1556 1219 214 13 0 0 0 2 0H0311053003 NO 1272 163 36 6 0 19 0 2 0 0 0H0311056003 NO 1248 137 80 153 2 0 0 155 1 0H0311056001 NO 1248 137 188 138 100 100 155 1 0 0 155 1 0 0 155 1 0 0 155 1 0 0 155 1 0 0 155 1 0 0 155 1 0 0 0 0 0 0 < | | | | | | | - | | | - | 196 |
| DAD131620001 No 1356 12/9 13/9 13/9 12/9 13/9 13/9 12/9 13/9 13/9 12/9 13/9 13/9 12/9 13/9 13/9 12/9 13/9 12/9 13/9 13/9 13/9 13/9 13/9 13/9 13/9 13/9 13/9 13/9 13/9 13/9 13/9 13/9 13/9 13/9 13/9 13/9 13/9 13/9 13/9 13/9 13/9 13/9 13/9 13/9 13/9 13/9 13/9 13/9 13/9 13/9 13/9 13/9 13/9 13/9 13/9 13/9 13/9 13/9 13/9 13/9 13/9 13/9 13/9 13/9 13/9 13/9 13/9 13/9 13/9 13/9 13/9 13/9 13/9 13/9 13/9 13/9 13/9 13/9 13/9 13/9 13/9 13/9 13/9 13/9 13/9 13/9 13/9 13/9 13/9 | | | | | | | | | | - | 193 |
| DotaliseQu02 No 1558 1219 214 13 0 29 00 0 2 D0131063001 No 1737 1173 327 13 328 0 0 323 1 D0131063001 No 1647 1653 36 6 0 57 0 32 1 D0131063001 No 1642 1630 13 13 12 0 144 D0131064002 No 1244 1107 030 134 13 100 163 1 1 D0131056012 No 1372 113 110 117 13 22 11 10 0 153 110 10 D0131050012 No 1382 1102 117 13 123 141 16 10 0 130 D0131050712 No 1383 144 239 50 23 13 13 141 10< | | | | | - | - | | - | - | - | 0 |
| DND11169000 No 1173 327 113 328 0 0 199 1 DND11169001 No 667 485 0 134 3 25 0 0 0 DND1169001 No 142 980 959 0.5 13 12 0 44 DND1169001 No 120 1157 80 1.5 1.0 0.0 1.5 1.0 0.0 1.5 1.0 0.0 1.5 1.0 0.0 1.5 1.0 0.0 1.5 1.0 0.0 1.5 1.0 0.0 1.5 1.0 0.0 1.0 0.0 1.0 0.0 1.0 0.0 1.0 0.0 1.0 0.0 1.0 0.0 1.0 0.0 1.0 0.0 1.0 0.0 1.0 0.0 1.0 0.0 1.0 0.0 1.0 0.0 1.0 0.0 1.0 0.0 1.0 0.0 1.0 0.0 | | | | | | | | | - | | 100 295 |
| D013103000No17121613366097032D013103000No1449409401543201281D013104000No12431170392344015601151D013104001No12701488355401381006601551D013105001No127014803554013810068800552D013105002No14711017383100688005522D013105021No1382112021779016811610100100100100100100100100100100100100100100100100100100100100100100100100100100100100100100100100100100100100100100100100100100100100100100100100100100100100100100100100100100100100100100100100100100100100100100100100100100100100100100100100100100100100100100< | | | | | | - | - | | - | - | 172 |
| D0131063001 NN 647 448 0 1342 3 25 0 0 D0131064001 NN 1342 1157 80 155 13 12 0 1415 D0131064001 NN 2017 1700 392 34 0 55 0 0 155 1 D0131065012 NN 1275 1700 392 34 0 55 0 0 156 0 151 1 D0131050021 NN 1245 110 217 9 0 174 0 0 33 124 0 134 134 134 134 134 134 134 134 134 134 134 134 134 134 134 134 134 134 134 134 134 134 134 134 134 134 134 134 134 134 134 134 134 134 < | | | | | | | | - | | | 4 |
| D0113106001 No 1342 990 199 199 191 0 123 D0131060001 No 2017 1700 392 34 0 55 0 115 1 D013106001 No 1700 1748 355 40 13 100 0 65 0 115 1 D013106001 No 1741 1017 383 100 86 0 0 55 0 0 130 0 130 0 130 0 130 0 130 0 130 0 130 0 130 0 130 0 130 0 130 0 130 0 130 0 130 0 130 130 130 130 130 130 130 130 14 0 0 130 130 130 140 130 130 140 130 130 140 130 | | - | | | | - | - | | | - | |
| D013106000 No 1248 1157 80 15 113 121 0 141 D013106001 No 2017 1700 92 44 0 55 0 115 1 D013106001 No 1265 115 164 9 74 00 55 7 D013106002 No 1332 1100 217 9 0 174 0 53 7 D013106002 No 1382 1100 221 20 0 140 0 53 7 D013106002 No 2031 1763 429 41 16 6 0 13 100 14 10 0 9 3 0013106703 Yes 979 58 63 33 41 10 0 9 3 0 135 10 0 135 13 0 135 13 0 117 13 10 < | | - | | | - | | - | | | - | 61 |
| D0013106002 No 2007 1700 392 344 O 56 O 115 1 D00131065012 No 1245 919 185 641 9 74 00 956 D00131065021 No 1471 1010 383 100 8 80 0 95 0 1010 0013105021 No 1332 1120 217 9 0 114 00 95 0 0013105001 No 1332 1170 1163 429 41 16 16 0 110 0 003105001 No 1165 63 933 128 40 0 0 95 300 0013105011 Yes 133 592 56 413 71 0 0 0 135 0 134 100 100 136 10 110 110 110 110 110 110 110 110 110 110 110< | | | | | | | - | - | | | 10 |
| 00131065011 No 1790 188 355 400 131 010 0 556 040131065021 No 1245 919 183 110 6 880 0.0 52 2 040131065021 No 1382 1100 217 9 0.0 1741 0 55 1 0.0 35 0.0 040131065001 No 2011 1753 429 411 116 16 0 110 0 0.0 0.0 0.0 0.0 0.0 0.0 0.0 0.0 0.0 0.0 0.0 0.0 0.0 0.0 0.0 0.0 0.0 0.0 0.0 0.0 0.0 0.0 0.0 0.0 0.0 0.0 0.0 0.0 0.0 0.0 0.0 0.0 0.0 0.0 0.0 0.0 0.0 0.0 0.0 0.0 0.0 0.0 0.0 0.0 0.0 0.0 0.0 | | | | | | | | | | | 112 |
| D0013065012 No 1245 919 185 811 9 74 0 91 D40131065021 No 1471 1012 383 100 8 80 0 52 2 D40131065023 No 1338 166 189 26 11 20 0 35 3 D40131065002 No 1358 144 293 15 51 21 0 44 0 53 34 D40131065001 Yes 153 52 56 421 71 0 0 55 1 D40131067012 Yes 153 53 22 64 123 41 10 0 55 10 D40131067013 Yes 129 648 99 64 0 127 22 125 50 137 24 0 6 3 0 141 0 6 3 0 144 0 | | | | | | - | - | | | | 93 |
| 004033065022 No 1382 1120 217 9 0 174 0 5 040131065023 No 839 662 189 26 11 20 0 35 040131066002 No 1638 1444 293 15 51 121 0 44 10 040131066002 Yes 1533 526 421 71 0 66 0 33 04013106701 Yes 1533 566 421 71 0 66 0 55 11 04013106701 No 1229 942 268 423 0 48 0 28 29 0 147 20 0 14 0 15 10 0013106011 Yes 1217 70 67 287 0 127 20 0 147 20 0 14 0 16 013106011 Yes 1215 616 704 | | | | | | 81 | | | 0 | | 71 |
| 000131065003 No 2839 662 189 26 111 200 0.0 35 040131066001 No 2011 1763 4293 411 166 110 0 110 040131067011 Yes 2037 1066 639 339 128 400 0 55 1 040131067012 Yes 1593 556 6414 40 66 60 35 30 040131067012 Yes 1263 648 131 610 64 43 0 64 43 0 64 040131067012 Yes 1263 649 70 64 73 64 73 64 73 744 70 73 74 73 74 73 74 73 74 73 74 73 74 73 74 73 74 73 74 73 74 73 74 73 74 73 | 040131065021 | No | 1471 | 1017 | 383 | 100 | 8 | 80 | 0 | 52 | 214 |
| 040131066001 No 1211 1763 429 411 161 161 0 110 040131066002 No 1638 144 293 155 51 21 00 4 1 040131067012 Yes 1543 592 566 421 71 00 0 51 33 040131067013 Yes 979 598 406 124 0 66 0 55 14 040131067013 Yes 1263 585 493 0 44 43 0 25 15 040131067013 Yes 1217 1013 109 50 28 19 0 44 0 127 2 040131068012 Yes 2125 646 704 148 139 00 30 0 129 64 0 0 0 0 0 0 0 0 0 0 0 0 <t< td=""><td></td><td></td><td></td><td></td><td></td><td></td><td></td><td></td><td></td><td></td><td>74</td></t<> | | | | | | | | | | | 74 |
| OACH31065002 No 1638 1444 293 15 51 21 0 44 1 040131067011 Yes 2037 1066 639 333 228 40 0 59 3 040131067013 Yes 179 598 406 174 0 68 0 35 11 040131067013 Yes 1263 858 493 0 44 43 0 28 22 040131067011 Yes 1217 1013 109 50 28 19 0 14 24 0 127 22 0013106011 Yes 1215 600 1193 437 67 287 0 129 10 0013106013 No 715 222 52 50 37 24 0 30 0 129 10 0013106013 No 008 552 16 30 5 0 0 37 28 <td>040131065023</td> <td>No</td> <td>839</td> <td>662</td> <td>189</td> <td>26</td> <td>11</td> <td>20</td> <td>0</td> <td>35</td> <td>85</td> | 040131065023 | No | 839 | 662 | 189 | 26 | 11 | 20 | 0 | 35 | 85 |
| 940131067011 Yes 2037 1066 6.39 939 128 40 0 59 3 940131067012 Yes 1543 592 566 421 71 0 0 91 3 900131067013 Yes 797 588 406 114 0 668 0 35 1 900131067013 Yes 1220 942 268 123 44 10 0 68 0 28 22 900131067012 Yes 1241 789 967 66 99 64 0 127 2 900131068012 Yes 1292 666 706 118 7 49 0 76 3 900131068012 Yes 1292 666 766 118 7 49 0 76 3 900131068012 Yes 1292 666 766 118 7 72 0 33 <td< td=""><td>040131066001</td><td>No</td><td>2011</td><td>1763</td><td>429</td><td>41</td><td>16</td><td>16</td><td>0</td><td>110</td><td>65</td></td<> | 040131066001 | No | 2011 | 1763 | 429 | 41 | 16 | 16 | 0 | 110 | 65 |
| 040131067013 Yes 979 988 406 174 0 66 0 35 1 040131067013 Nes 979 988 406 174 0 66 0 35 1 040131067013 Nes 1220 942 268 123 414 10 0 56 1 040131067032 Nes 1271 1013 109 56 99 64 0 127 2 040131068012 Yes 1421 789 967 66 99 64 0 127 2 040131068012 Yes 1292 646 704 148 11 39 00 30 44 040131068021 Yes 1292 646 704 148 11 39 0 30 44 040131068021 Yes 1292 646 704 148 11 39 0 30 9 040131068021 Yes 1202 616 645 0 0 55 0 0 37 24 0 37 33 040131069001 Yes 1284 484 128 144 139 | 040131066002 | No | 1638 | 1444 | 293 | 15 | 51 | 21 | 0 | 4 | 103 |
| 04013106701 Yes 979 598 406 174 0 68 0 35 1 040131067021 No 1290 942 268 123 41 10 0 55 2 040131067021 No 1177 1013 109 50 28 19 0 44 43 0 24 0 040131068012 Yes 1212 789 967 66 99 64 0 195 100 040131068012 Yes 1215 610 1183 437 647 49 0 30 44 040131068023 Yes 1215 617 649 118 7 49 0 30 46 040131068023 Nes 1215 6165 0 0 5 0 0 35 50 001 239 84 040131069004 Yes 1227 646 139 272 <td< td=""><td>040131067011</td><td>Yes</td><td>2037</td><td>1066</td><td>639</td><td>393</td><td>128</td><td>40</td><td>0</td><td>59</td><td>351</td></td<> | 040131067011 | Yes | 2037 | 1066 | 639 | 393 | 128 | 40 | 0 | 59 | 351 |
| 040131067021 No 1290 942 268 123 441 100 00 56 11 040131067031 Ves 1263 888 493 0 444 43 0 28 22 040131068011 Ves 1142 789 967 666 99 64 00 127 200 040131068012 Ves 2514 500 1139 433 67 286 0 129 0 130 040131068021 Ves 1212 646 704 148 11 9 0 63 0 0 130 0 140 0 30 0 140 040131068023 No 808 552 116 231 63 0 35 63 0 33 0 33 040131069001 Ves 2023 660 1365 0 07 282 0 233 44 0401 | 040131067012 | Yes | 1543 | 592 | 586 | 421 | 71 | 0 | 0 | 91 | 368 |
| 040131067031 Yes 1263 858 443 0 44 43 0 28 22 040131067032 No 1177 1013 109 50 28 19 0 44 7 040131068012 Yes 1231 600 1193 437 67 287 00 195 100 040131068012 Yes 1225 617 649 118 74 90 76 33 040131068023 Yes 1225 617 649 118 74 90 76 33 040131069001 Yes 1027 666 63 0 53 0 33 0 44 300 44 300 44 300 44 300 44 300 44 300 44 300 44 300 44 300 44 300 44 300 44 300 44 300 44 300 44 300 44 300 44 300 44 300 44 300 | 040131067013 | Yes | 979 | 598 | 406 | 174 | 0 | 68 | 0 | 35 | 104 |
| 040131067032 No 1177 1013 109 50 28 19 0 4 040131068011 Yes 1421 789 967 66 99 64 0 127 2 040131068013 Yes 2124 500 1133 437 67 227 0 29 11 040131068021 Yes 1222 646 704 448 11 39 0 30 4 040131068022 Yes 1225 617 649 148 7 49 0 30 4 040131068021 Yes 1027 666 645 0 0 54 0 30 4 040131069002 Yes 2033 960 1365 0 0 239 55 040131069003 Yes 1884 848 1028 0 35 543 0 264 10 040131069004 Yes 1884 848 1028 0 77 222 0 239 55 040131070011 No 2404 1855 786 0 0 0 249 5 040131070021 Yes < | 040131067021 | No | 1290 | 942 | 268 | | | 10 | | | 118 |
| 040131068011 Yes 1421 789 967 66 99 64 0 127 2 040131068012 Yes 2514 500 1193 437 67 287 0 195 100 040131068021 Yes 1292 646 704 148 11 39 0 30 44 040131068021 Yes 1215 617 649 118 7 49 0 76 3 040131068021 Yes 1027 606 645 0 00 54 0 300 249 300 305 50 000 237 606 645 0 0 3 00 305 53 00 239 64 40131069001 Yes 3266 2306 1366 0 37 0 29 53 600131070012 Yes 2217 842 1644 139 272 213 60013107011 Yes 306 | | | | | | | | | | | 290 |
| 040131068012 Yes 2514 500 1193 437 67 287 0 195 10 040131068013 No 771 522 225 50 37 24 0 29 14 04013106802 Yes 1215 647 649 118 7 49 0 76 3 04013106802 Yes 1215 647 649 118 7 49 0 76 3 04013106902 Yes 1027 666 60 0 55 0 0 29 8 040131069001 Yes 1284 848 1028 0 35 50 0 29 5 040131069004 Yes 3286 2306 1860 0 77 282 0 29 5 04013107001 No 2404 185 786 0 0 0 29 3 04013107001 Yes 1948 1162 1232 56 0 0 0 28 3 04013107001 Yes 1948 1162 1232 57 0 0 0 24 3 04013107001 | | | | | | | | - | | | 63 |
| 040131068013 No 771 522 225 50 37 24 00 29 11 040131068021 Yes 122 646 704 148 11 39 0 30 44 040131068023 No 808 552 116 231 8 0 33 00 30 00 30 00 30 00 30 00 30 00 30 00 30 00 30 00 30 00 30 00 30 00 30 00 30 00 30 00 30 00 30 00 30 00 30 00 30 00 30 00 30 00 30 00 30 00 30 30 30 30 30 30 30 30 30 30 30 30 30 30 30 30 30 30 30 30 <td></td> <td>276</td> | | | | | | | | | | | 276 |
| 040131068021 Yes 1292 646 704 148 11 39 00 30 44 04013106022 Yes 1215 617 649 118 7 49 00 30 0 04013106002 Yes 1027 666 645 0 0 54 0 300 200 040131069002 Yes 2033 960 1356 0 05 0 00 249 88 003 000 237 0 203 263 244 139 272 12 0 033 33 340 3413 33 340 333 340 343 343 344 343 343 343 343 343 343 343 343 343 343 343 343 343 343 343 343 343 343 343 343 343 343 343 343 343 343 343 343 <td></td> <td>1028</td> | | | | | | | | | | | 1028 |
| 040131068022 Yes 1215 617 649 118 7 49 0 76 040131068023 No 808 552 116 231 8 0 33 0 040131069001 Yes 1027 606 645 0 0 54 0 3305 040131069002 Yes 1884 848 1028 0 35 543 0 226 164 040131069004 Yes 3286 2306 1860 0 77 282 0 239 88 040131070012 Yes 2217 842 1644 139 272 12 0 363 55 040131070012 Yes 1906 1030 95 18 182 104 0 0 0 041 100 040131070012 Yes 1906 152 2595 70 0 0 0 36 3 3 3 | | | | | | | | | | | 109 |
| 040131068023 No 808 552 116 231 8 0 3 0 040131069001 Yes 1027 606 645 0 0 55 0 0 325 040131069003 Yes 2093 960 1356 0 55 0 0 239 860 040131069004 Yes 3286 2306 1860 0 77 282 0 299 55 04013107001 No 2404 1855 786 0 0 37 0 193 33 040131070021 Yes 2217 842 1644 139 272 12 0 33 53 040131070021 Yes 1948 1162 1232 56 0 0 0 0401 100 04013107012 Yes 2184 1433 1870 0 4 86 0 345 3 04013107102 | | | | | | | | | | | 418 |
| Q40131069001 Yes 1027 606 645 0 0 54 0 305 Q40131069002 Yes 1854 2033 960 1356 0 35 543 0 239 88 Q40131069003 Yes 1854 848 1028 0 35 543 0 264 11 Q40131070011 No 2266 1855 786 0 0 37 0 193 33 Q40131070021 Yes 217 842 1644 199 272 12 0 363 55 Q40131070021 Yes 1948 1162 1232 56 0 0 0 2233 44 Q40131070021 Yes 1948 1632 255 70 0 0 0 44 53 Q4013107021 Yes 1032 676 11 14 86 0 345 30 Q40131071021 | | | | | | | | | | | 348 14 |
| 040131069002 Yes 2093 960 1356 0 55 0 239 88 040131069003 Yes 1854 848 1028 0 355 543 0 229 55 04013107001 Yes 3286 2306 1860 0 77 282 0 29 53 040131070012 Yes 2217 842 1644 139 272 12 0 363 55 04013107001 Yes 1906 1030 950 18 182 104 0 242 30 04013107001 Yes 1906 1562 2595 70 00 0 0401 10 040131071012 Yes 1032 676 811 14 0 0 286 55 040131071021 Yes 1333 680 158 133 118 14 273 35 040131071021 Yes 2573 | | | | | | | | - | | - | 62 |
| 040131069003 Yes 1854 848 1028 0 355 543 0 264 1 040131069004 Yes 3286 2306 1860 0 77 282 0 29 55 04013107001 No 2404 1855 786 0 0 37 0 93 35 04013107001 Yes 1948 1162 1232 56 0 0 0 293 4 04013107002 Yes 1948 1162 1232 56 0 0 0 040 242 33 04013107102 Yes 3060 1562 2559 70 0 0 0 281 33 04013107102 Yes 2184 1433 1870 0 4 86 0 353 0 281 33 04013107102 Yes 1843 518 188 19 18 18 14 < | | | | | | | - | - | | | 839 |
| 040131069004Yes3286230618600772820295040131070011No24041855786003701933040131070012Yes21784216441392721203635040131070021Yes199610309501818210402934040131070021Yes1996103095018182104024233040131070021Yes30601562259570000034533040131071021Yes21841433187004486003453040131071021Yes253964815827518449705865504013107102Yes18435181381105912509051104013107202Yes77513369015031502232204013107202Yes22927241854233426303013333342633013334345032324434131734345343434343434343434343434343434343434343434343434 </td <td></td> <td></td> <td></td> <td></td> <td></td> <td></td> <td></td> <td>-</td> <td></td> <td></td> <td>164</td> | | | | | | | | - | | | 164 |
| No 2404 1855 786 0 3 3 193 3 040131070012 Yes 2217 842 1644 139 272 12 0 363 55 040131070021 Yes 1948 1162 1232 56 0 0 0 293 44 040131070021 Yes 1946 1030 950 18 182 104 0 242 33 040131071012 Yes 2184 1433 1870 0 4 86 0 345 33 040131071012 Yes 2184 1433 1870 0 4 86 0 345 3 040131071012 Yes 1032 676 811 14 0 0 0 281 5 3 04013107102 Yes 133 6180 158 98 13 1118 14 273 3 3 3 3 </td <td></td> <td>592</td> | | | | | | | | | | | 592 |
| 040131070012 Yes 2217 842 1644 139 272 12 0 363 55 040131070021 Yes 1948 1162 1232 56 0 0 0 293 44 040131070022 Yes 1906 1030 950 18 182 104 0 242 33 040131071021 Yes 2184 1433 1870 0 4 86 0 345 33 040131071021 Yes 1032 676 811 14 0 0 0 283 34 040131071023 Yes 1833 518 1381 105 9 125 0 905 11 34 040131071021 Nes 775 133 690 15 0 35 0 211 33 040131072021 Nes 2627 724 1854 233 42 63 153 0 221< | | | | | | - | | | | | 319 |
| Ves194811621232560002934404013107002Yes190610309501818210402423304013107101Yes306015622595700000410104013107102Yes218414331870048603453304013107102Yes218414331870048603453304013107102Yes253964815827518449705865704013107102Yes18435181381105912509051704013107102No23541749586981331181442733704013107201No235216321282003502113704013107202Yes262772418542334263036224404013107202Yes1526689808164531530224404013107302Yes152926813391690006175504013107303Yes159926813391690006175504013107401No122895630700006161404013107401 <td></td> <td>-</td> <td></td> <td></td> <td></td> <td>-</td> <td>272</td> <td>-</td> <td>0</td> <td></td> <td>589</td> | | - | | | | - | 272 | - | 0 | | 589 |
| Q40131071011 Yes 3060 1562 2595 70 00 00 00 401 00 040131071012 Yes 2184 1433 1870 0 4 866 0 345 33 040131071021 Yes 1032 676 811 14 0 0 0 281 281 040131071023 Yes 2539 648 1582 75 184 497 0 586 57 040131071023 Yes 1843 518 1381 105 9 125 0 955 11 040131072012 Yes 2354 1749 586 98 138 118 14 273 13 040131072012 Yes 2627 733 690 15 0 153 0 212 30 20 20 20 20 20 20 20 20 20 20 20 20 20 | | | | | | | | | | | 437 |
| 040131071012 Yes 2184 1433 1870 0 4 86 0 345 3 040131071021 Yes 1032 676 811 14 0 0 0 281 1 040131071022 Yes 2539 648 1582 75 184 497 0 586 5 040131071023 Yes 1843 518 1381 105 9 125 0 905 1 040131072012 Yes 775 133 690 153 0 35 0 211 33 040131072012 Yes 2627 724 1854 233 42 63 0 323 22 040131072022 Yes 2529 1632 1282 0 0 185 0 333 30 323 22 040131073002 Yes 1282 550 1006 65 43 50 00 0 | 040131070022 | Yes | 1906 | 1030 | 950 | 18 | 182 | 104 | 0 | 242 | 330 |
| 040131071021 Yes 1032 666 811 14 0 0 0 281 040131071022 Yes 2539 648 1582 75 184 497 0 586 55 040131071023 Yes 1183 518 1381 105 9 125 0 905 11 04013107201 No 2354 1749 586 98 133 118 118 114 273 2040 04013107201 Yes 2757 133 690 15 0 35 0 211 37 04013107202 Yes 2627 724 1854 233 42 63 0 801 77 04013107202 Yes 2292 1632 128 0 0 188 0 33 0 33 242 63 103 33 342 63 133 0 33 342 35 0 33 343 343 343 343 343 344 343 344 <t< td=""><td>040131071011</td><td>Yes</td><td>3060</td><td>1562</td><td>2595</td><td>70</td><td>0</td><td>0</td><td>0</td><td>401</td><td>1027</td></t<> | 040131071011 | Yes | 3060 | 1562 | 2595 | 70 | 0 | 0 | 0 | 401 | 1027 |
| 040131071022Yes2539648158277518844970058657040131071023Yes1843518138110591250905104013107201No23541749586981311118144273304013107202Yes775133660150350211304013107202Yes26277721854233426303603232204013107202Yes232916321282001850333333333333333333333333333333333333333333333333333333333333333333333333333333333333333333333333333333333333333333333333 | 040131071012 | Yes | 2184 | 1433 | 1870 | 0 | 4 | 86 | 0 | 345 | 316 |
| 040131071023Yes184351813811059125099051040131072011No2354174958698131181442733040131072012Yes77513366915035021133040131072021Yes2627724185423342630088077040131072022Yes239216321282001850032322040131073001Yes1526689808164531530030133040131073002Yes152925010066543500030133040131073003Yes1599268133916900006175504013107404Yes2423152916293460006175504013107401No1228956307054000161704013107401No12289563070540001617040131074013Yes6234142642900001617040131074013Yes1479840847791620001617040131074024Yes1379810859384055 <td>040131071021</td> <td>Yes</td> <td>1032</td> <td>676</td> <td>811</td> <td>14</td> <td>0</td> <td>0</td> <td>0</td> <td>281</td> <td>61</td> | 040131071021 | Yes | 1032 | 676 | 811 | 14 | 0 | 0 | 0 | 281 | 61 |
| 040131072011No23541749586981311814273343040131072012Yes77513369015035021133040131072021Yes2627724185423342663080177040131072022Yes23921632128200185032322040131072023Yes15266898081645315302244040131073001Yes12825501006654355030133040131073002Yes1599268133916900061755040131073003Yes1599268133916900006175504013107404No12289563070540006175504013107401No12289563070540006175504013107401No12289563070540006175504013107401No122895630705500163104013107401No122895630705500111601104013107401No623414 <td< td=""><td>040131071022</td><td>Yes</td><td>2539</td><td>648</td><td>1582</td><td>75</td><td>184</td><td>497</td><td>0</td><td>586</td><td>549</td></td<> | 040131071022 | Yes | 2539 | 648 | 1582 | 75 | 184 | 497 | 0 | 586 | 549 |
| 040131072012Yes77513369015035021133040131072021Yes2627772418542334263080177040131072022Yes23921632128200185032322040131073001Yes21526898081645315302244040131073002Yes12825501006654355030133040131073003Yes1599268133916900061755040131073004Yes2423152916293460006175504013107401No12289563070540006175504013107401No12289563070540006175504013107401No12289563070550001104013107401No1228956307055001104013107401No83059724814400016261104013107401Yes62341426429000011160141404013107402Yes13798408477916200 <td>040131071023</td> <td>Yes</td> <td>1843</td> <td>518</td> <td>1381</td> <td>105</td> <td>9</td> <td>125</td> <td>0</td> <td>905</td> <td>181</td> | 040131071023 | Yes | 1843 | 518 | 1381 | 105 | 9 | 125 | 0 | 905 | 181 |
| 040131072021Yes26277724185423344266308017704013107202Yes23921632128200185032322040131073001Yes15266898081645315302244040131073002Yes12825501006654355030133040131073003Yes1599268133916900006175040131073004Yes2423152916293460000617504013107401No212895633070540009404013107401No312835972481400001111111111111111111111111111111111111111111111111111111111111111111111111111111111111111 <td>040131072011</td> <td>No</td> <td>2354</td> <td>1749</td> <td>586</td> <td>98</td> <td>13</td> <td>118</td> <td>14</td> <td>273</td> <td>89</td> | 040131072011 | No | 2354 | 1749 | 586 | 98 | 13 | 118 | 14 | 273 | 89 |
| 040131072022Yes2392163212820018503232040131073001Yes1526668980816453153024040131073002Yes1282550100665435503013040131073003Yes159926813391690006175040131073004Yes2423152916293460009404013107401No12289563070540009404013107402No3335572481400001111111111111111111111111111111111111111111111111111111111111111111111111111111111111111111111111111111111 | 040131072012 | Yes | 775 | 133 | 690 | 15 | 0 | 35 | 0 | 211 | 381 |
| 040131073001 Yes 1156 6689 808 164 53 153 0 2 4 040131073002 Yes 1282 550 1006 655 43 55 0 301 30 30 30 30 30 30 30 30 30 30 30 30 30 30 30 30 30 30 30 30 30 30 30 30 30 30 30 30 30 30 30 30 30 30 30 30 30 30 30 30 30 30 30 30 30 30 30 30 30 30 30 30 30 30 30 30 30 30 30 30 30 30 30 30 30 30 30 30 30 30 30 30 30 30 30 30 30 30 | 040131072021 | Yes | 2627 | 724 | 1854 | 233 | 42 | 63 | 0 | 801 | 764 |
| 040131073002 Yes 1128 550 1006 665 433 5 0 301 331 040131073003 Yes 1599 268 1339 169 0 0 0 667 550 040131073004 Yes 2423 1529 1629 346 0 0 0 0 98 44 04013107401 No 1228 956 307 0 54 0 0 0 98 44 04013107401 No 1228 956 307 0 54 0 0 0 98 44 04013107401 No 333 557 248 14 0 0 0 0 1 1 04013107401 No 333 557 248 149 0 0 0 0 1 1 1 1 1 1 1 1 1 1 1 1 | 040131072022 | Yes | 2392 | 1632 | 1282 | 0 | 0 | 185 | 0 | 323 | 252 |
| 040131073003 Yes 1599 268 1339 169 0 0 0 617 55 040131073004 Yes 2423 1529 1629 346 0 0 0 0 98 44 040131074011 No 1228 956 307 0 54 0 0 0 98 44 040131074012 No 3830 597 248 14 0 0 0 0 16 256 11 040131074012 No 3830 597 248 14 0 0 0 0 0 16 26 11 040131074013 Yes 6623 444 264 29 0 0 0 0 0 16 0 16 16 16 16 16 16 16 16 16 16 16 16 16 16 16 16 16 16 | | Yes | | | | | | | 0 | 2 | 465 |
| O40131073004 Yes 2423 1529 1629 346 0 0 0 98 44 040131074011 No 1228 956 307 0 54 0 0 0 55 1 040131074012 No 3830 597 248 14 0 0 16 26 1 040131074012 No 3830 597 248 14 0 0 0 16 26 1 040131074013 Yes 6623 414 264 29 0 0 0 0 0 16 16 16 16 16 16 16 16 16 16 16 16 16 16 16 16 16 16 16 16 16 16 16 16 16 16 16 16 16 16 16 16 16 16 16 16 16 16 | | | | | | | | | | | 318 |
| 040131074011 No 1228 956 307 0 54 0 0 55 1 040131074012 No 830 597 248 14 0 0 16 26 1 040131074012 No 623 414 264 29 0 0 0 0 1 1 040131074013 Yes 623 414 264 29 0 0 0 0 1 1 1 1 1 1 1 1 1 1 1 1 1 1 1 1 1 1 1 1 1 1 1 1 1 1 1 1 1 1 1 1 1 1 1 1 1 1 1 1 1 1 1 1 1 1 1 1 1 1 1 1 1 1 1 1 <td></td> <td>545</td> | | | | | | | | | | | 545 |
| 040131074012 No 830 597 248 14 0 0 16 26 1 040131074013 Yes 623 414 264 29 0 0 0 0 0 1 0 0 0 0 0 1 0 0 0 0 0 0 1 0 0 0 0 0 0 1 0 0 0 0 0 0 0 1 0 0 0 0 0 0 0 0 0 0 0 0 0 0 0 0 0 0 0 0 0 0 0 0 0 0 0 0 0 0 0 0 0 0 0 0 0 0 0 0 0 0 0 0 0 0 0 0 0 0 0 0 0 | | | | | | | - | | | | 450 |
| 040131074013 Yes 623 414 264 29 0 0 0 0 1 040131074021 Yes 1479 840 847 79 162 0 0 48 3 040131074021 Yes 1379 810 859 384 0 55 0 0 1 040131074032 Yes 821 459 351 97 11 6 0 18 2 | | | | | | | | | | | 168 |
| 040131074021 Yes 1479 840 847 79 162 0 0 48 33 040131074031 Yes 1379 810 859 384 0 55 0 0 1 040131074032 Yes 821 459 351 97 11 6 0 18 2 | | | | | | | | | | | 177 |
| 040131074031 Yes 1379 810 859 384 0 55 0 0 1 040131074032 Yes 821 459 351 97 11 6 0 18 2 | | | | | | | | | | | 180 |
| 040131074032 Yes 821 459 351 97 11 6 0 18 2 | | | | | | | | | | | 350 |
| | | | | | | | | | | | 130 |
| 0401510/4041 Tes 1250 512 216 360 0 381 0 154 | | | | | | | | | | | 230 49 |
| | 040131074041 | Yes | 1256 | 312 | 216 | 360 | 0 | 381 | 0 | 154 | |

| obtenothenvalueothenistactistactistactothenistactothenistactothenistactothenistactothenistactothenistactothenistactistactistactistactistactistactistactistactistactistactistactistactistactistactistactistactistactistactistactistactistactistactistactistactistactistactistactistactistactistactistactistactistactistactistactistactistactistactistactistactistactistactistactistactistactistactistactistactistactistactistactistactistactistactistactistactistactistactistactistactistactistactistactistactistactistactistactistactistactistactistactistactistactistactistactistactistactistactistactistactistactistactistactistactistactistactistactistactistactistactistactistactistactistactistactistactistactistactistactistactistactistactistactistactistactistactistactistactistactistactistactistactistactistactistactistact <thi< th=""><th></th><th>Minority</th><th>_</th><th></th><th></th><th></th><th></th><th></th><th></th><th></th><th></th></thi<> | | Minority | _ | | | | | | | | |
|---------------------------------------------------------------------------------------------------------------------------------------------------------------------------------------------------------------------------------------------------------------------------------------------------------------------------------------------------------------------------------------------------------------------------------------------------------------------------------------------------------------------------------------------------------------------------------------------------------------------------------------------------------------------------------------------------------------------------------------------------------------------------------------------------------------------------------------------------------------------------------------------------------------------------------------------------------------------------------------------------------------------------------------------------------------------------------------------------------------------------------------------------------------------------------------------------------------------------------------------------------------------------------------------------------------------------|--------------|---------------|-------|--------|-------------|-------|----------|-------|--------|-------|------------------|
| No. 1001 954 85 0 0 0 0 0013107000 No 1361 1115 1194 36 4 33 00 39 0013107001 No 1361 1115 1194 36 4 33 0 39 00131070013 No 1338 1100 272 20 34 24 0 36 0 39 00131070013 No 1333 1100 272 20 9 30 0 0 120 0013107002 No 4346 0 0 0 0 0 0 0 0 0 0 0 0 0 0 0 0 0 0 0 0 0 0 0 0 0 0 0 0 0 0 0 0 0 0 0 0 0 0 0 0 0 0 | | Above Average | Total | W/hito | Hispanic or | Plack | American | Acian | Native | Other | TwoRaces |
| Dec)No110299899231544800100DOD11070001No6105203682403580320DOD12070021No6105201282403583030DOD12070021No1026110212020933000130DO121070021No1446100244928410032DO121070021No48055444300166034DO121070020No6825564400066034DO121077002No682556440000000DO121077002No6622222000000000DO13107003No67973912800000000000000000000000000000000000000000000000000000000000000000000000000000 </td <td></td> | | | | | | | | | | | |
| Den11Den11Den11Den11Den11Den11Den11Den11Den11Den11Den11Den11Den11Den11Den11Den11Den11Den11Den11Den11Den11Den11Den11Den11Den11Den11Den11Den11Den11Den11Den11Den11Den11Den11Den11Den11Den11Den11Den11Den11Den11Den11Den11Den11Den11Den11Den11Den11Den11Den11Den11Den11Den11Den11Den11Den11Den11Den11Den11Den11Den11Den11Den11Den11Den11Den11Den11Den11Den11Den11Den11Den11Den11Den11Den11Den11Den11Den11Den11Den11Den11Den11Den11Den11Den11Den11Den11Den11Den11Den11Den11Den11Den11Den11Den11Den11Den11Den11Den11Den11Den11Den11Den11Den11Den11Den11Den11Den11Den11Den11Den11Den11Den11Den11Den11Den11Den11Den11Den11Den11Den11Den11Den11Den11Den11Den11Den11Den11Den11Den11Den11Den11Den11Den11Den11Den11Den11Den11Den11Den11Den11 <thden11< th="">Den11Den11Den11D</thden11<> | | | | | | - | - | - | - | - | 38 |
| D0113070011 No 660 520 388 24 0 330 00 300 D01313070013 No 1094 806 172 63 15 44 0 95 D01313070021 No 1133 110 0 9 30 0 100 D0131307002 No 486 541 133 0 0 686 0 132 D0131307002 No 686 699 122 111 65 27 0 447 D0131077005 No 600 60 0 0 0 0 0 0 0 0 0 0 0 0 0 0 0 0 0 0 0 0 0 0 0 0 0 0 0 0 0 0 0 0 0 0 0 0 0 0 0 0 0 0 <td< td=""><td></td><td></td><td></td><td></td><td></td><td></td><td></td><td></td><td></td><td></td><td>142</td></td<> | | | | | | | | | | | 142 |
| 00131070912NN112811033082263424005200131070921NN13311602172093000000131070922NN1360224448000000013107092NN860541133000016600000013107002NN8625564400000000000000000000000000000000000000000000000000000000000000000000000000000000000000000000000000000000000000000000000000000000000000000000000000< | | - | | | - | | · · · · | | - | | 0 |
| Displam No 1968 806 172 203 115 448 0 95 Displam 1333 1102 240 28 41 0 0 132 Displam 860 556 140 0 0 66 0 34 Displam 860 556 140 0 0 66 0 34 Displam 869 525 111 66 0 0 0 0 0 0 0 0 0 0 0 0 0 0 0 0 0 0 0 0 0 0 0 0 0 0 0 0 0 0 0 0 0 0 0 0 0 0 0 0 0 0 0 0 0 0 0 0 0 0 0 0 0 0 0 0 0 <td></td> <td>-</td> <td></td> <td></td> <td></td> <td></td> <td>34</td> <td></td> <td>-</td> <td></td> <td>47</td> | | - | | | | | 34 | | - | | 47 |
| 00131070021NN11381100121210930000013107020NN66054133300.01360.000013107020NN682556140000000000000000000000000000000000000000000000000000000000000000000000000000000000000000000000000000000000000000000000000000000000000000000000000000000000000000000000000000< | | | | | | - | - | | - | | 57 |
| DAD131077000 No 660 541 133 0 0 186 0 0 DAD131077003 No 662 556 133 111 65 27 0 47 DAD131077004 No 660 200 101 105 0 0 0 0 0 0 0 0 0 0 0 0 0 0 0 0 0 0 0 0 0 0 0 0 0 0 0 0 0 0 0 0 0 0 0 0 0 0 0 0 0 0 0 0 0 0 0 0 0 0 0 0 0 0 0 0 0 0 0 0 0 0 0 0 0 0 0 0 0 0 0 0 0 0 0 0 </td <td></td> <td>No</td> <td></td> <td>1160</td> <td>217</td> <td>20</td> <td></td> <td>30</td> <td>0</td> <td></td> <td>114</td> | | No | | 1160 | 217 | 20 | | 30 | 0 | | 114 |
| DQ131077002 No 662 556 140 0 66 0 34 DQ131077004 No 607 430 91 777 0 15 0 40 DQ131077005 No 202 202 0 0 0 0 0 0 0 0 0 0 0 0 0 0 0 0 0 0 0 0 0 0 0 0 0 0 0 0 0 0 0 0 0 0 0 0 0 0 0 0 0 0 0 0 0 0 0 0 0 0 0 0 0 0 0 0 0 0 0 0 0 0 0 0 0 0 0 0 0 0 0 0 0 0 0 0 0 0 0 | 040131076022 | No | 1416 | 1022 | 449 | 28 | 41 | 0 | 0 | 132 | 193 |
| DQ0131077003 No 968 669 125 111 665 27 0 47 DQ0131077005 No 202 202 0 0 0 0 0 DQ0131077005 No 788 798 97 0 0 0 0 0 DQ0131077005 No 778 798 79 27 58 0 23 DQ0131079000 No 774 1459 239 79 27 58 0 0 0 0 0 0 0 0 0 0 0 0 0 0 0 0 0 0 0 0 0 0 0 0 0 0 0 0 0 0 0 0 0 0 0 0 0 0 0 0 0 0 0 0 0 0 0 0 0 0 0 0 <td>040131077001</td> <td>No</td> <td>860</td> <td>541</td> <td>133</td> <td>0</td> <td>0</td> <td>186</td> <td>0</td> <td>0</td> <td>133</td> | 040131077001 | No | 860 | 541 | 133 | 0 | 0 | 186 | 0 | 0 | 133 |
| Dol131077004 No 677 430 91 777 0 151 0 440 D0131077005 No 202 20 0 0 0 0 0 D0131077005 No 778 79 0 0 0 0 0 0 D0131077005 No 774 174 174 123 0 0 0 0 0 0 0 0 0 123 00131079000 No 1135 846 158 104 0 0 0 0 0 0 0 0 0 0 0 0 0 0 0 0 0 0 0 0 0 0 0 0 0 0 0 0 0 0 0 0 0 0 0 0 0 0 0 0 0 0 0 0 0 0 0 0 | 040131077002 | No | 682 | 556 | 140 | 0 | 0 | 66 | 0 | 34 | 26 |
| De0131077005 No 220 200 0 0 0 0 De0131077005 No 778 778 779 0 0 0 De0131077005 No 1774 1459 239 79 0 0 0 0 De013107900 No 274 1459 100 0 0 0 0 0 0 0 0 0 0 0 0 0 0 0 0 0 0 0 0 0 0 0 0 0 0 0 0 0 0 0 0 0 0 0 0 0 0 0 0 0 0 0 0 0 0 0 0 0 0 0 0 0 0 0 0 0 0 0 0 0 0 0 0 0 0 0 0 0 | 040131077003 | No | 968 | 699 | 125 | 111 | 65 | 27 | 0 | 47 | 19 |
| Opd13107206 No 798 798 79 0 0 0 0 Ob0131078002 No 1774 1459 239 79 27 58 0.0 23 Ob0131078002 No 675 574 22 0 0 0 0.0 0.0 Ob0131078002 No 675 574 22 0 0 0 0.0 0.0 0.0 0.0 0.0 0.0 0.0 0.0 0.0 0.0 0.0 0.0 0.0 0.0 0.0 0.0 0.0 0.0 0.0 0.0 0.0 0.0 0.0 0.0 0.0 0.0 0.0 0.0 0.0 0.0 0.0 0.0 0.0 0.0 0.0 0.0 0.0 0.0 0.0 0.0 0.0 0.0 0.0 0.0 0.0 0.0 0.0 0.0 0.0 0.0 0.0 0.0 0.0 0.0 0.0 0.0 0.0 <td>040131077004</td> <td>No</td> <td>607</td> <td>430</td> <td>91</td> <td>77</td> <td>0</td> <td>15</td> <td>0</td> <td>40</td> <td>45</td> | 040131077004 | No | 607 | 430 | 91 | 77 | 0 | 15 | 0 | 40 | 45 |
| De0131072001 No 1749 739 18 0 0 0 0 040131079002 No 1774 1459 239 79 22 58 0 23 040131079002 No 2624 1912 103 0 0 0 0 0 0 0 0 0 0 0 0 0 0 0 0 0 0 0 0 0 0 0 0 0 0 0 0 0 0 0 0 0 0 0 0 0 0 0 0 0 0 0 0 0 0 0 0 0 0 0 0 0 0 0 0 0 0 0 0 0 0 0 0 0 0 0 0 0 0 0 0 0 0 0 0 0 0 <td>040131077005</td> <td>No</td> <td>202</td> <td>202</td> <td>0</td> <td>0</td> <td>0</td> <td>0</td> <td>0</td> <td>0</td> <td>0</td> | 040131077005 | No | 202 | 202 | 0 | 0 | 0 | 0 | 0 | 0 | 0 |
| De0131078002 No 1774 1459 232 79 27 58 0 23 040131079003 No 675 574 22 0 0 0 0 0 040131079003 No 1136 846 158 104 0 0 14 0 0 040131069002 No 1127 1044 64 0 0 144 0 0 040131069001 No 1276 1070 277 0 0 29 0 9 040131068001 No 958 832 86 34 0 0 0 0 0 161 040131068001 No 1157 1068 113 0 0 0 0 0 0 0 0 0 0 0 0 0 0 0 0 0 0 0 0 0 0 0 0 0 < | 040131077006 | No | 798 | 798 | 97 | 0 | 0 | 0 | 0 | 0 | 0 |
| De0131079001 No 2623 574 22 0 0 79 0 0 040131079002 No 2024 1912 103 0 0 0 15 040131079002 No 1136 846 158 1044 0 0 14 0 0 040131080001 No 1127 1044 64 0 0 21 0 0 040131082002 No 1294 155 66 0 0 182 0 7 040131082001 No 1157 1068 113 0 0 182 0 141 040131082011 Yes 931 628 444 0 0 175 0 445 040131082011 No 1409 1238 411 125 13 0 175 0 445 040131082011 No 1409 1438 141 43 43 | 040131078001 | No | 749 | 739 | 18 | 0 | 0 | 0 | 0 | 0 | 10 |
| D0131079002No20241912103000015040131080001No1127104464001400040131080001No1127104464001400040131080011No224919702770002720032036040131082001No2249197027760018207700018207700018207700083360133013501350135013501350135014313013801350000000000000000000000000000000000000000000000000000000000000000000000000000000000000000000000< | 040131078002 | No | 1774 | 1459 | 239 | 79 | 27 | 58 | 0 | 23 | 128 |
| OP0131079003 No 1136 9464 158 104 0 50 155 87 O40131080001 No 127 1044 64 0 0 74 0 0 O40131080001 No 2249 1970 277 0 0 223 0 93 O40131082002 No 984 755 66 0 0 182 0 7 O40131082001 Yo 9130 622 344 0 0 0 0 0 0 0 0 0 0 0 0 0 0 0 0 0 0 0 0 0 0 0 0 0 0 0 0 0 0 0 0 0 0 0 0 0 0 0 0 0 0 0 0 0 0 0 0 0 0 0 0 <t< td=""><td>040131079001</td><td>No</td><td>675</td><td>574</td><td>22</td><td>-</td><td></td><td>79</td><td></td><td>-</td><td>22</td></t<> | 040131079001 | No | 675 | 574 | 22 | - | | 79 | | - | 22 |
| NOD NO 1127 1044 64 0 0 14 0 0 A00131080002 No 1716 1593 80 0 0 71 0 0 9 A00131082001 No 968 832 86 34 0 32 0 36 A00131082002 No 984 755 66 0 0 182 0 7 A00131082003 No 1157 1066 113 0 0 99 0 0 96 A00131082012 No 1157 921 266 113 0 175 0 44 A00131083012 No 1409 1238 43 0 143 11 0 83 A00131083012 No 1266 1031 128 0 13 42 0 149 A00131084002 No 1276 865 0 13 42 <t< td=""><td></td><td>No</td><td></td><td></td><td></td><td>-</td><td></td><td>-</td><td></td><td></td><td>97</td></t<> | | No | | | | - | | - | | | 97 |
| 040131080001 No 1716 1593 860 0 0 71 0 0 99 040131082001 No 2249 1970 277 0 0 23 0 99 040131082002 No 984 755 66 0 0 182 0 77 040131082003 No 1157 1068 113 0 0 8 0 116 040131082012 No 1552 843 50 55 0 99 0 0 040131083013 No 1359 2843 50 55 0 99 0 0 0 0 0 0 0 0 0 0 0 0 0 0 0 0 0 0 0 0 0 0 0 0 0 0 0 0 0 0 0 0 0 0 0 0 0 0 0 0 0 0 0 0 0 0 0 | | | | | | | | | | | 34 |
| 040131081001 No 2249 1970 277 0 0 29 0 99 040131082001 No 958 832 66 34 0 32 0 36 040131082003 No 1157 1068 113 0 0 8 0 99 0 0 040131082001 No 1552 843 50 55 0 99 0 0 0 040131083012 No 1579 921 266 113 0 175 0 0 0 040131083021 No 1379 921 266 113 0 175 0 0 0 040131084001 No 1379 921 246 134 30 114 0 0 0 149 040131084005 No 1273 863 0 134 0 0 0 0 0 0 0 0 | | | | | | - | - | | | - | 69 |
| 040131082001 No 956 832 86 34 0 32 0 36 040131082002 No 984 75 69 0 0 182 0 7 040131082001 No 1157 1068 111 0 0 8 0 1167 7 040131083011 Ves 931 628 346 0 0 0 0 96 040131083012 No 11379 921 266 113 0 175 0 49 040131083022 No 1849 140 34 64 70 0 0 04013108303 Yes 1477 869 503 0 13 429 0 149 040131084002 No 1773 86 0 21 15 130 040131084002 No 1774 866 4 0 13 429 0 16 143 | | | | | | - | | | | - | 52 |
| 040131082002 No 984 755 69 0 0 182 0 7 040131082003 No 1157 1068 113 0 0 8 0 111 040131083012 No 1592 843 50 55 0 99 0 0 040131083012 No 1379 921 266 113 0 175 0 49 040131083012 No 1379 921 266 113 0 175 0 0 0 040131083012 No 1389 30 143 11 0 881 040131084002 No 1266 1031 183 0 0 73 0 149 040131084004 No 1743 1436 22 0 64 37 0 0 0 132 0 0 122 0 0 0 122 0 0 0 132 0 31 0 0 132 0 31 0 < | | | | | | - | | | | | 241 |
| 040131082003 No 1157 1068 113 0 0 8 0 111 040131082011 Yes 931 628 346 0 0 0 95 040131083013 No 1379 921 266 113 0 175 0 49 040131083021 No 1409 1238 411 25 13 5 0 0 040131083022 No 1449 1408 394 30 143 11 0 81 040131084002 No 1266 1031 183 0 0 73 0 149 040131084003 Yes 1477 869 503 0 13 429 0 0 040131084004 No 1077 756 356 12 3 9 0 221 157 130 040131080501 No 1277 756 356 12 3 | | | | | | | | - | | | 34 |
| 040131083011 Yes 931 628 346 0 0 0 0 040131083012 No 1592 843 50 55 0 99 0 0 040131083021 No 1409 1238 411 25 13 5 0 0 040131083022 No 1849 440 34 64 70 0 81 040131084001 No 319 214 44 43 64 70 0 149 040131084002 No 1743 1436 225 0 64 37 0 0 149 040131084004 No 1743 1436 225 0 64 37 0 0 15 10 0 107 040131085012 No 1374 74 666 4 0 132 0 12 0 12 0 12 0 13 0 12 | | | | | | - | | | | | 40 |
| 040131083012 No 1592 843 50 55 0 999 0 0 040131083013 No 1379 921 266 113 0 175 0 049 040131083022 No 1409 1238 411 25 13 5 0 0 040131084001 No 331 214 14 43 64 70 0 0 040131084002 No 1266 1031 183 0 0 33 0 149 040131084004 No 1743 646 50 0 13 429 0 51 040131084005 Yes 1477 666 4 0 31 0 90 222 0 0 13 643 0 13 643 0 13 643 16 45 0 0 12 0 12 0 12 0 13 643 | | | | | | - | | | | | 70 207 |
| 040131083013 No 1379 921 266 113 0 175 0 449 040131083021 No 1409 1238 411 25 13 5 0 0 040131083022 No 1849 1408 394 0 143 11 0 0.1 040131084001 No 391 214 14 43 664 70 0 0 04013108003 Yes 1477 869 50 0 13 429 0 0 1 04013108004 No 1743 1436 225 0 644 37 0 0 0 04013108001 No 1774 766 54 0 0 132 0 33 0 0 33 0 0 33 0 0 23 0 0 0 0 0 0 0 0 0 0 0 0< | | | | | | - | | - | | | 595 |
| 040131083021 No 1409 1238 411 25 13 5 0 0 04013108022 No 1849 1408 394 30 1413 11 0 81 04013108002 No 1266 1031 183 0 0 73 0 149 04013108003 Yes 1477 869 503 0 13 429 0 1 04013108004 No 1743 1436 225 0 64 37 0 0 0 04013108001 No 1777 56 356 12 3 9 0 222 04013108021 No 527 342 85 31 16 45 0 32 04013108021 No 1976 838 174 0 0 12 0 0 04013108021 No 1913 889 293 12 0 12 | | | | | | | | | | | 121 |
| 040131083022 No 1849 1408 394 30 143 11 0 81 040131084001 No 391 214 14 43 64 70 0 0 040131084003 Yes 1477 869 503 0 13 429 0 51 040131084004 No 1743 1435 225 0 64 37 0 0 0 040131084005 Yes 849 447 173 66 0 21 157 130 040131085011 No 1077 756 356 12 3 9 0 222 040131085021 No 527 342 85 31 16 45 0 31 040131085022 No 840 583 174 0 0 132 0 11 040131086021 Yes 1670 1036 473 87 97 | | | | - | | | - | | - | | 121 |
| 040131084001 No 391 214 14 43 64 70 0 0 040131084002 No 1266 1031 138 0 0 73 0 149 040131084003 Yes 1477 869 503 0 13 429 0 0 040131084004 No 1743 1433 225 0 64 37 0 00 040131084005 Yes 849 447 173 66 0 21 157 130 04013108501 No 1077 756 356 12 3 9 0 222 040131085021 No 527 342 85 31 16 45 0 31 040131085021 No 527 342 85 31 16 45 0 32 040131085023 No 913 889 293 12 0 12 0 0 040131086012 Yes 685 400 254 95 46 13 0 21 040131086021 Yes 1670 103 47 67 9 340 188 | | | | | | | | | - | | 128 |
| 040131084002No1266103118300730149040131084003Yes1477869503013429051040131084005Yes84944717366015713000040131085011No1077756356123902220001320001220001320001300001320001320013100013200131001320013100013000131001310013100131001310013100131001310013100131001310013100131001310013100131001310013100131013100131001310013100131001310013101310013101310131013101310131013101310 | | - | | | | | | | - | - | 0 |
| 040131084003Yes1477869503013429051040131084004No1731436225066437000040131084005Yes8494471736102115713013000220040131085011No10777563561239002220040131085021No5273428531164502300013203100132031001320310013203100132031000132031001310013100131001310013100131001310013100131001310013100131001310013100131001310013100131001310013100131001310013100131001310013100131001310013100131001310< | | - | | | | | | - | - | | 13 |
| 040131084004 No 1743 1436 225 0 644 37 0 0 040131084005 Yes 849 447 173 46 0 21 157 130 040131085011 No 1077 756 356 12 3 9 0 222 040131085021 No 527 342 85 31 16 45 0 31 0 33 040131085022 No 840 583 174 0 0 132 0 31 0 32 040131085022 No 933 889 233 12 0 12 0 0 2 040131086012 Yes 685 440 256 92 88 36 178 040131086021 Yes 1670 1036 473 87 97 37 0 5 040131086021 Yes 1620 816 <td< td=""><td></td><td></td><td></td><td></td><td></td><td>-</td><td>-</td><td></td><td>-</td><td></td><td>115</td></td<> | | | | | | - | - | | - | | 115 |
| $\begin{array}{c c c c c c c c c c c c c c c c c c c $ | | | | | | 0 | | | 0 | 0 | 206 |
| 040131085012Yes13747946664031090040131085021No 527 342 85 31 16 45 023040131085022No 840 583 174 00 132 0 31 040131085023No1096 870 339 7156610 82 040131085024No913 889 293 1201200040131086012Yes668440 254 954613021040131086021Yes16701036473 87 9737015040131086023Yes12597833501926368058040131086024Yes160281072600150199040131086023Yes160281072600150199040131086024Yes160281072600038019904013108021Yes943578468414800330199033019903301990330199033019903301990330199033019903301990330199140 <td>040131084005</td> <td>Yes</td> <td>849</td> <td>447</td> <td>173</td> <td>46</td> <td>0</td> <td>21</td> <td>157</td> <td>130</td> <td>48</td> | 040131084005 | Yes | 849 | 447 | 173 | 46 | 0 | 21 | 157 | 130 | 48 |
| $\begin{array}{ c c c c c c c c c c c c c c c c c c c$ | 040131085011 | No | 1077 | 756 | 356 | 12 | 3 | 9 | 0 | 222 | 75 |
| 040131085022 No 840 583 174 0 0 132 0 33 040131085023 No 1096 807 339 7 15 661 0 82 040131085024 No 913 889 293 12 0 12 0 0 040131086011 Yes 685 440 254 95 46 13 0 21 040131086021 Yes 685 440 254 95 46 13 0 21 040131086021 Yes 685 440 254 95 46 13 0 21 040131086021 Yes 1670 1036 473 87 97 37 0 15 040131086024 Yes 1602 810 726 0 0 15 99 040131088023 No 347 243 100 2 54 7 0 33 040131088023 No 347 243 100 2 54 | 040131085012 | Yes | 1374 | 794 | 666 | 4 | 0 | 31 | 0 | 90 | 455 |
| 040131085023 No 1096 807 339 7 15 61 0 82 040131085024 No 913 889 293 12 0 12 0 0 040131086011 Yes 1756 947 804 226 92 88 36 178 040131086012 Yes 685 440 254 95 46 13 0 21 040131086021 Yes 61670 1036 473 87 97 37 0 15 040131086022 Yes 2136 1155 569 99 340 198 0 0 040131086023 Yes 1259 783 350 192 63 68 0 58 040131086024 Yes 1602 810 726 0 0 15 0 199 040131088021 Yes 943 578 468 41 48 0 0 33 040131088023 No 828 720 45 <t< td=""><td>040131085021</td><td>No</td><td>527</td><td>342</td><td>85</td><td>31</td><td>16</td><td>45</td><td>0</td><td>23</td><td>70</td></t<> | 040131085021 | No | 527 | 342 | 85 | 31 | 16 | 45 | 0 | 23 | 70 |
| 040131085024 No 913 889 293 12 0 12 0 0 040131086011 Yes 1756 947 804 226 92 88 36 178 040131086012 Yes 685 440 254 95 46 13 0 21 040131086021 Yes 1670 1036 473 87 97 37 0 15 040131086022 Yes 2136 1155 569 99 340 198 0 0 040131086023 Yes 1259 783 350 192 63 68 0 58 040131086024 Yes 1602 810 726 0 0 155 0 199 0 0 38 04013108021 Yes 1602 810 726 0 0 38 0 38 040131088021 No 828 720 45 0 0 0 33 0 04013108901 Yes 977 48 | 040131085022 | No | 840 | 583 | 174 | 0 | 0 | 132 | 0 | 31 | 94 |
| 040131086011 Yes 1756 947 804 226 92 88 36 178 040131086012 Yes 685 440 254 95 46 13 0 21 040131086021 Yes 1670 1036 473 87 97 37 0 15 040131086022 Yes 2136 1155 569 99 340 198 0 0 0 040131086023 Yes 1259 783 350 192 63 68 0 58 040131086024 Yes 1602 810 726 0 0 15 0 199 040131088022 No 347 243 100 2 54 7 0 5 040131088023 No 828 720 45 0 0 0 0 33 040131089011 Yes 522 339 169 0 0 48 7 36 040131089012 No 865 695 372 <td>040131085023</td> <td>No</td> <td>1096</td> <td>807</td> <td>339</td> <td>7</td> <td>15</td> <td>61</td> <td>0</td> <td>82</td> <td>124</td> | 040131085023 | No | 1096 | 807 | 339 | 7 | 15 | 61 | 0 | 82 | 124 |
| 040131086012 Yes 685 440 254 95 46 1.3 0 21 040131086021 Yes 1670 1036 473 87 97 37 0 15 040131086022 Yes 2136 1155 569 99 340 198 0 0 040131086023 Yes 1259 783 350 192 63 668 0 58 040131086024 Yes 1602 810 726 0 0 155 0 199 040131088021 Yes 943 578 468 41 48 0 0 38 040131088023 No 347 243 100 2 54 7 0 33 040131088023 No 828 720 45 0 0 0 0 33 040131089012 No 885 695 372 41 0 8 0 25 040131089021 Yes 977 484 156 230 </td <td>040131085024</td> <td>No</td> <td>913</td> <td>889</td> <td>293</td> <td>12</td> <td>0</td> <td>12</td> <td>0</td> <td>0</td> <td>0</td> | 040131085024 | No | 913 | 889 | 293 | 12 | 0 | 12 | 0 | 0 | 0 |
| 040131086021Yes167010364738797370015040131086022Yes213611555699934019800040131086023Yes12597833501926368058040131086024Yes160281072600150199040131088021Yes94357846841480038040131088023No3472431002547705040131089013Yes5223391690048736040131089014Yes5223391690048736040131089013Yes9774841591361787025040131089013Yes953488562304055099040131089023Yes11786303286862490117040131089024Yes810757010853068343031904013109011Yes180757010853068343031904013109012Yes3206507044814038204013109012Yes323025070448140382040131090024Yes310523025< | 040131086011 | Yes | 1756 | 947 | 804 | | | 88 | 36 | 178 | 189 |
| 040131086022Yes2136115556999340198000040131086023Yes125978335019263680580040131086024Yes1602810726001501990040131088021Yes943578468414800380038003800380038000380033000000330003300033000003300003300000330000330000330000330000033000000000000000000000000000000000000000000000000000000000000000000000000000 | | Yes | 685 | 440 | 254 | 95 | | | 0 | 21 | |
| 040131086023Yes125978335019263680058040131086024Yes160281072600150199040131088021Yes94357846841480038040131088022No3472431002547005040131088023No82872045000033040131089011Yes5223391690048736040131089012No8656953724108025040131089013Yes9774841591361787025040131089024Yes9534881562304055099040131089023Yes11786303286862490117040131089024Yes870630364102200069040131090011Yes1807570108530683430319040131090012Yes3230866209570448140382040131090021Yes1053230259212083062040131090022Yes194585813163049300213 | | | | | | | | | | | |
| 040131086024Yes16028107260150199040131088021Yes943578468411480038040131088022No3472431002547705040131088023No828720450000333040131089011Yes52233916900487363040131089012No86569537241080263040131089013Yes97748415913617870259040131089024Yes95348815623040550993040131089023Yes218712598826344218381643040131089024Yes81706303286862490117304013109011Yes180757010853068343031933333333333333333333333333333333333333333333333333333 <t< td=""><td></td><td></td><td></td><td></td><td></td><td></td><td></td><td></td><td></td><td></td><td></td></t<> | | | | | | | | | | | |
| 040131088021Yes943578468414880038040131088022No3472431002547705040131088023No82872045000033040131089011Yes5223391690048736040131089012No865695372410802536040131089013Yes977484159136178702536040131089013Yes973488156230405509936040131089024Yes953488156230442183816436040131089025Yes2187125988263442183816436040131089024Yes8176328686624901173604013109014Yes18075701085306834303193604013109021Yes32308662095704481403823636363636363636363636363636363636363636363636363636363636363636363636 <t< td=""><td></td><td></td><td></td><td></td><td></td><td></td><td></td><td></td><td></td><td></td><td>95</td></t<> | | | | | | | | | | | 95 |
| 040131088022No347243100254705040131088023No82872045000033040131089011Yes5223391690048736040131089012No8656953724108026040131089013Yes9774841591361787025040131089014Yes9534881562304055099040131089023Yes218712598826344218381640040131089024Yes817632868624901176040131089024Yes81675003641022000069104013109011Yes1807570108530683430319104013109021Yes3230269704481403826804013109022Yes105323025921208308204013109022Yes194585813163049300213 | | | | | | | | | | | 578 |
| 040131088023No82872045000033040131089011Yes5223391690048736040131089012No8656953724108026040131089013Yes9774841591361787025040131089013Yes9734881562304055099040131089021Yes9534881562304055099040131089023Yes21871259882634421838164040131089024Yes817663032868624901177040131089024Yes13706303286862490117704013109011Yes1360570108530683430319304013109012Yes13632302597044814038204013109021Yes105323025921208308204013109022Yes194585813163049300213 | | | | | | | | | | | |
| 040131089011Yes5223391690048736040131089012No8656953724108026040131089013Yes9774841591361787025040131089021Yes953488156230405509936040131089022Yes2187125988263442183816436040131089023Yes1178630328686249011736040131089024Yes87063036410220006931931336316319319319319319319319319319319319319319319319319319319319319319319319319319319319319319319319319319319319319319319319319319319319319319319319319319319319319319319319319319319319319319319319319319319319319319319319319319319319319319319319319319319319319319319 <td< td=""><td></td><td></td><td></td><td></td><td></td><td></td><td></td><td></td><td></td><td></td><td>36</td></td<> | | | | | | | | | | | 36 |
| 040131089012No8656953724108026040131089013Yes9774841591361787025040131089021Yes9534881562304055099040131089022Yes21871259882634421838164040131089023Yes11786303286862490117040131089024Yes87063036410220006904013109011Yes180757010853068343031904013109021Yes323086620957044814038204013109022Yes105323025921208308204013109022Yes194585813163049300213 | | | | | | | | | | | 75 |
| 040131089013Yes9774841591361787025040131089021Yes95348815623040055099040131089022Yes21871259882634421838164040131089023Yes11786303286862490117040131089024Yes87063036410220006904013109011Yes180757010853068343031904013109021Yes323086620957044814038204013109022Yes105323025921208302504013109022Yes194585813163049300213 | | | | | | | | | | | |
| 040131089021Yes95348815623040055099040131089022Yes218712598826344218381644040131089023Yes1178630328686624901174040131089024Yes870630364102200069404013109001Yes8180570108530683430319404013109002Yes3230866209570448140382404013109002Yes10532302592120830824040131090022Yes194585813163049300213 | | | | | | | | | | | |
| 040131089022Yes21871259882663444218338164040131089023Yes111866332866862490117040131089024Yes870663364102200069040131090011Yes1807570108530683430319040131090012Yes3230866209570448140382040131090021Yes1053230259212083082040131090022Yes194585813163049300213 | | | | | | | | | | | |
| 040131089023 Yes 1178 630 328 68 6 249 0 117 040131089024 Yes 870 630 364 102 20 0 0 69 040131090011 Yes 1807 570 1085 306 83 43 0 319 040131090012 Yes 3230 866 2095 704 48 14 0 382 040131090021 Yes 1053 230 259 212 0 83 0 82 040131090022 Yes 1945 858 1316 304 93 0 0 213 | | | | | | | | | | | 41 401 |
| 040131089024Yes870630364102200069040131090011Yes1807570108530683430319040131090012Yes3230866209570448140382040131090021Yes1053230259212083082040131090022Yes194585813163049300213 | | | | | | | | | | | 108 |
| V40131090011 Yes 1807 570 1085 306 83 43 0 319 040131090012 Yes 3230 866 2095 704 48 14 0 382 040131090012 Yes 1053 230 259 212 0 83 0 82 040131090022 Yes 1945 858 1316 304 93 0 0 213 | | | | | | | | | | | 49 |
| 040131090012 Yes 3230 866 2095 704 48 14 0 382 040131090021 Yes 1053 230 259 212 0 83 0 82 040131090022 Yes 1945 858 1316 304 93 0 0 213 | | | | | | | | | | | 49 |
| 040131090021 Yes 1053 230 259 212 0 83 0 82 040131090022 Yes 1945 858 1316 304 93 0 0 213 | | | | | | | | | | | 1216 |
| 040131090022 Yes 1945 858 1316 304 93 0 0 213 | | | | | | | | | | | 446 |
| | | | | | | | | | | | |
| 040131090023 Yes 950 332 201 139 0 132 0 92 | 040131090023 | | 950 | | | 139 | 0 | 132 | 0 | | |

| | Minority Above Average | Total |)A/hita | Hispanic or | Black | American | Asian | Native | Other | TurePassa |
|------------------------------|---------------------------|--------------|------------|--------------|----------|----------|--------|----------|------------|------------|
| GEO ID | %? | Population | White | Latino | Black | Indian | Asian | Hawaiian | Other | TwoRaces |
| 040131090031 | Yes | 2085 | 845 | 1319 | 319 | 44 | 0 | 24 | 249 | 604 |
| 040131090032 | Yes | 2171 | 752 | 1669 | 185 | 12 | 0 | 0 | 243 | 979 |
| 040131090033 | Yes | 1193 | 640 | 1057 | 45 | 25 | 0 | 0 | 231 | 252 |
| 040131090034 | Yes | 953 | 678 | 852 | 24 | 0 | 11 | 0 | 201 | 39 |
| 040131091011 | Yes | 2310 | 1501 | 1623 | 62 | 23 | 21 | 0 | 338 | 365 |
| 040131091012 | Yes | 1488 | 416 | 1290 | 64 | 14 | 58 | 0 | 145 | 791 |
| 040131091021 | Yes | 1758 | 615 | 884 | 671 | 0 | 0 | 0 | 229 | 243 |
| 040131091022 | Yes | 3786 | 1186 | 2817 | 0 | 510 | 37 | 0 | 1018 | 1035 |
| 040131091023 | Yes | 1102 | 433 | 851 | 76 | 21 | 32 | 0 | 299 | 241 |
| 040131092001 | No | 0 | 0 | 0 | 0 | 0 | 0 | 0 | 0 | 0 |
| 040131092002 | Yes | 1349 | 384 | 722 | 90 | 145 | 12 | 0 | 375 | 343 |
| 040131092003 | Yes | 1819 | 1216 | 1397 | 171 | 52 | 0 | 0 | 119 | 261 |
| 040131092004 | Yes | 1295 | 454 | 690 | 137 | 149 | 0 | 0 | 352 | 203 |
| 040131093001 | Yes | 1134 | 272 | 1088 | 0 | 0 | 0 | 0 | 847 | 15 |
| 040131093002 | Yes | 2351 | 1318 | 2039 | 1 | 0 | 0 | 1 | 419 | 612 |
| 040131093003 | Yes | 1282 | 1231 | 1073 | 0 | 0 | 0 | 0 | 18 | 33 |
| 040131094011 | Yes | 931 | 294 | 804 | 56 | 0 | 0 | 0 | 450 | 131 |
| 040131094012 | Yes | 1782 | 906 | 1003 | 307 | 0 | 0 | 0 | 456 | 113 |
| 040131094013 | Yes | 670 | 523 | 577 | 0 | 0 | 0 | 0 | 95 | 52 |
| 040131094021 | Yes | 2229 | 1152 | 1764 | 0 | 19 | 0 | 0 | 713 | 345 |
| 040131094022 | Yes | 1360 | 451 | 1048 | 0 | 56 | 3 | 0 | 525 | 325 |
| 040131094023 | Yes | 1155 | 844 | 558 | 0 | 0 | 0 | 0 | 249 | 62 |
| 040131095001 | Yes | 2308 | 908 | 1597 | 97 | 155 | 0 | 0 | 382 | 766 |
| 040131095002 | Yes | 1362 | 495 | 1225 | 64 | 0 | 53 | 0 | 348 | 402 |
| 040131095003 | Yes | 2198 | 1010 | 2006 | 91 | 3 | 10 | 0 | 529 | 555 |
| 040131096011 | Yes | 2153 | 1143 | 1837 | 106 | 0 | 45 | 0 | 328 | 531 |
| 040131096012 | Yes | 895 | 551 | 545 | 68 | 48 | 0 | 0 | 141 | 87 |
| 040131096013 | Yes | 1504 | 877 | 1016 | 102 | 0 | 7 | 0 | 52 | 466 |
| 040131096021 | Yes | 1972 | 996 | 1745 | 44 | 0 | 0 | 0 | 490 | 442 |
| 040131096022 | Yes | 3084 | 1298 | 2860 | 99 | 81 | 15 | 0 | 634 | 957 |
| 040131096023 | Yes | 2785 | 1849 | 2565 | 0 | 0 | 17 | 0 | 617 | 302 |
| 040131096031 | Yes | 1214 | 754 | 1035 | 17 | 0 | 0 | 0 | 341 | 102 |
| 040131096032 | Yes | 427 | 150 | 263 | 42 | 0 | 33 | 0 | 86 | 116 |
| 040131096033 | Yes | 1337 | 682 | 1164 | 0 | 75 | 0 | 0 | 392 | 188 |
| 040131096034 | Yes | 1138 | 753 | 868 | 156 | 0 | 0 | 0 | 222 | 7 |
| 040131096041 | Yes | 3318 | 987 | 3111 | 0 | 0 | 0 | 0 | 1273 | 1058 |
| 040131096042 | Yes | 1110 | 580 | 929 | 63 | 7 | 8 | 0 | 234 | 218 |
| 040131090042 | Yes | 1767 | 599 | 1479 | 03 | 56 | 0 | 0 | 459 | 653 |
| 040131097022 | Yes | 2355 | 1156 | 1544 | 12 | 70 | 0 | 0 | 745 | 372 |
| 040131097022 | | | | | | - | | - | | |
| 040131097023 | Yes | 1796 1191 | 704 538 | 1641 1067 | 18 61 | 0 34 | 0 0 | 0 | 402 252 | 672 306 |
| | Yes | | | | | | 0 | 0 | | |
| 040131097032 040131097041 | Yes | 1789 | 1083 | 1132 | 4 | 122 0 | | | 377 | 203 |
| | Yes | 1736 | 708 | 1643 | 0 | - | 0 | 0 | 173 | 855 |
| 040131097042 | Yes | 783 | 346 | 630 | 6 | 30 | 0 | 0 | 332 | 69 |
| 040131097051 | Yes | 871 | 333 | 626 | 32 | 0 | 0 | 0 | 293 | 213 |
| 040131097052 | Yes | 998 | 582 | 897 | 24 | 0 | 0 | 0 | 205 | 187 |
| 040131097061 | Yes | 3241 | 797 | 3062 | 26 | 0 | 0 | 0 | 1718 | 700 |
| 040131097071 | Yes | 1405 | 771 | 818 | 205 | 0 | 0 | 0 | 104 | 325 |
| 040131097072 | Yes | 1090 | 411 | 810 | 108 | 0 | 0 | 0 | 152 | 419 |
| 040131097073 | Yes | 2543 | 1237 | 1625 | 536 | 0 | 0 | 0 | 634 | 136 |
| 040131098011 | Yes | 3749 | 1255 | 3231 | 270 | 118 | 0 | 0 | 1146 | 960 |
| 040131098012 | Yes | 1279 | 491 | 1133 | 72 | 36 | 0 | 0 | 321 | 359 |
| 040131098021 | Yes | 1696 | 789 | 1275 | 0 | 32 | 147 | 0 | 600 | 128 |
| 040131098022 | Yes | 1494 | 904 | 1360 | 0 | 62 | 0 | 0 | 404 | 124 |
| 040131098023 | Yes | 1439 | 693 | 1244 | 80 | 0 | 0 | 0 | 473 | 193 |
| 040131099001 | Yes | 2256 | 1360 | 2001 | 68 | 0 | 0 | 0 | 740 | 88 |
| 040131099002 | Yes | 1746 | 1024 | 1214 | 140 | 0 | 0 | 0 | 554 | 28 |
| 040131099003 | Yes | 2173 | 1156 | 1725 | 137 | 0 | 0 | 0 | 512 | 368 |
| 040131099004 | Yes | 1501 | 1101 | 1458 | 0 | 2 | 0 | 0 | 66 | 332 |
| 040131100011 | Yes | 2485 | 1049 | 2163 | 193 | 0 | 0 | 0 | 679 | 564 |
| 040131100012 | Yes | 2577 | 1336 | 2346 | 16 | 18 | 42 | 0 | 796 | 369 |
| 040131100021 | Yes | 1786 | 1103 | 1725 | 0 | 40 | 0 | 0 | 271 | 372 |

| GEO ID | Minority Above Average %? | Total Population | White | Hispanic or Latino | Black | American Indian | Asian | Native Hawaiian | Other | TwoRaces |
|------------------------------|---------------------------------|---------------------|-------------|-----------------------|----------|--------------------|-------|--------------------|-----------|----------|
| 040131100022 | Yes | 3011 | 1871 | 2478 | 56 Black | 36 | | Hawallall 0 | 728 | 320 |
| 040131100022 | Yes | 1227 | 612 | 1084 | 0 | 81 | 37 | 0 | 303 | 194 |
| 040131101002 | Yes | 1222 | 777 | 1095 | 0 | 58 | 14 | 0 | 172 | 201 |
| 040131101003 | Yes | 2733 | 994 | 2449 | 83 | 0 | 122 | 0 | 389 | 1145 |
| 040131101004 | Yes | 1733 | 1034 | 1561 | 40 | 50 | 0 | 0 | 66 | 543 |
| 040131104001 | Yes | 1786 | 724 | 956 | 90 | 55 | 0 | 0 | 139 | 778 |
| 040131104002 | No | 870 | 445 | 64 | 130 | 59 | 79 | 0 | 0 | 157 |
| 040131104003 | Yes | 1494 | 548 | 901 | 211 | 0 | 19 | 0 | 321 | 395 |
| 040131104004 | No | 798 | 537 | 221 | 69 | 50 | 65 | 0 | 36 | 41 |
| 040131105011 | No | 924 | 563 | 194 | 49 | 75 | 98 | 0 | 61 | 78 |
| 040131105012 | Yes | 2200 | 1403 | 870 | 270 | 9 | 130 | 0 | 46 | 342 |
| 040131105013 | No | 321 | 294 | 109 | 12 | 0 | 0 | 0 | 0 | 15 |
| 040131105021 | Yes | 1448 | 887 | 409 | 50 | 184 | 142 | 0 | 85 | 100 |
| 040131105022 | Yes | 1816 | 997 | 651 | 148 | 11 | 158 | 7 | 149 | 346 |
| 040131106001 | Yes | 959 | 618 | 560 | 0 | 0 | 63 | 0 | 153 | 125 |
| 040131106002 | Yes | 2110 | 991 | 1144 | 13 | 524 | 0 | 0 | 273 | 309 |
| 040131106003 | No | 279 | 262 | 7 | 4 | 0 | 13 | 0 | 0 | 0 |
| 040131106004 | No | 1410 | 1084 | 129 | 61 | 102 | 38 | 0 | 19 | 106 |
| 040131107011 | Yes | 886 | 518 | 404 | 16 | 14 | 100 | 0 | 76 | 162 |
| 040131107012 | Yes | 1358 | 909 | 889 | 26 | 6 | 14 | 0 | 290 | 113 |
| 040131107021 | Yes | 2510 | 1345 | 1483 | 105 | 16 | 39 | 0 | 361 | 644 |
| 040131107022 | Yes | 2061 | 1337 | 1231 | 0 | 5 | 16 | 0 | 271 | 432 |
| 040131108011 | Yes | 2308 | 1254 | 900 | 338 | 105 | 29 | 0 | 218 | 364 |
| 040131108012 | Yes | 1226 | 794 | 449 | 173 | 38 | 0 | 0 | 68 | 153 |
| 040131108013 | Yes | 1491 | 1018 | 1002 | 27 | 0 | 0 | 0 | 265 | 181 |
| 040131108021 | Yes | 851 | 620 | 345 | 12 | 15 | 0 | 0 | 85 | 119 |
| 040131108022 | No | 1550 | 1007 | 283 | 206 | 0 | 7 | 0 | 80 | 250 |
| 040131109011 | Yes | 1313 | 878 | 525 | 0 | 0 | 0 | 0 | 0 | 435 |
| 040131109012 | Yes | 2215 | 1102 | 775 | 344 | 0 | 79 | 0 | 32 | 658 |
| 040131109021 | Yes | 2040 | 1210 | 1100 | 122 | 35 | 9 | 25 | 118 | 521 |
| 040131109022 | No | 2577 | 1853 | 699 | 122 | 78 | 11 | 0 | 45 | 468 |
| 040131110001 | No | 1007 | 809 | 266 | 104 | 0 | 0 | 0 | 52 | 42 |
| 040131110002 | No | 785 1218 | 739 | 89 54 | 0 | 45 | 0 | 0 | 1 | 0 |
| 040131110003 040131110004 | No No | 819 | 1052 740 | 87 | 0 | 0 | 12 | 0 | 61 17 | 50 |
| 040131110004 | No | 514 | 376 | 128 | 10 | 0 | 0 | 0 | 53 | 75 |
| 040131110003 | No | 1492 | 1402 | 56 | 90 | 0 | 0 | 0 | 0 | 0 |
| 040131111001 040131111002 | Yes | 1452 | 919 | 580 | 107 | 11 | 58 | 0 | 60 | 356 |
| 040131111002 | No | 1911 | 1751 | 108 | 7 | 0 | 126 | 0 | 18 | 92 |
| 040131112011 | No | 967 | 712 | | 23 | 0 | 0 | 0 | 0 | 232 |
| 040131112012 | No | 1873 | 978 | | 457 | 161 | 24 | 0 | 175 | 78 |
| 040131112013 | Yes | 2449 | 1250 | | 210 | 66 | 0 | 25 | 101 | 797 |
| 040131112014 | No | 941 | 793 | | 0 | 41 | 0 | 0 | 33 | 74 |
| 040131112021 | Yes | 1792 | 877 | | 275 | 78 | 22 | 0 | 54 | 486 |
| 040131112031 | Yes | 1962 | 638 | | 672 | 70 | 14 | 0 | 171 | 397 |
| 040131112041 | Yes | 3666 | 1578 | 1306 | 677 | 33 | 59 | 0 | 174 | 1145 |
| 040131113001 | Yes | 1498 | 729 | 1008 | 0 | 0 | 0 | 0 | 0 | 769 |
| 040131113002 | Yes | 835 | 490 | 280 | 31 | 0 | 31 | 0 | 0 | 283 |
| 040131113003 | Yes | 1215 | 558 | 728 | 114 | 15 | 14 | 0 | 148 | 366 |
| 040131113004 | No | 1307 | 861 | 388 | 47 | 1 | 25 | 0 | 15 | 358 |
| 040131113005 | Yes | 824 | 536 | 366 | 98 | 49 | 0 | 0 | 67 | 74 |
| 040131114011 | Yes | 1725 | 862 | 1100 | 0 | 52 | 102 | 0 | 104 | 605 |
| 040131114012 | Yes | 2748 | 1127 | 2181 | 25 | 44 | 17 | 0 | 298 | 1237 |
| 040131114021 | Yes | 2118 | 1287 | 1101 | 170 | 44 | 12 | 12 | 113 | 480 |
| 040131114022 | Yes | 1353 | 851 | 485 | 130 | 33 | 42 | 41 | 126 | 130 |
| 040131115011 | Yes | 2148 | 1378 | 1520 | 35 | 0 | 0 | 0 | 266 | 469 |
| 040131115021 | Yes | 1590 | 765 | 1014 | 173 | 34 | 126 | 0 | 248 | 244 |
| 040131115022 | Yes | 1940 | 1402 | 1321 | 0 | 55 | 16 | 0 | 124 | 343 |
| 040131115023 | Yes | 1309 | 842 | 1055 | 130 | 10 | 0 | 0 | 12 | 315 |
| 040131115024 | Yes | 1601 | 792 | 1269 | 15 | 34 | 10 | 0 | 490 | 260 |
| 040131116011 | Yes | 1272 | 653 | 730 | 0 | 19 | 23 | 0 | 214 | 363 |
| 040131116012 | Yes | 2104 | 987 | 1533 | 18 | 74 | 0 | 0 | 46 | 979 |

| | Minority | | | | | | | | | |
|------------------------------|---------------|--------------------|-------------------|--------------------|-----------------|-----------------|----------------|----------|------------|------------------|
| 050 10 | Above Average | Total | 14/1-11 | Hispanic or | pl. d | American | | Native | 011 | - |
| GEO ID | %? | Population | White | Latino | Black | Indian | Asian | Hawaiian | Other | TwoRaces |
| 040131116021 | No | 475 1883 | 316 842 | 125 1270 | 83 82 | 19 73 | 15 | 0 | 0 545 | 42 327 |
| 040131116022 040131116023 | Yes Yes | 2288 | 842 1118 | 1270 | 73 | 73 92 | 14 0 | 0 | 345 | 664 |
| 040131118023 | Yes | 1371 | 925 | 731 | 35 | 222 | 4 | 0 | 142 | 43 |
| 040131117002 | No | 1054 | 774 | 297 | 33 11 | 24 | 4 16 | 0 | 142 | 109 |
| 040131117002 | Yes | 1034 1531 | 662 | 1003 | 23 | 24 | 10 9 | 0 | 536 | 281 |
| 040131117004 | No | 1598 | 1511 | 87 | 0 | 0 | 6 | 16 | 0 | 65 |
| 040131118001 | Yes | 943 | 507 | 496 | 0 | 0 | | 0 | 0 | 419 |
| 040131118002 | No | 1010 | 855 | 82 | 48 | 0 | 89 | 0 | 0 | 18 |
| 040131118003 | No | 1261 | 1115 | 115 | .0 | 0 | 39 | 0 | 15 | 92 |
| 040131118004 | No | 1481 | 1059 | 152 | 33 | 0 | 125 | 0 | 55 | 209 |
| 040131119001 | No | 744 | 635 | 92 | 20 | 0 | 23 | 0 | 38 | 28 |
| 040131119002 | No | 561 | 510 | 72 | 0 | 0 | 0 | 0 | 15 | 36 |
| 040131119003 | Yes | 1217 | 621 | 619 | 16 | 5 | 39 | 12 | 60 | 464 |
| 040131121001 | Yes | 1787 | 708 | 1614 | 100 | 45 | 32 | 0 | 343 | 559 |
| 040131121002 | Yes | 1181 | 493 | 1014 | 70 | 25 | 6 | 0 | 444 | 143 |
| 040131121003 | Yes | 951 | 534 | 877 | 0 | 0 | 0 | 0 | 254 | 163 |
| 040131122011 | Yes | 1923 | 818 | 1570 | 0 | 15 | 0 | 0 | 579 | 511 |
| 040131122012 | Yes | 3079 | 1361 | 2780 | 4 | 5 | 20 | 114 | 844 | 731 |
| 040131122021 | Yes | 991 | 622 | 797 | 0 | 0 | 0 | 0 | 234 | 135 |
| 040131122022 | Yes | 1206 | 891 | 1032 | 0 | 0 | 19 | 0 | 95 | 201 |
| 040131122023 | Yes | 1831 | 907 | 1183 | 193 | 32 | 43 | 0 | 216 | 440 |
| 040131123011 | Yes | 1662 | 530 | 1418 | 163 | 47 | 0 | 0 | 193 | 729 |
| 040131123012 | Yes | 2074 | 951 | 1682 | 214 | 114 | 0 | 0 | 372 | 423 |
| 040131123013 | Yes | 2253 | 588 | 2089 | 164 | 11 | 0 | 0 | 607 | 883 |
| 040131123021 | Yes | 1486 | 642 | 1183 | 274 | 0 | 0 | 0 | 570 | 0 |
| 040131123022 | Yes | 1765 | 803 | 1372 | 36 | 58 | 23 | 0 | 47 | 798 |
| 040131123023 | Yes | 1148 | 813 | 725 | 72 | 24 | 0 | 0 | 0 | 239 |
| 040131123024 | Yes | 1447 | 868 | 885 | 343 | 0 | 57 | 0 | 33 | 146 |
| 040131123025 | Yes | 1436 | 688 | 1139 | 16 | 1 | 0 | 0 | 422 | 309 |
| 040131124011 | Yes | 1452 | 610 | 1271 | 77 | 0 | 7 | 0 | 658 | 100 |
| 040131124012 | Yes | 2273 | 580 | 2058 | 78 | 235 | 0 | 0 | 845 | 535 |
| 040131124013 | Yes | 2469 | 1179 | 2265 | 0 | 0 | 0 | 0 | 337 | 953 |
| 040131124021 | Yes | 3196 | 1794 | 2800 | 339 | 15 | 0 | 0 | 349 | 699 |
| 040131124022 | Yes | 1413 | 783 | 1315 | 63 | 0 | 0 | 0 | 106 | 461 |
| 040131124023 | Yes | 1622 | 673 | 1510 | 66 | 7 | 0 | 0 | 326 | 550 |
| 040131125021 | Yes | 3126 | 1426 | 2599 | 23 | 476 | 0 | 0 | 721 | 480 |
| 040131125022 | Yes | 1091 | 442 | 1033 | 0 | 0 | 0 | 0 | 377 | 272 |
| 040131125023 | Yes | 1780 | 974 | 1747 | 0 | 0 | 31 | 0 | 552 | 223 |
| 040131125041 040131125042 | Yes | 2278 | 1338 | 1866 | 1 | 4 | 72 24 | 0 | 321 | 542 |
| 040131125042 | Yes Yes | 1746 1804 | 823 677 | 1437 1633 | 121 105 | 0 | 24 | 0 | 576 182 | 196 840 |
| 040131125072 | Yes | 1804 | 978 | 1053 | 93 | 23 | 13 | 0 | 102 | 238 |
| 040131125081 | Yes | 2412 | 955 | 2178 | 93 0 | 55 | 13 | 0 | 728 | |
| 040131125101 | Yes | 1023 | 369 | 921 | 0 | 0 | 0 | 0 | 518 | 136 |
| 040131125102 | Yes | 1025 | 419 | 1053 | 165 | 8 | 0 | 0 | 597 | 289 |
| 040131125103 | Yes | 2242 | 673 | 1943 | 359 | 0 | 0 | 0 | 339 | 871 |
| 040131125121 | Yes | 440 | 211 | 131 | 167 | 10 | 18 | 0 | 0 | |
| 040131125122 | Yes | 220 | 4 | | 132 | 0 | 0 | 0 | 27 | 57 |
| 040131125141 | Yes | 2427 | 724 | 1484 | 504 | 130 | 17 | 0 | 300 | 752 |
| 040131125142 | Yes | 2106 | 914 | 666 | 728 | 69 | 57 | 0 | 138 | 200 |
| 040131125151 | Yes | 1074 | 333 | 672 | 128 | 101 | 0 | 0 | 446 | 66 |
| 040131125152 | Yes | 1735 | 637 | 1093 | 264 | 0 | 37 | 0 | 709 | |
| 040131125153 | Yes | 1785 | 710 | 1220 | 170 | 190 | 0 | 0 | 414 | 301 |
| 040131125161 | No | 0 | 0 | 0 | 0 | 0 | 0 | 0 | 0 | |
| 040131125162 | Yes | 2696 | 334 | 2527 | 32 | 0 | 17 | 0 | 611 | |
| 040131125163 | Yes | 2025 | 1837 | 1870 | 0 | 0 | 0 | 0 | 180 | 8 |
| 040131125171 | Yes | 1838 | 1188 | 1377 | 102 | 87 | 14 | 0 | 116 | 331 |
| 040131125172 | Yes | 1623 | 947 | 1069 | 20 | 0 | 0 | 0 | 66 | |
| 040131125173 | Yes | 1809 | 770 | 1002 | 451 | 50 | 0 | 5 | 122 | |
| 040131125181 | Yes | 2053 | 922 | 1419 | 59 | 410 | 37 | 0 | 330 | 295 |
| 040131125182 | Yes | 3116 | 987 | 2149 | 541 | 9 | 0 | 0 | 566 | 1013 |

| | Minority Above Average | Total | | Hispanic or | | American | | Native | | |
|------------------------------|---------------------------|------------|------------|-------------|----------|----------|---------|----------|---------|-----------|
| GEO ID | %? | Population | White | Latino | Black | Indian | Asian | Hawaiian | Other | TwoRaces |
| 040131125191 | Yes | 3056 | 1313 | 2941 | 0 | 21 | 0 | 0 | 1386 | 336 |
| 040131125192 | Yes | 2117 | 1258 | 2044 | 19 | 0 | 0 | 0 | 708 | 132 |
| 040131125201 | Yes | 1764 | 1000 | 1552 | 0 | 68 | 0 | 0 | 431 | 265 |
| 040131125202 | Yes | 2399 | 898 | 1626 | 294 | 73 | 0 | 0 | 535 | 599 |
| 040131125211 | Yes | 2129 | 669 | 1524 | 360 | 137 | 71 | 0 | 222 | 670 |
| 040131125212 | Yes | 930 | 389 | 510 | 218 | 13 | 71 | 0 | 29 | 210 |
| 040131125221 | Yes | 3060 | 816 | 3043 | 0 | 0 | 0 | 0 | 699 | 1545 |
| 040131125222 | Yes | 996 | 781 | 780 | 0 | 0 | 0 | 0 | 54 | 161 |
| 040131125223 | Yes | 2787 | 2136 | 2555 | 0 | 0 | 0 | 0 | 252 | 399 |
| 040131125231 | Yes | 2396 | 638 | 787 | 778 | 401 | 66 | 74 | 62 | 377 |
| 040131125232 | No | 0 | 0 | 0 | 0 | 0 | 0 | 0 | 0 | 0 |
| 040131125233 | Yes | 2039 | 798 | 1602 | 229 | 38 | 62 | 0 | 397 | 515 |
| 040131125241 | Yes | 3079 | 868 | 1382 | 487 | 50 | 47 | 40 | 680 | 907 |
| 040131125242 | Yes | 1979 | 430 | 779 | 955 | 163 | 0 | 0 | 190 | 241 |
| 040131125243 | No | 2 | 2 | 0 | 0 | 0 | 0 | 0 | 0 | 0 |
| 040131126011 | Yes | 967 | 594 | 930 | 25 | 0 | 0 | 16 | 235 | 97 |
| 040131126012 | Yes | 2540 | 1030 | 2196 | 170 | 159 | 55 | 0 | 521 | 605 |
| 040131126021 | Yes | 2237 | 726 | 2228 | 0 | 86 | 0 | 0 | 670 | 755 |
| 040131126022 | Yes | 2433 | 1007 | 2161 | 0 | 16 | 0 | 0 | 303 | 1107 |
| 040131126023 | Yes | 1728 | 878 | 1564 | 0 | 0 | 14 | 0 | 288 | 548 |
| 040131126024 | Yes | 2306 | 1418 | 2262 | 0 | 0 | 0 | 0 | 384 | 504 |
| 040131127001 | Yes | 2657 | 1108 | 2399 | 0 | 28 | 55 | 11 | 781 | 674 |
| 040131127002 | Yes | 1974 | 960 | 1764 | 0 | 0 | 52 | 0 | 563 | 399 |
| 040131127003 | Yes | 2818 | 1163 | 2586 | 0 | 224 | 0 | 0 | 351 | 1080 |
| 040131127004 | Yes | 338 | 269 | 254 | 32 | 0 | 6 | 0 | 7 | 24 |
| 040131129001 | No | 1180 | 945 | 188 | 19 | 19 | 10 | 0 | 63 | 124 |
| 040131129002 | Yes | 929 | 459 | 472 | 28 | 35 | 41 | 0 | 197 | 169 |
| 040131129003 | No | 1096 | 775 | 375 | 72 | 17 | 0 | 0 | 38 | 194 |
| 040131129004 | Yes | 1425 | 506 | 1187 | 70 | 7 | 16 | 3 | 89 | 734 |
| 040131130001 | No | 2935 | 1513 | 382 | 124 | 906 | 108 | 0 | 74 | 210 |
| 040131130002 | No | 1106 | 683 | 172 | 241 | 0 | 85 | 0 | 31 | 66 |
| 040131131001 | No | 1666 | 949 | 234 | 522 | 49 | 18 | 0 | 22 | 106 |
| 040131131001 | No | 1767 | 1327 | 305 | 78 | 50 | 10 | 0 | 23 | 100 |
| 040131131002 | No | 2404 | 1789 | 578 | 89 | 37 | 152 | 0 | 74 | 263 |
| 040131131005 | Yes | 1341 | 565 | 869 | 120 | 5 | 102 | 0 | 111 | 440 |
| 040131132012 | Yes | 903 | 421 | 649 | 34 | 13 | 100 | 0 | 167 | 249 |
| 040131132021 | Yes | 974 | 688 | 587 | 40 | 23 | 9 | 0 | 167 | 47 |
| 040131132022 | Yes | 1167 | 429 | 859 | 40 69 | 47 | 0 | 0 | 107 | 517 |
| 040131132022 | Yes | 1622 | 827 | 977 | 51 | 47 | 13 | 0 | 103 | 537 |
| | | | | | | | | - | | |
| 040131132042 040131132043 | Yes | 484 378 | 172 181 | 304 108 | 26 35 | 33 0 | 0 79 | 0 | 55 0 | 198 83 |
| | Yes | | | | | 7 | | | | 229 |
| 040131133011 | Yes | 1491 | 648 | 720 | 587 | | 3 | 0 | 17 | |
| 040131133012 | Yes | 1414 | 745 | 1157 | 171 | 0 | 0 | 0 | 152 | 346 |
| 040131133013 | Yes | 551 | 451 | 284 | 28 | 0 | 0 | 0 | 14 | 58 |
| 040131133014 | Yes | 292 | 89 | 197 | 24 | 35 | 0 | 0 | 31 | 113 |
| 040131135021 | Yes | 3243 | 1238 | 2679 | 494 | 0 | 0 | 0 | 233 | 1278 |
| 040131135031 | Yes | 2316 | 1246 | 2013 | 57 | 70 | 0 | 0 | 153 | 790 |
| 040131135032 | Yes | 2406 | 858 | 1703 | 244 | 14 | 0 | 0 | 180 | 1110 |
| 040131135033 | No | 104 | 104 | 38 | 0 | 0 | 0 | 0 | 0 | 0 |
| 040131136011 | Yes | 2532 | 1866 | 2178 | 149 | 1 | 40 | 0 | 219 | 257 |
| 040131136012 | No | 0 | 0 | | 0 | 0 | 0 | 0 | 0 | 0 |
| 040131136013 | Yes | 2379 | 1597 | 1190 | 149 | 212 | 144 | 0 | 63 | 214 |
| 040131136021 | Yes | 2012 | 510 | 1474 | 391 | 96 | 0 | 0 | 358 | 657 |
| 040131136022 | Yes | 2280 | 880 | 1338 | 439 | 63 | 0 | 0 | 414 | 484 |
| 040131137011 | Yes | 833 | 468 | 646 | 0 | 31 | 0 | 0 | 121 | 213 |
| 040131137012 | Yes | 593 | 205 | 106 | 248 | 0 | 0 | 0 | 0 | 140 |
| 040131137013 | Yes | 2265 | 966 | 1136 | 339 | 136 | 62 | 0 | 93 | 669 |
| 040131137014 | Yes | 1908 | 450 | 1468 | 150 | 7 | 55 | 0 | 328 | 918 |
| 040131137021 | Yes | 694 | 153 | 547 | 12 | 0 | 0 | 0 | 18 | 511 |
| 040131137022 | Yes | 1846 | 276 | 538 | 906 | 121 | 16 | 0 | 16 | 511 |
| | | - | 0 | 0 | 0 | 0 | 0 | 0 | 0 | |
| 040131138001 | No | 0 | 0 | 0 | 0 | 0 | 0 | 0 | 0 | 0 |

| | Minority Above Average | Total | | Hispanic or | | American | | Native | | |
|------------------------------|---------------------------|--------------|------------|-------------|-------------|------------|---------|----------|------------|------------|
| GEO ID | %? | Population | White | Latino | Black | Indian | Asian | Hawaiian | Other | TwoRaces |
| 040131138003 | No | 24 | 24 | 0 | 0 | 0 | 0 | 0 | 0 | |
| 040131138004 | Yes | 469 | 226 | 97 | 151 | 0 | 38 | 0 | 48 | 6 |
| 040131138005 | Yes | 261 | 107 | 124 | 25 | 0 | 0 | 0 | 3 | 126 |
| 040131138006 | No | 0 | 0 | 0 | 0 | 0 | 0 | 0 | 0 | 0 |
| 040131138007 | Yes | 568 | 365 | 457 | 8 | 0 | 2 | 0 | 12 | 181 |
| 040131139001 | Yes | 113 | 20 | 31 | 32 | 33 | 0 | 0 | 0 | 28 |
| 040131139002 | Yes | 1419 | 474 | 977 | 356 | 131 | 0 | 0 | 102 | 356 |
| 040131140001 | Yes | 509 | 305 | 388 | 61 | 0 | 0 | 0 | 42 | 101 |
| 040131140002 | Yes | 8 | 8 | 8 | 0 | 0 | 0 | 0 | 0 | 0 |
| 040131140003 | No | 1014 | 806 | 92 | 77 | 0 | 82 | 0 | 0 | 49 |
| 040131140004 | No | 334 | 261 | 84 | 0 | 0 | 31 | 0 | 24 | 18 |
| 040131141001 | No | 2061 | 1474 | 430 | 278 | 88 | 23 | 0 | 25 | 173 |
| 040131142001 | Yes | 933 | 305 | 531 | 170 | 84 | 0 | 0 | 140 | 234 |
| 040131143011 | Yes | 868 1332 | 364 396 | 447 1099 | 32 146 | 52 11 | 0 | 0 | 14 228 | 406 |
| 040131143021 040131143022 | Yes Yes | 1332 | 396 | 656 | 593 | 45 | 26 | 0 | 228 | 551 329 |
| 040131143022 | Yes | 1687 | 495 | | 43 | 140 | 20 | | 628 | |
| 040131144011 | Yes | 731 | 495 | 1537 645 | 43 | 140 | 5 | 8 0 | 628 129 | 373 141 |
| 040131144021 | Yes | 1025 | 432 | 840 | 13 | 25 | 26 | 0 | 129 | 141 |
| 040131144022 | Yes | 1023 | 650 | 1556 | 0 | 106 | 12 | 0 | 599 | 341 |
| 040131145002 | Yes | 637 | 419 | 601 | 0 | 0 | 0 | 0 | 105 | 113 |
| 040131145003 | Yes | 1879 | 845 | 1571 | 19 | 53 | 56 | 0 | 513 | 393 |
| 040131146001 | Yes | 1364 | 661 | 1205 | 32 | 8 | 0 | 0 | 160 | 503 |
| 040131147041 | Yes | 1988 | 1003 | 1474 | 66 | 107 | 0 | 0 | 498 | 314 |
| 040131147051 | Yes | 3325 | 1375 | 874 | 817 | 343 | 13 | 0 | 452 | 325 |
| 040131148001 | Yes | 1468 | 731 | 1189 | 60 | 86 | 18 | 0 | 134 | 439 |
| 040131148002 | Yes | 1174 | 451 | 1005 | 85 | 0 | 0 | 0 | 162 | 476 |
| 040131148003 | Yes | 478 | 197 | 298 | 27 | 21 | 0 | 0 | 70 | 163 |
| 040131149001 | Yes | 1967 | 895 | 1198 | 326 | 85 | 149 | 0 | 311 | 201 |
| 040131149002 | Yes | 548 | 240 | 384 | 0 | 52 | 0 | 0 | 41 | 215 |
| 040131149003 | Yes | 202 | 100 | 135 | 48 | 0 | 0 | 0 | 7 | 47 |
| 040131152001 | No | 0 | 0 | 0 | 0 | 0 | 0 | 0 | 0 | 0 |
| 040131152002 | Yes | 1855 | 842 | 986 | 121 | 46 | 146 | 181 | 179 | 340 |
| 040131152003 | Yes | 1572 | 746 | 1217 | 80 | 96 | 0 | 0 | 72 | 578 |
| 040131153001 | Yes | 1606 | 790 | 1056 | 498 | 26 | 5 | 0 | 19 | 268 |
| 040131153002 | Yes | 1159 | 403 | 741 | 148 | 66 | 0 | 0 | 218 | 324 |
| 040131154001 | Yes | 586 | 228 | 370 | 144 | 0 | 0 | 0 | 75 | 139 |
| 040131154002 | Yes | 1102 | 354 | 1000 | 0 | 0 | 0 | 0 | 202 | 546 |
| 040131155001 | Yes | 2035 | 1184 | 1859 | 0 | 17 | 0 | 14 | 546 | 274 |
| 040131155002 | Yes | 1829 | 925 | 1620 | 18 | 0 | 0 | 0 | 452 | 434 |
| 040131156001 040131156002 | Yes | 2052 2189 | 301 657 | 771 1760 | 1134 290 | 143 112 | 27 0 | 0 | 93 284 | 354 828 |
| 040131158002 | Yes Yes | 1757 | 549 | 1780 | 230 | 31 | 0 | 18 0 | 642 | 535 |
| 040131157002 | Yes | 2659 | 861 | 1572 | 628 | 0 | 18 | 0 | 533 | |
| 040131157002 | Yes | 2033 | 211 | | 217 | 105 | 0 | 0 | 685 | 963 |
| 040131157004 | Yes | 860 | 422 | 749 | 0 | 0 | 0 | 0 | 198 | 240 |
| 040131158011 | Yes | 2390 | 1054 | 1669 | 281 | 214 | 49 | 0 | 207 | 585 |
| 040131158012 | Yes | 1857 | 584 | 1504 | 302 | 0 | 0 | 0 | 437 | 534 |
| 040131158021 | Yes | 1933 | 472 | 1656 | 69 | 25 | 0 | 0 | 347 | 1020 |
| 040131158022 | Yes | 1892 | 869 | 1533 | 200 | 38 | 0 | 0 | 171 | 614 |
| 040131159001 | Yes | 2180 | 888 | 1509 | 326 | 26 | 19 | 0 | 210 | 711 |
| 040131159002 | Yes | 1971 | 1073 | 1656 | 2 | 15 | 10 | 0 | 810 | 61 |
| 040131159003 | Yes | 2074 | 851 | 1383 | 388 | 209 | 51 | 0 | 87 | 488 |
| 040131160001 | Yes | 1553 | 408 | 672 | 874 | 5 | 0 | 0 | 34 | 232 |
| 040131160002 | Yes | 1831 | 462 | 997 | 584 | 148 | 0 | 0 | 372 | 265 |
| 040131160003 | Yes | 1126 | 627 | 260 | 40 | 41 | 190 | 0 | 74 | 154 |
| 040131160004 | Yes | 2338 | 846 | 1180 | 537 | 47 | 76 | 0 | 571 | 261 |
| 040131161001 | Yes | 2015 | 482 | 924 | 876 | 97 | 0 | 0 | 336 | 224 |
| 040131161002 | Yes | 2066 | 995 | 1073 | 606 | 0 | 179 | 0 | 12 | 274 |
| 040131161003 | Yes | 462 | 207 | 253 | 143 | 0 | 16 | 0 | 96 | 0 |
| 040131162021 | Yes | 1411 1679 | 739 | | 78 | 25 | 0 | 0 | 139 | |
| | | | 734 | 1230 | 143 | 70 | 107 | 0 | 316 | 309 |

| | Minority Above Average | Total | | Hispanic or | | American | | Native | | |
|--------------|---------------------------|------------|-------|-------------|-------|----------|-------|----------|-------|----------|
| GEO ID | %? | Population | White | Latino | Black | Indian | Asian | Hawaiian | Other | TwoRaces |
| 040131162023 | Yes | 1025 | 409 | 767 | 26 | 10 | 3 | 0 | 114 | 463 |
| 040131162024 | Yes | 902 | 167 | 580 | 177 | 22 | 0 | 0 | 428 | 10 |
| 040131162031 | Yes | 1485 | 811 | 1121 | 81 | 0 | 32 | 0 | 161 | 400 |
| 040131162032 | Yes | 2559 | 737 | 419 | 885 | 42 | 169 | 453 | 47 | 22 |
| 040131162033 | Yes | 2982 | 1055 | 1434 | 235 | 0 | 344 | 58 | 178 | 1112 |
| 040131162041 | Yes | 1755 | 542 | 1395 | 44 | 16 | 29 | 0 | 109 | 101 |
| 040131162042 | Yes | 1422 | 487 | 1044 | 24 | 40 | 0 | 0 | 410 | 46 |
| 040131162043 | Yes | 1232 | 714 | 587 | 173 | 17 | 0 | 0 | 245 | 8 |
| 040131162051 | Yes | 1197 | 699 | 606 | 69 | 0 | 33 | 0 | 149 | 24 |
| 040131162052 | Yes | 1072 | 502 | 652 | 157 | 11 | 11 | 0 | 185 | 20 |
| 040131162053 | Yes | 1706 | 551 | 823 | 486 | 18 | 76 | 5 | 220 | 35 |
| 040131163001 | Yes | 1602 | 676 | 995 | 185 | 43 | 87 | 0 | 35 | 57 |
| 040131163002 | Yes | 2581 | 691 | 1505 | 972 | 0 | 23 | 0 | 188 | 70 |
| 040131163003 | Yes | 1998 | 1047 | 955 | 603 | 134 | 33 | 0 | 115 | 6 |
| 040131164001 | Yes | 2683 | 962 | 2287 | 111 | 0 | 0 | 0 | 281 | 132 |
| 040131164002 | Yes | 655 | 291 | 513 | 12 | 12 | 0 | 0 | 53 | 28 |
| 040131164003 | Yes | 1523 | 608 | 914 | 332 | 12 | 25 | 14 | 130 | 40 |
| 040131164004 | Yes | 1052 | 356 | 759 | 74 | 65 | 0 | 0 | 193 | 36 |
| 040131165001 | Yes | 1893 | 1390 | 1871 | 0 | 53 | 22 | 0 | 123 | 30 |
| 040131165002 | Yes | 1617 | 677 | 1182 | 85 | 0 | 0 | 0 | 121 | 734 |
| 040131165003 | Yes | 1463 | 422 | 1124 | 167 | 38 | 0 | 0 | 518 | 31 |
| 040131166051 | Yes | 1127 | 211 | 267 | 343 | 0 | 31 | 0 | 222 | 320 |
| 040131166052 | Yes | 2125 | 716 | 1257 | 79 | 59 | 331 | 0 | 437 | 503 |
| 040131166053 | Yes | 1375 | 568 | 547 | 370 | 0 | 157 | 0 | 259 | 2: |
| 040131166054 | Yes | 2580 | 622 | 1541 | 427 | 0 | 0 | 0 | 891 | 64 |
| 040131166061 | Yes | 1831 | 860 | 1323 | 63 | 0 | 33 | 0 | 773 | 10 |
| 40131166062 | Yes | 1716 | 603 | 631 | 573 | 16 | 159 | 0 | 156 | 20 |
| 40131166063 | Yes | 2544 | 521 | 1117 | 847 | 0 | 364 | 0 | 440 | 37 |
| 40131166071 | Yes | 2867 | 1173 | 1735 | 458 | 28 | 97 | 0 | 757 | 354 |
| 40131166072 | Yes | 1371 | 395 | 685 | 563 | 0 | 57 | 0 | 160 | 20: |
| 40131166072 | Yes | 2451 | 760 | 1221 | 558 | 28 | 35 | 0 | 883 | 187 |
| | | | | | | | | - | | |
| 040131166102 | Yes | 2851 | 1529 | 1444 | 331 | 221 | 114 | 80 | 197 | 379 |
| 040131166103 | Yes | 1496 | 529 | 587 | 258 | 65 | 282 | 0 | 0 | 362 |
| 040131166111 | Yes | 2471 | 1075 | 1057 | 491 | 0 | 95 | 99 | 224 | 48 |
| 040131166112 | Yes | 1765 | 915 | 723 | 172 | 29 | 128 | 43 | 309 | 16 |
| 040131166121 | Yes | 3157 | 680 | 1218 | 1216 | 28 | 206 | 0 | 442 | 58 |
| 040131166122 | Yes | 1173 | 626 | 416 | 79 | 0 | 135 | 0 | 52 | 28: |
| 040131166123 | Yes | 2377 | 965 | 1259 | 435 | 22 | 0 | 0 | 654 | 30: |
| 040131166141 | Yes | 3709 | 1139 | 2230 | 699 | 0 | 258 | 0 | 1256 | 357 |
| 040131166151 | Yes | 2301 | 878 | 2038 | 29 | 1 | 0 | 0 | 576 | 81 |
| 040131166152 | Yes | 1546 | 693 | 804 | 537 | 0 | 0 | 0 | 0 | 310 |
| 040131166161 | Yes | 2666 | 1197 | 1478 | 403 | 0 | 9 | 0 | 429 | 628 |
| 040131166162 | Yes | 2566 | 893 | 997 | 1157 | 51 | 19 | 0 | 217 | 22 |
| 040131166171 | Yes | 1450 | 642 | 546 | 187 | 3 | 122 | 0 | 154 | 343 |
| 040131166172 | Yes | 2199 | 1316 | 1382 | 53 | 253 | 0 | 0 | 150 | 42 |
| 40131166181 | Yes | 2865 | 977 | 1474 | 466 | 89 | 95 | 0 | 616 | 62 |
| 40131166182 | Yes | 2551 | 1028 | 1297 | 501 | 0 | 0 | 0 | 310 | 71 |
| 40131166191 | Yes | 1708 | 905 | 604 | 467 | 14 | 77 | 0 | 233 | 1 |
| 40131166192 | Yes | 3453 | 1561 | 1699 | 673 | 0 | 233 | 0 | 767 | 21 |
| 40131166201 | Yes | 644 | 415 | 304 | 0 | 0 | 0 | 0 | 60 | 16 |
| 40131166202 | Yes | 1721 | 1071 | 571 | 381 | 0 | 18 | 0 | 12 | 23 |
| 40131166203 | Yes | 1541 | 570 | 901 | 234 | 0 | 13 | 0 | 286 | 43 |
| 40131166204 | Yes | 2479 | 800 | 1051 | 700 | 0 | 0 | 0 | 826 | 15 |
| 40131166205 | Yes | 1661 | 729 | 693 | 210 | 28 | 12 | 0 | 352 | 33 |
| 40131166211 | Yes | 3489 | 1625 | 1739 | 353 | 0 | 189 | 0 | 882 | 44 |
| 40131166212 | Yes | 2309 | 875 | 769 | 644 | 11 | 109 | 0 | 474 | 19 |
| 40131167031 | Yes | 2376 | 1443 | 705 | 232 | 0 | 16 | 0 | 109 | 57 |
| 40131167032 | Yes | 2370 | 976 | 1386 | 367 | 31 | 10 | 0 | 292 | 43 |
| 40131167033 | Yes | 1041 | 440 | 540 | 183 | 25 | 60 | 0 | 42 | 29 |
| 40131167033 | No | 1041 | 1482 | 388 | 0 | 0 | 0 | 0 | 38 | 29 |
| 40131167071 | | 1811 | | | 30 | 0 | 35 | 0 | 38 | 29 9 |
| 14012110/U/2 | No | 1210 | 1018 | 112 | 30 | U | 35 | U | 39 | 94 |

| 660 0NoreNoreNoreNoreNoreNoreNoreNoreNoreNoreNoreNoreNoreNoreNoreNoreNoreNoreNoreNoreNoreNoreNoreNoreNoreNoreNoreNoreNoreNoreNoreNoreNoreNoreNoreNoreNoreNoreNoreNoreNoreNoreNoreNoreNoreNoreNoreNoreNoreNoreNoreNoreNoreNoreNoreNoreNoreNoreNoreNoreNoreNoreNoreNoreNoreNoreNoreNoreNoreNoreNoreNoreNoreNoreNoreNoreNoreNoreNoreNoreNoreNoreNoreNoreNoreNoreNoreNoreNoreNoreNoreNoreNoreNoreNoreNoreNoreNoreNoreNoreNoreNoreNoreNoreNoreNoreNoreNoreNoreNoreNoreNoreNoreNoreNoreNoreNoreNoreNoreNoreNoreNoreNoreNoreNoreNoreNoreNoreNoreNoreNoreNoreNoreNoreNoreNoreNoreNoreNoreNoreNoreNoreNoreNoreNoreNoreNoreNoreNoreNoreNoreNoreNoreNoreNore | | Minority | | | | | | | | | |
|----------------------------------------------------------------------------------------------------------------------------------------------------------------------------------------------------------------------------------------------------------------------------------------------------------------------------------------------------------------------------------------------------------------------------------------------------------------------------------------------------------------------------------------------------------------------------------------------------------------------------------------------------------------------------------------------------------------------------------------------------------------------------------------------------------------------------------------------------------------------------------------------------------------------------------------------------------------------------------------------------------------------------------------------------------------------------------------------------------------------------------------------------------------------------------------------------------------------------------------------------------------------------------------------------------|--------------|----------|------|-------|------|-------|-----|-------|----|-------|----------|
| Dob.11110702 No 1074 662 140 98 244 47 0 51 1071 04031110703 No 1303 1211 125 22 0 126 0 0 2 525 04031150702 Yes 5259 1059 629 230 0 522 41 331 166 04031150701 No 1107 155 172 16 0 100 100 100 100 100 100 100 100 100 100 100 100 100 100 100 100 100 100 100 100 100 100 100 100 100 100 100 100 100 100 100 100 100 100 100 100 100 100 100 100 100 100 100 100 100 100 100 100 100 100 100 100 | GEO ID | - | | White | - | Black | | Asian | | Other | TwoRaces |
| No. 1782 1793 129 120 77 16 0 0 131 Odd31137034 No. 1303 121 125 220 0 0 122 41 331 166 Odd31137012 No. 1388 1634 132 7 78 133 0 156 157 Odd31157012 No. 1377 1558 72 36 0 163 0 100 101 0 105 333 Odd31157121 No. 1725 1559 177 29 161 79 150 0 100 101 103 0 105 233 Odd31157121 No. 1252 147 640 107 13 130 0 170 131 0 132 133 133 133 133 133 131 133 133 133 133 133 133 133 133 133 13 | | | | | | | | | | | |
| NonNon13031212121522000116000235500511150702Yes52835223070727270707070707070707070707070707070707070707070707070707070707070707070707070707070707070707070707070707070707070707070707070707070707070707070707070707070707070707070707070707070707070707070707070707070707070707070707070707070707070707070707070707070707070707070707070707070707070707070707070707070707070707070707070707070707070 <td></td> <td></td> <td></td> <td></td> <td></td> <td></td> <td></td> <td></td> <td></td> <td>-</td> <td></td> | | | | | | | | | | - | |
| Debilision Yes 2005 0.00 222 41 331 166 0031116702 Ne 158 352 201 1 0 12 84 331 05 153 00311167102 Ne 1577 1589 72 36 0 0 0 0 0 0 0 0 0 0 0 0 0 0 0 0 0 0 0 0 0 0 0 0 0 0 0 0 0 0 0 0 0 0 0 0 0 0 0 0 0 0 0 0 0 0 0 0 0 0 0 0 0 0 0 0 0 0 0 0 0 0 0 0 0 0 0 0 0 0 0 0 0 0 0 | | | | | | - | | - | | | |
| Deballar 00031136700No5286326306160132006363550003136700No1607134169000000000000000000000000000000000000000000000000000000000000000000000000000000000000000000000000000000000000000000000000000000000000000000000000000000000000000000000000000000000000 | | | | | | | - | | - | | |
| 00013167201 No 1822 1634 32 77 78 33 00 55 0001316701 No 1767 1589 72 36 0 63 0 70 9 00013167111 No 751 559 167 729 768 761 751 750 760 751 760 751 760 751 760 751 751 760 751 760 751 760 751 760 751 751 750 760 751 751 750 751 750 751 750 751 750 751 750 751 750 751 750 751 750 751 751 751 751 751 751 751 751 751 751 751 751 751 751 751 751 751 751 751 751 751 751 751 751 751 751 751 | | | | | | | | | | | |
| Ox031147702 No 1107 1134 1169 10 101 101 101 1167 118 Ox031147701 No 757 158 72 35 00 63 0 73 Ox031147712 Yee 128 658 328 153 84 91 0 155 200 Ox031147712 No 1257 640 107 53 284 0 93 374 Ox031147713 No 852 130 640 100 0 10 0 16 134 Ox031147713 No 852 136 0 0 0 0 13 0 137 Ox031147713 No 1365 146 240 0 111 274 0 120 113 Ox031147714 No 1425 143 140 0 141 147 Ox031147714 No 1568 452 55 | | | | | | | - | | | | |
| 0013116/11 No 177 1589 72 78 50 167 79 9 0 135 30 0013116/11 Yes 1328 663 326 153 84 91 0 155 246 0013116/12 Ne 1525 156 56 160 250 151 246 0 151 246 0013116/12 Ne 1525 167 51 246 250 151 240 0 151 240 0 151 250 151 240 0 0 131 0 151 230 0 0 151 240 151 151 160 111 170 151 150 161 171 170 151 150 161 171 170 151 150 161 171 171 171 171 171 171 171 171 171 171 171 171 171 | | | | | | | | 101 | | | |
| 0001116/11 No 751 559 167 29 15 91 0 105 202 0011116/12 Yes 132 660 107 53 284 0 151 202 0011116/12 No 251 170 551 284 0 51 341 0011116/12 No 2821 170 551 284 0 171 0 171 0011116/13 No 8821 130 0 0 171 0 171 0011116/13 No 1136 172 0 131 0 131 0 131 131 0011116/12 No 1126 290 151 651 131 131 131 131 131 131 131 131 131 131 131 131 131 131 131 131 131 131 131 131 131 131 131 131 <th< th=""><td></td><td></td><td></td><td></td><td></td><td>36</td><td></td><td></td><td>0</td><td></td><td></td></th<> | | | | | | 36 | | | 0 | | |
| 0001116/12Yes13266333215384491011524240001116/12No12511675164616015124801933740001116/13No2251170551648521055017100171001760001116/13No8251170054162000000001101760001116/13No1425116620000000001111770001116/13No1425116620000000001111770001116/14No1425165694000111112400.001111200001116/12No112062213167526400.10131131131131131131131131131131131131131131131131131131131131131131131131131131131131131131131131131131131131131131131131131131131131131131131131131131131131131131131131131131131131131131131 | | | | | | | 15 | 19 | 0 | 105 | |
| OP01116/121No255143764010752826400112181D013116/121NO28511700558279279370390390390390391390391391391391391391391391391391391391391391391391391391391391391391391391391391391391391391391391391391391391391391391391391391391391391391391391391391391391391391391391391391391391391391391391391391391391391391391391391391391391391391391391391391391391391391391391391391391391391391391391391391391391391391391391391391391391391391391391391391391391391391391391391391391391391391391391391391391391391391391391391391391391391391 | | Yes | 1328 | | 328 | 153 | | 91 | 0 | 115 | |
| D001316712 NO 2251 1700 551 229 1 390 0 931 746 D001316713 NO 856 626 13 0 17 0 0 3374 D001316713 NO 1135 700 219 189 0 0 17 0 164 338 D001316713 NO 1425 1145 740 0 0 13 0 0 131 0 0 131 0 0 131 0 0 131 0 0 131 0 120 0 131 0 0 131 0 0 131 0 0 0 131 0 0 0 131 0 0 131 0 0 0 131 0 0 0 131 0 0 131 0 0 0 131 0 0 131 0 0 1 | 040131167121 | | | 1437 | | 107 | 51 | 284 | 0 | 152 | |
| Op01316733 No 826 550 48 52 00 52 11 0 176 00013167133 No 1136 709 219 189 0 0 0 0 10 0 111 177 00013167134 No 14425 1033 113 0 0 0 113 0 386 112 00013167144 No 1405 1626 294 0 112 10 168 0 387 122 00013167124 No 1129 882 131 67 521 64 0 17 37 00013167124 No 1668 529 75 45 0 75 0 0 61 100 61 100 61 100 61 100 61 100 61 100 61 100 61 100 61 100 61 100 111 10 0 <td>040131167122</td> <td>No</td> <td>1527</td> <td>967</td> <td>51</td> <td>64</td> <td>266</td> <td>48</td> <td>0</td> <td>1</td> <td>181</td> | 040131167122 | No | 1527 | 967 | 51 | 64 | 266 | 48 | 0 | 1 | 181 |
| D001316732 No 866 826 13 0 0 17 0 0 23 0001316733 No 1436 1146 240 0 0 0 0 110 0 111 00131167141 No 1425 1003 103 0 0 113 0 115 0 117 00131167141 No 1406 888 178 112 10 166 0 173 70 00131167141 No 668 529 75 45 0 26 4 40 157 00131167171 Yes 1116 942 552 58 137 72 0 7 200 0 161 100 00131167181 No 128 942 152 191 0 0 163 10 9 166 100 0 161 100 1013 10 10 10 10 </th <td>040131167123</td> <td>No</td> <td>2851</td> <td>1700</td> <td>581</td> <td>293</td> <td>1</td> <td>390</td> <td>0</td> <td>93</td> <td>374</td> | 040131167123 | No | 2851 | 1700 | 581 | 293 | 1 | 390 | 0 | 93 | 374 |
| D0031167133 No 1136 709 219 189 0 0 0 100 0 110 040131167134 No 1425 1033 103 0 0 113 0 0 113 171 040131167134 No 1425 1033 112 110 168 0 105 113 040131167141 No 1126 529 75 45 0 26 4 49 155 040131167171 Yes 174 678 408 510 97 100 0 61 100 040131167172 Yes 174 678 408 510 77 10 0 62 100 040131167191 No 1464 1049 357 125 29 100 0 61 10 107 201 040131167191 No 1514 177 200 30 117 213 101 | | No | 821 | 530 | 48 | 52 | 0 | 52 | 11 | 0 | 176 |
| D0013167134 No 1448 1146 240 0 102 0 111 177 0401316714 No 1406 888 178 112 10 168 0 105 113 04013167142 No 261 1666 294 0 111 274 0 202 120 04013167151 No 668 599 75 45 0 26 0 17 37 04013167171 Yes 116 992 552 58 137 72 0 7 200 04013167171 Yes 116 647 272 101 0 651 100 04013167181 No 184 599 286 115 78 141 0 129 121 04013167181 No 1859 592 293 42 0 64 0 303 139 04013167201 No 1555 | 040131167132 | No | 866 | 826 | 13 | 0 | 0 | 17 | 0 | 0 | 23 |
| 04013167135 No 1425 103 130 0 0 131 0 367 12 04013167141 No 1406 898 178 112 100 168 0 105 1130 04013167142 No 129 892 131 67 52 64 0 17 37 0401316712 No 1668 529 75 45 0 26 4 49 155 0401316712 Yes 1464 1049 357 125 50 100 0 61 1000 0401316712 Yes 111 647 222 157 13 0 0 64 19 040 150 111 0 0 150 91 201 221 204 30 0 0 28 1131 0401316712 No 1355 991 201 27 43 0 0 0 | 040131167133 | No | 1136 | 709 | 219 | 189 | 0 | 0 | 0 | 49 | 189 |
| 04013167/41 No 1406 88 178 112 10 113 0.0 113 04013167142 No 2051 1626 294 0 111 274 0 20 210 04013167152 No 668 529 75 45 0 25 4 49 15 04013167171 Yes 1146 942 552 58 137 715 0 0 65 270 04013167171 Yes 1141 647 272 157 11 0 0 63 169 04013167181 No 1144 157 202 151 24 10 153 0 25 113 04013167131 No 1134 157 201 27 21 90 0 45 133 0401316721 No 1135 133 233 24 24 35 49 0 0 25< | 040131167134 | No | 1436 | 1146 | 240 | 0 | 0 | 102 | 0 | 11 | 177 |
| 040131167142 No 1203 1676 294 0 11 274 0 200 040131167112 No 1129 882 131 67 52 64 0 177 040131167112 No 668 529 53 137 0 0 6 257 040131167121 Yes 174 678 408 177 120 0 7 200 040131167121 No 1446 1049 357 125 130 0 61 100 040131167191 No 2229 1571 342 0.61 7.8 141 0 157 211 040131167191 No 1844 1577 102 0 36 113 36 040131167101 No 1848 1577 102 24 0 0 28 113 040131167201 No 1848 1413 168 0 0 < | 040131167135 | No | 1425 | 1033 | 130 | 0 | 0 | 13 | 0 | 367 | 12 |
| 040131167151 No 1128 892 131 67 52 64 0 17 37 040131167152 No 1668 525 75 45 0 26 4 49 15 040131167172 Yes 116 642 552 58 137 72 0 7 200 040131167182 Yes 111 647 722 197 11 0 0 87 160 040131167191 No 1281 579 286 157 8141 0 0 99 040131167191 No 1384 157 102 0 30 141 0 157 211 040131167191 No 1385 199 201 27 23 90 0 0 28 138 040131167201 No 1425 993 74 117 23 58 34 1157 2158 <t< th=""><td>040131167141</td><td>No</td><td>1406</td><td>898</td><td>178</td><td>112</td><td>10</td><td>168</td><td>0</td><td>105</td><td>113</td></t<> | 040131167141 | No | 1406 | 898 | 178 | 112 | 10 | 168 | 0 | 105 | 113 |
| 040131167152 No 668 529 75 45 0 266 4 499 155 040131167171 Yes 1146 942 552 58 137 72 0 7 200 040131167181 No 1464 1049 357 125 29 100 0 61 100 040131167182 Yes 111 647 272 197 11 0 0 87 169 040131167192 Yes 121 579 286 115 78 141 0 157 211 040131167192 No 1355 991 201 27 21 90 0 28 198 040131167202 No 1155 1353 318 0 256 0 37 188 04013116721 No 1125 893 141 168 0 130 0 0 157 04013116721 </th <td></td> <td>No</td> <td>2051</td> <td>1626</td> <td>294</td> <td>0</td> <td>11</td> <td>274</td> <td>0</td> <td>20</td> <td>120</td> | | No | 2051 | 1626 | 294 | 0 | 11 | 274 | 0 | 20 | 120 |
| De0131167171 Yes 1774 678 008 510 97 196 0 36 257 000131167112 Yes 1116 942 552 58 137 702 00 7 200 000131167182 Yes 1111 647 222 197 11 0 0 87 169 000131167181 No 1281 579 286 115 78 141 0 157 211 040131167191 No 1300 1305 993 201 27 21 90 0 28 198 040131167201 No 1150 952 393 42 0 64 0 0.033 139 040131167201 No 1445 893 274 117 22 58 34 115 275 04013116721 No 1176 1448 14 0 0 157 275 040 | 040131167151 | No | 1129 | 892 | 131 | 67 | 52 | 64 | 0 | 17 | 37 |
| 04031167121Yes141694255258137720720072000040131167181Wro114640199727129100068169040131167192Wro22291571342261264340099040131167192Wro1814157728611578141046511304031167193Nro18141577202030149046513304031167194Nro1550991203242064030313904031167201Nro1550991203242064030313904031167202Nro15705892741172358441580403116721Nro18981413168005301570403116721Nro11751144140013001360403116721Nro11761148140013001360403116723Nro117611481400140001360403116723Nro11761148140014000331450403116723Nro117611481400160136241570403116723< | 040131167152 | No | 668 | 529 | 75 | 45 | 0 | 26 | 4 | 49 | 15 |
| 04031167181 No 1464 1049 357 125 29 100 0 661 100 04031167182 Ves 111 67 272 197 11 0 0 873 168 04031167192 Ves 1281 579 286 157 781 141 0 0.0 99 04031167193 No 1814 1577 7010 0 1.99 0. 483 133 0403116711 No 1500 952 393 42 0 64 0.0 228 198 0403116721 No 1425 893 274 117 23 58 344 115 185 0403116721 No 1176 1143 148 0 0 13 0 157 275 0403116721 No 1176 1143 144 0 0 13 0 147 150 0403116725 </th <td>040131167171</td> <td>Yes</td> <td>1774</td> <td>678</td> <td>408</td> <td>510</td> <td>97</td> <td>196</td> <td>0</td> <td>36</td> <td>257</td> | 040131167171 | Yes | 1774 | 678 | 408 | 510 | 97 | 196 | 0 | 36 | 257 |
| 040131167182 Yes 1111 647 272 197 11 0 0 87 040131167191 No 2220 1571 342 261 264 34 0 0 99 040131167192 Yes 1814 1577 012 0 30 149 0 45 131 040131167102 No 1355 991 201 27 21 90 0 28 198 040131167101 No 1355 991 201 27 21 90 0 53 138 040131167101 No 1485 893 274 117 23 58 344 115 185 04013116721 No 1458 1413 166 0 0 157 275 04013116721 No 1176 1148 14 0 0 168 434 04013116725 No 1075 899 7 | 040131167172 | Yes | 1416 | 942 | 552 | 58 | 137 | 72 | 0 | 7 | 200 |
| 040131167191 No 2229 1571 342 261 264 34 0 0 99 040131167192 Yes 1281 579 286 115 78 141 0 157 211 040131167193 No 1335 991 201 27 21 90 0 28 1398 040131167102 No 1500 952 393 42 0 64 0 303 1319 040131167101 No 1425 893 274 117 23 58 34 115 185 04013116711 No 1498 1413 168 0 0 135 0 157 275 04013116712 No 1175 1443 318 0 26 56 0 37 183 04013116725 No 1075 899 70 0 0 14 20 14 20 14 | 040131167181 | No | 1464 | 1049 | 357 | 125 | 29 | 100 | 0 | 61 | 100 |
| 040131167192Yes12815792861157814401571211040131167193No18141577102030144045113040131167204No13559912012721290028139040131167202No11509523932420640303139040131167203No1425893274117235834115185040131167212No1483141316800530157275040131167212No117514181400013200151040131167251No11751418140000151040131167253No177589970000144216040131167273No108835131540160013277040131167273No11688371281360013277040131167273No1528128340104009957040131167273No15837735340104029195040131167273No158378378360132736301427040131167273No257 </th <td>040131167182</td> <td>Yes</td> <td>1111</td> <td>647</td> <td>272</td> <td>197</td> <td>11</td> <td>0</td> <td>0</td> <td>87</td> <td>169</td> | 040131167182 | Yes | 1111 | 647 | 272 | 197 | 11 | 0 | 0 | 87 | 169 |
| 040131167193 No 1814 1577 102 0 30 149 0 45 13 040131167194 No 1355 991 201 27 21 90 0 28 198 04013116701 No 1500 952 393 42 0 64 0 303 138 04013116702 Yes 1071 500 184 352 49 0 0 52 118 04013116721 No 1425 883 274 117 23 58 34 115 185 04013116721 No 1175 1453 318 0 26 56 0 37 183 04013116725 No 1017 899 70 0 132 0 14 20 14 20 33 27 04013116727 No 1085 313 54 0 14 0 0 3 | 040131167191 | No | 2229 | 1571 | 342 | 261 | 264 | 34 | 0 | 0 | 99 |
| 040131167119 No 1355 991 201 27 21 90 0 28 198 040131167201 No 1500 952 333 42 0 64 0 303 139 040131167203 No 1442 893 274 117 23 58 34 115 185 040131167211 No 1898 1443 168 0 0 53 0 157 275 040131167212 No 1175 1443 318 0 26 56 0 37 183 040131167251 No 1176 1148 14 0 0 13 0 0 15 040131167253 No 1075 899 70 0 160 0 13 27 040131167271 No 1089 835 131 54 0 160 0 13 27 040131167271 | 040131167192 | Yes | 1281 | 579 | 286 | 115 | 78 | 141 | 0 | 157 | 211 |
| 040131167201 No 1500 952 393 42 0 64 0 303 139 040131167202 Yes 1071 500 184 352 49 0 0 52 118 04013116721 No 1498 1413 168 0 0 53 0 157 275 04013116721 No 1755 1453 318 0 0.26 56 0 37 183 04013116725 No 1776 1148 14 0 0 130 0 0 15 04013116725 No 1775 899 70 0 0 144 0 0 16 0 0 384 434 04013116727 No 1168 835 131 54 0 160 0 13 277 04013116721 No 1524 124 297 14 0 160 13 | 040131167193 | No | 1814 | 1577 | 102 | 0 | 30 | 149 | 0 | 45 | 13 |
| 040131167202Yes107150018435249005211804013116721No1425893274117235834115185040131167211No17551433318022656037188040131167212No11761144144000130157040131167251No117611481440001400155040131167253No10758997000014400036040131167254Yes227498899723602320384434040131167271No1089835131540040029195040131167271No116883712813601040029195040131167271No116883712813601040029195040131167212No26710921429701040029195040131167212No2671092142970124706612504013116721No267109214297013312014204013116721No275168930266085< | 040131167194 | No | 1355 | 991 | 201 | 27 | 21 | 90 | 0 | 28 | 198 |
| 040131167213 No 1425 893 274 117 23 58 344 115 185 040131167211 No 1898 1413 166 0 0 53 00 157 275 040131167212 No 1755 1453 318 0 26 56 0 37 183 040131167251 No 701 497 106 6 16 42 0 144 126 040131167253 No 7015 899 70 0 140 0 0 36 040131167274 No 1089 835 131 54 0 160 0 143 277 040131167273 No 1168 837 1128 136 0 140 0 49 428 040131167273 No 1168 837 1128 136 0 142 0 42 20 0 3162 | 040131167201 | No | 1500 | 952 | 393 | 42 | 0 | 64 | 0 | 303 | 139 |
| No 1898 1413 168 0 53 0 157 275 040131167212 No 1755 1453 318 0 26 56 0 373 183 040131167251 No 1176 1148 146 0 0 13 0 0 155 040131167252 No 1075 899 70 0 0 144 0 0 33 20 36 040131167251 No 1075 899 77 0 0 140 0 0 33 272 040131167271 No 1089 835 131 54 0 160 0 33 272 04013116727 No 1168 837 128 136 0 104 0 44 403 04013116723 No 1689 372 169 302 66 0 65 0 53 0 <t< th=""><td>040131167202</td><td>Yes</td><td>1071</td><td>500</td><td>184</td><td>352</td><td>49</td><td>0</td><td>0</td><td>52</td><td>118</td></t<> | 040131167202 | Yes | 1071 | 500 | 184 | 352 | 49 | 0 | 0 | 52 | 118 |
| 040131167212No1755145331802656037183040131167251No117611481400130015040131167252No70149710661642014126040131167253No1075889700000384434040131167274No108983513154016001327040131167273No11688371281360104029195040131167273No1168837128136012404942040131167281Yes17939835583401221245527040131167281No262710921429701247066125040131167281No262710921429701247066125040131167291No26554846003312042040131167291No20751689302660850023504013116731No27957831312500235243014523804013116732Yes11546773953201032673243 <td< th=""><td>040131167203</td><td>No</td><td>1425</td><td>893</td><td>274</td><td>117</td><td>23</td><td>58</td><td>34</td><td>115</td><td>185</td></td<> | 040131167203 | No | 1425 | 893 | 274 | 117 | 23 | 58 | 34 | 115 | 185 |
| No 1176 1148 14 0 0 13 0 0 15 040131167252 No 701 497 106 6 16 42 0 14 126 040131167254 No 1075 899 70 0 0 140 0 0 384 040131167254 Yes 2274 898 897 236 0 232 0 384 434 040131167271 No 1168 837 118 136 0 1040 0 29 195 040131167271 No 1168 837 128 136 0 1044 0 29 195 040131167281 Yes 1793 983 558 34 0 192 12 45 577 040131167281 No 2627 1092 142 97 0 1247 0 64 125 040131167291 < | 040131167211 | No | 1898 | 1413 | 168 | 0 | 0 | 53 | 0 | 157 | 275 |
| 040131167252 No 701 497 106 6 16 422 0 144 126 040131167253 No 1075 899 70 0 0 140 0 0 36 040131167254 Yes 227 988 997 236 0 232 0 384 434 040131167271 No 1089 835 131 54 0 100 0 0 29 195 040131167273 No 1168 837 128 136 0 104 0 49 422 04013116728 No 2627 1092 142 97 0 1247 0 66 125 04013116728 No 942 826 21 29 0 33 12 0 42 04013116729 No 265 548 46 0 0 0 0 0 136 145 | 040131167212 | No | 1755 | 1453 | 318 | 0 | 26 | 56 | 0 | 37 | 183 |
| 040131167253 No 1075 899 70 0 140 0 0 36 040131167254 Yes 2274 988 997 236 0 232 0 384 434 040131167271 No 1089 833 131 54 0 160 0 13 277 040131167273 No 1168 833 128 136 0 104 0 49 422 040131167281 Yes 1793 983 558 34 0 192 12 45 527 040131167281 Yes 1793 983 558 34 0 192 12 45 527 040131167281 No 6267 1092 142 97 0 1247 0 66 125 040131167291 No 205 1689 302 66 0 85 0 0 220 0 33 | 040131167251 | No | 1176 | 1148 | 14 | 0 | 0 | 13 | 0 | 0 | 15 |
| 040131167254Yes227498899723602320384434040131167271No10898351315401600137704013167272No15241246297144040002919504013167273No11688371281360104404942204013167281Yes1793983558340122706612504013167282No26271092142970124706612504013167283No94282621290331204204013167291No6565484600530455304013167292No20751689302660850023504013167301No17291073273130220032628104013167311No17291073273130220103267328304013167321Yes1154677355320103267328404013167321No8197391451650014525904013167321No81973924001000004013167321No <td>040131167252</td> <td>No</td> <td>701</td> <td>497</td> <td>106</td> <td>6</td> <td>16</td> <td>42</td> <td>0</td> <td>14</td> <td>126</td> | 040131167252 | No | 701 | 497 | 106 | 6 | 16 | 42 | 0 | 14 | 126 |
| No 1089 835 131 54 0 160 0 13 27 040131167272 No 1524 1246 297 14 0 40 0 29 195 040131167273 No 1168 837 128 136 0 104 0 449 42 04013167281 Yes 173 983 558 34 0 192 12 45 527 04013167282 No 2627 1092 142 97 0 1247 0 666 125 04013167291 No 656 548 46 0 0 33 12 0 22 04013167291 No 2075 1689 302 666 0 85 0 0 235 04013167301 No 1729 1073 273 130 2 220 0 109 281 04013167311 No< | 040131167253 | No | 1075 | 899 | 70 | 0 | 0 | 140 | 0 | 0 | 36 |
| 040131167272 No 1524 1246 297 14 0 400 0 29 195 040131167273 No 1168 837 128 136 0 104 0 49 42 040131167281 Yes 1793 983 558 34 0 192 12 45 527 040131167281 No 2627 1092 142 97 0 1247 0 66 122 040131167283 No 942 826 21 29 0 33 12 0 42 040131167291 No 656 548 46 0 0 23 0 28 35 040131167293 No 2075 1689 302 66 0 88 28 24 0 98 281 04013116731 No 2129 1073 273 130 22 13 0 142 2 | 040131167254 | Yes | 2274 | 988 | 997 | 236 | 0 | 232 | 0 | 384 | 434 |
| 040131167273No1168837128136010404942040131167281Yes17939835583401921245527040131167282No2627109214297012470666125040131167283No942826212903312042040131167291No6565484600530451040131167292No2075168930266608500235040131167293No9918561192002208855040131167301No1729107327313022200109195040131167311No223514473954817344098281040131167321Yes11546773953201032673243040131167321Yes11546773953201032673243040131167323No8154751342240490067040131167324Yes191679114921062130255260000040131167323No81547513422404900< | 040131167271 | No | 1089 | 835 | 131 | 54 | 0 | 160 | 0 | 13 | 27 |
| 040131167281Yes179398355834019212245527040131167282No262710921429701247066125040131167283No94282621290331204204013167291No656548460053045104013167292No20751689302660850023504013167293No99185611920022088504013167301No172910732731302220010919504013167311No22351447395481734409828104013167321Yes1154677395320103267324304013167321Yes1154677395320103267324304013167321Yes11667911492106213006704013167323No8154751342240490006704013167321No8154751342240490006704013167321No81671599912356000006 | 040131167272 | No | 1524 | 1246 | 297 | 14 | 0 | 40 | 0 | 29 | 195 |
| 040131167282No2627109214297012470666125040131167283No942826212903312042040131167291No6565484600530451040131167292No207516893026608500235040131167293No991856119200220885040131167301No1729107327313022200109195040131167312No223514473954817344098281040131167322Yes11546773953201032673243040131167323No8154751342240490067040131167323No8154751342240490067040131167321Yes1715995912356000000040131167321Yes17159959123560000000040131167321Yes17159959123560000167148040131167321Yes1715995912356000167148 </th <td>040131167273</td> <td>No</td> <td>1168</td> <td>837</td> <td>128</td> <td>136</td> <td>0</td> <td>104</td> <td>0</td> <td>49</td> <td>42</td> | 040131167273 | No | 1168 | 837 | 128 | 136 | 0 | 104 | 0 | 49 | 42 |
| 040131167283No942826212903312042040131167291No6565484600530451040131167292No207516893026608500235040131167293No991856119200220885040131167301No1729107327313022200109195040131167311No223514473954817344098281040131167312Yes11546773953201032673243040131167321Yes11546773953201032673243040131167321Yes191679114921062130145259040131167323No8154751342240490000040131167321No8154751342240490000040131167321No81547512024901066184040131167321No81595912356000000040131167321Yes174083712002490000165148 <td>040131167281</td> <td>Yes</td> <td>1793</td> <td>983</td> <td>558</td> <td>34</td> <td>0</td> <td>192</td> <td>12</td> <td>45</td> <td>527</td> | 040131167281 | Yes | 1793 | 983 | 558 | 34 | 0 | 192 | 12 | 45 | 527 |
| 040131167291No6565484600530451040131167292No207516893026608500235040131167293No991856119200220885040131167301No1729107327313022200109195040131167311No223514473954817344098281040131167312Yes11546773953201032673243040131167321Yes1154677395320000145228040131167322Yes191679114921062130745259040131167321No8154751342240490067040131167321No8154751342240490000040131167321No81547513422404900000040131167321No815959123560000000040131167351Yes17459959123560000161148040131167352Yes142238294814623500 | 040131167282 | No | 2627 | 1092 | 142 | 97 | 0 | 1247 | 0 | 66 | 125 |
| 040131167292No207516893026608500235040131167293No991856119200220885040131167301No1729107327313022200109195040131167311No223514473954817344098281040131167312Yes11546773953201032673243040131167321Yes127058785714516500145228040131167323Yes191679114921062130745259040131167331No8154751342240490000040131167331No8800000000040131167351Yes17408371200249010469184040131167351Yes1745995912356000216148040131167352Yes142238294814623500462197040131167361Yes150896810509000187344040131167371No17371163525227063020381 <td>040131167283</td> <td>No</td> <td>942</td> <td>826</td> <td>21</td> <td>29</td> <td>0</td> <td>33</td> <td>12</td> <td>0</td> <td>42</td> | 040131167283 | No | 942 | 826 | 21 | 29 | 0 | 33 | 12 | 0 | 42 |
| 040131167293No991856119200220885040131167301No1729107327313022200109195040131167311No223514473954817344098281040131167312Yes11546773953201032673243040131167321Yes11546773953201032673243040131167323Yes127058785714516500145228040131167323No8154751342240490067040131167331No8154751342240490000040131167351Yes17408371200249010469184040131167351Yes1715995912356000216148040131167352Yes142238294814623500462197040131167361Yes15089681050900081344040131167362Yes2155527063020381040131167371No17371163525227063020381 | 040131167291 | No | 656 | 548 | 46 | 0 | 0 | 53 | 0 | 4 | 51 |
| 040131167301No1729107327313022200109195040131167311No223514473954817344098281040131167312Yes11546773953201032673243040131167321Yes127058785714516500145228040131167323Yes191679114921062130745259040131167323No815475134224049006704013116731No815475134224049006704013116732No8154751342240490006704013116731No8154751342240490006704013116732No81547513422404900006704013116731Yes17408371200249010001614804013116732Yes1422382948146235002014834404013116732Yes15089681050900018734404013116732Yes211558694302274 | 040131167292 | No | 2075 | 1689 | 302 | 66 | 0 | 85 | 0 | 0 | 235 |
| 040131167311No223514473954817344098281040131167312Yes11546773953201032673243040131167321Yes127058785714516500145228040131167323Yes191679114921062130745259040131167323No8154751342240490067040131167331No815475134224049006704013116731No815475134224049006704013116732No815475134224049006704013116731No815475134224049006704013116732No815475134224049006704013116731Yes1740837120024901046918404013116732Yes17459959123560006016361616404013116732Yes1422368994302274151048431804013116732No17371163525227063020381 <td>040131167293</td> <td>No</td> <td>991</td> <td>856</td> <td>119</td> <td>20</td> <td>0</td> <td>22</td> <td>0</td> <td>8</td> <td>85</td> | 040131167293 | No | 991 | 856 | 119 | 20 | 0 | 22 | 0 | 8 | 85 |
| 040131167312Yes1154667739532201032673243040131167321Yes127058785714516500145228040131167322Yes191679114921062130745259040131167323No8154751342240490067040131167321No8154751342240490067040131167321No8154751342240490067040131167321No8154751342240490067040131167321No8174837120249010000040131167321Yes17159959123560000216148040131167325Yes1422382948146235000187344040131167326Yes15089963022741510484318040131167371No17371163525227063020381 | 040131167301 | No | 1729 | 1073 | 273 | 130 | 2 | 220 | 0 | 109 | 195 |
| 040131167321Yes127058785714516500145228040131167322Yes191679114921062130745259040131167323No8154751342240490067040131167321No88500000067040131167321Yes17408371200249010000040131167321Yes1715995912356000021614804013116732Yes116238294814623500046219704013116732Yes150896810509000187344040131167321No17371163525227063020381 | 040131167311 | No | 2235 | 1447 | 395 | 48 | 17 | 344 | 0 | 98 | 281 |
| 040131167322Yes191679114921062130745259040131167323No81547513422404900067040131167331No8880000000000040131167341Yes17408371200249010469184040131167351Yes1715995912356000216148040131167352Yes142238294814623500462197040131167361Yes150896810509000187344040131167371No17371163525227063020381 | 040131167312 | Yes | 1154 | 677 | 395 | 32 | 0 | 103 | 26 | 73 | 243 |
| 040131167323No8154751342240490067040131167331No88000000000040131167341Yes17408371200249010469184040131167351Yes1715995912356000216148040131167352Yes142238294814623500462197040131167361Yes150896810509000187344040131167371No17371163525227063020381 | 040131167321 | Yes | 1270 | 587 | 857 | 145 | 165 | 0 | 0 | 145 | 228 |
| 040131167331No8800000000040131167341Yes17408371200249010469184040131167351Yes1715995912356000216148040131167352Yes142238294814623500462197040131167361Yes150896810509000187344040131167362Yes21155869943022741510484318040131167371No17371163525227063020381 | 040131167322 | Yes | 1916 | 791 | 1492 | 106 | 2 | 13 | 0 | 745 | 259 |
| 040131167341Yes17408871200249010469184040131167351Yes1715995912356000216148040131167352Yes142238294814623500462197040131167361Yes150896810509000187344040131167362Yes21155869943022741510484318040131167371No17371163525227063020381 | 040131167323 | No | 815 | 475 | 134 | 224 | 0 | 49 | 0 | 0 | 67 |
| 040131167351Yes1715995912356000216148040131167352Yes142238294814623500462197040131167361Yes150896810509000187344040131167362Yes21155869943022741510484318040131167371No17371163525227063020381 | 040131167331 | No | 8 | 8 | 0 | 0 | 0 | 0 | 0 | 0 | 0 |
| 040131167352Yes142238294814623500462197040131167361Yes150896810509000187344040131167362Yes21155869943022741510484318040131167371No17371163525227063020381 | 040131167341 | Yes | 1740 | 837 | 1200 | 249 | 0 | 1 | 0 | 469 | 184 |
| 040131167361 Yes 1508 968 1050 9 0 0 0 187 344 040131167362 Yes 2115 586 994 302 274 151 0 484 318 040131167371 No 1737 1163 525 227 0 63 0 203 81 | 040131167351 | Yes | 1715 | 995 | 912 | 356 | 0 | 0 | 0 | 216 | 148 |
| 040131167362 Yes 2115 586 994 302 274 151 0 484 318 040131167371 No 1737 1163 525 227 0 63 0 203 81 | 040131167352 | Yes | 1422 | 382 | 948 | 146 | 235 | 0 | 0 | 462 | 197 |
| 040131167371 No 1737 1163 525 227 0 63 0 203 81 | 040131167361 | Yes | 1508 | 968 | 1050 | 9 | 0 | 0 | 0 | 187 | 344 |
| | 040131167362 | Yes | 2115 | 586 | 994 | 302 | 274 | 151 | 0 | 484 | 318 |
| 040131167372 Yes 1694 591 719 428 0 82 0 301 292 | 040131167371 | No | 1737 | | | 227 | 0 | 63 | 0 | 203 | 81 |
| | 040131167372 | Yes | 1694 | 591 | 719 | 428 | 0 | 82 | 0 | 301 | 292 |

| | Minority | | | | | | | | | |
|-------------------------------------|------------------|---------------------|--------------|-----------------------|------------------|--------------------|------------|--------------------|------------------|-------------------|
| GEO ID | Above Average %? | Total Population | White | Hispanic or Latino | Black | American Indian | Asian | Native Hawaiian | Other | TwoRaces |
| 040131167381 | No | 2000 | 1521 | 224 | 193 | 12 | 131 | 0 | 68 | 75 |
| 040131167382 | No | 1615 | 1230 | 279 | 24 | 0 | 225 | 0 | 53 | 83 |
| 040131167383 | Yes | 3038 | 1275 | 1561 | 635 | 349 | 182 | 0 | 132 | 465 |
| 040131168001 | No | 0 | 0 | 0 | 0 | 0 | 0 | 0 | 0 | 0 |
| 040131168002 | No | 0 | 0 | 0 | 0 | 0 | 0 | 0 | 0 | 0 |
| 040131168003 | Yes | 1776 | 737 | 1028 | 28 | 72 | 0 | 7 | 141 | 791 |
| 040131168004 | Yes | 883 | 642 | 786 | 0 | 0 | 0 | 0 | 137 | 104 |
| 040131169001 | Yes | 2653 | 1126 | 2291 | 40 | 35 | 29 | 0 | 261 | 1162 |
| 040131170001 | No | 1278 | 1086 | 536 | 74 | 0 | 0 | 0 | 37 | 81 |
| 040131170002 | Yes | 3770 1967 | 1342 815 | 1777 973 | 996 496 | 68 46 | 160 131 | 0 31 | 183 106 | 1021 342 |
| 040131170003 040131171001 | Yes No | 1890 | 1207 | 446 | 496 95 | 40 170 | 70 | 0 | 106 | 342 199 |
| 040131171001 | Yes | 1890 1030 | 400 | 382 | 198 | 170 0 | 38 | 0 | 149 77 | 317 |
| 040131172001 | No | 0 | 00+00 | 0 | 0 | 0 | 0 | 0 | 0 | 0 |
| 040131172002 | Yes | 42 | 7 | 42 | 0 | 0 | 0 | 0 | 12 | 23 |
| 040131172003 | Yes | 1094 | 600 | 1020 | 0 | 41 | 0 | 0 | 166 | 287 |
| 040131173001 | Yes | 767 | 197 | 721 | 0 | 0 | 0 | 0 | 102 | 468 |
| 040131173002 | Yes | 1406 | 105 | 700 | 609 | 40 | 0 | 0 | 88 | 564 |
| 040132168061 | No | 1472 | 1336 | 150 | 0 | 0 | 55 | 0 | 8 | 73 |
| 040132168062 | No | 1601 | 1355 | 21 | 56 | 0 | 106 | 0 | 0 | 84 |
| 040132168071 | No | 1901 | 1815 | 86 | 0 | 0 | 0 | 0 | 17 | 69 |
| 040132168072 | No | 904 | 819 | 0 | 0 | 0 | 15 | 39 | 0 | 31 |
| 040132168073 | No | 2211 | 1975 | 259 | 17 | 0 | 19 | 0 | 9 | 191 |
| 040132168091 | No | 2859 | 2572 | 95 | 0 | 35 | 77 | 0 | 0 | 175 |
| 040132168092 | No | 859 | 610 | 19 | 0 | 0 | 195 | 0 | 54 | 0 39 |
| 040132168093 040132168101 | No No | 1166 1537 | 957 1240 | 94 75 | 11 92 | 0 | 125 91 | 0 30 | 34 | 60 |
| 040132168101 | No | 1886 | 1240 | 146 | 92 | 0 | 178 | 16 | 82 | 167 |
| 040132168131 | No | 813 | 763 | 50 | 0 | 0 | 0 | 0 | 02 | 50 |
| 040132168133 | No | 793 | 777 | 35 | 0 | 0 | 16 | 0 | 0 | 0 |
| 040132168134 | No | 1209 | 1147 | 43 | 0 | 0 | 0 | 0 | 0 | 62 |
| 040132168161 | No | 2543 | 2393 | 59 | 3 | 0 | 81 | 0 | 42 | 24 |
| 040132168162 | No | 2200 | 1747 | 205 | 101 | 0 | 182 | 0 | 14 | 156 |
| 040132168163 | No | 1673 | 1433 | 214 | 0 | 25 | 90 | 0 | 103 | 22 |
| 040132168191 | No | 2798 | 2610 | 146 | 0 | 0 | 51 | 0 | 18 | 119 |
| 040132168192 | No | 1920 | 1712 | 87 | 5 | 2 | 21 | 0 | 0 | 180 |
| 040132168193 | No | 1813 | 1330 | 32 | 380 | 0 | 61 | 0 | 0 | 42 |
| 040132168201 | No | 1297 | 1275 | 23 | 0 | 0 | 8 | 10 | 0 | 4 |
| 040132168202 | No | 1575 | 1401 | 96 | 29 | 29 | 39 | 0 | 30 | 47 |
| 040132168203 040132168211 | No No | 1275 893 | 1137 874 | 109 | 0 | 0 | 8 | 0 | 19 0 | 111 11 |
| 040132168211 | No | 1849 | 1776 | 96 | 0 | 0 | 42 | 0 | 31 | 0 |
| 040132168212 | No | 2116 | 1884 | 2 | 0 | 0 | 61 | 0 | 1 | 170 |
| 040132168214 | No | 807 | 789 | 18 | 0 | 0 | 0 | 0 | 18 | |
| 040132168221 | No | 1248 | 1021 | 73 | 12 | 0 | 105 | 0 | 20 | |
| 040132168222 | No | 1785 | 1716 | 71 | 0 | 0 | 59 | 0 | 0 | 10 |
| 040132168223 | No | 1620 | 1533 | 27 | 0 | 0 | 69 | 0 | 0 | 18 |
| 040132168261 | No | 1754 | 1625 | 123 | 23 | 0 | 1 | 2 | 26 | 77 |
| 040132168262 | No | 1424 | 1145 | 9 | 0 | 0 | 181 | 0 | 0 | |
| 040132168263 | No | 1052 | 996 | 48 | 0 | 0 | 43 | 13 | 0 | |
| 040132168264 | No | 670 | 670 | | 0 | 0 | 0 | 0 | 0 | |
| 040132168291 | No | 1900 1287 | 1698 1118 | 68 136 | 135 113 | 0 | 0 38 | 0 | 0 | |
| 040132168292 040132168293 | No No | 1287 | 1118 | 136 | 113 | 0 | 23 | 0 | 0 | |
| 040132168293 | NO | 759 | 741 | 0 | 0 18 | 0 | 23 | 0 | 0 | |
| 040132168294 | NO | 1325 | 887 | 334 | 0 | 11 | 120 | 0 | 75 | 232 |
| 040132168301 | NO | 1323 | 1373 | 113 | 11 | 1 | 120 | 0 | 14 | 47 |
| 040132168302 | No | 1400 | 1373 | 113 | 6 | 0 | 14 | 31 | 0 | |
| 040132168312 | No | 1230 | 1102 | 150 | 0 | 8 | 55 | 0 | 8 | 37 |
| 040132168321 | No | 1578 | 1526 | 0 | 22 | 7 | 9 | 0 | 0 | |
| 040132168322 | No | 863 | 837 | 0 | 0 | 0 | 14 | 0 | 0 | |
| 040132168331 | No | 1418 | 1099 | 43 | 61 | 0 | 188 | 0 | 17 | 53 |

| | Minority Above Average | Total | | Hispanic or | | American | | Native | | |
|--------------|---------------------------|------------|-------|-------------|-------|----------|-------|----------|-------|----------|
| GEO ID | %? | Population | White | Latino | Black | Indian | Asian | Hawaiian | Other | TwoRaces |
| 040132168332 | No | 1019 | 962 | 0 | 0 | 0 | 57 | 0 | 0 | 0 |
| 040132168333 | No | 1512 | 1293 | 110 | 0 | 0 | 141 | 0 | 78 | 0 |
| 040132168341 | Yes | 1498 | 925 | 422 | 13 | 0 | 25 | 0 | 0 | 535 |
| 040132168342 | No | 1743 | 1168 | 68 | 474 | 1 | 17 | 0 | 0 | 83 |
| 040132168351 | No | 1664 | 1414 | 99 | 24 | 38 | 36 | 0 | 0 | 152 |
| 040132168352 | No | 885 | 786 | 59 | 0 | 2 | 30 | 24 | 0 | 43 |
| 040132168361 | No | 2334 | 1942 | 163 | 21 | 0 | 118 | 0 | 36 | 217 |
| 040132168362 | No | 1477 | 1351 | 181 | 27 | 0 | 9 | 0 | 8 | 82 |
| 040132168371 | No | 1402 | 1126 | 144 | 25 | 0 | 130 | 0 | 0 | 121 |
| 040132168372 | No | 1406 | 1051 | 72 | 118 | 8 | 88 | 0 | 71 | 70 |
| 040132168373 | No | 2094 | 1474 | 172 | 236 | 50 | 121 | 0 | 17 | 196 |
| 040132168381 | No | 2100 | 1325 | 261 | 24 | 0 | 490 | 0 | 0 | 261 |
| 040132168382 | No | 1743 | 1117 | 90 | 0 | 0 | 494 | 0 | 0 | 132 |
| 040132168383 | No | 1438 | 1370 | 25 | 7 | 3 | 0 | 0 | 2 | 56 |
| 040132168391 | No | 1006 | 896 | 32 | 0 | 1 | 41 | 0 | 17 | 51 |
| 040132168392 | No | 1588 | 1243 | 152 | 62 | 0 | 126 | 0 | 16 | 141 |
| 040132168393 | No | 1124 | 969 | 81 | 0 | 0 | 50 | 0 | 28 | 77 |
| 040132168401 | No | 3433 | 2906 | 608 | 97 | 0 | 118 | 0 | 7 | 305 |
| 040132168402 | No | 877 | 841 | 18 | 13 | 0 | 0 | 0 | 2 | 21 |
| 040132168403 | No | 1082 | 953 | 33 | 104 | 0 | 0 | 0 | 0 | 25 |
| 040132168411 | No | 909 | 802 | 89 | 0 | 0 | 42 | 0 | 23 | 42 |
| 040132168412 | No | 3198 | 2750 | 466 | 0 | 13 | 125 | 18 | 55 | 237 |
| 040132168421 | No | 1275 | 1143 | 29 | 0 | 0 | 87 | 0 | 22 | 23 |
| 040132168422 | No | 2357 | 1887 | 219 | 0 | 0 | 183 | 0 | 10 | 277 |
| 040132168431 | No | 564 | 508 | 0 | 0 | 0 | 56 | 0 | 0 | 0 |
| 040132168432 | No | 1101 | 1082 | 0 | 0 | 19 | 0 | 0 | 0 | 0 |
| 040132168433 | No | 1797 | 1772 | 93 | 0 | 0 | 9 | 0 | 7 | 9 |
| 040132168441 | No | 1238 | 1049 | 70 | 0 | 0 | 143 | 0 | 0 | 46 |
| 040132168442 | No | 3041 | 2562 | 358 | 126 | 0 | 76 | 0 | 143 | 134 |
| 040132168451 | No | 684 | 526 | 154 | 7 | 0 | 10 | 0 | 63 | 78 |
| 040132168452 | No | 1617 | 1300 | 210 | 54 | 0 | 61 | 0 | 18 | 184 |
| 040132168491 | No | 944 | 812 | 22 | 3 | 0 | 62 | 0 | 0 | 67 |
| 040132168492 | No | 691 | 548 | 35 | 32 | 19 | 51 | 0 | 0 | 41 |
| 040132168493 | No | 1634 | 1042 | 56 | 128 | 0 | 356 | 0 | 73 | 35 |
| 040132168494 | No | 1183 | 1026 | 143 | 0 | 0 | 0 | 0 | 21 | 136 |
| 040132168495 | No | 1803 | 1744 | 0 | 0 | 0 | 48 | 0 | 0 | 11 |
| 040132168501 | No | 1334 | 1083 | 39 | 37 | 0 | 150 | 0 | 39 | 25 |
| 040132168502 | No | 2088 | 1687 | 369 | 211 | 0 | 0 | 0 | 57 | 133 |
| 040132168503 | No | 1679 | 1193 | 402 | 18 | 0 | 46 | 0 | 261 | 161 |
| 040132168511 | No | 698 | 614 | 7 | 0 | 0 | 34 | 0 | 0 | 50 |
| 040132168512 | No | 1634 | 1410 | 36 | 0 | 37 | 22 | 0 | 26 | 139 |
| 040132168513 | No | 1238 | 1180 | 50 | 0 | 0 | 0 | 8 | 0 | 50 |
| 040132168514 | No | 710 | 690 | 11 | 0 | 0 | 20 | 0 | 0 | 0 |
| 040132168521 | No | 735 | 640 | 49 | 82 | 0 | 0 | 0 | 8 | 5 |
| 040132168522 | No | 809 | 756 | 81 | 0 | 0 | 27 | 0 | 0 | 26 |
| 040132168523 | No | 1387 | 993 | 133 | 113 | 0 | 151 | 30 | 67 | 33 |
| 040132168531 | No | 1248 | 1028 | 156 | 13 | 2 | 165 | 0 | 0 | 40 |
| 040132168532 | No | 1289 | 1049 | 190 | 0 | 119 | 34 | 0 | 35 | 52 |
| 040132168533 | No | 1886 | 1243 | 269 | 12 | 0 | 531 | 0 | 12 | 88 |
| 040132168534 | No | 978 | 721 | 252 | 63 | 0 | 151 | 0 | 0 | 43 |
| 040132168541 | No | 1537 | 1368 | 117 | 72 | 0 | 20 | 0 | 45 | 32 |
| 040132168542 | No | 2571 | 2213 | 295 | 22 | 37 | 102 | 0 | 167 | 30 |
| 040132168551 | No | 1601 | 1544 | 0 | 0 | 0 | 43 | 0 | 14 | 0 |
| 040132168552 | No | 2086 | 1498 | 183 | 0 | 0 | 398 | 0 | 0 | 190 |
| 040132168561 | No | 1236 | 1173 | 1 | 21 | 0 | 0 | 0 | 0 | 42 |
| 040132168562 | No | 1675 | 1604 | 0 | 0 | 0 | 15 | 0 | 0 | 56 |
| 040132168571 | No | 2241 | 2001 | 16 | 3 | 0 | 150 | 0 | 16 | 71 |
| 040132168572 | No | 1018 | 957 | 45 | 48 | 0 | 0 | 0 | 0 | 13 |
| 040132168573 | No | 1226 | 1115 | 75 | 41 | 0 | 70 | 0 | 0 | 0 |
| 040132168581 | No | 0 | 0 | 0 | 0 | 0 | 0 | 0 | 0 | 0 |
| 040132168591 | No | 2361 | 1659 | 482 | 0 | 0 | 165 | 0 | 104 | 433 |
| | No | 2075 | 1850 | 75 | 14 | 0 | 26 | 0 | 28 | 157 |

| | Minority Above Average | Total | \ A /h : + - | Hispanic or | Disala | American | A sian | Native | Other | Turn Danas |
|--------------|---------------------------|------------|----------------------------|-------------|--------|----------|---------------|----------|-------|------------|
| GEO ID | %? | Population | White | Latino | Black | Indian | Asian | Hawaiian | Other | TwoRaces |
| 040132168593 | No | 2422 | 1610 | 267 | 0 | 0 | 701 | 0 | 20 | 91 |
| 040132168601 | No | 1537 | 1114 | 110 | 74 | 0 | 229 | 0 | 0 | 120 |
| 040132168602 | No | 927 | 707 | 88 | 16 | 0 | 114 | 0 | 0 | 90 |
| 040132168611 | No | 1250 | 1099 | 69 | 46 | 0 | 70 | 0 | 0 | 35 |
| 040132168612 | No | 1281 | 1028 | 90 | 11 | 0 | 71 | 0 | 26 | 145 |
| 040132168613 | No | 1528 | 1364 | 87 | 0 | 0 | 38 | 0 | 5 | 121 |
| 040132169011 | No | 850 | 730 | 56 | 44 | 25 | 9 | 0 | 9 | 33 |
| 040132169012 | No | 2355 | 1947 | 110 | 0 | 220 | 97 | 0 | 7 | 84 |
| 040132169013 | No | 222 | 222 | 12 | 0 | 0 | 0 | 0 | 0 | 0 |
| 040132169021 | No | 1819 | 1524 | 247 | 77 | 51 | 9 | 0 | 13 | 145 |
| 040132169022 | No | 1796 | 1605 | 131 | 34 | 9 | 3 | 0 | 36 | 109 |
| 040132170011 | No | 829 | 815 | 0 | 0 | 0 | 14 | 0 | 0 | 0 |
| 040132170012 | No | 646 | 602 | 51 | 0 | 0 | 0 | 0 | 0 | 44 |
| 040132170013 | No | 767 | 696 | 11 | 0 | 0 | 24 | 18 | 14 | 15 |
| 040132170014 | No | 423 | 384 | 39 | 0 | 0 | 0 | 0 | 19 | 20 |
| 040132170015 | No | 585 | 508 | 23 | 1 | 0 | 0 | 0 | 0 | 76 |
| 040132170016 | No | 969 | 498 | 154 | 53 | 0 | 264 | 0 | 154 | 0 |
| 040132170021 | No | 1316 | 1028 | 72 | 71 | 3 | 58 | 49 | 40 | 67 |
| 040132170022 | No | 1749 | 1349 | 243 | 22 | 0 | 91 | 15 | 0 | 272 |
| 040132170023 | No | 724 | 640 | 42 | 0 | 0 | 42 | 0 | 22 | 20 |
| 040132170024 | No | 908 | 850 | 137 | 0 | 0 | 24 | 0 | 0 | 34 |
| 040132171011 | No | 878 | 790 | 10 | 0 | 0 | 10 | 0 | 47 | 31 |
| 040132171012 | No | 804 | 577 | 176 | 43 | 9 | 0 | 0 | 13 | 162 |
| 040132171013 | No | 668 | 425 | 156 | 9 | 0 | 22 | 0 | 0 | 212 |
| 040132171021 | No | 1334 | 1226 | 162 | 0 | 0 | 8 | 0 | 23 | 77 |
| 040132171022 | No | 1508 | 1237 | 229 | 40 | 11 | 9 | 0 | 35 | 176 |
| 040132172011 | No | 584 | 534 | 18 | 17 | 0 | 18 | 0 | 5 | 10 |
| 040132172012 | No | 1543 | 1404 | 52 | 17 | 0 | 61 | 0 | 24 | 37 |
| 040132172031 | No | 1505 | 1187 | 228 | 0 | 56 | 64 | 0 | 0 | 198 |
| 040132172032 | No | 564 | 516 | 155 | 0 | 0 | 10 | 0 | 12 | 26 |
| 040132172033 | No | 823 | 730 | 77 | 27 | 0 | 6 | 29 | 0 | 31 |
| 040132172034 | No | 1083 | 876 | 151 | 14 | 68 | 54 | 0 | 0 | 71 |
| 040132172034 | No | 824 | 592 | 191 | 13 | 53 | 26 | 0 | 88 | 52 |
| 040132172041 | No | 1486 | 1200 | 402 | 44 | 0 | 20 | 0 | 43 | 199 |
| 040132172042 | No | 715 | 668 | 41 | 10 | 0 | 0 | 0 | | 37 |
| 040132172043 | No | 1132 | 1080 | | 0 | 0 | 21 | 17 | 0 | 14 |
| 040132173001 | No | 770 | 732 | 38 | 0 | 0 | 0 | 0 | 0 | 38 |
| | 1 | 1089 | 918 | 145 | 0 | 0 | 14 | 50 | 20 | |
| 040132173003 | No | | | | - | 0 | | | | |
| 040132173004 | No | 1859 | 1529 | 186 | 0 | - | 179 | 0 | 28 | 123 |
| 040132174001 | No | 665 | 644 | 37 | 0 | 0 | 11 | 0 | 0 | 10 |
| 040132174002 | No | 631 | 546 | 75 | 0 | 9 | 0 | 0 | 65 | 11 |
| 040132174003 | No | 703 | 668 | 22 | 0 | 31 | 0 | 0 | 0 | 4 |
| 040132174004 | No | 1435 | 1145 | 152 | 10 | 0 | 78 | 0 | 35 | 167 |
| 040132175011 | No | 949 | 745 | 162 | 27 | 0 | 0 | 0 | 37 | 140 |
| 040132175012 | Yes | 983 | 395 | 513 | 25 | 0 | 11 | 0 | 103 | 449 |
| 040132175013 | Yes | 1359 | 574 | 855 | 17 | 10 | 37 | 0 | 494 | 227 |
| 040132175021 | No | 878 | 735 | 96 | 79 | 14 | 24 | 0 | 0 | 26 |
| 040132175022 | No | 1392 | 1012 | 106 | 42 | 0 | 15 | 28 | 68 | 227 |
| 040132175023 | No | 1488 | 1203 | 220 | 0 | 10 | 68 | 0 | 60 | 147 |
| 040132176001 | No | 1722 | 1489 | 90 | 0 | 0 | 99 | 0 | 9 | 125 |
| 040132176002 | No | 1720 | 1306 | 323 | 0 | 0 | 117 | 0 | 220 | 77 |
| 040132176003 | No | 1938 | 1739 | 767 | 27 | 1 | 142 | 0 | 0 | 29 |
| 040132177001 | No | 1635 | 1190 | 357 | 21 | 0 | 10 | 0 | 0 | 414 |
| 040132177002 | No | 1551 | 1368 | 277 | 0 | 0 | 0 | 0 | 0 | 183 |
| 040132177003 | No | 1078 | 985 | 43 | 10 | 0 | 40 | 0 | 43 | 0 |
| 040132178001 | No | 984 | 790 | 353 | 0 | 0 | 69 | 19 | 74 | 32 |
| 040132178002 | No | 1764 | 1261 | 287 | 84 | 2 | 95 | 0 | 35 | 287 |
| 040132178003 | No | 1943 | 1686 | 173 | 0 | 91 | 13 | 0 | 9 | 144 |
| 040132178004 | No | 1220 | 1060 | 70 | 23 | 0 | 71 | 0 | 0 | 66 |
| 040132179001 | No | 2048 | 1690 | 167 | 44 | 0 | 101 | 4 | 24 | 185 |
| | No | 867 | 702 | 102 | 0 | 0 | 17 | 0 | 0 | 148 |
| 040132179002 | | | | | | | | | | |

| | Minority Above Average | Total Population | White | Hispanic or | Black | American | Asian | Native | Other | TwoPerson |
|------------------------------|---------------------------|---------------------|-------------------|-------------------|------------------|----------------|------------|---------------|-------------------|---------------|
| GEO ID 040132180001 | %? No | 1144 | 895 | Latino 110 | Black 9 | Indian 130 | Asian 0 | Hawaiian 0 | 110 | TwoRaces 0 |
| 040132180001 | No | 889 | 706 | 294 | 9 | 43 | 0 | 0 | 110 | 123 |
| 040132180002 | No | 1312 | 1184 | 95 | 20 | 43 | 39 | 0 | 0 | 4 |
| 040132180003 | No | 2105 | 1184 | 444 | 20 | 65 | 101 | 0 | 72 | 387 |
| 040132180004 | No | 1177 | 960 | 217 | 0 | 0 | 27 | 10 | 13 | 167 |
| 040132181001 | No | 1006 | 727 | 230 | 16 | 0 | 33 | 0 | 65 | 165 |
| 040132181002 | No | 1008 | 1520 | 476 | 97 | 0 | 42 | 0 | 0 | 68 |
| 040132182001 | No | 968 | 867 | 190 | 0 | 0 | 17 | 0 | 0 | 84 |
| 040132182002 040132182003 | Yes | 1575 | 1163 | 757 | 102 | 39 | 0 | 0 | 0 | 271 |
| 040132182003 | No | 3320 | 1929 | 548 | 257 | 271 | 343 | 0 | 43 | 477 |
| 040132182004 | No | 2136 | 1925 | 173 | 0 | 2/1 | 136 | 0 | | 159 |
| 040132183001 | No | 1363 | 1156 | 173 | 38 | 11 | 0 | 0 | 71 | 87 |
| 040132183002 | No | 1303 | 999 | 222 | 30 | 0 | 0 | 0 | 0 | 79 |
| 040132183003 040133184001 | Yes | 1108 1907 | 999 1032 | 915 | 30 189 | 96 | 35 | 71 | 161 | 323 |
| 040133184001 | Yes | 397 | 183 | 69 | 0 | 0 | 86 | 0 | 101 | 109 |
| 040133184002 | Yes | 1305 | 425 | 805 | 0 | 110 | 0 | 0 | 72 | 698 |
| 040133184003 | Yes | 1303 | 662 | 590 | 0 | 41 | 0 | 0 | 250 | 225 |
| 040133184004 | No | 887 | 641 | 0 | 176 | 41 0 | 0 | 0 | 230 | 70 |
| | - | | 111 | 0 | 0 | 0 | 20 | 0 | 0 | 0 |
| 040133184006 | No | 131 | | - | 11 | 0 | 20 | 0 | 243 | 142 |
| 040133185011 | No | 1711 1063 | 1075 776 | 381 264 | 11 | 35 | 240 | 0 | 243 54 | 47 |
| 040133185012 | No | 595 | 555 | 204 | 0 | 35 0 | 6 | 0 | 54 0 | 34 |
| 040133185013 | No | | | | - | - | - | - | - | |
| 040133187001 | No | 3235 | 2112 | 801 | 323 | 278 | 196 | 0 | 196 | 130 |
| 040133187002 | No | 1800 | 1249 | 189 | 64 | 9 | 407 | 8 | 9 | 54 73 |
| 040133188001 | No | 1655 | 1066 | 204 | 252 | 60 | 162 | 0 | 42 | |
| 040133188002 | No | 1445 | 905 | 273 | 153 | 140 | 48 | 0 | 40 | 159 |
| 040133188003 | Yes | 2196 | 829 | 168 | 632 | 55 | 184 | 0 | 10 | 486 |
| 040133188004 | Yes | 2444 | 1405 | 748 | 82 | 0 | 301 | 113 | 295 | 248 |
| 040133189001 | No | 2653 | 1673 | 692 | 133 | 42 | 435 | 0 | 23 | 347 |
| 040133189002 | No | 1391 | 1104 | 192 | 60 | 14 | 42 | 65 | | 104 |
| 040133189003 | No | 1438 | 1078 | 188 | 0 | 4 | 59 | 0 | 0 | 297 |
| 040133189004 | No | 1034 | 739 | 119 | 103 | 28 | 11 | 0 | 26 | 127 |
| 040133190011 | No | 3308 | 2430 | 639 | 159 | 41 | 279 294 | 0 | 317 | 82 |
| 040133190021 | No | 3183 1879 | 2310 | 584 | 55 | 30 0 | 294 64 | 0 | 360 33 | 134 |
| 040133190022 | No | | 1507 | 326 | 131 | 2 | - | 0 | | 144 |
| 040133191011 | Yes | 1369 | 591 | 462 224 | 250 | | 209 | 0 | 282 | 35 74 |
| 040133191012 | No | 1677 | 980 | 234 | 18 22 | 24 | 468 | 0 | 116 0 | 71 39 |
| 040133191013 | No | 367 | 291 989 | 144 | 22 100 | 0 16 | 15 | 0 | 0 30 | 39 67 |
| 040133191031 | Yes | 2278 | | 386 | | | 1076 | - | | |
| 040133191032 040133191033 | No Yes | 1149 1488 | 835 666 | 297 385 | 17 102 | 10 63 | 0 325 | 0 0 | 287 242 | 0 90 |
| 040133191033 | | 2062 | 1220 | 112 | 102 | 5 | 621 | 0 | 62 | 142 |
| 040133191041 040133191042 | No Yes | 3644 | 1220 1360 | 112 1208 | 303 | 5 197 | 726 | 0 | 288 | 770 |
| 040133191042 | Yes | 1192 | 614 | 776 | 0 | 0 | 0 | 0 | 305 | 273 |
| 040133191043 | | 542 | 130 | 76 | | 123 | 248 | 0 | 0 | |
| 040133191044 | Yes Yes | 1507 | 897 | 864 | 0 0 | 82 | 248 | 0 | 383 | 55 |
| 040133192011 | | | | | | 82 0 | | 0 | | |
| 040133192012 | Yes Yes | 1695 1653 | 513 538 | 854 506 | 40 609 | 10 | 334 36 | 0 | 343 257 | 465 203 |
| 040133192013 | | | | | 43 | 279 | 30 | 0 | | |
| 040133192014 | Yes | 2238 1795 | 1108 906 | 432 387 | 43 | 18 | 339 | 0 | 349 42 | 120 354 |
| | Yes | | | | | | | | | |
| 040133192022 | Yes | 2142 | 1011 | 447 | 47 | 233 | 203 | 0 | 95 | |
| 040133193001 | Yes | 1402 | 1024 | 678 | 61 | 0 | 3 | 0 | 141 | 173 |
| 040133193002 | No | 969 | 652 | 258 | 0 | 2 | 208 | 0 | 52 | 55 |
| 040133194011 | No | 600 | 544 | 145 | 12 | 0 | 0 | 0 | 24 | 20 |
| 040133194012 | No | 1659 | 1334 | 155 | 83 | 0 | 79 | 0 | 91 | 72 |
| 040133194013 | Yes | 1797 | 677 | 367 | 846 | 0 | 42 | 0 | 0 | |
| 040133194014 | No | 1625 | 966 | 180 | 257 | 0 | 80 | 0 | 147 | 175 |
| 040133194015 | No | 799 | 573 | 156 | 54 | 33 | 84 | 0 | 0 | |
| 040133194021 | No | 1921 | 1449 | 324 | 90 | 0 | 218 | 0 | 42 | 122 |
| 040133194022 | No | 2130 | 1740 | 416 | 89 | 0 | 83 | 0 | 78 | |
| 040133194031 | Yes | 1268 | 397 | 469 | 23 | 81 | 83 | 0 | 252 | 432 |
| 040133194032 | No | 1468 | 1237 | 126 | 17 | 0 | 109 | 0 | 19 | 86 |

| GEO ID | Minority Above Average %? | Total Population | White | Hispanic or Latino | Black | American Indian | Asian | Native Hawaiian | Other | TwoRaces |
|----------------------------------------------|---------------------------------|---------------------|--------------------|-----------------------|-----------------|--------------------|-----------------|--------------------|------------------|------------------------|
| 040133194033 | No | 773 | 581 | 68 | 35 | 54 | 84 | 0 | 19 | 0 |
| 040133194034 | No | 1212 | 846 | 335 | 18 | 42 | 0 | 0 | 46 | 260 |
| 040133194041 | No | 1457 | 1113 | 209 | 39 | 21 | 71 | 0 | 41 | 172 |
| 040133194042 | No | 1911 | 1580 | 260 | 12 | 8 | 74 | 0 | 121 | 116 |
| 040133195001 | No | 2045 | 1674 | 153 | 53 | 25 | 100 | 0 | 81 | 112 |
| 040133195002 | No | 1303 | 1020 | 204 | 53 | 19 | 19 | 39 | 0 | 153 |
| 040133195003 | Yes | 783 | 578 | 330 | 0 | 0 | 122 | 0 | 83 | 0 |
| 040133195004 | Yes | 2125 | 1333 | 615 | 154 | 56 | 64 | 39 | 47 | 432 |
| 040133196001 | No | 1064 | 844 | 155 | 0 | 98 | 60 | 0 | 16 | 46 |
| 040133196002 | No | 1373 | 988 | 270 | 136 | 0 | 30 | 0 | 111 | 108 |
| 040133196003 | No | 1239 | 954 | 398 | 0 | 13 | 43 | 0 | 23 | 206 |
| 040133196004 | No | 1968 | 1387 | 470 | 142 | 0 | 180 | 0 | 107 | 152 |
| 040133197051 040133197052 | Yes No | 1942 580 | 1021 383 | 484 163 | 357 3 | 201 11 | 75 20 | 0 27 | 169 43 | <mark>119</mark> 93 |
| 040133197052 040133197053 | Yes | 1393 | 560 | 758 | 3 0 | 11 | 20 5 | 27 | 43 311 | 93 501 |
| 040133197053 | Yes | 1055 | 562 | 891 | 27 | 23 | | 0 | 357 | 73 |
| 040133197062 | Yes | 1055 | 696 | 347 | 7 | 44 | 267 | 0 | 20 | 45 |
| 040133197062 | Yes | 3051 | 1497 | 1138 | 420 | 31 | 69 | 130 | 504 | 400 |
| 040133197071 | No | 0 | 0 | 0 | 420 | 0 | 0 | 0 | 0 | 00+00 |
| 040133197081 | No | 1011 | 752 | 205 | 101 | 18 | 30 | 19 | 72 | 19 |
| 040133197082 | No | 1202 | 965 | 184 | 75 | 7 | 0 | 0 | 20 | 135 |
| 040133197083 | Yes | 1674 | 979 | 643 | 288 | 0 | 25 | 53 | 45 | 284 |
| 040133197091 | No | 0 | 0 | 0 | 0 | 0 | 0 | 0 | 0 | 0 |
| 040133197101 | Yes | 2337 | 1210 | 679 | 119 | 167 | 126 | 28 | 254 | 433 |
| 040133198011 | Yes | 1415 | 661 | 792 | 151 | 323 | 39 | 0 | 22 | 219 |
| 040133198012 | Yes | 512 | 231 | 257 | 0 | 0 | 18 | 0 | 257 | 6 |
| 040133198013 | No | 1152 | 657 | 210 | 119 | 103 | 174 | 0 | 0 | 99 |
| 040133198021 | No | 765 | 636 | 177 | 42 | 10 | 0 | 0 | 35 | 42 |
| 040133198022 | Yes | 2110 | 733 | 598 | 845 | 0 | 85 | 0 | 304 | 143 |
| 040133198023 | No | 707 | 513 | 81 | 0 | 0 | 91 | 0 | 24 | 79 |
| 040133199021 | No | 1560 | 1120 | 323 | 3 | 0 | 240 | 0 | 40 | 157 |
| 040133199022 | Yes | 1141 | 654 | 289 | 223 | 0 | 17 | 0 | 88 | 159 |
| 040133199031 | No | 1917 | 1463 | 475 | 0 | 0 | 141 | 0 | 143 | 170 |
| 040133199032 | No | 1129 | 777 | 87 | 112 | 0 | 163 | 0 | 8 | 69 |
| 040133199033 | No | 812 | 564 | 249 | 56 | 0 | 0 | 0 | 58 | 134 |
| 040133199034 | No | 1354 | 1281 | 31 | 0 | 19 | 38 | 0 | 0 | 16 |
| 040133199041 | No | 2335 | 1682 | 524 | 71 | 6 | 32 | 24 | 138 | 382 |
| 040133199042 | No | 1065 | 784 | 183 | 65 | 4 | 28 | 0 | 121 | 63 |
| 040133199043 | No | 1658 | 1208 | 231 | 18 | 32 | 128 | 0 | 79 | 193 |
| 040133199051 040133199052 | No | 1422 833 | 1322 | 104 259 | 0 | 0 | 6 32 | 0 | 35 38 | 59 92 |
| 040133199032 040133199053 | No Yes | 000 1090 | 649 747 | 425 | 22 0 | 0 | 52 0 | 0 | 50 175 | 92 168 |
| 040133199054 | No | 1130 | 953 | 123 | 0 | 0 | 81 | 0 | 0 | |
| 040133199061 | No | 2069 | 1462 | 230 | 222 | 209 | 31 | 0 | 21 | 124 |
| 040133199062 | No | 1014 | 713 | 128 | 9 | 0 | 191 | 0 | 31 | 70 |
| 040133199071 | No | 884 | 777 | 116 | 26 | 0 | 0 | 20 | 11 | 50 |
| 040133199072 | No | 1541 | 1036 | 356 | 36 | 53 | 65 | 7 | 104 | 240 |
| 040133199081 | Yes | 2424 | 1208 | 968 | 312 | 19 | 146 | 0 | 251 | |
| 040133199091 | No | 2454 | 2035 | 386 | 21 | 8 | 34 | 0 | 132 | 224 |
| 040133199101 | No | 1728 | 1324 | 106 | 35 | 9 | 315 | 0 | 0 | |
| 040133199102 | No | 660 | 371 | 106 | 51 | 0 | 157 | 0 | 22 | 59 |
| 040133199103 | No | 2292 | 1673 | 361 | 30 | 0 | 258 | 0 | 126 | |
| 040133200011 | Yes | 2338 | 1022 | 618 | 299 | 67 | 420 | 13 | 185 | 332 |
| 040133200012 | Yes | 1559 | 272 | 352 | 225 | 0 | 698 | 17 | 0 | 347 |
| 040133200013 | Yes | 1599 | 676 | 848 | 327 | 261 | 41 | 0 | 100 | 194 |
| 040133200014 | Yes | 2388 | 575 | 712 | 126 | 78 | 602 | 230 | 177 | 600 |
| 040133200015 | Yes | 1157 | 249 | 398 | 336 | 105 | 40 | 0 | 236 | 191 |
| 040133200021 | Yes | 1502 | 724 | 1356 | 16 | 57 | 57 | 0 | 388 | 260 |
| 040133200022 | Yes | 1499 | 414 | 1321 | 0 | 596 | 0 | 0 | 284 | |
| 040422200022 | Yes | 1136 | 222 | 492 | 0 | 703 | 0 | 11 | 113 | 87 |
| 040133200023 | | | | | | | | | | |
| 040133200023 040133200024 040133200071 | Yes No | 1130 1198 366 | 361 191 | 874 60 | 44 0 | 430 | 0 61 | 0 0 | 160 11 | 203 103 |

| | Minority Above Average | Total | | Hispanic or | | American | | Native | | |
|---------------|---------------------------|------------|--------------------|-------------|-------|----------|-------|----------|-------|----------|
| GEO ID | %? | Population | White | Latino | Black | Indian | Asian | Hawaiian | Other | TwoRaces |
| 040133200072 | Yes | 1830 | 550 | 441 | 349 | 0 | 357 | 72 | 179 | 323 |
| 040133200073 | Yes | 2445 | 161 <mark>3</mark> | 928 | 411 | 10 | 108 | 0 | 150 | 153 |
| 040133200074 | No | 1677 | 1201 | 162 | 105 | 187 | 58 | 0 | 55 | 71 |
| 040133201001 | No | 1699 | 1112 | 289 | 10 | 109 | 172 | 0 | 60 | 236 |
| 040133201002 | No | 2184 | 1374 | 447 | 220 | 0 | 104 | 0 | 73 | 413 |
| 040134201041 | No | 2927 | 2605 | 135 | 6 | 3 | 16 | 0 | 49 | 248 |
| 040134201042 | No | 416 | 377 | 39 | 0 | 0 | 0 | 0 | 16 | 23 |
| 040134201043 | No | 1744 | 1694 | 0 | 0 | 0 | 39 | 0 | 0 | 11 |
| 040134201051 | No | 1672 | 1573 | 164 | 0 | 0 | 23 | 0 | 4 | 72 |
| 040134201052 | No | 1466 | 1168 | 172 | 0 | 0 | 61 | 0 | 35 | 202 |
| 040134201053 | No | 1840 | 1755 | 363 | 20 | 0 | 0 | 0 | 0 | 65 |
| 040134201054 | No | 1210 | 1151 | 27 | 13 | 29 | 0 | 0 | 0 | 17 |
| 040134201071 | No | 2177 | 1659 | 122 | 45 | 0 | 432 | 0 | 0 | 41 |
| 040134201072 | No | 2427 | 2328 | 330 | 8 | 0 | 66 | 0 | 6 | 19 |
| 040134201073 | No | 2539 | 2405 | 89 | 0 | 0 | 31 | 0 | 15 | 88 |
| 040134201081 | No | 1748 | 1532 | 172 | 5 | 8 | 40 | 0 | 14 | 149 |
| 040134201091 | No | 2349 | 2100 | 121 | 0 | 0 | 101 | 0 | 39 | 109 |
| 040134201092 | No | 649 | 612 | 53 | 0 | 0 | 0 | 0 | 29 | 8 |
| 040134201093 | No | 2436 | 2068 | 315 | 97 | 0 | 111 | 0 | 8 | 152 |
| 040134201101 | No | 2876 | 2582 | 168 | 72 | 54 | 48 | 30 | 0 | 90 |
| 040134201102 | No | 2348 | 1864 | 397 | 0 | 13 | 60 | 0 | 42 | 369 |
| 040134201111 | No | 1414 | 1229 | 255 | 0 | 0 | 19 | 0 | 10 | 156 |
| 040134201112 | No | 854 | 854 | 172 | 0 | 0 | 0 | 0 | 0 | 0 |
| 040134201113 | Yes | 1836 | 1297 | 944 | 0 | 0 | 0 | 0 | 328 | 211 |
| 040134201121 | No | 1209 | 1051 | 180 | 0 | 0 | 0 | 0 | 63 | 95 |
| 040134201122 | No | 2059 | 1797 | 233 | 16 | 0 | 54 | 0 | 57 | 135 |
| 040134201131 | No | 1509 | 1333 | 215 | 45 | 10 | 0 | 0 | 46 | 75 |
| 040134201132 | No | 1989 | 1480 | 740 | 271 | 0 | 0 | 0 | 0 | 238 |
| 040134201141 | Yes | 1511 | 875 | 655 | 7 | 15 | 26 | 0 | 273 | 315 |
| 040134201142 | No | 1439 | 1333 | 488 | 0 | 25 | 0 | 0 | 51 | 30 |
| 040134201143 | No | 227 | 189 | 38 | 0 | 0 | 0 | 0 | 38 | 0 |
| 040134201144 | No | 457 | 385 | 105 | 0 | 0 | 0 | 0 | 72 | 0 |
| 040134201151 | No | 774 | 608 | 198 | 32 | 7 | 40 | 0 | 68 | 19 |
| 040134201152 | No | 991 | 784 | 240 | 100 | 10 | 9 | 0 | 69 | 19 |
| 040134201153 | No | 793 | 773 | 26 | 0 | 0 | 0 | 0 | 0 | 20 |
| 040134201161 | No | 953 | 930 | 37 | 0 | 0 | 0 | 0 | 19 | 4 |
| 040134201162 | No | 1084 | 847 | 152 | 0 | 24 | 46 | 0 | 162 | 5 |
| 040134201163 | No | 1219 | 1098 | 162 | 26 | 0 | 0 | 0 | 32 | 63 |
| 040134202021 | No | 1432 | 1313 | 118 | 72 | 2 | 19 | 0 | 0 | 26 |
| 040134202022 | No | 1920 | 1487 | 320 | 136 | 0 | 18 | 0 | 0 | 279 |
| 040134202023 | No | 1778 | 1366 | 300 | 0 | 207 | 13 | 0 | 0 | 192 |
| 040134202061 | No | 2062 | 1692 | 323 | 32 | 0 | 56 | 0 | 131 | 151 |
| 040134202062 | No | 196 | 188 | 0 | 8 | 0 | 0 | 0 | 0 | 0 |
| 040134202063 | No | 1597 | 1481 | 96 | 0 | 1 | 0 | 0 | 7 | 108 |
| 040134202071 | No | 1516 | 1442 | 63 | 21 | 0 | 41 | 0 | 12 | 0 |
| 040134202072 | No | 1250 | 1092 | 127 | 0 | 0 | 23 | 0 | 0 | 135 |
| 040134202081 | No | 1326 | 926 | 382 | 0 | 0 | 61 | 0 | 23 | 316 |
| 040134202082 | No | 2702 | 2319 | 503 | 111 | 2 | 64 | 0 | 12 | 194 |
| 040134202083 | No | 1807 | 1209 | 321 | 222 | 6 | 11 | 0 | 51 | 308 |
| 040134202091 | No | 2081 | 1797 | 274 | 80 | 0 | 0 | 0 | 0 | 204 |
| 040134202092 | No | 1357 | 1271 | 94 | 28 | 0 | 20 | 0 | 0 | 38 |
| 040134202093 | No | 800 | 685 | 99 | 42 | 0 | 0 | 0 | 0 | 73 |
| 040134202101 | No | 1072 | 1027 | 50 | 0 | 8 | 0 | 0 | 14 | 23 |
| 040134202102 | No | 1272 | 1145 | 101 | 0 | 0 | 5 | 0 | 96 | 26 |
| 040134202103 | No | 1579 | 1268 | 260 | 7 | 0 | 0 | 0 | 53 | 251 |
| 040134202104 | Yes | 1499 | 759 | 273 | 80 | 62 | 184 | 188 | 8 | 218 |
| 040134202111 | No | 2220 | 1936 | 283 | 74 | 11 | 43 | 0 | 34 | 122 |
| 040134202112 | No | 2032 | 1581 | 298 | 1 | 50 | 180 | 0 | 47 | 173 |
| 040134202112 | No | 1710 | 1100 | 445 | 52 | 0 | 67 | 0 | 370 | 173 |
| 040134202121 | No | 1710 | 1080 | 61 | 15 | 0 | 28 | 0 | 14 | 85 |
| 040134202122 | No | 1825 | 1753 | 53 | 0 | 0 | 23 | 6 | 7 | 35 |
| 5 10107202101 | No | 1083 | 767 | 65 | 19 | 1 | 198 | 0 | 0 | |

| | Minority Above Average | Total | | Hispanic or | | American | | Native | | |
|------------------------------|---------------------------|--------------------|-------------|------------------|----------|----------|---------------|----------|----------------|-----------------|
| GEO ID | %? | Population | White | Latino | Black | Indian | Asian | Hawaiian | Other | TwoRaces |
| 040134202142 | No | 1073 | 780 | 201 | 171 | 0 | 0 | 0 | 79 | 43 |
| 040134202143 | No | 997 | 774 | 257 | 34 | 0 | 0 | 0 | 0 | 189 |
| 040134202144 | Yes | 1228 | 743 | 405 | 0 | 0 | 0 | 0 | 142 | 343 |
| 040134202151 | No | 3494 | 2498 | 901 | 112 | 15 | 83 | 0 | 195 | 591 |
| 040134202161 | No | 1728 | 1564 | 217 | 19 | 0 | 16 | 0 | 0 | 129 |
| 040134202162 | No | 966 | 742 | 238 | 54 | 0 | 0 | 0 | 0 | 170 |
| 040134202163 | No | 1203 | 1111 | 86 | 13 | 29 | 0 | 0 | 12 | 38 |
| 040134203011 | No | 1957 | 1619 | 161 | 0 | 1 | 216 | 0 | 7 | 114 |
| 040134203021 | No | 1443 | 1291 | 29 | 0 | 88 | 53 | 0 | 0 | 11 |
| 040134203022 | No | 1399 | 918 | 303 | 36 | 136 | 44 | 0 | 56 | 209 |
| 040134203023 | No | 1995 | 1845 | 120 | 11 | 0 | 22 | 44 | 54 | 19 |
| 040134203031 | No | 3150 | 2108 | 912 | 0 | 0 | 36 | 0 | 298 | 708 |
| 040134203032 | No | 1390 | 1211 | 205 | 0 | 4 | 24 | 0 | 64 | 87 |
| 040134203041 | No | 942 | 846 | 30 | 3 | 0 | 34 | 0 | 0 | 59 |
| 040134204011 | Yes | 1163 | 766 | 540 | 64 | 34 | 0 | 0 | 238 | 61 |
| 040134204012 | Yes | 1980 | 1168 | 890 | 113 | 143 | 43 | 0 | 68 | 445 |
| 040134204013 | Yes | 1220 | 558 | 739 | 22 | 74 | 0 | 0 | 540 | 26 |
| 040134204021 | No | 967 | 942 | 251 | 0 | 1 | 10 | 0 | 14 0 | 0 |
| 040134204022 040134204023 | No | 1804 507 | 1478 507 | 61 28 | 87 0 | 62 0 | 59 0 | 0 | 0 | 118 0 |
| 040134204023 | No No | 1564 | 1218 | 126 | 8 | 0 | 36 | 0 | 0 | 302 |
| 040134204024 040134205031 | Yes | 1504 1593 | 397 | 909 | 8 251 | 200 | 23 | 0 | 9 | 713 |
| 040134205032 | Yes | 1914 | 1281 | 703 | 293 | 46 | 23 | 0 | 221 | 46 |
| 040134205041 | No | 1196 | 919 | 323 | 124 | 51 | 0 | 28 | 56 | 18 |
| 040134205042 | No | 2568 | 1843 | 719 | 10 | 16 | 333 | 0 | 63 | 303 |
| 040134205051 | Yes | 1644 | 705 | 821 | 37 | 208 | 0 | 0 | 60 | 634 |
| 040134205052 | Yes | 1544 | 1092 | 798 | 1 | 249 | 0 | 0 | 102 | 100 |
| 040134205061 | Yes | 892 | 481 | 277 | 77 | 8 | 22 | 0 | 113 | 191 |
| 040134205062 | Yes | 2538 | 1170 | 777 | 566 | 34 | 245 | 0 | 389 | 134 |
| 040134206021 | No | 2072 | 1686 | 798 | 0 | 0 | 0 | 0 | 20 | 366 |
| 040134206022 | No | 1538 | 1338 | 254 | 18 | 11 | 0 | 0 | 112 | 59 |
| 040134206023 | No | 1182 | 844 | 185 | 118 | 17 | 24 | 20 | 55 | 104 |
| 040134206031 | No | 2902 | 2013 | 138 | 438 | 55 | 0 | 0 | 0 | 396 |
| 040134206032 | No | 1126 | 756 | 76 | 0 | 253 | 0 | 0 | 19 | 98 |
| 040134206041 | No | 2543 | 2294 | 185 | 40 | 79 | 25 | 0 | 38 | 67 |
| 040134206042 | No | 2415 | 2035 | 463 | 2 | 43 | 18 | 0 | 53 | 264 |
| 040134207041 | No | 2601 | 2193 | 493 | 158 | 12 | 0 | 0 | 68 | 170 |
| 040134207042 | No | 1842 | 1564 | 297 | 69 | 0 | 43 | 0 | 63 | 103 |
| 040134207043 | No | 1303 | 1031 | 156 | 13 | 14 | 0 | 0 | 87 | 158 |
| 040134207051 | No | 907 | 752 | 175 | 0 | 0 | 52 | 0 | 56 | 47 |
| 040134207052 | No | 2705 | 2429 | 94 | 0 | 0 | 168 | 0 | 38 | 70 |
| 040134207061 | No | 2100 | 1502 | 396 | 19 | 0 | 31 | 43 | 200 | 305 |
| 040134207062 | No | 1527 | 1158 | 301 | 0 | 0 | 58 | 0 | 192 | 119 |
| 040134207063 | No | 1419 | 1131 | 177 | 57 | 0 | 45 | 0 | 0 | 186 |
| 040134207071 | No | 958 1253 | 948 | 0 455 | 0 67 | 0 0 | 0 | 0 | 0 52 | 10 |
| 040134207072 040134207081 | Yes | | 868 | 4 55 0 | 0 | 0 | 0 0 | 0 | 52 0 | 266 0 |
| 040134207081 | No No | 1272 322 | 1272 322 | 0 | 0 | 0 | 0 | 0 | 0 | 0 |
| 040134207082 | No | 1923 | 1572 | 327 | 98 | 15 | 0 | 0 | 32 | 206 |
| 040134207091 | No | 1923 | 1419 | 410 | 204 | 40 | 15 | 0 | 52 | 192 |
| 040134207092 | No | 794 | 787 | 10 | 0 | 40 | 7 | 0 | 0 | 0 |
| 040134207093 | No | 705 | 628 | 32 | 10 | 0 | 0 | 0 | 21 | 46 |
| 040134207101 | No | 590 | 509 | 66 | 6 | 17 | 17 | 0 | 5 | 36 |
| 040134207102 | Yes | 1393 | 938 | 451 | 118 | 26 | 21 | 0 | 247 | 43 |
| 040134207103 | No | 1428 | 1103 | 590 | 60 | 48 | 11 | 0 | 8 | 198 |
| 040134208001 | No | 1765 | 1322 | 463 | 97 | 0 | 0 | 0 | 206 | 140 |
| 040134208002 | No | 665 | 498 | 187 | 67 | 0 | 0 | 0 | 36 | 64 |
| 040134208003 | Yes | 1289 | 621 | | 76 | 151 | 100 | 0 | 29 | 312 |
| 040134208004 | No | 1759 | 1619 | 124 | 37 | 13 | 0 | 0 | 0 | 90 |
| 040134209011 | Yes | 1791 | 1183 | 591 | 225 | 39 | 32 | 96 | 9 | |
| 040134209012 | Yes | 1482 | 888 | 409 | 149 | 167 | 17 | 0 | 81 | 180 |
| | | | 1615 | 464 | 6 | 20 | 6 | 0 | 111 | 244 |

| GEO ID | Minority Above Average %? | Total Population | White | Hispanic or Latino | Black | American Indian | Asian | Native Hawaiian | Other | TwoRaces |
|------------------------------|---------------------------------|---------------------|-------------------|-----------------------|-----------------|--------------------|---------|--------------------|-----------------|----------------|
| 040134209022 | No | 2003 | 1758 | 586 | 43 | 14 | 0 | 23 | 123 | 42 |
| 040134210011 | No | 2197 | 1819 | 695 | 29 | 25 | 12 | 0 | 123 | 125 |
| 040134210012 | Yes | 1627 | 916 | 479 | 131 | 202 | 39 | 0 | 91 | 248 |
| 040134210021 | Yes | 897 | 356 | 539 | 129 | 7 | 10 | 0 | 190 | 205 |
| 040134210022 | No | 2508 | 2058 | 597 | 217 | 0 | 0 | 0 | 11 | 222 |
| 040134211011 | Yes | 1531 | 442 | 1041 | 56 | 32 | 13 | 0 | 352 | 636 |
| 040134211012 | Yes | 1676 | 1258 | 760 | 13 | 0 | 39 | 0 | 23 | 343 |
| 040134211013 | Yes | 1713 | 1018 | 642 | 0 | 49 | 41 | 0 | 408 | 197 |
| 040134211021 | No | 1247 | 936 | 231 | 8 | 8 | 0 | 0 | 199 | 96 |
| 040134211022 | Yes | 1371 | 781 | 350 | 129 | 140 | 0 | 0 | 250 | 71 |
| 040134211023 | Yes | 1104 | 461 | 538 | 50 | 44 | 0 | 0 | 48 | 501 |
| 040134211024 | No | 859 | 487 | 86 | 256 | 23 | 0 | 0 | 0 | 93 |
| 040134211025 | No | 1284 | 963 | 163 | 161 | 0 | 0 | 0 | 106 | 54 |
| 040134212011 | No | 1803 | 1320 | 347 | 152 | 11 | 117 | 41 | 137 | 25 |
| 040134212012 | Yes | 2855 | 1776 | 1013 | 150 | 119 | 0 | 111 | 307 | 392 |
| 040134212013 | No | 663 | 498 | 225 | 40 | 0 | 45 | 0 | 0 | 80 |
| 040134212021 | No | 1156 | 821 | 391 | 17 | 0 | 37 | 0 | 168 | 113 |
| 040134212022 | Yes | 1633 | 906 | 511 | 0 | 171 | 119 | 0 | 253 | 184 |
| 040134212023 | Yes | 787 | 470 | 222 | 1 | 62 | 20 | 0 | 146 | 88 |
| 040134213021 | Yes | 1564 | 1021 | 1012 | 39 | 44 | 30 | 0 | 85 | 345 |
| 040134213022 | Yes | 698 | 41 | 251 | 400 | 0 | 0 | 13 | 93 | 151 |
| 040134213023 | Yes | 382 | 27 | 17 | 94 | 0 | 0 | 0 | 17 | 244 |
| 040134213024 | Yes | 1606 | 723 | 427 | 536 | 0 | 147 | 19 | 82 | 99 |
| 040134213025 | Yes | 1559 | 963 | 798 | 133 | 5 | 100 | 0 | 163 | 195 |
| 040134213031 | Yes | 1936 | 1014 | 836 | 52 | 120 | 103 | 18 | 263 | 366 |
| 040134213032 | Yes | 1644 | 1014 | 671 | 40 | 48 | 23 | 0 | 155 | 364 |
| 040134213033 | Yes | 1652 | 727 | 771 | 131 | 58 | 47 | 53 | 533 | 103 |
| 040134213041 | Yes | 1277 | 617 | 198 | 227 | 91 | 65 | 0 | 100 | 177 |
| 040134213042 | Yes | 2822 | 1349 | 912 | 190 | 178 | 18 | 15 | 155 | 917 |
| 040134214001 | No | 544 | 401 | 114 | 0 | 11 | 91 0 | 0 | 16 47 | 25 |
| 040134214002 040134214003 | Yes No | 547 635 | 315 584 | 211 120 | 12 45 | 126 2 | 0 | 2 | 47 0 | 47 2 |
| 040134214003 | Yes | 927 | 564 614 | 322 | 45 27 | 2 | 0 | 2 | 205 | 2 81 |
| 040134215011 | Yes | 1035 | 631 | 533 | 0 | 0 | 0 | 0 | 377 | 27 |
| 040134215012 | Yes | 1000 | 823 | 703 | 30 | 0 | 0 | 0 | 327 | 107 |
| 040134215012 | Yes | 2124 | 1301 | 1119 | 165 | 108 | 0 | 0 | 290 | 260 |
| 040134215021 | Yes | 1755 | 1017 | 925 | 54 | 0 | 0 | 0 | 305 | 379 |
| 040134215022 | Yes | 1551 | 933 | 902 | 74 | 50 | 142 | 0 | 114 | 238 |
| 040134216011 | Yes | 1917 | 1152 | 895 | 138 | 40 | 42 | 0 | 265 | 280 |
| 040134216012 | Yes | 1160 | 779 | 515 | 2 | 0 | 0 | 0 | 94 | 285 |
| 040134216021 | Yes | 2094 | 1178 | 1441 | 38 | 130 | 14 | 0 | 400 | 334 |
| 040134216022 | Yes | 1319 | 985 | 608 | 0 | 0 | 0 | 0 | 8 | 326 |
| 040134216023 | Yes | 1032 | 421 | 731 | 124 | 24 | 48 | 0 | 41 | 374 |
| 040134217011 | Yes | 2880 | 1346 | 476 | 536 | 174 | 0 | 0 | 55 | 769 |
| 040134217012 | No | 2103 | 1668 | 318 | 117 | 0 | 49 | 0 | 13 | 256 |
| 040134217013 | Yes | 869 | 562 | 625 | 14 | 0 | 0 | 0 | 0 | 293 |
| 040134217021 | No | 774 | 645 | 102 | 22 | 0 | 0 | 0 | 84 | 23 |
| 040134217022 | Yes | 2335 | 2045 | 1504 | 0 | 15 | 0 | 0 | 54 | 221 |
| 040134217023 | No | 833 | 622 | 195 | 56 | 7 | 0 | 0 | 13 | 135 |
| 040134218011 | Yes | 1187 | 555 | 851 | 7 | 6 | 19 | 0 | 459 | 141 |
| 040134218012 | Yes | 1893 | 1230 | 1072 | 76 | 1 | 15 | 0 | 403 | 168 |
| 040134218021 | Yes | 1184 | 281 | 757 | 260 | 19 | 0 | 0 | 293 | 331 |
| 040134218022 | Yes | 2368 | 1263 | 1135 | 69 | 152 | 27 | 0 | 316 | 541 |
| 040134218023 | Yes | 1049 | 698 | 589 | 0 | 0 | 0 | 0 | 218 | 133 |
| 040134219011 | Yes | 2352 | 1633 | 1220 | 45 | 27 | 22 | 10 | 385 | 230 |
| 040134219012 | Yes | 2079 | 1042 | 1151 | 129 | 8 | 13 | 0 | 351 | 536 |
| 040134219021 | Yes | 784 | 496 | 447 | 39 | 0 | 0 | 0 | 21 | 228 |
| 040134219022 | Yes | 1789 | 930 | 1419 | 23 | 149 | 0 | 0 | 399 | 288 |
| 040134219023 | Yes | 1992 | 954 | 1468 | 33 | 17 | 0 | 0 | 460 | 528 |
| 040134219024 | Yes | 2134 | 954 | 1895 | 54 | 26 | 0 | 0 | 315 | 785 |
| 040134220011 | Yes | 2524 | 951 | | 63 | 30 | 3 | 0 | 594 | 883 |
| 040134220012 | Yes | 2082 | 1514 | 1613 | 132 | 0 | 0 | 0 | 345 | 91 |

| GEO ID | Minority Above Average %? | Total Population | White | Hispanic or Latino | Black | American Indian | Asian | Native Hawaiian | Other | TwoRaces |
|--------------|---------------------------------|---------------------|-------|-----------------------|-----------|--------------------|---------|--------------------|-------|-------------|
| 040134220021 | %r Yes | 1953 | 1535 | 1301 | ыаск 0 | 110 an | Asian 0 | Hawalian 0 | 345 | Tworaces 60 |
| 040134220022 | Yes | 998 | 707 | 838 | 0 | 0 | 0 | 0 | 0 | 291 |
| 040134220023 | Yes | 1336 | 861 | 889 | 61 | 8 | 25 | 0 | 182 | 199 |
| 040134221021 | Yes | 1165 | 400 | 801 | 34 | 0 | 0 | 0 | 673 | 58 |
| 040134221022 | Yes | 2268 | 1609 | 1599 | 9 | 32 | 16 | 0 | 419 | 183 |
| 040134221023 | No | 1115 | 756 | 337 | 31 | 3 | 46 | 0 | 89 | 190 |
| 040134221031 | Yes | 2279 | 1019 | 659 | 533 | 160 | 28 | 35 | 205 | 299 |
| 040134221032 | No | 1351 | 902 | 316 | 152 | 38 | 0 | 0 | 123 | 136 |
| 040134221033 | Yes | 1707 | 1002 | 865 | 22 | 134 | 0 | 0 | 417 | 132 |
| 040134221041 | Yes | 984 | 266 | 331 | 122 | 207 | 58 | 0 | 276 | 55 |
| 040134221042 | Yes | 1923 | 1232 | 865 | 416 | 0 | 0 | 0 | 184 | 91 |
| 040134221043 | Yes | 793 | 552 | 364 | 0 | 0 | 0 | 0 | 166 | 75 |
| 040134221044 | No | 540 | 539 | 91 | 0 | 1 | 0 | 0 | 0 | 0 |
| 040134221045 | No | 1417 | 1011 | 490 | 132 | 0 | 68 | 15 | 0 | 191 |
| 040134221051 | Yes | 1681 | 1104 | 1144 | 133 | 0 | 23 | 0 | 234 | 187 |
| 040134221052 | Yes | 1504 | 1022 | 532 | 119 | 69 | 39 | 0 | 138 | 117 |
| 040134221061 | Yes | 3739 | 1584 | 1115 | 1017 | 326 | 125 | 10 | 364 | 313 |
| 040134221062 | Yes | 1367 | 688 | 599 | 98 | 79 | 11 | 0 | 124 | 367 |
| 040134221063 | Yes | 1738 | 1082 | 992 | 305 | 190 | 0 | 19 | 96 | 46 |
| 040134221071 | Yes | 2597 | 1565 | 877 | 206 | 333 | 33 | 17 | 196 | 247 |
| 040134221072 | Yes | 2235 | 1235 | 1354 | 327 | 126 | 0 | 18 | 376 | 153 |
| 040134222031 | Yes | 2877 | 1910 | 1009 | 239 | 95 | 127 | 0 | 324 | 182 |
| 040134222032 | Yes | 562 | 285 | 238 | 39 | 0 | 0 | 0 | 137 | 101 |
| 040134222033 | Yes | 2287 | 1400 | 679 | 223 | 76 | 41 | 0 | 192 | 355 |
| 040134222091 | Yes | 1860 | 1121 | 542 | 38 | 2 | 21 | 0 | 0 | 678 |
| 040134222092 | Yes | 1810 | 1095 | 480 | 151 | 61 | 36 | 0 | 178 | 289 |
| 040134222093 | No | 529 | 481 | 125 | 0 | 0 | 0 | 0 | 28 | 20 |
| 040134222094 | Yes | 1114 | 598 | 296 | 222 | 40 | 25 | 0 | 0 | 229 |
| 040134222095 | Yes | 2284 | 1126 | 917 | 633 | 0 | 75 | 0 | 268 | 182 |
| 040134222101 | No | 2063 | 1768 | 244 | 61 | 56 | 52 | 0 | 37 | 89 |
| 040134222102 | No | 1611 | 1249 | 511 | 10 | 7 | 37 | 0 | 8 | 300 |
| 040134222103 | No | 2180 | 1412 | 613 | 0 | 0 | 138 | 0 | 295 | 335 |
| 040134222111 | No | 1276 | 1132 | 178 | 0 | 0 | 33 | 0 | 0 | 111 |
| 040134222112 | No | 1351 | 1135 | 161 | 0 | 0 | 79 | 0 | 40 | 97 |
| 040134222121 | No | 1402 | 1195 | 215 | 8 | 34 | 95 | 0 | 25 | 45 |
| 040134222122 | No | 1890 | 1439 | 290 | 23 | 79 | 92 | 0 | 50 | 207 |
| 040134222123 | No | 797 | 659 | 50 | 16 | 37 | 22 | 0 | 0 | 63 |
| 040134222131 | Yes | 1287 | 767 | 389 | 23 | 167 | 50 | 0 | 104 | 176 |
| 040134222132 | No | 1134 | 910 | 160 | 0 | 26 | 22 | 0 | 102 | 74 |
| 040134222151 | Yes | 2374 | 1223 | 698 | 387 | 131 | 109 | 0 | 227 | 297 |
| 040134222161 | No | 989 | 768 | 180 | 1 | 0 | 42 | 0 | 120 | 58 |
| 040134222162 | No | 708 | 507 | 134 | 19 | 16 | 0 | 0 | 23 | 143 |
| 040134222163 | No | 1459 | 977 | 290 | 205 | 97 | 119 | 0 | 12 | 49 |
| 040134222164 | Yes | 2685 | 1471 | 907 | 135 | 211 | 33 | 0 | 15 | 820 |
| 040134222171 | No | 1945 | 1391 | 691 | 129 | 15 | 39 | 0 | 161 | 210 |
| 040134222172 | No | 1470 | 949 | 364 | 16 | 161 | 27 | 0 | 53 | 264 |
| 040134222181 | Yes | 1242 | 652 | 256 | 71 | 40 | 156 | 0 | 87 | 236 |
| 040134222182 | No | 1908 | 1590 | 469 | 65 | 0 | 32 | 0 | 95 | 126 |
| 040134222191 | Yes | 11 23 | 537 | 248 | 0 | 306 | 112 | 0 | 76 | 92 |
| 040134222192 | No | 944 | 755 | 97 | 0 | 13 | 141 | 0 | 19 | 16 |
| 040134222193 | No | 1329 | 1176 | 171 | 71 | 0 | 27 | 0 | 0 | 55 |
| 040134222201 | No | 1003 | 853 | 31 | 23 | 5 | 70 | 0 | 21 | 31 |
| 040134222202 | No | 1036 | 913 | 150 | 17 | 0 | 67 | 0 | 17 | 22 |
| 040134222211 | No | 1291 | 1039 | 217 | 13 | 19 | 25 | 0 | 19 | 176 |
| 040134222212 | No | 825 | 618 | 278 | 0 | 13 | 16 | 0 | 68 | 110 |
| 040134222213 | Yes | 2023 | 1185 | 511 | 104 | 13 | 48 | 3 | 27 | 643 |
| 040134222221 | Yes | 1036 | 647 | 318 | 20 | 23 | 64 | 0 | 76 | 206 |
| 040134222222 | No | 1114 | 724 | 250 | 31 | 90 | 71 | 0 | 0 | 198 |
| 040134222231 | Yes | 1923 | 1147 | 515 | 200 | 14 | 126 | 58 | 98 | 280 |
| 040134222232 | No | 1082 | 734 | 234 | 87 | 32 | 12 | 0 | 53 | 164 |
| 040134222241 | No | 0 | 0 | 0 | 0 | 0 | 0 | 0 | 0 | 0 |
| 040134222251 | No | 0 | 0 | 0 | 0 | 0 | 0 | 0 | 0 | 0 |

| | Minority | | | | | | | | | |
|------------------------------|---------------|-----------------|------------|-------------|------------|-------------|--------------------------------|---------------|------------|------------------|
| | Above Average | Total | 14/h i+ - | Hispanic or | Dissi | American | A <i>a</i> ! <i>a a</i> | Native | Other | TureDesse |
| GEO ID 040134222261 | %? | Population 0 | White 0 | Latino 0 | Black 0 | Indian 0 | Asian 0 | Hawaiian 0 | Other 0 | TwoRaces 0 |
| 040134222261 | No No | 1522 | 1196 | 371 | 25 | 1 | 15 | 0 | 107 | 178 |
| 040134222271 040134223011 | Yes | 1522 93 | 24 | 571 75 | 23 0 | ۲ 0 | 15 3 | 0 | 25 | 178 41 |
| 040134223011 | No | 1028 | 574 | 212 | 10 | 71 | 92 | 0 | 128 | 153 |
| 040134223012 040134223013 | Yes | 1028 1602 | 607 | 1242 | 10 194 | 13 | 92 0 | 0 | 247 | 541 |
| 040134223013 | Yes | 2045 | 1235 | 1242 | 0 | 13 | 0 | 0 | 247 | 776 |
| 040134223015 | Yes | 1203 | 697 | 842 | 22 | 0 | 0 | 41 | 134 | 309 |
| 040134223013 | Yes | 2863 | 1549 | 800 | 219 | 103 | 170 | 0 | 179 | 643 |
| 040134223022 | No | 1436 | 1120 | 350 | 53 | 47 | 17 | 0 | 120 | 79 |
| 040134223022 | No | 1368 | 975 | 446 | 0 | 0 | 64 | 0 | 120 | 192 |
| 040134223023 | No | 1300 | 956 | 178 | 149 | 13 | 46 | 0 | 30 | 252 |
| 040134223042 | Yes | 1468 | 941 | 529 | 38 | 196 | 30 | 0 | 83 | 180 |
| 040134223051 | No | 633 | 512 | 38 | 0 | 0 | 18 | 0 | 0 | 103 |
| 040134223052 | No | 2429 | 1386 | 450 | 336 | 29 | 204 | 0 | 0 | 474 |
| 040134223053 | No | 1804 | 1580 | 281 | 36 | 0 | 139 | 0 | 0 | 49 |
| 040134223054 | No | 1507 | 1376 | 77 | 0 | 0 | 17 | 0 | 0 | 114 |
| 040134223071 | No | 1031 | 900 | 84 | 0 | 0 | 3 | 0 | 60 | 68 |
| 040134223072 | No | 525 | 353 | 27 | 0 | 0 | 137 | 0 | 35 | 0 |
| 040134223072 | No | 1215 | 859 | 228 | 78 | 25 | 106 | 0 | 9 | 138 |
| 040134223075 | Yes | 1594 | 737 | 726 | 161 | 46 | 90 | 0 | 144 | 416 |
| 040134223081 | Yes | 2081 | 909 | 954 | 303 | 55 | 0 | 6 | 54 | 754 |
| 040134223082 | No | 1348 | 1085 | 210 | 0 | 0 | 165 | 0 | 0 | 98 |
| 040134223083 | No | 1862 | 1429 | 301 | 14 | 0 | 173 | 0 | 54 | 192 |
| 040134223091 | No | 1259 | 1054 | 104 | 0 | 0 | 135 | 0 | 0 | 70 |
| 040134223092 | No | 2624 | 1680 | 281 | 0 | 0 | 818 | 0 | 16 | 110 |
| 040134223093 | No | 1257 | 704 | 166 | 314 | 0 | 120 | 0 | 0 | 119 |
| 040134224011 | No | 2636 | 1941 | 797 | 85 | 67 | 14 | 0 | 70 | 459 |
| 040134224012 | Yes | 570 | 347 | 246 | 148 | 0 | 0 | 0 | 0 | 75 |
| 040134224013 | Yes | 885 | 465 | 322 | 48 | 0 | 46 | 0 | 270 | 56 |
| 040134224021 | No | 2589 | 1880 | 645 | 147 | 38 | 21 | 0 | 319 | 184 |
| 040134224022 | No | 1012 | 941 | 75 | 10 | 0 | 19 | 0 | 0 | 42 |
| 040134224023 | No | 1691 | 1519 | 925 | 0 | 10 | 0 | 0 | 89 | 73 |
| 040134224031 | No | 1581 | 1211 | 224 | 0 | 0 | 188 | 0 | 80 | 102 |
| 040134224032 | No | 2113 | 1324 | 532 | 157 | 141 | 148 | 0 | 241 | 102 |
| 040134224033 | No | 1039 | 859 | 208 | 0 | 0 | 0 | 0 | 79 | 101 |
| 040134224041 | No | 1861 | 1442 | 331 | 87 | 25 | 87 | 0 | 15 | 205 |
| 040134224042 | No | 2694 | 2156 | 455 | 39 | 18 | 206 | 0 | 60 | 215 |
| 040134225011 | No | 2110 | 1648 | 360 | 136 | 7 | 12 | 0 | 208 | 99 |
| 040134225012 | No | 1947 | 1751 | 449 | 79 | 32 | 14 | 9 | 0 | 62 |
| 040134225013 | No | 655 | 619 | 11 | 0 | 0 | 25 | 0 | 11 | 0 |
| 040134225014 | No | 1656 | 1202 | 618 | 15 | 31 | 9 | 0 | 166 | 233 |
| 040134225021 | No | 1777 | 1410 | 478 | 23 | 0 | 28 | 0 | 183 | 133 |
| 040134225022 | Yes | 598 | 388 | 210 | 0 | 0 | 0 | 0 | 23 | 187 |
| 040134225023 | No | 2634 | 1936 | 772 | 248 | 0 | 0 | 0 | 212 | 238 |
| 040134225024 | No | 1204 | 865 | 202 | 80 | 98 | 12 | 0 | 46 | 103 |
| 040134225031 | No | 1821 | 1445 | 409 | 22 | 0 | 0 | 0 | 278 | 76 |
| 040134225032 | No | 1742 | 1422 | 746 | 61 | 0 | 0 | 0 | 166 | 93 |
| 040134225033 | Yes | 2283 | 1631 | 1012 | 0 | 46 | 0 | 0 | 156 | 450 |
| 040134225034 | No | 918 | 849 | 65 | 23 | 0 | 18 | 0 | 0 | 28 |
| 040134225041 | No | 1997 | 1558 | 566 | 54 | 0 | 2 | 0 | 165 | 218 |
| 040134225042 | No | 1553 | 1151 | 341 | 0 | 216 | 11 | 0 | 31 | 144 |
| 040134225043 | No | 1600 | 1036 | 290 | 100 | 196 | 0 | 0 | 73 | 195 |
| 040134225061 | No | 2564 | 2026 | 764 | 33 | 8 | 106 | 0 | 157 | 234 |
| 040134225062 | No | 1221 | 867 | 112 | 239 | 0 | 85 | 0 | 30 | 0 |
| 040134225063 | No | 479 | 379 | 104 | 0 | 0 | 0 | 0 | 0 | 100 |
| 040134225064 | No | 1049 | 814 | 193 | 32 | 0 | 34 | 0 | 18 | 151 |
| 040134225071 | No | 1875 | 1413 | 403 | 71 | 72 | 36 | 0 | 77 | 206 |
| 040134225072 | No | 1448 | 1108 | 176 | 10 | 30 | 19 | 0 | 42 | 239 |
| 040134225073 | No | 824 | 667 | 83 | 60 | 0 | 14 | 0 | 0 | 83 |
| 040134225081 | No | 1800 | 1544 | 159 | 0 | 0 | 128 | 12 | 0 | 116 |
| 040134225082 | No | 1936 | 1660 | 265 | 64 | 49 | 60 | 0 | 75 | 28 |
| 040134225091 | No | 2547 | 1798 | 463 | 30 | 0 | 260 | 0 | 94 | 365 |

| | Minority Above Average | Total | | Hispanic or | | American | | Native | | |
|--------------|---------------------------|------------|-------|-------------|-------|----------|-------|----------|---------|----------|
| GEO ID | %? | Population | White | Latino | Black | Indian | Asian | Hawaiian | Other | TwoRaces |
| 040134225092 | No | 826 | 797 | 224 | 0 | 14 | 0 | 0 | 0 | 15 |
| 040134225093 | No | 1713 | 1353 | 306 | 0 | 0 | 56 | 0 | 133 | 171 |
| 040134225101 | No | 905 | 766 | 70 | 0 | 0 | 59 | 0 | 66 | 14 |
| 040134225102 | No | 771 | 736 | 0 | 0 | 0 | 35 | 0 | 0 | 0 |
| 040134225103 | No | 1295 | 1110 | 395 | 79 | 0 | 33 | 0 | 11 | 62 |
| 040134225111 | No | 1584 | 1324 | 387 | 8 | 0 | 87 | 0 | 148 | 17 |
| 040134225112 | No | 1296 | 1055 | 242 | 14 | 0 | 63 | 0 | 40 | 124 |
| 040134225121 | No | 2378 | 2146 | 93 | 0 | 0 | 86 | 0 | 40 | 106 |
| 040134225122 | No | 848 | 607 | 199 | 13 | 56 | 19 | 0 | 104 | 49 |
| 040134225123 | No | 2304 | 1298 | 178 | 680 | 9 | 38 | 0 | 68 | 211 |
| 040134225131 | No | 787 | 752 | 26 | 25 | 0 | 0 | 0 | 10 | 0 |
| 040134225132 | No | 1923 | 1483 | 415 | 3 | 39 | 9 | 0 | 40 | 349 |
| 040134225133 | No | 2181 | 1570 | 548 | 90 | 2 | 0 | 0 | 1 | 518 |
| 040134225141 | No | 2008 | 1512 | 782 | 28 | 0 | 75 | 0 | 46 | 347 |
| 040134225142 | No | 2710 | 1831 | 715 | 137 | 17 | 123 | 9 | 206 | 387 |
| 040134226071 | No | 1728 | 1434 | 279 | 11 | 223 | 0 | 0 | 29 | 31 |
| 040134226072 | No | 1080 | 857 | 0 | 157 | 39 | 0 | 0 | 0 | 27 |
| 040134226073 | No | 954 | 858 | 27 | 84 | 0 | 0 | 0 | 0 | 12 |
| 040134226091 | No | 2969 | 2134 | 467 | 97 | 109 | 320 | 22 | 43 | 244 |
| 040134226092 | No | 1521 | 1154 | 463 | 15 | 0 | 13 | 0 | 35 | 304 |
| 040134226101 | No | 1031 | 1012 | 27 | 0 | 0 | 0 | 0 | 0 | 19 |
| 040134226102 | No | 2033 | 1912 | 126 | 2 | 0 | 0 | 0 | 17 | 102 |
| 040134226151 | No | 1812 | 1453 | 439 | 42 | 94 | 73 | 0 | 46 | 104 |
| 040134226152 | Yes | 3611 | 2207 | 1510 | 11 | 67 | 13 | 19 | 1127 | 167 |
| 040134226153 | No | 1044 | 831 | 99 | 15 | 0 | 71 | 0 | 75 | 52 |
| 040134226154 | Yes | 472 | 266 | 115 | 82 | 44 | 11 | 0 | 14 | 55 |
| 040134226171 | No | 1753 | 1471 | 541 | 0 | 0 | 0 | 0 | 45 | 237 |
| 040134226172 | No | 1620 | 1393 | 62 | 0 | 0 | 86 | 0 | | 141 |
| 040134226172 | No | 930 | 609 | 169 | 31 | 37 | 0 | 15 | 162 | 76 |
| 040134226174 | No | 1271 | 1048 | 103 | 0 | 0 | 46 | 0 | 49 | 128 |
| 040134226181 | No | 1371 | 1361 | 10 | 0 | 0 | 40 | 0 | 45 0 | 120 |
| 040134226181 | No | 1693 | 1625 | 46 | 10 | 0 | 46 | 0 | 0 | 10 |
| 040134226201 | No | 1679 | 1025 | 249 | 01 | 35 | 96 | 0 | 30 | 118 |
| 040134226201 | No | 1679 | 1400 | 308 | 5 | 0 | 90 | 0 | | 118 |
| 040134226202 | | 1404 | 907 | 215 | 31 | 0 | 50 | 0 | 9 | 407 |
| | No | | | | | - | | - | - | |
| 040134226212 | No | 1723 | 1196 | 348 | 12 | 128 | 8 | 0 | 308 | 71 |
| 040134226213 | No | 1192 | 929 | 256 | 13 | 0 | 36 | 0 | 74 | 140 |
| 040134226221 | No | 1795 | 1464 | 391 | 38 | 21 | 81 | 0 | 21 | 170 |
| 040134226222 | No | 2075 | 1635 | 355 | 106 | 25 | 45 | 0 | 65 | 199 |
| 040134226223 | No | 502 | 480 | 0 | 0 | 0 | 0 | 8 | 0 | 14 |
| 040134226231 | No | 3767 | 3207 | 493 | 0 | 0 | 325 | 0 | 81 | 154 |
| 040134226232 | No | 2393 | 1732 | 700 | 0 | 0 | 88 | 0 | 10 | 563 |
| 040134226233 | No | 2430 | 1629 | 394 | 301 | 12 | 81 | 0 | 160 | 247 |
| 040134226241 | No | 1391 | 1279 | 72 | 0 | 0 | 26 | 0 | 36 | 50 |
| 040134226242 | No | 1275 | 1184 | 52 | 10 | 12 | 0 | 0 | 0 | 69 |
| 040134226251 | No | 2363 | 2029 | 689 | 71 | 53 | 10 | 0 | 174 | 26 |
| 040134226252 | No | 1641 | 1504 | 170 | 58 | 0 | 0 | 0 | 2 | 77 |
| 040134226253 | Yes | 1156 | 446 | 888 | 0 | 19 | 0 | 0 | 118 | 573 |
| 040134226261 | No | 1741 | 1639 | 57 | 19 | 9 | 0 | 0 | 21 | 53 |
| 040134226262 | No | 755 | 702 | 0 | 0 | 0 | 32 | 0 | 0 | 21 |
| 040134226271 | No | 1285 | 946 | 366 | 94 | 0 | 0 | 0 | 38 | 207 |
| 040134226272 | No | 876 | 624 | 160 | 26 | 0 | 0 | 0 | 150 | 76 |
| 040134226273 | No | 1326 | 980 | 369 | 0 | 0 | 0 | 0 | 282 | 64 |
| 040134226281 | No | 381 | 340 | 36 | 0 | 0 | 25 | 0 | 0 | 16 |
| 040134226282 | No | 1415 | 877 | 168 | 34 | 80 | 0 | 0 | 51 | 373 |
| 040134226283 | No | 1886 | 1143 | 231 | 451 | 25 | 0 | 0 | 82 | 185 |
| 040134226291 | No | 2078 | 1720 | 331 | 0 | 40 | 0 | 0 | 95 | 223 |
| 040134226292 | No | 1726 | 1167 | 465 | 92 | 0 | 33 | 0 | 181 | 253 |
| 040134226301 | Yes | 3737 | 2418 | 1392 | 29 | 0 | 84 | 0 | 326 | 880 |
| 040134226302 | No | 1293 | 1096 | 417 | 0 | 33 | 80 | 0 | 39 | 45 |
| 040134220302 | | | | | • | | | 2 | | |
| 040134226321 | No | 1493 | 1211 | 286 | 0 | 19 | 10 | 0 | 11 | 242 |

| GEO ID %? Population 040134226323 Yes 24 040134226331 No 25 040134226332 No 25 040134226341 No 25 040134226361 Yes 27 040134226362 No 37 040134226363 No 37 040134226371 No 117 040134226381 No 26 040134226391 No 27 040134226392 No 117 040134226393 No 27 040134226403 No 27 040134226403 No 117 040134226423 No 117 040134226433 No 117 040134226433 No 117 040134226434 No 1 | al | Mi Above | | Hispanic or | | American | | Native | | |
|------------------------------------------------------------------------------------------------------------------------------------------------------------------------------------------------------------------------------------------------------------------------------------------------------------------------------------------------------------------------------------------------------------------------------------------------------------------------------------------------------------------------------------------------------------------------------------------------------------------------------------------------------------------------------------------------------------------------------------------------------------------------------------------------------------------------------------------------------------------------------------------------------------------------------------------------------------------------------------------------------------------------------------------------------------------------------------------------------------------------------------------------------------------------------------------------------------------------|--------------|-------------|--------------|-------------|-----------|----------|----------|----------|-----------|------------|
| 040134226331 No 3 040134226332 No 22 040134226341 No 22 040134226361 Yes 17 040134226362 No 7 040134226363 No 6 040134226371 No 17 040134226372 No 16 040134226381 No 26 040134226392 No 17 040134226393 No 27 040134226393 No 27 040134226393 No 27 040134226393 No 27 040134226403 No 27 040134226403 No 17 040134226403 No 17 040134226421 No 27 040134226423 No 17 040134226431 No 17 040134226432 No 17 040134226433 No 17 040134226433 No 17 | - | | White | Latino | Black | Indian | Asian | Hawaiian | Other | TwoRaces |
| 040134226332 No 220 040134226341 No 225 040134226361 Yes 217 040134226362 No 77 040134226363 No 17 040134226371 No 117 040134226381 No 26 040134226382 No 12 040134226391 No 21 040134226392 No 11 040134226393 No 21 040134226401 No 21 040134226402 No 11 040134226403 No 11 040134226404 No 11 040134226403 No 11 040134226421 No 21 040134226433 No 11 040134226434 No 11 040134226431 No 11 040134226432 No 12 040134226433 No 12 040134226434 No 12 | 881 | 3 | 595 | 293 | 0 | 5 | 37 | 0 | 0 | 244 |
| 040134226341 No 22 040134226361 Yes 22 040134226362 No 7 040134226363 No 17 040134226371 No 17 040134226372 No 16 040134226381 No 26 040134226392 No 17 040134226393 No 27 040134226393 No 27 040134226401 No 27 040134226402 No 17 040134226403 No 17 040134226404 No 17 040134226421 No 27 040134226423 No 17 040134226423 No 17 040134226423 No 17 040134226433 No 17 040134226434 No 17 040134226432 No 17 040134226433 No 17 040134226434 No 17 <td>300</td> <td>1</td> <td>167</td> <td>51</td> <td>24</td> <td>0</td> <td>50</td> <td>0</td> <td>0</td> <td>59</td> | 300 | 1 | 167 | 51 | 24 | 0 | 50 | 0 | 0 | 59 |
| 040134226342 Yes 22 040134226361 Yes 17 040134226362 No 17 040134226371 No 17 040134226372 No 17 040134226381 No 26 040134226392 No 17 040134226393 No 27 040134226393 No 27 040134226401 No 27 040134226402 No 17 040134226403 No 27 040134226404 No 17 040134226402 No 17 040134226421 No 27 040134226423 No 17 040134226423 No 17 040134226433 No 17 040134226434 No 17 040134226432 No 17 040134226433 No 17 040134226434 No 17 040134226433 No 17 < | 2648 | 2 | 1650 | 619 | 94 | 0 | 228 | 0 | 391 | 285 |
| 040134226361 Yes 17 040134226362 No 3 040134226371 No 11 040134226372 No 11 040134226381 No 26 040134226382 No 11 040134226391 No 21 040134226392 No 11 040134226393 No 21 040134226401 No 25 040134226402 No 11 040134226403 No 11 040134226403 No 11 040134226421 No 21 040134226423 No 11 040134226431 No 11 040134226432 No 11 040134226433 No 11 040134226434 No 11 040134226432 No 11 040134226433 No 11 040134226434 No 11 040134226433 No 12 <td>2910</td> <td>1</td> <td>2248</td> <td>893</td> <td>15</td> <td>78</td> <td>22</td> <td>0</td> <td>153</td> <td>394</td> | 2910 | 1 | 2248 | 893 | 15 | 78 | 22 | 0 | 153 | 394 |
| 040134226362 No 3 040134226363 No 11 040134226371 No 11 040134226372 No 11 040134226381 No 22 040134226391 No 22 040134226392 No 11 040134226393 No 22 040134226401 No 25 040134226402 No 11 040134226403 No 11 040134226404 No 11 040134226403 No 11 040134226421 No 25 040134226423 No 11 040134226423 No 11 040134226431 No 11 040134226433 No 12 040134226434 No 12 040134226431 No 11 040134226431 No 11 040134226431 No 11 040134226433 No 12 <td>2276</td> <td>2</td> <td>1639</td> <td>996</td> <td>39</td> <td>0</td> <td>12</td> <td>0</td> <td>354</td> <td>232</td> | 2276 | 2 | 1639 | 996 | 39 | 0 | 12 | 0 | 354 | 232 |
| 040134226363 No 6 040134226371 No 17 040134226372 No 16 040134226381 No 26 040134226382 No 11 040134226391 No 22 040134226392 No 11 040134226393 No 22 040134226401 No 25 040134226402 No 11 040134226403 No 11 040134226404 No 11 040134226421 No 22 040134226423 No 12 040134226423 No 12 040134226431 No 16 040134226433 No 16 040134226434 No 17 040134226431 No 16 040134226431 No 16 040134226433 No 16 040134226434 No 16 040134226433 No 16 <td>1762</td> <td></td> <td>1101</td> <td>485</td> <td>295</td> <td>3</td> <td>89</td> <td>0</td> <td>100</td> <td>174</td> | 1762 | | 1101 | 485 | 295 | 3 | 89 | 0 | 100 | 174 |
| 040134226371 No 17 040134226372 No 16 040134226381 No 26 040134226382 No 13 040134226391 No 27 040134226392 No 13 040134226393 No 27 040134226401 No 26 040134226402 No 13 040134226403 No 13 040134226404 No 13 040134226421 No 26 040134226423 No 13 040134226431 No 14 040134226432 No 14 040134226433 No 14 040134226434 No 14 040134226433 No 14 040134226433 No 14 040134226434 No 14 040134226433 No 14 040134226433 No 14 040134226434 No 14 <td>747</td> <td></td> <td>529</td> <td>266</td> <td>15</td> <td>0</td> <td>0</td> <td>0</td> <td>171</td> <td>32</td> | 747 | | 529 | 266 | 15 | 0 | 0 | 0 | 171 | 32 |
| 040134226372 No 16 040134226381 No 26 040134226382 No 13 040134226391 No 27 040134226392 No 13 040134226393 No 27 040134226401 No 26 040134226402 No 13 040134226403 No 13 040134226404 No 13 040134226421 No 22 040134226423 No 21 040134226423 No 11 040134226431 No 11 040134226433 No 11 040134226434 No 11 040134226431 No 11 040134226431 No 11 040134226433 No 11 040134226431 No 11 040134226432 No 11 040134226433 No 11 040134226433 No 12 <td>657</td> <td></td> <td>426</td> <td>130</td> <td>26</td> <td>0</td> <td>0</td> <td>0</td> <td>104</td> <td>101</td> | 657 | | 426 | 130 | 26 | 0 | 0 | 0 | 104 | 101 |
| 040134226381 No 26 040134226392 No 13 040134226393 No 23 040134226393 No 23 040134226401 No 26 040134226402 No 13 040134226403 No 13 040134226404 No 13 040134226421 No 23 040134226423 No 23 040134226423 No 23 040134226431 No 16 040134226433 No 17 040134226433 No 17 040134226433 No 17 040134226433 No 17 040134226434 No 17 040134226433 No 16 040134226433 No 16 040134226433 No 16 040134226433 No 16 040134226433 No 17 040134226433 No 17 <td>1746</td> <td></td> <td>1556</td> <td>251</td> <td>0</td> <td>5</td> <td>0</td> <td>0</td> <td>53</td> <td>132</td> | 1746 | | 1556 | 251 | 0 | 5 | 0 | 0 | 53 | 132 |
| 040134226382 No 13 040134226391 No 22 040134226392 No 12 040134226393 No 22 040134226401 No 25 040134226402 No 12 040134226403 No 12 040134226404 No 12 040134226421 No 22 040134226423 No 21 040134226423 No 12 040134226431 No 16 040134226433 No 16 040134226431 No 17 040134226433 No 17 040134226434 No 17 040134226471 No 47 040134226481 No 16 040134226482 No 17 040134226493 No 17 040134226493 No 17 040134226511 No 17 040134226512 No 26 <td>1662</td> <td></td> <td>1261</td> <td>369</td> <td>43</td> <td>0</td> <td>43</td> <td>0</td> <td>84</td> <td>231</td> | 1662 | | 1261 | 369 | 43 | 0 | 43 | 0 | 84 | 231 |
| 040134226391 No 22 040134226392 No 12 040134226393 No 22 040134226401 No 92 040134226402 No 92 040134226403 No 12 040134226404 No 12 040134226421 No 22 040134226423 No 12 040134226423 No 12 040134226423 No 12 040134226431 No 16 040134226433 No 17 040134226433 No 17 040134226434 No 17 040134226471 No 47 040134226472 No 33 040134226481 No 16 040134226482 No 34 040134226493 No 17 040134226493 No 17 040134226493 No 17 040134226511 No 17 <td>2616</td> <td></td> <td>1901</td> <td>738</td> <td>99</td> <td>42</td> <td>69</td> <td>0</td> <td>364</td> <td>141</td> | 2616 | | 1901 | 738 | 99 | 42 | 69 | 0 | 364 | 141 |
| 040134226392 No 11 040134226393 No 22 040134226401 No 92 040134226402 No 11 040134226403 No 11 040134226404 No 11 040134226421 No 21 040134226423 No 21 040134226423 No 11 040134226431 No 11 040134226432 No 11 040134226433 No 11 040134226431 No 11 040134226433 No 11 040134226434 No 11 040134226471 No 41 040134226472 No 33 040134226481 No 11 040134226482 No 11 040134226493 No 12 040134226493 No 12 040134226511 No 12 040134226512 No 24 <td>1380</td> <td></td> <td>992</td> <td>147</td> <td>183</td> <td>0</td> <td>33</td> <td>0</td> <td>17</td> <td>155</td> | 1380 | | 992 | 147 | 183 | 0 | 33 | 0 | 17 | 155 |
| 040134226393 No 2 040134226401 No 9 040134226402 No 12 040134226403 No 12 040134226404 No 12 040134226421 No 22 040134226422 No 10 040134226423 No 22 040134226431 No 12 040134226432 No 12 040134226433 No 12 040134226433 No 14 040134226434 No 17 040134226471 No 47 040134226472 No 33 040134226481 No 10 040134226482 No 37 040134226493 No 17 040134226493 No 17 040134226493 No 17 040134226511 No 14 040134226512 No 24 040134226513 No 25 | 2195 1108 | | 2182 1108 | 17 0 | 0 | 13 | 0 | 0 | 0 | 0 |
| 040134226401 No 9 040134226402 No 12 040134226403 No 13 040134226404 No 13 040134226421 No 23 040134226422 No 13 040134226423 No 23 040134226431 No 13 040134226432 No 13 040134226433 No 14 040134226434 No 15 040134226433 No 14 040134226471 No 44 040134226472 No 33 040134226471 No 44 040134226471 No 44 040134226472 No 33 040134226473 No 14 040134226481 No 14 040134226493 No 14 040134226493 No 14 040134226511 No 14 040134226512 No 24 <td>276</td> <td></td> <td>276</td> <td>0</td> <td>0</td> <td>0</td> <td>0</td> <td>0</td> <td>0</td> <td>0</td> | 276 | | 276 | 0 | 0 | 0 | 0 | 0 | 0 | 0 |
| 040134226402 No 9 040134226403 No 11 040134226404 No 11 040134226421 No 21 040134226422 No 11 040134226423 No 21 040134226423 No 11 040134226431 No 11 040134226432 No 11 040134226433 No 11 040134226434 No 11 040134226471 No 41 040134226472 No 33 040134226471 No 41 040134226481 No 11 040134226482 No 33 040134226483 No 11 040134226493 No 12 040134226493 No 12 040134226511 No 14 040134226512 No 24 040134226513 No 25 040134226514 No 33 <td>982</td> <td></td> <td>762</td> <td>282</td> <td>0</td> <td>1</td> <td>36</td> <td>0</td> <td>9</td> <td>174</td> | 982 | | 762 | 282 | 0 | 1 | 36 | 0 | 9 | 174 |
| 040134226403 No 11 040134226404 No 17 040134226421 No 23 040134226422 No 16 040134226423 No 27 040134226423 No 27 040134226431 No 17 040134226432 No 17 040134226433 No 17 040134226471 No 47 040134226471 No 47 040134226471 No 37 040134226472 No 33 040134226481 No 10 040134226482 No 37 040134226491 No 17 040134226492 No 17 040134226493 No 32 040134226511 No 17 040134226512 No 24 040134226513 No 24 040134226514 No 32 040134226515 No 12 <td>979</td> <td></td> <td>880</td> <td>253</td> <td>15</td> <td>20</td> <td></td> <td>0</td> <td>0</td> <td>64</td> | 979 | | 880 | 253 | 15 | 20 | | 0 | 0 | 64 |
| 040134226404 No 17 040134226421 No 23 040134226422 No 10 040134226423 No 27 040134226431 No 16 040134226432 No 17 040134226433 No 17 040134226434 No 17 040134226471 No 47 040134226472 No 33 040134226481 No 10 040134226482 No 33 040134226483 No 14 040134226491 No 17 040134226492 No 17 040134226493 No 17 040134226511 No 14 040134226512 No 24 040134226513 No 24 040134226514 No 14 040134226515 No 12 040134226514 No 33 040134226515 No 12 <td>1100</td> <td></td> <td>1045</td> <td>60</td> <td>0</td> <td>0</td> <td>0</td> <td>0</td> <td>0</td> <td>55</td> | 1100 | | 1045 | 60 | 0 | 0 | 0 | 0 | 0 | 55 |
| 040134226421 No 23 040134226422 No 10 040134226423 No 22 040134226431 No 16 040134226432 No 17 040134226433 No 17 040134226434 No 17 040134226471 No 47 040134226472 No 33 040134226481 No 11 040134226482 No 33 040134226483 No 14 040134226491 No 17 040134226492 No 17 040134226493 No 17 040134226493 No 17 040134226511 No 14 040134226512 No 24 040134226513 No 24 040134226514 No 33 040134226515 No 12 040134226514 No 33 040134226515 No 12 <td>1739</td> <td></td> <td>1165</td> <td>181</td> <td>298</td> <td>0</td> <td>15</td> <td>0</td> <td>14</td> <td>247</td> | 1739 | | 1165 | 181 | 298 | 0 | 15 | 0 | 14 | 247 |
| 040134226422 No 10 040134226423 No 22 040134226431 No 12 040134226432 No 13 040134226433 No 13 040134226434 No 14 040134226471 No 47 040134226472 No 33 040134226481 No 11 040134226482 No 33 040134226483 No 14 040134226491 No 17 040134226492 No 17 040134226493 No 17 040134226493 No 17 040134226511 No 14 040134226512 No 24 040134226513 No 24 040134226513 No 24 040134226514 No 33 040134226515 No 12 040134226514 No 33 040134226515 No 12 <td>2381</td> <td></td> <td>1921</td> <td>552</td> <td>11</td> <td>42</td> <td>10</td> <td>0</td> <td>248</td> <td>149</td> | 2381 | | 1921 | 552 | 11 | 42 | 10 | 0 | 248 | 149 |
| 040134226423 No 22 040134226431 No 16 040134226432 No 17 040134226433 No 18 040134226434 No 17 040134226471 No 47 040134226472 No 33 040134226471 No 47 040134226472 No 33 040134226481 No 11 040134226482 No 33 040134226493 No 14 040134226493 No 17 040134226493 No 17 040134226511 No 14 040134226512 No 24 040134226513 No 24 040134226513 No 24 040134226514 No 33 040134226515 No 14 040134226514 No 33 040134226515 No 15 04013422651 No 15 <td>1033</td> <td></td> <td>965</td> <td>272</td> <td>34</td> <td>0</td> <td>0</td> <td>0</td> <td>0</td> <td>34</td> | 1033 | | 965 | 272 | 34 | 0 | 0 | 0 | 0 | 34 |
| 040134226432 No 17 040134226433 No 18 040134226434 No 18 040134226431 No 16 040134226471 No 33 040134226472 No 33 040134226481 No 10 040134226482 No 33 040134226483 No 14 040134226491 No 17 040134226492 No 17 040134226493 No 17 040134226493 No 33 040134226501 No 17 040134226512 No 24 040134226513 No 24 040134226513 No 25 040134226513 No 25 040134226514 No 33 040134226515 No 11 04013422651 No 33 04013422651 No 33 04013422651 No 11 | 2109 | | 1878 | 61 | 73 | 0 | 0 | 0 | 0 | 158 |
| 040134226433 No 18 040134226434 No 7 040134226471 No 47 040134226471 No 33 040134226472 No 33 040134226481 No 10 040134226482 No 33 040134226483 No 14 040134226491 No 17 040134226492 No 14 040134226493 No 33 040134226511 No 14 040134226512 No 24 040134226513 No 14 040134226513 No 14 040134226513 No 24 040134226513 No 25 040134226513 No 25 040134226514 No 33 040134226515 No 11 04013422651 No 12 04013422651 No 13 04013422651 No 14 | 1604 | | 1369 | 254 | 26 | 0 | 24 | 0 | 34 | 151 |
| 040134226434 No 7 040134226471 No 47 040134226472 No 33 040134226472 No 33 040134226481 No 10 040134226482 No 33 040134226483 No 14 040134226491 No 17 040134226492 No 14 040134226493 No 34 040134226501 No 24 040134226512 No 24 040134226513 No 14 040134226513 No 24 040134226521 No 14 040134226521 No 14 040134226521 No 25 040134226521 No 25 040134226521 No 25 040134226532 No 25 040134226531 No 35 040134226542 No 11 040134226551 No 12 <td>1742</td> <td>2</td> <td>1232</td> <td>400</td> <td>132</td> <td>7</td> <td>61</td> <td>0</td> <td>0</td> <td>310</td> | 1742 | 2 | 1232 | 400 | 132 | 7 | 61 | 0 | 0 | 310 |
| 040134226471 No 47 040134226472 No 33 040134226481 No 10 040134226482 No 33 040134226483 No 14 040134226483 No 14 040134226491 No 17 040134226492 No 14 040134226493 No 34 040134226511 No 14 040134226512 No 24 040134226513 No 24 040134226513 No 14 040134226513 No 24 040134226513 No 24 040134226513 No 25 040134226513 No 25 040134226514 No 35 040134226515 No 11 040134226514 No 35 040134226515 No 11 04013422651 No 12 040134226551 No 12 <td>1847</td> <td>3</td> <td>1274</td> <td>508</td> <td>20</td> <td>0</td> <td>36</td> <td>0</td> <td>65</td> <td>452</td> | 1847 | 3 | 1274 | 508 | 20 | 0 | 36 | 0 | 65 | 452 |
| 040134226472 No 33 040134226481 No 10 040134226482 No 33 040134226483 No 14 040134226483 No 14 040134226491 No 17 040134226492 No 17 040134226493 No 32 040134226511 No 24 040134226512 No 24 040134226513 No 24 040134226513 No 24 040134226513 No 24 040134226513 No 24 04013422652 No 14 04013422652 No 25 040134226531 No 25 040134226542 No 11 040134226543 Yes 25 040134226543 Yes 25 040134226551 No 14 040134226562 No 12 040134226563 No 12 <td>751</td> <td>4</td> <td>611</td> <td>131</td> <td>0</td> <td>0</td> <td>0</td> <td>0</td> <td>140</td> <td>0</td> | 751 | 4 | 611 | 131 | 0 | 0 | 0 | 0 | 140 | 0 |
| 040134226481 No 11 040134226482 No 33 040134226483 No 14 040134226491 No 17 040134226492 No 17 040134226493 No 33 040134226493 No 34 040134226501 No 24 040134226512 No 14 040134226513 No 24 040134226513 No 24 040134226513 No 24 040134226513 No 24 040134226513 No 25 04013422652 No 14 040134226531 No 25 040134226532 No 25 040134226543 Yes 25 040134226543 Yes 25 040134226551 No 14 040134226563 No 14 040134226563 No 15 040134226573 No 15 </td <td>4731</td> <td>1</td> <td>2607</td> <td>788</td> <td>355</td> <td>39</td> <td>478</td> <td>0</td> <td>54</td> <td>1198</td> | 4731 | 1 | 2607 | 788 | 355 | 39 | 478 | 0 | 54 | 1198 |
| 040134226482 No 33 040134226483 No 14 040134226491 No 17 040134226492 No 14 040134226493 No 34 040134226493 No 34 040134226501 No 34 040134226511 No 14 040134226512 No 24 040134226513 No 34 040134226513 No 34 040134226521 No 14 040134226521 No 14 040134226521 No 32 040134226521 No 32 04013422652 No 32 040134226531 No 32 040134226542 No 11 040134226543 Yes 32 040134226551 No 14 040134226563 No 14 040134226571 No 15 040134226573 No 15 <td>3345</td> <td>2</td> <td>2494</td> <td>533</td> <td>284</td> <td>0</td> <td>64</td> <td>0</td> <td>37</td> <td>466</td> | 3345 | 2 | 2494 | 533 | 284 | 0 | 64 | 0 | 37 | 466 |
| 040134226483 No 14 040134226491 No 17 040134226492 No 17 040134226493 No 33 040134226501 No 26 040134226512 No 26 040134226513 No 26 040134226513 No 26 040134226513 No 26 040134226521 No 14 040134226521 No 14 040134226521 No 27 040134226521 No 14 040134226521 No 14 040134226521 No 27 040134226521 No 27 040134226532 No 27 040134226531 No 33 040134226542 No 11 040134226551 No 14 040134226551 No 14 040134226563 No 16 040134226571 No 15 <td>1039</td> <td>1</td> <td>730</td> <td>323</td> <td>217</td> <td>0</td> <td>24</td> <td>0</td> <td>17</td> <td>51</td> | 1039 | 1 | 730 | 323 | 217 | 0 | 24 | 0 | 17 | 51 |
| 040134226491 No 17 040134226492 No 14 040134226493 No 33 040134226501 No 24 040134226511 No 24 040134226512 No 24 040134226513 No 24 040134226513 No 24 040134226513 No 24 040134226521 No 14 040134226521 No 14 040134226521 No 25 040134226521 No 25 040134226521 No 25 040134226521 No 25 040134226532 No 26 040134226542 No 11 040134226543 Yes 25 040134226551 No 14 040134226563 No 16 040134226571 No 15 040134226573 No 12 040134226581 No 16 </td <td>3704</td> <td>2</td> <td>2602</td> <td>458</td> <td>235</td> <td>0</td> <td>314</td> <td>0</td> <td>39</td> <td>514</td> | 3704 | 2 | 2602 | 458 | 235 | 0 | 314 | 0 | 39 | 514 |
| 040134226492 No 14 040134226493 No 33 040134226501 No 26 040134226511 No 14 040134226512 No 24 040134226513 No 24 040134226513 No 24 040134226513 No 24 040134226521 No 14 040134226521 No 14 040134226521 No 25 040134226521 No 25 040134226521 No 25 040134226531 No 25 040134226532 No 17 040134226543 Yes 25 040134226551 No 14 040134226551 No 14 040134226563 No 16 040134226571 No 15 040134226573 No 12 040134226581 No 16 040134226582 No 25 </td <td>1466</td> <td>3</td> <td>1149</td> <td>250</td> <td>105</td> <td>0</td> <td>10</td> <td>0</td> <td>58</td> <td>144</td> | 1466 | 3 | 1149 | 250 | 105 | 0 | 10 | 0 | 58 | 144 |
| 040134226493 No 33 040134226501 No 26 040134226511 No 14 040134226512 No 24 040134226513 No 24 040134226513 No 24 040134226521 No 14 040134226521 No 24 040134226521 No 25 040134226521 No 25 040134226531 No 25 040134226532 No 25 040134226531 No 35 040134226532 No 15 040134226543 Yes 25 040134226551 No 16 040134226552 No 17 040134226563 No 16 040134226571 No 15 040134226573 No 17 040134226581 No 16 040134226582 No 27 040134226581 No 16 </td <td>1752</td> <td></td> <td>1504</td> <td>280</td> <td>32</td> <td>0</td> <td>29</td> <td>0</td> <td>10</td> <td>177</td> | 1752 | | 1504 | 280 | 32 | 0 | 29 | 0 | 10 | 177 |
| 040134226501 No 26 040134226511 No 14 040134226512 No 24 040134226513 No 24 040134226513 No 14 040134226513 No 14 040134226521 No 14 040134226521 No 25 040134226531 No 25 040134226532 No 25 040134226531 No 35 040134226532 No 15 040134226543 Yes 25 040134226551 No 16 040134226552 No 17 040134226563 No 16 040134226563 No 16 040134226573 No 17 040134226573 No 17 040134226581 No 16 040134226582 No 27 040134226591 No 16 040134226582 No 27 </td <td>1477</td> <td></td> <td>1298</td> <td>252</td> <td>0</td> <td>0</td> <td>0</td> <td>0</td> <td>68</td> <td>111</td> | 1477 | | 1298 | 252 | 0 | 0 | 0 | 0 | 68 | 111 |
| 040134226511 No 14 040134226512 No 24 040134226513 No 8 040134226513 No 14 040134226513 No 14 040134226521 No 14 040134226522 No 25 040134226531 No 25 040134226532 No 25 040134226532 No 35 040134226543 Yes 35 040134226543 Yes 35 040134226551 No 11 040134226551 No 14 040134226563 No 16 040134226563 No 16 040134226573 No 15 040134226573 No 16 040134226581 No 16 040134226581 No 16 040134226591 No 17 040134226582 No 25 040134226591 No 16 </td <td>3977</td> <td></td> <td>2644</td> <td>850</td> <td>298</td> <td>0</td> <td>128</td> <td>0</td> <td>80</td> <td>827</td> | 3977 | | 2644 | 850 | 298 | 0 | 128 | 0 | 80 | 827 |
| 040134226512 No 24 040134226513 No 8 040134226521 No 14 040134226521 No 14 040134226521 No 23 040134226522 No 23 040134226531 No 23 040134226532 No 24 040134226541 No 33 040134226542 No 11 040134226543 Yes 35 040134226551 No 11 040134226552 No 14 040134226563 No 14 040134226563 No 16 040134226571 No 15 040134226573 No 16 040134226573 No 16 040134226581 No 16 040134226591 No 16 040134226591 No 16 040134226591 No 16 040134226591 No 16 <td>2633</td> <td></td> <td>2178</td> <td>308</td> <td>0</td> <td>145</td> <td>135</td> <td>0</td> <td>0</td> <td>175</td> | 2633 | | 2178 | 308 | 0 | 145 | 135 | 0 | 0 | 175 |
| 040134226513 No 8 040134226521 No 14 040134226522 No 23 040134226531 No 23 040134226532 No 24 040134226531 No 23 040134226532 No 24 040134226543 No 33 040134226543 Yes 33 040134226543 Yes 34 040134226543 Yes 35 040134226551 No 14 040134226552 No 14 040134226563 No 15 040134226563 No 16 040134226571 No 15 040134226573 No 12 040134226581 No 16 040134226582 No 22 040134226591 No 16 040134226591 No 16 040134226591 No 16 040134226602 No 25 < | 1493 | | 1305 | 135 | 26 | 0 | 42 | 0 | 27 | 93 |
| 040134226521 No 14 040134226522 No 9 040134226531 No 23 040134226532 No 23 040134226532 No 24 040134226532 No 24 040134226543 No 33 040134226543 Yes 9 040134226551 No 14 040134226551 No 14 040134226551 No 14 040134226551 No 14 040134226552 No 14 040134226563 No 16 040134226573 No 15 040134226573 No 15 040134226573 No 16 040134226581 No 16 040134226591 No 25 <td>2418</td> <td></td> <td>1566</td> <td>434</td> <td>41</td> <td>0</td> <td>574</td> <td>0</td> <td>79</td> <td>158</td> | 2418 | | 1566 | 434 | 41 | 0 | 574 | 0 | 79 | 158 |
| 040134226522 No 9 040134226531 No 23 040134226532 No 24 040134226532 No 24 040134226541 No 33 040134226542 No 13 040134226543 Yes 9 040134226551 No 14 040134226552 No 14 040134226551 No 14 040134226552 No 14 040134226563 No 14 040134226563 No 15 040134226573 No 15 040134226573 No 15 040134226581 No 16 040134226591 No 25 040134226591 No 26 040134226602 No 26 <td>802</td> <td></td> <td>645</td> <td>51 11</td> <td>0</td> <td>0</td> <td>45 17</td> <td>12</td> <td>6 0</td> <td>94</td> | 802 | | 645 | 51 11 | 0 | 0 | 45 17 | 12 | 6 0 | 94 |
| 040134226531 No 23 040134226532 No 24 040134226541 No 33 040134226542 No 13 040134226543 Yes 9 040134226551 No 14 040134226552 No 14 040134226551 No 14 040134226551 No 14 040134226561 No 25 040134226563 No 14 040134226563 No 16 040134226571 No 15 040134226573 No 15 040134226573 No 16 040134226581 No 16 040134226591 No 16 040134226591 No 16 040134226591 No 25 040134226591 No 26 040134226591 No 26 040134226591 No 26 040134226602 No 26 <td>1456</td> <td></td> <td>1404 944</td> <td></td> <td>14</td> <td>0</td> <td>0</td> <td>-</td> <td>-</td> <td>21</td> | 1456 | | 1404 944 | | 14 | 0 | 0 | - | - | 21 |
| 040134226532 No 24 040134226541 No 33 040134226542 No 13 040134226543 Yes 9 040134226551 No 14 040134226552 No 14 040134226551 No 14 040134226552 No 14 040134226551 No 14 040134226563 No 15 040134226563 No 16 040134226573 No 15 040134226573 No 15 040134226581 No 16 040134226581 No 16 040134226591 No 12 040134226591 No 12 040134226591 No 12 040134226591 No 12 040134226591 No 25 040134226602 No 25 040134226601 No 25 040134226602 No 26 <td>975 2316</td> <td></td> <td>2063</td> <td>112 473</td> <td>0</td> <td>1</td> <td>31</td> <td>0</td> <td>0 80</td> <td>31 131</td> | 975 2316 | | 2063 | 112 473 | 0 | 1 | 31 | 0 | 0 80 | 31 131 |
| 040134226541 No 33 040134226542 No 11 040134226543 Yes 9 040134226551 No 14 040134226563 No 12 040134226563 No 16 040134226571 No 15 040134226573 No 15 040134226573 No 16 040134226581 No 16 040134226591 No 12 040134226591 No 12 040134226591 No 12 040134226591 No 12 040134226591 No 25 040134226602 No 25 040134226601 No 25 040134226602 No 26 | 2425 | | 1855 | 940 | 0 | 4 | 17 | 0 | 364 | 131 |
| 040134226542 No 11 040134226553 Yes 9 040134226551 No 18 040134226552 No 14 040134226552 No 14 040134226561 No 23 040134226562 No 14 040134226563 No 16 040134226573 No 16 040134226573 No 15 040134226581 No 16 040134226591 No 16 040134226591 No 16 040134226591 No 22 040134226591 No 22 040134226591 No 22 040134226591 No 22 040134226601 No 25 040134226602 No 26 040134226601 No 26 040134226602 No 26 | 3146 | | 2379 | 765 | 229 | 0 | 111 | 0 | 222 | 205 |
| 040134226543 Yes 9 040134226551 No 18 040134226552 No 14 040134226552 No 14 040134226561 No 23 040134226562 No 14 040134226563 No 14 040134226563 No 16 040134226571 No 15 040134226573 No 15 040134226573 No 16 040134226581 No 16 040134226591 No 16 040134226591 No 12 040134226591 No 25 040134226591 No 25 040134226601 No 25 040134226601 No 26 040134226602 No 26 040134226601 No 26 040134226602 No 26 | 1122 | | 1096 | 113 | 0 | 0 | 0 | 0 | 0 | 26 |
| 040134226552 No 14 040134226561 No 23 040134226562 No 12 040134226563 No 12 040134226571 No 15 040134226572 No 15 040134226573 No 15 040134226573 No 16 040134226581 No 16 040134226582 No 22 040134226591 No 16 040134226591 No 16 040134226591 No 22 040134226591 No 25 040134226601 No 25 040134226602 No 26 040134226602 No 26 040134226602 No 26 | 977 | | 681 | 359 | 19 | 0 | 0 | 0 | 277 | 0 |
| 040134226561 No 23 040134226562 No 12 040134226563 No 12 040134226571 No 15 040134226572 No 15 040134226573 No 15 040134226573 No 16 040134226573 No 16 040134226581 No 16 040134226591 No 16 040134226591 No 16 040134226591 No 25 040134226601 No 26 040134226601 No 26 040134226601 No 26 040134226601 No 26 040134226602 No 26 040135228011 No 16 | 1878 | 1 | 1538 | 349 | 39 | 0 | 0 | 0 | 73 | 228 |
| 040134226562 No 12 040134226563 No 16 040134226571 No 15 040134226572 No 15 040134226573 No 15 040134226573 No 16 040134226581 No 16 040134226591 No 16 040134226591 No 16 040134226591 No 25 040134226601 No 25 040134226601 No 26 040134226602 No 26 040134226602 No 26 040134226602 No 26 | 1424 | 2 | 1290 | 180 | 3 | 56 | 0 | 0 | 0 | 75 |
| 040134226563 No 16 040134226571 No 15 040134226572 No 8 040134226573 No 17 040134226573 No 17 040134226573 No 17 040134226581 No 16 040134226591 No 16 040134226591 No 12 040134226601 No 25 040134226602 No 26 040134226603 No 26 040134226604 No 26 040134226602 No 26 040134226603 No 26 | 2389 | 1 | 2071 | 223 | 0 | 0 | 90 | 0 | 12 | 216 |
| 040134226571 No 15 040134226572 No 8 040134226573 No 12 040134226573 No 12 040134226581 No 16 040134226582 No 22 040134226591 No 15 040134226601 No 25 040134226602 No 25 04013422601 No 25 04013422601 No 26 04013422601 No 26 04013422601 No 26 04013422601 No 26 | 1288 | 2 | 1080 | 193 | 0 | 0 | 56 | 0 | 0 | 152 |
| 040134226572 No 8 040134226573 No 12 040134226581 No 16 040134226582 No 22 040134226591 No 16 040134226591 No 15 040134226601 No 25 040134226602 No 26 040134226603 No 26 04013422602 No 26 04013422601 No 26 | 1679 | 3 | 1405 | 159 | 107 | 0 | 0 | 0 | 61 | 106 |
| 040134226573 No 12 040134226581 No 16 040134226582 No 21 040134226591 No 15 040134226001 No 25 040134226602 No 25 04013422601 No 25 04013422601 No 25 04013422601 No 26 04013422601 No 26 | 1570 | 1 | 1327 | 118 | 0 | 0 | 6 | 0 | 13 | 224 |
| 040134226581 No 16 040134226582 No 21 040134226591 No 15 04013422601 No 25 04013422602 No 25 04013422601 No 25 04013422601 No 26 04013422602 No 20 040135228011 No 26 | 807 | 2 | 724 | 104 | 0 | 35 | 0 | 0 | 0 | 48 |
| 040134226582 No 21 040134226591 No 15 040134226601 No 25 040134226602 No 26 04013422601 No 26 040134226602 No 26 040135228011 No 26 | 1230 | 3 | 903 | 425 | 52 | 54 | 13 | 0 | 0 | 208 |
| 040134226591 No 15 040134226601 No 25 040134226602 No 26 040135228011 No 26 | 1692 | | 876 | 113 | 197 | 0 | 298 | 28 | 7 | 286 |
| 040134226601 No 25 040134226602 No 20 040135228011 No | 2107 | | 1829 | 350 | 72 | 0 | 0 | 0 | 86 | 120 |
| 040134226602 No 20 040135228011 No | 1995 | | 1466 | 556 | 0 | 12 | 13 | 0 | 376 | 128 |
| 040135228011 No | 2945 | | 2131 | 585 | 223 | 18 | 83 | 0 | 80 | 410 |
| | 2056 | | 1561 | 285 | 277 | 25 | 35 | 0 | 13 | 145 |
| | 0 | | 0 | 0 | 0 | 0 | 0 | 0 | 0 | 0 |
| | 716 | | 570 | 67 | 19 | 15 | 73 | 0 | 31 | 8 |
| | 1497 2514 | | 1183 1610 | 423 634 | 31 246 | 47 | 0 167 | 0 | 83 142 | 153 278 |

| GEO ID | Minority Above Average %? | Total Population | White | Hispanic or Latino | Black | American Indian | Asian | Native Hawaiian | Other | TwoRaces |
|----------------------------------------------|---------------------------------|---------------------|--------------|-----------------------|------------------|--------------------|-------------------|--------------------|-----------|------------------|
| 040135229013 | No | 1122 | 643 | 217 | 0 | 65 | 252 | 0 | 49 | 113 |
| 040135229031 | Yes | 1799 | 911 | 1043 | 192 | 0 | 13 | 0 | 173 | 510 |
| 040135229032 | Yes | 1270 | 163 | 1160 | 0 | 52 | 0 | 0 | 325 | 730 |
| 040135229033 | Yes | 2107 | 1099 | 1497 | 256 | 138 | 0 | 0 | 286 | 328 |
| 040135229041 | Yes | 1122 | 660 | 849 | 45 | 29 | 40 | 0 | 169 | 179 |
| 040135229042 | Yes | 2206 | 984 | 697 | 320 | 0 | 312 | 0 | 286 | 304 |
| 040135229043 | Yes | 1727 | 1031 | 1460 | 22 | 0 | 0 | 0 | 273 | 401 |
| 040135230021 | Yes | 1570 | 1163 | 888 | 51 | 18 | 0 | 0 | 189 | 149 |
| 040135230022 | Yes | 1978 | 808 | 1065 | 307 | 0 | 144 | 0 | 431 | 288 |
| 040135230023 | Yes | 1018 | 706 | 428 | 0 | 11 | 84 | 0 | 70 | 147 |
| 040135230024 | Yes | 1177 | 632 | 690 | 0 | 0 | 37 | 0 | 329 | 179 |
| 040135230051 | No | 2341 | 1589 | 558 | 106 | 83 | 79 | 0 | 105 | 379 |
| 040135230052 | No | 1126 | 945 | 92 | 5 | 0 | 39 | 0 | 18 | 119 |
| 040135230053 | No | 1672 | 1397 | 421 | 17 | 20 | 49 | 0 | 95 | 94 |
| 040135230061 | Yes | 1080 | 803 | 430 | 60 | 99 | 0 | 0 | 20 | 98 |
| 040135230062 | Yes | 1490 | 762 | 288 | 0 | 2 | 309 | 0 | 56 | 361 |
| 040135230063 | Yes | 1551 | 686 | 757 | 0 | 122 | 212 | 0 | 184 | 347 |
| 040135230064 | Yes | 1782 | 782 | 464 | 195 | 0 | 290 | 0 | 13 | 502 |
| 040135230071 | No | 888 | 680 | 247 | 33 | 0 | 8 | 0 | 47 | 120 |
| 040135230072 | No | 1947 | 1129 | 405 | 44 | 0 | 352 | 0 | 111 | 311 |
| 040135230081 040135230082 | No | 1431 1941 | 1029 1669 | 284 | 320 | 3 | 13 | 0 | 0 36 | 66 80 |
| 040135230082 | No | 1941 2160 | 1669 1033 | 644 990 | 48 431 | 0 47 | 108 135 | 0 | 36 143 | 80 371 |
| 040135231021 | Yes No | 461 | 291 | 18 | 431 74 | 11 | 41 | 0 | 0 | 44 |
| 040135231022 | No | 1701 | 1254 | 406 | 135 | 11 | 133 | 0 | 86 | 82 |
| 040135231023 040135231024 | Yes | 1701 1651 | 921 | 1000 | 378 | 11 | 155 | 0 | 38 | 286 |
| 040135231024 | No | 1803 | 947 | 87 | 590 | 12 | 82 | 0 | 33 | 139 |
| 040135231031 | No | 1026 | 520 | 141 | 35 | 36 | 177 | 0 | 127 | 135 |
| 040135231032 | Yes | 2448 | 850 | 645 | 84 | 561 | 313 | 17 | 376 | 247 |
| 040135231034 | Yes | 1305 | 866 | 482 | 44 | 3 | 0 | 0 | 22 | 370 |
| 040135231041 | Yes | 2737 | 1317 | 473 | 459 | 53 | 180 | 153 | 207 | 368 |
| 040135231042 | Yes | 1382 | 787 | 847 | 5 | 50 | 0 | 0 | 439 | 101 |
| 040135231043 | Yes | 671 | 411 | 403 | 120 | 0 | 18 | 0 | 113 | 9 |
| 040135231044 | Yes | 2342 | 947 | 1004 | 0 | 162 | 562 | 0 | 187 | 484 |
| 040136100011 | No | 2298 | 1961 | 60 | 57 | 0 | 6 | 0 | 0 | 274 |
| 040136100021 | No | 222 | 198 | 0 | 0 | 0 | 24 | 0 | 0 | 0 |
| 040136100022 | No | 2391 | 1892 | 463 | 175 | 143 | 60 | 9 | 83 | 29 |
| 040136100023 | No | 2204 | 1942 | 444 | 0 | 50 | 77 | 0 | 0 | 135 |
| 040136100024 | No | 1799 | 1498 | 101 | 0 | 0 | 102 | 0 | 71 | 128 |
| 040136101001 | No | 849 | 624 | 176 | 0 | 0 | 69 | 0 | 86 | 70 |
| 040136102011 | No | 1834 | 1773 | 27 | 18 | 0 | 8 | 0 | 20 | 15 |
| 040136102012 | No | 2545 | 2328 | 222 | 0 | 0 | 0 | 0 | 95 | 122 |
| 040136102021 | No | 353 | 183 | 23 | 55 | 0 | 0 | 0 | 0 | 115 |
| 040136102022 | No | 1611 | 1484 | 179 | 0 | 0 | 82 | 0 | 45 | 0 |
| 040136102023 | No | 1371 | 1294 | 31 | 33 | 0 | 0 | 0 | 0 | 44 |
| 040136103011 | No | 1370 | 1119 | 24 | 0 | 0 | 203 | 0 | 0 | 48 |
| 040136103012 | No | 1866 | 1737 | 509 | 25 | 0 | 37 | 0 | 13 | 54 |
| 040136103021 | No | 2863 | 2654 | 115 | 97 | 0 | 0 | 0 | 26 | 86 |
| 040136103022 | No | 3078 | 2765 | 529 | 0 | 0 | 32 | 0 | 15 | 266 |
| 040136104001 | No | 1776 | 1336 | 327 | 0 | 45 | 7 | 0 | 241 | 147 |
| 040136104002 | No | 900 | 843 | 144 | 17 | 14 | 0 | 0 | 16 | 10 |
| 040136104003 | No | 1314 | 1091 | 75 | 85 | 0 | 35 | 0 | 0 | 103 |
| 040136104004 | No | 1827 | 1530 | 48 | 0 | 31 | 42 | 0 | 24 | 200 |
| 040136105001 | No | 1748 | 1748 | 262 | 0 | 0 | 0 | 0 | 0 | 127 |
| 040136105002 | No | 2288 | 1782 | 300 | 0 | 0 | 349 | 0 | 20 | 137 |
| 040136105003 | No | 2767 | 2529 | 191 | 0 | 0 | 37 | 0 | 49 0 | 152 |
| 040136105004 | No | 1005 | 956 | 50 | 0 | 0 | 27 | 0 | - | 22 |
| 040136106001 | No | 2491 | 111 | 0 507 | | | 0 | 0 | 0 | 0 502 |
| 040126106002 | No | 2481 | 1714 | 597 | 174 | 0 | 0 | 0 | 0 | 593 |
| 040136106002 | | 24.22 | 1000 | 100 | 0 | 22 | 104 | <u></u> | 100 | 474 |
| 040136106002 040136106003 040136106004 | No No | 2122 1494 | 1600 1345 | 193 494 | 0 | 32 0 | 184 34 | 0 | 135 16 | 171 99 |

| GEO ID | Minority Above Average %? | Total Population | White | Hispanic or Latino | Black | American Indian | Asian | Native Hawaiian | Other | TwoRaces |
|--------------|---------------------------------|---------------------|-------|-----------------------|-------|--------------------|-------|--------------------|-------|----------|
| 040136107002 | No | 495 | 267 | 74 | 102 | 0 | 0 | 0 | 38 | 88 |
| 040136107003 | No | 2722 | 2455 | 112 | 73 | 0 | 0 | 0 | 32 | 162 |
| 040136107004 | No | 1826 | 1707 | 297 | 35 | 0 | 0 | 0 | 51 | 33 |
| 040136108001 | No | 2825 | 2300 | 301 | 166 | 0 | 72 | 0 | 75 | 212 |
| 040136108002 | No | 0 | 0 | 0 | 0 | 0 | 0 | 0 | 0 | 0 |
| 040136108003 | No | 3887 | 3053 | 214 | 186 | 5 | 543 | 0 | 14 | 86 |
| 040136109011 | No | 2331 | 1874 | 307 | 0 | 76 | 122 | 0 | 19 | 240 |
| 040136109012 | Yes | 2609 | 1085 | 250 | 204 | 0 | 41 | 0 | 24 | 1255 |
| 040136109013 | No | 1455 | 1108 | 450 | 0 | 0 | 33 | 0 | 84 | 230 |
| 040136109021 | No | 1384 | 1148 | 33 | 0 | 58 | 157 | 0 | 0 | 21 |
| 040136109022 | No | 3029 | 2093 | 663 | 0 | 0 | 568 | 0 | 74 | 294 |
| 040136109031 | No | 3360 | 2223 | 201 | 107 | 18 | 832 | 0 | 17 | 163 |
| 040136110001 | No | 3292 | 2573 | 379 | 66 | 30 | 278 | 0 | 88 | 257 |
| 040136111001 | No | 2688 | 2270 | 412 | 17 | 0 | 0 | 0 | 8 | 393 |
| 040136111002 | No | 1469 | 1221 | 28 | 96 | 0 | 126 | 0 | 9 | 17 |
| 040136112001 | No | 2679 | 1779 | 375 | 160 | 0 | 417 | 0 | 71 | 252 |
| 040136112002 | No | 984 | 869 | 94 | 0 | 9 | 14 | 0 | 77 | 15 |
| 040136112003 | No | 1911 | 1408 | 329 | 19 | 13 | 229 | 0 | 141 | 101 |
| 040136112004 | No | 1410 | 1313 | 33 | 0 | 0 | 64 | 0 | 33 | 0 |
| 040136113001 | No | 0 | 0 | 0 | 0 | 0 | 0 | 0 | 0 | 0 |
| 040136113002 | No | 0 | 0 | 0 | 0 | 0 | 0 | 0 | 0 | 0 |
| 040136113003 | No | 2440 | 1899 | 352 | 74 | 0 | 0 | 4 | 83 | 380 |
| 040136113004 | No | 1591 | 1390 | 78 | 56 | 12 | 43 | 15 | 0 | 75 |
| 040136113005 | No | 2414 | 1751 | 262 | 45 | 0 | 370 | 0 | 73 | 175 |
| 040136113006 | No | 1008 | 951 | 211 | 0 | 0 | 40 | 0 | 0 | 17 |
| 040136114001 | No | 2125 | 1999 | 19 | 22 | 0 | 41 | 0 | 0 | 63 |
| 040136114002 | No | 1304 | 1143 | 71 | 23 | 0 | 11 | 21 | 0 | 106 |
| 040136114003 | No | 2515 | 2262 | 23 | 61 | 0 | 169 | 0 | 23 | 0 |
| 040136115001 | No | 1460 | 1083 | 195 | 0 | 63 | 205 | 26 | 17 | 66 |
| 040136115002 | No | 1248 | 829 | 73 | 0 | 0 | 349 | 0 | 0 | 70 |
| 040136115003 | No | 2351 | 1883 | 178 | 0 | 81 | 239 | 24 | 0 | 124 |
| 040136115004 | No | 2481 | 1956 | 574 | 43 | 12 | 114 | 0 | 216 | 140 |
| 040136116001 | No | 1061 | 873 | 140 | 0 | 14 | 59 | 0 | 68 | 47 |
| 040136116002 | No | 1847 | 1181 | 507 | 0 | 30 | 183 | 0 | 146 | 307 |
| 040136117001 | No | 1134 | 834 | 85 | 21 | 0 | 162 | 0 | 32 | 85 |
| 040136117002 | No | 1529 | 1452 | 59 | 0 | 0 | 56 | 0 | 0 | 21 |
| 040136117003 | No | 2292 | 1792 | 39 | 84 | 28 | 76 | 0 | 0 | 312 |
| 040136117004 | No | 1117 | 1093 | 19 | 0 | 9 | 0 | 0 | 0 | 15 |
| 040136118001 | No | 3227 | 2617 | 336 | 35 | 0 | 46 | 0 | 293 | 236 |
| 040136118002 | No | 1339 | 942 | 317 | 0 | 0 | 80 | 0 | 317 | 0 |
| 040136118003 | No | 1097 | 970 | 113 | 0 | 14 | 0 | 0 | 91 | 22 |
| 040136118004 | No | 1383 | 1044 | 158 | 88 | 0 | 0 | 0 | 118 | 133 |
| 040136119001 | No | 1688 | 1027 | 316 | 24 | 21 | 330 | 0 | 79 | 207 |
| 040136119002 | No | 1623 | 1212 | 245 | 238 | 0 | 17 | 0 | 0 | 156 |
| 040136120001 | No | 2061 | 1664 | 173 | 40 | 0 | 90 | 0 | 13 | 254 |
| 040136120002 | No | 910 | 776 | 52 | 31 | 0 | 0 | 0 | 46 | 57 |
| 040136120003 | No | 1042 | 644 | 92 | 73 | 0 | 213 | 0 | 35 | 77 |
| 040136122001 | No | 3224 | 2460 | 278 | 172 | 0 | 452 | 0 | 0 | 140 |
| 040136122002 | No | 3462 | 2783 | 620 | 64 | 0 | 216 | 0 | 139 | 260 |
| 040136123011 | No | 1080 | 567 | 160 | 0 | 0 | 353 | 0 | 156 | 4 |
| 040136123012 | No | 2698 | 1647 | 411 | 175 | 0 | 577 | 0 | 25 | 274 |
| 040136123021 | Yes | 2195 | 1095 | 473 | 0 | 1 | 871 | 0 | 83 | 145 |
| 040136123022 | No | 1293 | 1131 | 50 | 0 | 0 | 24 | 0 | 0 | 138 |
| 040136123023 | No | 1336 | 1070 | 75 | 168 | 0 | 77 | 0 | 1 | 20 |
| 040136124011 | No | 1534 | 1422 | 282 | 6 | 0 | 0 | 0 | 22 | 84 |
| 040136124012 | No | 2720 | 2438 | 263 | 0 | 0 | 50 | 0 | 114 | 118 |
| 040136124021 | No | 3299 | 2633 | 450 | 37 | 0 | 463 | 0 | 23 | 143 |
| 040136124022 | No | 1336 | 743 | 164 | 0 | 0 | 0 | 0 | 0 | 593 |
| 040136125001 | No | 1502 | 1404 | 40 | 0 | 0 | 60 | 0 | 12 | 26 |
| 040136125002 | No | 1689 | 1507 | 83 | 42 | 0 | 35 | 0 | 0 | 105 |
| 040136125003 | No | 910 | 887 | 66 | 15 | 0 | 8 | 0 | 0 | 0 |
| 040136126001 | No | 1120 | 879 | 174 | 0 | 10 | 28 | 0 | 10 | 193 |

| | Minority Above Average | Total | | Hispanic or | | American | | Native | | |
|------------------------------|---------------------------|--------------|--------------|-------------|---------|----------|----------|----------|----------|-----------|
| GEO ID | Above Average %? | Population | White | Latino | Black | Indian | Asian | Hawaiian | Other | TwoRaces |
| 040136126002 | No | 1053 | 873 | 129 | 10 | 0 | 24 | 11 | 0 | 135 |
| 040136127001 | No | 1072 | 928 | 91 | 34 | 0 | 33 | 0 | 0 | 77 |
| 040136127002 | No | 1091 | 917 | 49 | 0 | 0 | 66 | 0 | 5 | 103 |
| 040136128001 | No | 2373 | 2030 | 97 | 37 | 19 | 52 | 7 | 73 | 155 |
| 040136129001 | No | 1054 | 943 | 66 | 7 | 3 | 23 | 0 | 10 | 68 |
| 040136129002 | No | 1600 | 1400 | 269 | 7 | 0 | 0 | 0 | 68 | 125 |
| 040136130001 | No | 2455 | 2305 | 101 | 4 | 1 | 79 | 0 | 24 | 42 |
| 040136130002 | No | 1323 | 1200 | 52 | 0 | 0 | 75 | 0 | 8 | 40 |
| 040136130003 | No | 1949 | 1687 | 31 | 20 | 0 | 189 | 0 | 1 | 52 |
| 040136131001 | No | 750 | 649 | 0 | 0 | 0 | 0 | 0 | 101 | 0 |
| 040136131002 | No | 1033 | 887 | 50 | 0 | 8 | 92 | 0 | 35 | 11 |
| 040136131003 | No | 1039 | 922 | 69 | 0 | 0 | 109 | 0 | 0 | 8 |
| 040136132001 | No | 1187 | 994 | 24 | 0 | 0 | 127 | 0 | 0 | 66 |
| 040136132002 | No | 1164 | 1117 | 43 | 0 | 0 | 0 | 0 | 47 | 0 |
| 040136132003 | No | 1695 | 1687 | 53 | 0 | 0 | 0 | 0 | 0 | 8 |
| 040136133001 | No | 1867 | 1585 | 43 | 131 | 0 | 151 | 0 | 0 | 0 |
| 040136133002 | No | 1792 | 1771 | 676 | 0 | 0 | 0 | 0 | 0 | 21 |
| 040136133003 | No | 1341 | 1112 | 15 | 0 | 0 | 29 | 0 | 0 | 200 55 |
| 040136133004 040136133005 | No | 1076 1092 | 1003 997 | 128 0 | 10 0 | 0 | 8 21 | 0 | 0 | 74 |
| 040136133005 | No No | 1092 | 1600 | 47 | 134 | 0 | 11 | 0 | 0 | 127 |
| 040136134001 | No | 2312 | 1932 | 210 | 0 | 53 | 149 | 0 | 51 | 127 |
| 040136135001 | No | 1614 | 1352 | 18 | 58 | 39 | 0 | 0 | 24 | 239 |
| 040136135002 | No | 1014 | 751 | 0 | 64 | 0 | 29 | 127 | 0 | 63 |
| 040136135003 | No | 1699 | 1493 | 155 | 0 | 17 | 20 | 0 | 0 | 169 |
| 040136136011 | No | 1301 | 941 | 342 | 0 | 0 | 180 | 0 | 159 | 21 |
| 040136136012 | No | 1130 | 912 | 125 | 62 | 0 | 15 | 0 | 20 | 121 |
| 040136136013 | No | 1022 | 843 | 43 | 37 | 4 | 64 | 0 | 10 | 64 |
| 040136136021 | No | 3230 | 1940 | 466 | 0 | 0 | 867 | 0 | 43 | 380 |
| 040136136022 | No | 2408 | 1787 | 218 | 0 | 0 | 344 | 0 | 0 | 277 |
| 040136137001 | No | 1550 | 1436 | 145 | 21 | 0 | 43 | 0 | 0 | 50 |
| 040136137002 | No | 1661 | 1422 | 329 | 7 | 0 | 22 | 0 | 92 | 118 |
| 040136137003 | No | 2522 | 1878 | 415 | 0 | 0 | 312 | 12 | 17 | 303 |
| 040136138001 | No | 1337 | 1117 | 87 | 0 | 0 | 76 | 0 | 55 | 89 |
| 040136138002 | No | 2906 | 2543 | 294 | 48 | 14 | 51 | 0 | 12 | 238 |
| 040136139001 | No | 2548 | 1885 | 400 | 46 | 0 | 183 | 0 | 129 | 305 |
| 040136139002 | No | 1628 | 1208 | 27 | 141 | 0 | 114 | 0 | 0 | 165 |
| 040136139003 | No | 2051 | 1161 | 409 | 8 | 0 | 345 | 0 | 45 | 492 |
| 040136140001 | No | 896 | 805 | 113 | 22 | 0 | 0 | 0 | 5 | 64 |
| 040136140002 | No | 1785 | 1531 | 158 | 55 | 27 | 77 | 0 | 20 | |
| 040136140003 | No | 1395 | 1178 | 174 | 26 | 0 | 54 | 0 | 12 | 125 |
| 040136141001 | No | 1969 | 1045 | 351 | 60 | 0 | 412 | 0 | 22 | 430 |
| 040136141002 | No | 1460 | 1111 | 108 | 32 | 2 | 233 | 0 | 31 | 51 |
| 040136141003 | No | 1488 | 1140 | 194 | 51 | 38 | 0 | 0 | 160 | 99 |
| 040136141004 | No | 1657 | 1129 | 278 | 0 | 0 | 163 | 0 | 16 | |
| 040136142001 | No | 1479 | 1098 | 104 | 254 | 0 | 42 | 0 | 0 | |
| 040136142002 040136142003 | No | 1763 1276 | 1544 1143 | 109 188 | 0 23 | 38 36 | 112 2 | 0 | <u> </u> | 58 72 |
| 040136142003 | No No | 1278 | 853 | 100 | 11 | 0 | 65 | 0 | 0 | |
| 040136143002 | No | 1048 | 1121 | 52 | 0 | 11 | 92 | 0 | 10 | 9 |
| 040136143003 | No | 663 | 623 | 0 | 0 | 40 | 0 | 0 | 0 | |
| 040136143003 | No | 1930 | 1688 | 419 | 25 | 40 | 41 | 0 | 0 | |
| 040136144002 | No | 1086 | 705 | 217 | 74 | 0 | | 0 | 43 | 264 |
| 040136144003 | No | 992 | 694 | 259 | 38 | 0 | 0 | 0 | 19 | 204 |
| 040136145001 | No | 886 | 718 | 331 | 28 | 13 | 12 | 0 | 49 | 66 |
| 040136145002 | No | 1343 | 1096 | 77 | 48 | 0 | 10 | 0 | 36 | |
| 040136145003 | Yes | 338 | 323 | 309 | 0 | 0 | 0 | 0 | 0 | |
| 040136145004 | Yes | 1856 | 1237 | 754 | 0 | 63 | 38 | 0 | 40 | 478 |
| 040136146011 | No | 1336 | 1102 | 374 | 173 | 0 | 0 | 0 | 0 | |
| 040136146012 | No | 1330 | 1176 | 138 | 0 | 0 | 42 | 0 | 68 | |
| 040136146013 | No | 662 | 437 | 129 | 21 | 19 | 17 | 0 | 96 | 72 |
| 040136146021 | No | 935 | 565 | 191 | 0 | 138 | 43 | 0 | 28 | 161 |

| | Minority Above Average | Total | | Hispanic or | | American | | Native | | |
|------------------------------|---------------------------|---------------------|--------------------|------------------|----------|----------|----------|----------|-------|------------------|
| GEO ID | %? | Population | White | Latino | Black | Indian | Asian | Hawaiian | Other | TwoRaces |
| 040136146022 | No | 2215 | 1949 | 531 | 0 | 43 | 16 | 0 | 0 | 207 |
| 040136146023 | No | 576 | 390 | 52 | 71 | 0 | 29 | 0 | 11 | 75 |
| 040136147001 | No | 1447 | 1146 | 253 | 33 | 0 | 0 | 0 | 22 | 246 |
| 040136147002 | Yes | 2080 | 1217 | 733 | 213 | 11 | 6 | 0 | 277 | 356 |
| 040136148001 | No | 1849 | 1390 | 343 | 0 | 102 | 147 | 0 | 58 | 152 |
| 040136148002 | No | 1388 | 1086 | 294 | 1 | 0 | 0 | 0 | 69 | 232 |
| 040136148003 | No | 1158 | 952 | 178 | 0 | 7 | 30 | 0 | 31 | 138 |
| 040136149001 | No | 1144 | 932 | 23 | 14 | 16 | 77 | 0 | 15 | 90 |
| 040136149002 | No | 1721 | 1129 | 269 | 19 | 72 | 186 | 0 | 38 | 277 |
| 040136149003 | No | 898 | 599 | 158 | 131 | 8 | 76 | 0 | 84 | 0 |
| 040136150011 | No | 2200 | 1701 | 0 | 86 | 1 | 208 | 0 | 0 | 204 |
| 040136150012 | No | 1910 | 1237 | 0 | 0 | 0 | 526 | 0 | 0 | 147 |
| 040136150013 | No | 2433 | 1754 | 92 | 0 | 0 | 355 | 0 | 134 | 190 |
| 040136150021 | No | 530 | 530 | 17 | 0 | 0 | 0 | 0 | 0 | 0 |
| 040136150022 | No | 2462 | 2197 | 331 | 0 | 0 | 192 | 0 | 6 | 67 |
| 040136150023 | No | 1878 | 1426 | 303 | 186 | 12 | 104 | 0 | 0 | 150 |
| 040136151001 | No | 1355 | 731 | 106 | 84 | 0 | 173 | 0 | 39 | 328 |
| 040136151002 | No | 3231 | 2578 | 182 | 0 | 0 | 488 | 0 | 0 | 165 |
| 040136152011 | No | 565 | 474 | 0 | 91 | 0 | 0 | 0 | 0 | 0 |
| 040136152012 | No | 5695 | 3783 | 436 | 688 | 0 | 730 | 0 | 135 | 359 |
| 040136152021 | No | 567 | 429 | 56 | 0 | 0 | 69 | 0 | 0 | 69 |
| 040136152022 | No | 85 | 85 | 0 | 0 | 0 | 0 | 0 | 0 | 0 |
| 040136152023 | No | 2502 | 2163 | 149 | 0 | 0 | 154 | 0 | 44 | 141 |
| 040136153001 | No | 2253 | 2036 | 426 | 0 | 22 | 0 | 17 | 141 | 37 |
| 040136154001 | No | 898 | 854 | 9 | 0 | 0 | 0 | 0 | 0 | 44 |
| 040136154002 | No | 2041 | 1998 | 50 | 0 | 0 | 0 | 0 | 0 | 43 |
| 040136155001 | No | 1254 | 1209 | 30 | 0 | 0 | 29 | 0 | 0 | 16 |
| 040136155002 | No | 1494 | 1422 | 17 | 35 | 0 | 20 | 0 | 0 | 10 |
| 040136156001 | No | 847 | 779 | 45 | 46 | 0 | 0 | 0 | 0 | 22 |
| 040136156002 | No | 1603 | 1411 | 170 | 0 | 1 | 87 | 0 | 76 | 22 |
| 040136156003 | No | 1005 | 1001 | 0 | 0 | 0 | 0 | 25 | 0 | 0 |
| 040136157001 | No | 917 | 820 | 48 | 18 | 9 | 26 | 0 | 10 | 34 |
| 040136157002 | No | 1655 | 1379 | 40 | 41 | 0 | 19 | 0 | 0 | 216 |
| 040136158001 | No | 973 | 728 | 275 | 41 | 0 | 19 | 0 | 73 | 113 |
| 040136158002 | No | 2664 | 2329 | 273 | 143 | 8 | 133 | 0 | 6 | 45 |
| 040136158002 | No | 1316 | 945 | 97 | 145 | 17 | 150 | 0 | 79 | 114 |
| 040136159001 | No | 1792 | 1460 | 195 | 239 | 6 | 9 | 0 | 41 | 37 |
| 040136159002 | No | 1792 | 815 | 195 | 239 | 0 | 149 | 0 | 54 | 252 |
| | | 1287 | 933 | 170 | 75 | 0 | 88 | 0 | 54 | 86 |
| 040136159003 | No | | | | | - | | - | | |
| 040136160001 | No | 1357 | 1037 | 203 | 0 | 0 | 108 | 0 | 42 | 170 |
| 040136160002 | No Yes | 1000 1887 | 785 | 178 | 11 44 | 15 14 | 54 63 | 36 0 | 115 | 38 |
| 040136161001 040136161002 | | 828 | 1189 703 | 549 89 | 44 10 | 0 | 29 | 0 | 0 | 462 86 |
| | No | | 918 | | | 0 | | 0 | | 70 |
| 040136161003 | No | 1118 | | 124 | 11 | | 108 | | 11 | |
| 040136162001 | No | 2118 | 1749 | 407 | 6 | 99 | 69 | 0 | 36 | 159 |
| 040136162002 | No | 1435 | 1258 | 144 | 29 | 15 | 0 | 0 | 33 | 100 |
| 040136163001 | No | 1847 | 1596 | 234 | 51 | 6 | 25 | 0 | 93 | 76 |
| 040136164001 | No | 1548 | 1266 | 167 | 21 | 14 | 81 | 0 | 21 | 145 |
| 040136164002 | No | 918 | 681 | 255 | 0 | 14 | 0 | 0 | 18 | 205 |
| 040136164003 | Yes | 2522 | 220 | 46 | 0 | 113 | 1994 | 0 | 0 | 195 |
| 040136164004 | No | 982 | 883 | 158 | 30 | 0 | 0 | 0 | 5 | 64 |
| 040136164005 | No | 513 | 290 | 0 | 0 | 0 | 223 | 0 | 0 | 0 |
| 040136165001 | No | 889 | 774 | 123 | 11 | 1 | 0 | 0 | 12 | 91 |
| 040136165002 | No | 1052 | 806 | 318 | 52 | 31 | 59 | 0 | 84 | 20 |
| 040136165003 | No | 1607 | 1381 | 498 | 33 | 0 | 1 | 0 | 78 | 114 |
| 040136166001 | No | 2197 | 1863 | 923 | 42 | 0 | 0 | 0 | 18 | 274 |
| 040136166002 | No | 1963 | 1369 | 529 | 0 | 51 | 53 | 0 | 259 | 231 |
| 040136166003 | No | 1020 | 946 | 199 | 0 | 2 | 24 | 0 | 0 | 48 |
| 040136166004 | No | 948 | 654 | 256 | 39 | 2 | 0 | 0 | 89 | 164 |
| 040136167001 | No | 2394 | 1808 | 526 | 57 | 7 | 19 | 0 | 165 | 338 |
| 040136167002 | No | 1117 | 937 | 46 | 0 | 53 | 26 | 0 | 0 | 101 |
| 040136167003 | No | 1426 | 1080 | 302 | 93 | 0 | 0 | 0 | 0 | 253 |

| | Minority Above Average | Total | | Hispanic or | | American | | Native | | |
|------------------------------|---------------------------|-------------|-------------|-------------|---------|----------|-----------|----------|----------------|-----------|
| GEO ID | %? | Population | White | Latino | Black | Indian | Asian | Hawaiian | Other | TwoRaces |
| 040136168001 | No | 1674 | 1316 | 568 | 0 | 0 | 49 | 0 | 0 | 309 |
| 040136168002 | No | 1054 | 932 | 21 | 0 | 0 | 34 | 0 | 21 | 67 |
| 040136168003 | Yes | 1985 | 956 | 968 | 107 | 0 | 0 | 0 | 63 0 | 859 |
| 040136168004 040136169001 | No | 1161 811 | 809 765 | 183 18 | 8 | 12 0 | 207 28 | 0 | 14 | 125 |
| 040136169001 | No No | 1704 | 1453 | 18 | 18 | 0 | 28 87 | 0 | 33 | 113 |
| 040136169002 | No | 1/04 | 1453 | 243 | 58 | 0 | 118 | 0 | 231 | 45 |
| 040136170011 | No | 0 | 0 | 0 | 0 | 0 | 0 | 0 | 0 | 0 |
| 040136170021 | Yes | 943 | 479 | 419 | 0 | 0 | 24 | 0 | 5 | 435 |
| 040136170022 | No | 1824 | 1437 | 694 | 0 | 0 | 0 | 0 | 334 | 53 |
| 040136170023 | No | 1191 | 815 | 265 | 0 | 69 | 204 | 0 | 88 | 15 |
| 040136170024 | No | 896 | 734 | 228 | 0 | 31 | 0 | 0 | 79 | 52 |
| 040136170025 | No | 1093 | 1007 | 0 | 0 | 0 | 23 | 0 | 0 | 63 |
| 040136171001 | No | 1300 | 1131 | 183 | 33 | 0 | 39 | 0 | 31 | 66 |
| 040136171002 | No | 950 | 782 | 47 | 17 | 6 | 51 | 0 | 12 | 82 |
| 040136172001 | No | 1638 | 1276 | 120 | 43 | 0 | 67 | 0 | 0 | 252 |
| 040136172002 | No | 904 | 603 | 58 | 8 | 0 | 169 | 67 | 32 | 25 |
| 040136173001 | No | 1720 | 1246 | 110 | 0 | 0 | 318 | 0 | 62 | 94 |
| 040136173002 | No | 714 | 606 | 79 | 0 | 0 | 51 | 0 | 1 | 56 |
| 040136173003 | No | 530 | 466 | 39 | 7 | 0 | 0 | 0 | 0 | 57 |
| 040136174001 | No | 1226 | 1197 | 17 | 0 | 0 | 0 | 0 | 0 | 29 |
| 040136174002 | No | 800 | 750 | 86 | 9 | 0 | 0 | 0 | 22 | 19 |
| 040136174003 | No | 2793 | 2126 | 628 | 344 | 68 | 0 | 0 | 113 | 142 |
| 040136174004 | No | 940 | 896 1323 | 38 69 | 0 19 | 0 | 32 | 0 | 0 | 12 73 |
| 040136174005 040136175001 | No No | 1439 319 | 290 | 0 | 19 | 8 | 18 0 | 0 | 0 | 21 |
| 040136175001 | No | 1464 | 1332 | 59 | 0 | 0 0 | 14 | 51 | 46 | 21 |
| 040136175002 | No | 703 | 683 | 0 | 20 | 0 | 0 | 0 | 40 | 0 |
| 040136175004 | No | 1230 | 815 | 290 | 119 | 0 | 55 | 0 | 9 | 232 |
| 040136176001 | No | 1768 | 1078 | 188 | 113 | 0 | 90 | 0 | 135 | 308 |
| 040136176002 | No | 1182 | 990 | 111 | 34 | 1 | 0 | 0 | 0 | 157 |
| 040136176003 | No | 1370 | 1151 | 547 | 0 | 0 | 62 | 0 | 0 | 157 |
| 040136176004 | No | 1508 | 1178 | 246 | 28 | 0 | 56 | 0 | 0 | 246 |
| 040136177001 | No | 966 | 865 | 351 | 11 | 0 | 0 | 0 | 55 | 35 |
| 040136177002 | No | 707 | 526 | 260 | 0 | 0 | 109 | 0 | 0 | 72 |
| 040136177003 | Yes | 1686 | 1037 | 539 | 101 | 52 | 178 | 0 | 37 | 281 |
| 040136178001 | No | 506 | 369 | 52 | 23 | 5 | 75 | 0 | 0 | 34 |
| 040136178002 | No | 2007 | 1639 | 216 | 14 | 15 | 120 | 0 | 98 | 121 |
| 040136179001 | No | 757 | 640 | 109 | 0 | 0 | 50 | 0 | 14 | 53 |
| 040136179002 | No | 431 | 370 | 14 | 0 | 0 | 27 | 0 | 0 | |
| 040136179003 | No | 1657 | 1269 | 348 | 30 | 262 | 18 | 0 | 68 | 10 |
| 040136180001 | No | 2401 | 1696 | 161 | 41 | 0 | 267 | 0 | 83 | 314 |
| 040136180002 | No | 1165 722 | 968 643 | 179 | 35 0 | 0 | 0 46 | 0 | 17 0 | 145 33 |
| 040136180003 040136181001 | No No | 1576 | 1394 | 101 290 | 10 | 0 | 40 | 0 | 87 | 85 |
| 040136181001 | No | 1570 | 950 | 253 | 21 | 0 | 69 | 0 | 153 | 370 |
| 040136181002 | No | 1070 | 912 | 94 | 80 | 0 | 0 | 0 | 0 | 78 |
| 040136182001 | No | 2146 | 1762 | 343 | 15 | 45 | 8 | 0 | 124 | 192 |
| 040136182002 | No | 1868 | 1449 | 408 | 16 | 122 | 0 | 0 | 31 | 250 |
| 040136183001 | No | 1243 | 1126 | 153 | 2 | 10 | 0 | 0 | 0 | 105 |
| 040136183002 | No | 1546 | 1054 | 261 | 14 | 17 | 62 | 15 | 96 | 288 |
| 040136184001 | Yes | 1408 | 826 | 536 | 124 | 0 | 24 | 0 | 22 | 412 |
| 040136184002 | Yes | 2279 | 1523 | 839 | 34 | 80 | 116 | 0 | 145 | 381 |
| 040136185001 | No | 1648 | 1318 | 234 | 67 | 2 | 13 | 0 | 21 | 227 |
| 040136185002 | Yes | 1449 | 722 | 426 | 292 | 214 | 16 | 0 | 127 | 78 |
| 040136185003 | No | 1308 | 1086 | 370 | 136 | 0 | 0 | 0 | 36 | 50 |
| 040136186001 | Yes | 1402 | 745 | 475 | 85 | 0 | 83 | 0 | 199 | 290 |
| 040136186002 | Yes | 866 | 625 | 367 | 14 | 30 | 9 | 0 | 65 | 123 |
| 040136186003 | No | 2084 | 1635 | 527 | 4 | 7 | 12 | 0 | 246 | 180 |
| 040136187001 | Yes | 1549 | 1252 | 731 | 27 | 16 | 54 | 0 | 187 | 13 |
| 040136187002 | Yes | 1511 | 997 | 664 | 27 | 10 | 28 | 0 | 75 | 374 |
| 040136188001 | Yes | 1260 | 897 | 590 | 123 | 0 | 0 | 0 | 189 | 51 |

| (2022 AC | | | | | | | | | | |
|------------------------------|---------------------------|------------|--------------|-------------|-----------|----------|------------|----------|----------|-------------------|
| | Minority Above Average | Total | | Hispanic or | | American | | Native | | |
| GEO ID | %? | Population | White | Latino | Black | Indian | Asian | Hawaiian | Other | TwoRaces |
| 040136188002 | Yes | 1133 | 654 | 525 | 140 | 0 | 0 | 13 | 145 | 181 |
| 040136188003 | Yes | 1276 | 847 | 525 | 141 | 0 | 0 | 0 | 39 | 249 |
| 040136188004 | Yes | 1809 | 1031 | 687 | 317 | 0 | 0 | 0 | 422 | 39 |
| 040136189001 | No | 1448 | 1162 | 207 | 25 | 0 | 0 | 0 | 150 | 111 |
| 040136189002 | Yes | 2390 | 1339 | 1207 | 0 | 0 | 8 | 0 | 120 | 923 |
| 040136189003 | No | 776 | 647 | 285 | 0 | 0 | 0 | 0 | 0 | 129 |
| 040136189004 | No | 981 | 870 | 25 | 86 | 0 | 0 | 0 | 25 | 0 |
| 040136189005 | No | 1398 | 923 | 79 | 270 | 0 | 118 | 0 | 0 | 87 |
| 040136190001 | No | 597 | 420 | 93 | 14 | 0 | 0 | 0 | 81 | 82 |
| 040136190002 | No | 1072 | 943 | 99 | 66 | 0 | 36 | 0 | 0 | 27 |
| 040136190003 | Yes | 1181 | 678 | 461 | 134 | 295 | 28 | 0 | 30 | 16 |
| 040136191001 | Yes | 2176 | 954 | 553 | 826 | 11 | 0 | 0 | 267 | 118 |
| 040136191002 | No | 1354 | 975 | 129 | 179 | 110 | 20 | 0 | 34 | 36 |
| 040136192001 | No | 3033 | 2178 | 968 | 258 | 251 | 0 | 0 | 95 | 251 |
| 040136192002 | No | 1574 | 945 | 269 | 167 | 58 | 171 | 0 | 89 | 144 |
| 040136192003 | No | 1110 | 938 | 187 | 19 | 0 | 0 | 0 | 89 | 64 |
| 040136193001 | No | 1300 | 1001 | 161 | 106 | 3 | 10 | 0 | 10 | 170 |
| 040136193002 | Yes | 817 | 647 | 536 | 0 | 0 | 3 | 0 | 117 | 50 |
| 040136193003 | Yes | 2795 | 1726 | 1074 | 185 | 95 | 201 | 0 | 348 | 240 |
| 040136194001 | No | 2120 | 1407 | 655 | 128 | 73 | 93 | 0 | 164 | 255 |
| 040136194002 | Yes | 2078 | 1429 | 749 | 107 | 0 | 48 | 0 | 296 | 198 |
| 040136194003 | No | 828 | 485 | 178 | 101 | 46 | 14 | 0 | 63 | 119 |
| 040136195001 | No | 912 | 779 | 125 | 0 | 0 | 0 | 0 | 0 | 133 |
| 040136195002 | No | 1922 | 1353 | 532 | 55 | 0 | 17 | 0 | 0 | 497 |
| 040136195003 | Yes | 2606 | 1263 | 1181 | 33 | 0 | 67 | 0 | 318 | 925 |
| 040136196011 | No | 0 | 0 | 0 | 0 | 0 | 0 | 0 | 0 | 0 |
| 040136196021 | No | 1895 | 1406 | 418 | 18 | 2 | 46 | 0 | 125 | 298 |
| 040136197001 | No | 1254 | 1072 | 50 | 0 | 0 | 57 | 0 | 1 | 124 |
| 040136197002 | No | 1100 | 721 | 235 | 69 | 0 | 98 | 31 | 0 | 181 |
| 040136197003 | No | 903 | 800 | 387 | 67 | 0 | 0 | 11 | 7 | 18 |
| 040136198001 | No | 1597 | 1112 | 136 | 114 | 0 | 225 | 0 | 12 | 134 |
| 040136198002 | No | 1427 | 777 | 62 | 67 | 56 | 346 | 0 | 0 | 181 |
| 040136198003 | No | 1748 | 1358 | 509 | 72 | 0 | 94 | 0 | 29 | 195 |
| 040136199001 | No | 1916 | 1294 | 379 | 0 | 0 | 196 | 0 | 0 | 426 |
| 040136199002 | Yes | 1565 | 402 | 12 | 0 | 0 | 1151 | 0 | 12 | 0 |
| 040136199003 | No | 1698 | 1481 | 102 | 0 | 0 | 162 | 0 | 33 | 22 |
| 040136199004 | Yes | 1091 | 538 | 159 | 0 | 0 | 394 | 0 | 42 | 117 |
| 040137233041 | Yes | 1527 | 762 | 781 | 46 | 0 | 0 | 0 | 660 | 59 |
| 040137233042 | No | 1620 | 1145 | 486 | 0 | 15 | 0 | 0 | 251 | 209 |
| 040137233043 | No | 1781 | 1585 | 23 | 29 | 24 | 10 | 0 | 0 | 133 |
| 040137233044 | Yes | 1739 | 1127 | 1209 | 0 | 11 | 0 | 0 | 492 | 109 |
| 040137233051 | Yes | 1612 | 873 | 1021 | 20 | 71 | 0 | 0 | 384 | 264 |
| 040137233052 | Yes | 805 | 247 | 460 | 48 | 126 | 0 | 0 | 184 | 200 |
| 040137233061 | Yes | 6202 | 3562 | 2382 | 868 | 407 | 91 | 25 | 821 | 428 |
| 040137233071 | No | 2341 | 1696 | 534 | 82 | 21 | 120 | 0 | 251 | 171 |
| 040137233091 | No | 2135 | 1994 | 408 | 0 | 0 | 0 | 0 | 14 | 127 |
| 040137233092 | No | 957 | 895 | 129 | 26 | 0 | 0 | 0 | 20 | 16 |
| 040137233093 | No | 783 | 783 | 0 | 0 | 0 | 0 | 0 | 0 | 0 |
| 040137233101 | No | 2510 | 1992 | 485 | 32 | 20 | 68 | 0 | 128 | 270 |
| 040137233111 | No | 2192 | 1944 | 551 | 95 | 0 | 53 | 0 | 17 | 83 |
| 040137233112 | No | 2773 | 2035 | 507 | 97 | 161 | 0 | 0 | 176 | 304 |
| 040138100001 | No | 3349 | 2331 | 526 | 223 | 83 | 247 | 0 | 194 | 271 |
| 040138101001 | No | 1563 | 1449 | 33 | 0 | 4 | 61 | 0 | 0 | 49 |
| 040138101002 | No | 1505 | 1439 | 102 | 12 | 0 | 108 | 0 | 0 | 113 |
| 040138101003 | No | 1586 | 1315 | 209 | 59 | 0 | 82 | 0 | 73 | 57 |
| 040138101004 | No | 1300 | 1313 | 97 | 7 | 10 | 158 | 0 | 41 | 34 |
| 040138101004 | No | 2988 | 1818 | 529 | 280 | 60 | 353 | 0 | 137 | 340 |
| 040138102001 | No | 597 | 447 | 81 | 280 | 4 | 64 | 0 | 23 | 340 |
| 040138102002 | No | 2132 | 1107 | 345 | 142 | 4 | 443 | 0 | 51 | 379 |
| 040138103001 040138103002 | Yes | 1888 | 1107 1046 | 345 432 | 142 93 | 10 26 | 443 448 | 0 | 51 21 | 379 254 |
| 040138103002 | No | 1282 | 926 | 182 | 93 0 | 40 | 113 | 0 | 53 | 150 |
| | | | | | | | | | | |
| 040138103004 | Yes | 916 | 377 | 120 | 125 | 46 | 160 | 58 | 22 | 128 |

| | Minority Above Average | Total | | Hispanic or | | American | | Native | | |
|----------------------------------------------|---------------------------|--------------|--------------|-------------|----------|----------|------------|----------|-------|------------|
| GEO ID | %? | Population | White | Latino | Black | Indian | Asian | Hawaiian | Other | TwoRaces |
| 040138104001 | No | 1180 | 639 | 97 | 0 | 0 | 464 | 0 | 0 | 77 |
| 040138104002 | No | 1020 | 469 | 0 | 188 | 0 | 120 | 0 | 68 | 175 |
| 040138104003 | No | 1013 | 735 | 341 | 22 | 0 | 88 | 0 | 9 | 159 |
| 040138104004 | No | 2148 | 1493 | 243 | 73 | 0 | 311 | 0 | 13 | 258 |
| 040138105001 | No | 1998 | 1020 | 239 | 49 | 0 | 521 | 0 | 52 | 356 |
| 040138105002 | No | 1137 | 913 | 270 | 48 | 0 | 130 | 0 | 9 | 37 |
| 040138105003 | No | 1644 | 1353 | 192 | 9 | 14 | 176 | 0 | 17 | 75 |
| 040138106001 | No | 1281 | 993 | 172 | 0 | 0 | 65 | 0 | 81 | 142 |
| 040138106002 | No | 1263 | 1136 | 327 | 7 | 1 | 41 | 0 | 77 | 1 |
| 040138106003 | No | 2629 | 1372 | 439 | 100 | 0 | 427 | 54 | 51 | 625 |
| 040138106004 | No | 2174 | 1232 | 260 | 280 | 129 | 512 | 0 | 21 | 0 |
| 040138107001 | No | 1567 | 1142 | 123 | 262 | 0 | 97 | 0 | 16 | 50 |
| 040138107002 | Yes | 1652 | 839 | 261 | 32 | 227 | 198 | 0 | 0 | 356 |
| 040138107003 | Yes | 1052 | 600 | 265 | 0 | 0 | 138 | 0 | 39 | 275 |
| 040138107004 | Yes | 954 | 306 | 125 | 97 | 398 | 0 | 0 | 53 | 100 |
| 040138107005 | No | 2386 | 2128 | 673 | 9 | 0 | 3 | 0 | 101 | 145 |
| 040138108001 | Yes | 2457 | 1142 | 615 | 161 | 6 | 638 | 0 | 38 | 472 |
| 040138108002 | No | 2176 | 1336 | 231 | 0 | 197 | 355 | 0 | 15 | 273 |
| 040138109001 | No | 815 | 725 | 146 | 0 | 20 | 0 | 0 | 5 | 65 |
| 040138109002 | No | 1794 | 1148 | 370 | 10 | 52 | 202 | 0 | 96 | 286 |
| 040138109003 | Yes | 1294 | 708 | 337 | 183 | 0 | 104 | 0 | 273 | 26 |
| 040138109004 | No | 2266 | 2067 | 332 | 21 | 0 | 16 | 0 | 0 | 162 |
| 040138110001 | No | 681 | 600 | 65 | 0 | 0 | 57 | 0 | 24 | 0 |
| 040138110002 | No | 2446 | 1677 | 655 | 60 | 43 | 84 | 0 | 189 | 393 |
| 040138111001 | No | 2464 | 1669 | 260 | 248 | 0 | 227 | 0 | 20 | 300 |
| 040138111002 | No | 1247 | 676 | 130 | 16 | 0 | 264 | 0 | 53 | 238 |
| 040138112001 | Yes | 1529 | 681 | 442 | 265 | 64 | 212 | 0 | 229 | 78 |
| 040138112002 | Yes | 1785 | 897 | 362 | 145 | 6 | 303 | 0 | 56 | 378 |
| 040138113001 | No | 1694 | 1330 | 409 | 39 | 80 | 61 | 0 | 64 | 120 |
| 040138113002 | No | 1298 | 1130 | 147 | 16 | 12 | 78 | 0 | 28 | 34 |
| 040138114001 | No | 549 | 521 | 16 | 0 | 0 | 12 | 0 | 0 | 16 |
| 040138114002 | No | 1799 | 1136 | 256 | 15 | 63 | 203 | 0 | 113 | 269 |
| 040138114003 | No | 1579 | 1160 | 517 | 258 | 29 | 46 | 0 | 11 | 75 |
| 040138114004 | No | 1292 | 943 | 141 | 20 | 0 | 220 | 0 | 0 | 109 |
| 040138115001 | No | 2559 | 1714 | 395 | 64 | 0 | 551 | 0 | 97 | 133 |
| 040138116001 | No | 2210 | 1519 | 284 | 190 | 0 | 229 | 0 | 16 | 256 |
| 040138116002 | No | 1414 | 1183 | 206 | 52 | 19 | 68 | 0 | 22 | 70 |
| 040138116003 | No | 779 | 660 | 202 | 21 | 0 | 15 | 0 | 83 | 0 |
| 040138117001 | No | 1717 | 1253 | 248 | 50 | 0 | 145 | 0 | 172 | 97 |
| 040138117002 | Yes | 1383 | 717 | 355 | 201 | 135 | 11 | 0 | 228 | 91 |
| 040138117003 | No | 1566 | 1196 | 394 | 2 | 20 | 11 | 0 | 142 | 195 |
| 040138118001 | No | 1766 | 1134 | 100 | 31 | 0 | 513 | 0 | 7 | 81 |
| 040138119001 | Yes | 2138 | 1412 | 749 | 85 | 30 | 161 | 45 | 0 | 405 |
| 040138119002 | No | 1867 | 1138 | 208 | 0 | 0 | 279 | 0 | 19 | 431 |
| 040138119003 | No | 733 | 620 | 85 | 0 | 0 | 14 | 0 | 0 | 99 |
| 040138119004 | No | 1379 | 639 | 90 | 480 | 0 | 91 | 0 | 0 | 169 |
| 040138120001 | No | 1552 | 1067 | 304 | 10 | 34 | 91 | 0 | 230 | 120 |
| 040138120002 | No | 1524 | 832 | 277 | 193 | 200 | 75 | 0 | 69 | 155 |
| 040138120003 | Yes | 2129 | 1276 | 1246 | 0 | 26 | 151 | 26 | 421 | 229 |
| 040138121001 | Yes | 1935 | 1024 | 595 | 125 | 44 | 242 | 0 | 244 | 256 |
| 040138121002 | No | 2326 | 1411 | 293 | 129 | 0 | 424 | 0 | 22 | 340 |
| 040138121003 | No | 2811 | 1745 | 319 | 167 | 192 | 280 | 0 | 74 | 353 |
| 040138121003 | Yes | 2828 | 1745 1249 | 940 | 94 | 0 | 877 | 0 | 144 | 464 |
| 040138122001 | No | 1232 | 827 | 127 | 166 | 0 | 152 | 3 | 0 | 84 |
| 040138122002 | No | 1232 | 1080 | 233 | 0 | 1 | 259 | 0 | 28 | 254 |
| 040138122003 | No | 1022 | 845 | 233 | 0 | 0 | 164 | 0 | 28 | 86 |
| | No | 841 | 619 | 30 | 41 | 0 | 104 | 0 | 30 | 50 |
| 040138122005 | | | | | | | | | | |
| 040138123001 | No | 1392 | 856 | 235 | 18 | 8 | 432 | 0 | 30 | 48 |
| 040120422002 | | 2130 | 1288 | 119 | 220 | 0 | 341 | 0 | 45 | 236 |
| 040138123002 | No | | | | | | | <u>_</u> | - | <u>.</u> . |
| 040138123002 040138123003 040138124001 | No No | 1556 1064 | 1052 805 | 429 74 | 0 231 | 0 | 423 28 | 0 | 0 | 81 0 |

| (2022 AC | | | | | | | | | | |
|--------------|---------------------------|------------|-------|-------------|-------|----------|-------|----------|-------|----------|
| | Minority Above Average | Total | | Hispanic or | | American | | Native | | |
| GEO ID | %? | Population | White | Latino | Black | Indian | Asian | Hawaiian | Other | TwoRaces |
| 040138124003 | Yes | 824 | 381 | 93 | 29 | 0 | 293 | 0 | 0 | |
| 040138124004 | No | 2231 | 1759 | 459 | 83 | 0 | 142 | 0 | 10 | 237 |
| 040138124005 | No | 0 | 0 | 0 | 0 | 0 | 0 | 0 | 0 | 0 |
| 040138124006 | No | 1806 | 1136 | 465 | 285 | 44 | 0 | 0 | 191 | 150 |
| 040138125001 | Yes | 2219 | 1174 | 523 | 134 | 12 | 265 | 0 | 118 | 516 |
| 040138126001 | No | 2144 | 1768 | 417 | 28 | 0 | 94 | 0 | 71 | 183 |
| 040138126002 | No | 1574 | 963 | 268 | 0 | 0 | 275 | 0 | 17 | 319 |
| 040138126003 | No | 2283 | 1574 | 124 | 310 | 4 | 128 | 0 | 37 | 230 |
| 040138127001 | No | 1136 | 837 | 18 | 28 | 0 | 256 | 0 | 12 | 3 |
| 040138127002 | No | 1969 | 1037 | 269 | 103 | 18 | 481 | 0 | 108 | 222 |
| 040138127003 | No | 1526 | 837 | 239 | 0 | 0 | 499 | 0 | 0 | 190 |
| 040138127004 | No | 2010 | 1358 | 348 | 199 | 0 | 246 | 0 | 150 | 57 |
| 040138128011 | Yes | 1560 | 774 | 317 | 14 | 0 | 670 | 0 | 63 | 39 |
| 040138128012 | No | 1655 | 969 | 204 | 190 | 0 | 402 | 0 | 19 | 75 |
| 040138128021 | No | 1502 | 793 | 110 | 51 | 0 | 404 | 0 | 0 | 254 |
| 040138128022 | No | 2476 | 1331 | 347 | 254 | 15 | 469 | 0 | 67 | 340 |
| 040138128023 | No | 1671 | 1052 | 342 | 112 | 21 | 280 | 27 | 100 | 79 |
| 040138129001 | No | 1429 | 757 | 138 | 0 | 0 | 547 | 0 | 54 | 71 |
| 040138129002 | No | 1921 | 1372 | 205 | 120 | 0 | 245 | 0 | 82 | 102 |
| 040138130001 | No | 2310 | 2058 | 79 | 10 | 5 | 77 | 0 | 28 | 132 |
| 040138130002 | Yes | 903 | 372 | 110 | 204 | 9 | 187 | 0 | 0 | 131 |
| 040138130003 | Yes | 1728 | 539 | 55 | 14 | 31 | 1123 | 0 | 0 | 21 |
| 040138130004 | No | 852 | 380 | 35 | 86 | 0 | 273 | 0 | 11 | 102 |
| 040138131001 | No | 1745 | 1111 | 115 | 14 | 0 | 495 | 0 | 0 | 125 |
| 040138131002 | No | 2183 | 1367 | 211 | 66 | 101 | 351 | 6 | 13 | 279 |
| 040138132001 | No | 2169 | 1282 | 274 | 37 | 54 | 626 | 0 | 114 | 56 |
| 040138132002 | No | 2551 | 1758 | 221 | 71 | 0 | 529 | 0 | 81 | 112 |
| 040138133001 | No | 2465 | 1750 | 318 | 48 | 0 | 231 | 0 | 154 | 282 |
| 040138133002 | No | 2017 | 1426 | 270 | 25 | 11 | 175 | 52 | 18 | 310 |
| 040138133003 | No | 1614 | 1121 | 110 | 0 | 1 | 366 | 0 | 0 | 126 |
| 040138134001 | No | 842 | 651 | 116 | 0 | 31 | 66 | 0 | 0 | 94 |
| 040138134002 | Yes | 137 | 111 | 76 | 0 | 0 | 0 | 0 | 16 | 10 |
| 040138134003 | No | 1796 | 1348 | 278 | 46 | 0 | 135 | 0 | 0 | 267 |
| 040138134004 | No | 1669 | 1064 | 220 | 85 | 0 | 292 | 0 | 0 | 228 |
| 040138135001 | No | 1520 | 1226 | 202 | 0 | 0 | 243 | 0 | 0 | 51 |
| 040138135002 | No | 1245 | 978 | 163 | 0 | 0 | 134 | 0 | 38 | 95 |
| 040138135003 | No | 1295 | 886 | 78 | 0 | 0 | 284 | 0 | 2 | 123 |
| 040138136001 | No | 2050 | 1404 | 229 | 23 | 8 | 197 | 7 | 13 | 398 |
| 040138136002 | No | 1236 | 1013 | 125 | 19 | 0 | 127 | 0 | 0 | 77 |
| 040138136003 | No | 1300 | 1159 | 86 | 0 | 0 | 66 | 0 | 23 | |
| 040138137001 | No | 1054 | 1026 | 10 | 10 | 0 | 8 | 0 | 10 | |
| 040138137002 | No | 1355 | 1271 | 40 | 8 | 0 | 29 | 0 | 10 | 37 |
| 040138138001 | No | 1193 | 1147 | 18 | 0 | 0 | 0 | 0 | 0 | |
| 040138138002 | No | 958 | 909 | 0 | 11 | 0 | 22 | 0 | 0 | |
| 040138138003 | No | 718 | 703 | 10 | 0 | 0 | 0 | 0 | 10 | 5 |
| 040138139001 | No | 2026 | 1432 | 455 | 119 | 48 | 165 | 0 | 115 | 147 |
| 040138139002 | No | 2474 | 1789 | 727 | 51 | 9 | 75 | 0 | 36 | 514 |
| 040138139003 | No | 1455 | 1140 | 212 | 107 | 0 | 82 | 0 | 0 | |
| 040138140001 | No | 1325 | 1108 | 69 | 160 | 0 | 11 | 0 | 19 | 27 |
| 040138140002 | No | 900 | 771 | 17 | 0 | 0 | 19 | 0 | 0 | |
| 040138140003 | No | 517 | 456 | 10 | 23 | 0 | 20 | 0 | 0 | |
| 040138141001 | No | 2829 | 1815 | 621 | 377 | 0 | 71 | 0 | 298 | 268 |
| 040138141002 | No | 1399 | 880 | 143 | 197 | 0 | 109 | 0 | 32 | 181 |
| 040138141003 | No | 1634 | 1228 | 242 | 45 | 12 | 63 | 15 | 151 | 120 |
| 040138142001 | No | 1467 | 939 | 171 | 122 | 0 | 232 | 0 | 0 | |
| 040138142002 | No | 1169 | 800 | 160 | 20 | 0 | 159 | 0 | 32 | 158 |
| 040138143001 | No | 2283 | 2065 | 635 | 27 | 0 | 83 | 0 | 0 | |
| 040138143002 | No | 1366 | 1065 | 158 | 0 | 0 | 207 | 0 | 23 | 71 |
| 040138143003 | No | 972 | 647 | 237 | 40 | 0 | 56 | 0 | 208 | |
| 040138144001 | No | 2323 | 1926 | 454 | 28 | 13 | 209 | 0 | 20 | 127 |
| 040138144002 | No | 2909 | 2352 | 785 | 12 | 1 | 86 | 0 | 42 | |
| 040138145001 | Yes | 1711 | 1204 | 684 | 47 | 1 | 64 | 0 | 288 | 107 |

| | Minority | | | | | | | | | |
|------------------------------|---------------------|---------------------|-------------|-----------------------|-----------|--------------------|--------------------|--------------------|------------|-------------------|
| GEO ID | Above Average %? | Total Population | White | Hispanic or Latino | Black | American Indian | Asian | Native Hawaiian | Other | TwoRaces |
| 040138145002 | No | 890 | 666 | 133 | Diack | 24 | Asian 35 | nawaliali 0 | 13 | 152 |
| 040138145002 | No | 1513 | 1358 | 379 | 12 | 24 | 40 | 0 | 0 | 77 |
| 040138145004 | No | 1016 | 713 | 44 | 76 | 20 | 83 | 0 | 44 | 100 |
| 040138145004 | No | 1842 | 1555 | 603 | 0 | 0 | 0 | 3 | 38 | 246 |
| 040138146001 | No | 2205 | 1335 | 317 | 236 | 85 | 111 | 0 | | 334 |
| 040138146002 | No | 1978 | 1433 | 418 | 230 | 0 | 9 | 0 | 304 | 98 |
| 040138140003 | No | 2256 | 1730 | 280 | 73 | 0 | 210 | 8 | 80 | 155 |
| 040138147001 | No | 2153 | 1730 | 372 | 28 | 0 | 147 | 0 | 137 | 135 |
| 040138147002 | No | 1998 | 1689 | 234 | 47 | 15 | 58 | 0 | 80 | 109 |
| 040138148011 | No | 1998 | 1085 | 309 | 47 | 13 | 14 | 0 | 0 | 333 |
| 040138148012 | No | 3180 | 2287 | 563 | 639 | 0 | 14 | 0 | 81 | 155 |
| 040138148021 040138148022 | Yes | 1217 | 758 | 415 | 110 | 0 | 13 132 | 0 | 62 | 155 |
| 040138148022 | No | 1616 | 1400 | 93 | 48 | 0 | 44 | 0 | 31 | 93 |
| 040138148023 | No | 2243 | 1400 | 393 | 48 | 0 | 224 | 0 | 38 | 245 |
| 040138149001 | No | 935 | 802 | 393 | 5 | 7 | 0 | 0 | 26 | 95 |
| 040138149002 | No | 1261 | 953 | 418 | 9 | 0 | 41 | 0 | 20 | 258 |
| 040138150001 | No | 2205 | 1913 | 131 | 0 | 0 | 67 | 0 | 51 | 174 |
| 040138150002 | No | 1012 | 722 | 191 | 0 | 0 | 07 | 0 | 31 | 259 |
| 040138150003 | No | 3013 | 1650 | 503 | 80 | 12 | 840 | 14 | 45 | 372 |
| 040138151001 | No | 893 | 755 | 46 | 11 | 0 | 51 | 22 | 45 | 372 |
| 040138151002 | No | 1798 | 1278 | 40 | 81 | 0 | 83 | 0 | 35 | 321 |
| 040138151003 | No | 2376 | 1547 | 465 | 167 | 0 | 172 | 0 | 156 | 334 |
| 040138152011 040138152012 | Yes | 3712 | 2710 | 403 1671 | 317 | 0 | 172 | 0 | 130 143 | 334 390 |
| 040138152012 | No | 1703 | 1497 | 457 | 17 | 9 | 55 | 0 | 47 | 78 |
| 040138152021 040138152022 | Yes | 1703 1298 | 678 | 437 294 | 69 | 0 | 35 | 0 | 47 0 | 516 |
| 040138152022 | No | 1298 | 815 | 248 | 68 | 0 | 127 | 0 | 38 | 152 |
| 040138152031 | No | 2849 | 1928 | 240 | 407 | 12 | 68 | 0 | 50 67 | 367 |
| 040138152032 | No | 1255 | 1928 | 155 | 407 56 | 0 | 22 | 0 | 12 | 66 |
| 040138153001 | No | 2476 | 1055 | 218 | 48 | 0 | 178 | 0 | 220 | 273 |
| 040138153002 | No | 776 | 605 | 100 | 90 | 0 | 1/8 | 0 | 14 | 67 |
| 040138154011 | No | 1294 | 995 | 0 | 90 60 | 0 | 157 | 0 | 0 | 82 |
| 040138154012 | No | 1294 | 1260 | 69 | 00 | 0 | 0 | 0 | 0 | 124 |
| 040138154013 | Yes | 1364 1852 | 1313 | 723 | 203 | 0 | 70 | 0 | 175 | 91 |
| 040138154022 | No | 3857 | 2984 | 649 | 198 | 0 | 108 | 0 | 86 | 481 |
| 040138154023 | No | 2000 | 1715 | 112 | 7 | 0 | 122 | 0 | 87 | 69 |
| 040138155011 | No | 2419 | 1718 | 605 | 92 | 0 | 185 | 0 | 153 | 271 |
| 040138155012 | No | 2692 | 2315 | 60 | 0 | 154 | 80 | 0 | 0 | 143 |
| 040138155021 | No | 1895 | 1306 | 333 | 388 | 0 | 88 | 0 | 47 | 66 |
| 040138155022 | No | 1182 | 820 | 333 | 000 | 260 | 10 | 0 | 19 | 73 |
| 040138156011 | No | 1191 | 876 | 163 | 0 | 0 | 139 | 11 | 97 | 68 |
| 040138156021 | No | 1172 | 826 | 176 | 14 | 37 | 191 | 0 | 0 | 104 |
| 040138156022 | No | 2025 | 1763 | 271 | 0 | 28 | 67 | 0 | 87 | 80 |
| 040138156023 | No | 1780 | 1399 | 309 | 52 | 29 | 34 | 0 | 48 | 218 |
| 040138156024 | No | 777 | 557 | 26 | 114 | 0 | 47 | 0 | 12 | 47 |
| 040138157001 | No | 3182 | 2269 | 611 | 82 | 0 | 319 | 0 | 249 | 263 |
| 040138157002 | Yes | 2223 | 1426 | 672 | 29 | 0 | 91 | 11 | 210 | 456 |
| 040138158001 | No | 2550 | 1808 | 388 | 171 | 0 | 48 | 0 | 132 | 391 |
| 040138158002 | No | 1950 | 1377 | 432 | 139 | 0 | 70 | 0 | 179 | 185 |
| 040138158003 | No | 2155 | 1475 | 431 | 79 | 0 | 105 | 0 | 43 | 453 |
| 040138159011 | Yes | 1590 | 717 | 198 | 289 | 0 | 491 | 0 | 0 | 93 |
| 040138159012 | No | 1893 | 1592 | 73 | 90 | 0 | 70 | 0 | 13 | 128 |
| 040138159013 | Yes | 2091 | 927 | 239 | 0 | 13 | 904 | 27 | 133 | 87 |
| 040138159021 | No | 3154 | 2411 | 319 | 39 | 0 | 507 | 0 | 39 | 158 |
| 040138159022 | No | 1389 | 1272 | 4 | 0 | 0 | 117 | 0 | 0 | 0 |
| 040138159023 | No | 1265 | 1169 | 92 | 0 | 36 | 0 | 0 | 2 | 58 |
| 040138160011 | No | 1615 | 1392 | 176 | 57 | 0 | 4 | 0 | 7 | 155 |
| 040138160012 | No | 1880 | 1649 | 544 | 23 | 24 | 16 | 0 | , 0 | 168 |
| 040138160012 | No | 971 | 616 | 188 | 13 | 0 | 284 | 0 | 0 | 58 |
| 040138160022 | No | 1673 | 1495 | 164 | 0 | 0 | 69 | 0 | 0 | 109 |
| 040138160022 | No | 2003 | 1495 | 303 | 38 | 0 | 45 | 0 | 0 | 161 |
| 040138160023 | No | 1505 | 1739 | 53 | | 65 | 38 | 0 | 1 | 0 |
| 040138160031 040138160032 | Yes | 1505 1179 | 1385 430 | 53 | 0 0 | 05 10 | 38 674 | 0 | 1 14 | |
| 07013010003Z | 165 | 11/9 | 450 | 55 | 0 | 10 | 074 | 0 | 14 | 51 |

| Minority Above Average BCE DITotal %?Total PopulationHispanic or UtitionAmerican BlackAmerican Indian040138160041No3750281672623562303040138160052No286622695694613149040138160051No77933920323078040138160053Yes183711245566900040138161001No240517991161645321040138161002No117641137022737087040138161004Yes17461064574108899040138162001Yes1045487239220318040138162001No1143745118830111040138163012No1143745118830101040138163012No1648120851009175040138163013No1068101067000040138164011No26682199160100173040138164021No164914411235400040138164021No164914411235400040138164021No1648120851000128040138164021No16491441 <t< th=""><th>Native Hawaiian 0 0 0 0 0 0 0 0 0 0 0 0 0 0 0 0 0 0 0 0 0 0 0 0 0 0 0 0 0 0 0 0 0 0 0 0 0 0 0 0 0 0 0 0</th><th>Other 27 86 0 31 314 18 60 180 107 8 19 61 0 19 19 19 19 19 19 19 19 19 19</th><th>285 197 0</th></t<> | Native Hawaiian 0 0 0 0 0 0 0 0 0 0 0 0 0 0 0 0 0 0 0 0 0 0 0 0 0 0 0 0 0 0 0 0 0 0 0 0 0 0 0 0 0 0 0 0 | Other 27 86 0 31 314 18 60 180 107 8 19 61 0 19 19 19 19 19 19 19 19 19 19 | 285 197 0 |
|--------------------------------------------------------------------------------------------------------------------------------------------------------------------------------------------------------------------------------------------------------------------------------------------------------------------------------------------------------------------------------------------------------------------------------------------------------------------------------------------------------------------------------------------------------------------------------------------------------------------------------------------------------------------------------------------------------------------------------------------------------------------------------------------------------------------------------------------------------------------------------------------------------------------------------------------------------------------------------------------------------------------------------------------------------------------------------------------------------------------------------------------------------------------------------------------------------------------------------------------------------------------------------------------------------------------------------------------------------------------------------------------------------------------------------------------------------------------------------------------------------------|---------------------------------------------------------------------------------------------------------------------------------------------------------------------------------------------------------------------------------------------------------------------------------------------------------------------------------------------------------------------------------------------------------------------------------------------------------------------------------------------------------------------------------------------------------------------------|-------------------------------------------------------------------------------------------------------------------------------------------------|-------------------------------------------------------------------------------------------------------------------|
| GEO ID %? Population White Latino Black Indian Asian 040138160041 No 3750 2816 726 235 62 303 040138160042 No 2866 2269 569 46 13 149 040138160051 No 1571 1245 56 69 0 56 040138160053 Yes 1837 1334 696 0 0 0 040138161001 No 2405 1799 116 164 53 211 040138161002 No 1389 912 375 0 0 322 040138162001 Yes 1746 1064 574 105 8 99 040138162001 Yes 1745 487 239 2 0 111 040138163012 No 1143 745 118 83 0 111 040138163012 No 1144 <td< th=""><th>Hawaiian 0 0 0 0 0 0 0 0 0 0 0 0 0 0 0 0 0 0 0</th><th>27 86 0 31 314 18 60 180 180 107 8 19 61 0 19</th><th>307 303 0 170 189 350 196 265 363 210 285 197 0</th></td<> | Hawaiian 0 0 0 0 0 0 0 0 0 0 0 0 0 0 0 0 0 0 0 | 27 86 0 31 314 18 60 180 180 107 8 19 61 0 19 | 307 303 0 170 189 350 196 265 363 210 285 197 0 |
| 040138160041 No 3750 2816 726 235 62 303 040138160042 No 2866 2269 569 46 13 149 040138160051 No 793 392 0 323 0 78 040138160053 Ne 1571 1245 56 69 0 0 0 040138160053 Ne 1337 1334 696 0 0 0 040138161002 No 1764 1370 227 37 0 87 040138161004 Ne 11389 912 375 0 32 0 318 040138161004 Yes 1144 745 118 83 0 111 040138162001 No 1143 745 118 83 0 1101 040138162011 No 1207 1658 470 0 0 128 040138163012 No 1668 | 0 0 0 0 0 14 0 0 0 0 0 0 0 0 0 0 0 0 0 0 | 27 86 0 31 314 18 60 180 180 107 8 19 61 0 19 | 307 303 0 170 189 350 196 265 363 210 285 197 0 |
| 040138160042 No 2866 2269 569 46 13 149 040138160051 No 793 392 0 323 0 78 040138160052 No 1571 1245 56 69 0 56 040138160053 Yes 1387 1384 696 0 0 0 040138161002 No 1764 1370 227 37 0 87 040138161004 Yes 1746 1664 574 105 8 99 040138161004 Yes 1746 187 239 22 0 318 040138162001 Yes 1045 487 239 22 0 318 040138163011 No 2017 1658 470 0 0 101 040138163012 No 1414 1329 20 18 0 24 040138163012 No 1668 1010 <td< td=""><td>0 0 0 0 14 0 0 0 0 0 0 0 0 0 0 0 0 0 0 0</td><td>86 0 31 314 18 60 180 180 107 8 19 61 0 19</td><td>303 0 170 189 350 196 265 363 210 285 197 0</td></td<> | 0 0 0 0 14 0 0 0 0 0 0 0 0 0 0 0 0 0 0 0 | 86 0 31 314 18 60 180 180 107 8 19 61 0 19 | 303 0 170 189 350 196 265 363 210 285 197 0 |
| 040138160051 No 793 392 0 323 0 78 040138160052 No 1571 1245 566 69 0 56 040138160053 Yes 1837 1334 696 0 0 0 040138161001 No 2405 1799 116 164 53 211 040138161002 No 1764 1370 227 37 0 87 040138161004 Yes 1746 1064 574 105 8 99 040138162002 No 1143 745 118 83 0 111 040138162003 No 2017 1658 470 0 0 101 040138163011 No 4741 439 0 0 0 124 040138163012 No 11648 1208 510 0 9 175 040138163012 No 1679 1441 | 0 0 0 14 0 0 0 0 0 0 0 0 0 0 0 0 0 0 0 0 | 0 31 314 18 60 180 107 8 19 61 0 19 | 0 170 189 350 196 265 363 210 285 197 0 |
| 040138160052No157112455669056040138161001No2405179911616453212040138161002No17461709217500337040138161003No138991237500332040138161004Yes174610645741005899040138162001Yes1045487239220318040138162002No1143745118830111040138163011No471439000322040138163012No101681010670322336040138163013No10681010670322040138163013No16681010670322040138163013No166810106709040138163013No166810106709040138163012No1648102067009040138164012No16791441123540040138164013No16791441123540040138164012No16791441123540040138164021No2425104797160040138164021No24252041993312040138164021No2 | 0 0 14 0 0 0 0 0 0 0 0 0 0 0 0 0 0 0 0 0 | 31 314 18 60 180 107 8 19 61 0 19 | 170 189 350 196 265 363 210 285 197 0 |
| 040138160053 Yes 1837 1334 696 0 0 040138161001 No 2405 1799 116 164 53 21 040138161002 No 1764 1370 227 37 0 87 040138161004 Yes 1746 1064 574 105 8 99 040138161004 Yes 1746 1064 574 105 8 99 040138162001 Yes 1045 487 239 22 0 318 040138162002 No 1143 745 118 83 0 111 040138163012 No 2017 1658 470 0 0 32 040138163012 No 1414 1329 20 18 0 24 040138163012 No 1668 1010 67 0 9 175 040138164012 No 1679 1441 123 | 0 0 14 0 0 0 0 0 0 0 0 0 0 0 0 0 0 0 | 314 18 60 180 107 8 107 61 61 0 19 | 189 350 196 265 363 210 285 197 0 |
| 040138161001No2405179911616445321040138161002No1764137022737087040138161003No13899123750032040138161004Yes1045487239220318040138162002No1143745118830111040138162003No201716584700032040138163011No47143900032040138163012No114413292018024040138163021No26682199160100173040138163021No26682199160100173040138163021No26682199160000040138164021No167914411235400040138164021No24552041993312129040138164021No24552041993312129040138165021No2455204199331212904013816602No26392392660242204013816602No2455204199331212904013816602No263923939038204013816602No24552041 </td <td>0 14 0 0 0 0 0 0 0 0 0 0 0 0 0 0</td> <td>18 60 180 107 8 19 61 0 19</td> <td>350 196 265 363 210 285 197 0</td> | 0 14 0 0 0 0 0 0 0 0 0 0 0 0 0 0 | 18 60 180 107 8 19 61 0 19 | 350 196 265 363 210 285 197 0 |
| 040138161002 No 1764 1370 227 37 0 87 040138161003 No 1389 912 375 0 0 32 040138161004 Yes 1746 1064 574 105 8 99 040138162001 Yes 1045 487 239 22 0 318 040138162002 No 1143 745 118 83 0 111 040138162003 No 2017 1658 470 0 0 32 040138163011 No 471 439 0 0 0 32 040138163013 No 1068 1010 67 0 9 15 040138163021 No 1668 2199 160 10 0 0 040138164011 Yes 2035 1074 379 28 0 28 040138164021 No 1679 1441 123 <td>14 0 0 0 0 0 0 0 0 0 0 0 0 0 0</td> <td>60 180 107 8 19 61 0 19</td> <td>196 265 363 210 285 197 0</td> | 14 0 0 0 0 0 0 0 0 0 0 0 0 0 0 | 60 180 107 8 19 61 0 19 | 196 265 363 210 285 197 0 |
| 040138161003 No 1389 912 375 0 0 322 040138161004 Yes 1746 1064 574 105 8 99 040138162001 Yes 1045 4487 239 22 0 318 040138162002 No 1143 745 118 83 0 111 040138162013 No 2017 1658 470 0 0 322 040138163012 No 471 439 0 0 0 322 040138163012 No 1414 1329 200 18 0 24 040138163013 No 1068 1010 67 0 9 15 040138163021 No 2668 2199 160 100 0 173 040138164021 No 1679 1441 123 54 0 0 0 040138164021 No 2422 1947 | 0 0 0 0 0 0 0 0 0 0 0 0 | 180 107 8 19 61 0 19 | 265 363 210 285 197 0 |
| 040138161004 Yes 1746 1064 574 105 8 99 040138162001 Yes 1045 487 239 22 0 318 040138162002 No 1143 745 118 83 0 111 040138162003 No 2017 1658 470 0 0 101 040138163011 No 471 439 0 0 0 22 040138163012 No 1414 1329 20 18 0 24 040138163021 No 2668 2199 160 10 0 173 040138163021 No 2668 2199 160 10 0 173 040138164011 Yes 2035 1074 379 28 0 268 040138164012 No 1238 1147 213 0 0 0 040138164021 No 2422 1947 | 0 0 0 0 0 0 0 0 0 | 107 8 19 61 0 19 | 363 210 285 197 0 |
| 040138162001Yes1045487239220318040138162002No11437451188301104013816203No2017165847000101040138163011No471439000322040138163012No141413292018024040138163013No106810106709155040138163012No266821991601000173040138163022No1648120851009175040138164011Yes20351074379280268040138164012No167914411235400040138164021No12381147213000040138164023No2452194797160268040138165021No245520419933122129040138165021No10427032860242222040138165021No36342831952629382040138166001No26393019711119367040138166002No27382995280933040138168001No237819995280933040138168001No2378 | 0 0 0 0 0 0 0 | 8 19 61 0 19 | 210 285 197 0 |
| 040138162002No11437451188330111040138162003No2017165847000101040138163011No47143900032040138163012No1144132920018024040138163013No106810106709155040138163021No266821991601000173040138163022No1648120851009175040138164011Yes20351074379280268040138164021No167914411235400040138164023No12381147213000040138164023No2422194797160268040138165021No24552041993312129040138165021No14341134300730173040138165021No36342831952629382040138166001No3269212069339030040138166002No2378199952809133040138168003No2378199952809133040138168003No2378199952809133040138168003No2 | 0 0 0 0 0 0 | 19 61 0 19 | 285 197 0 |
| 040138163011No47143900032040138163012No141413292018024040138163013No10681010670915040138163021No266821991601000173040138164011Yes20351074379280268040138164012No167914411235400040138164021No12381147213000040138164021No245520419933122129040138164023No245520419933122129040138165011No245520419933122129040138165021No14341134300730382040138165021No36342831952629382040138165001No2639319111936367040138165001No26393019711111936040138166002No2138199952809133040138168001No2378199952809133040138168001No23781999528000040138168002No217115602789060040138168003No701596 <td>0 0 0 0</td> <td>0 19</td> <td>0</td> | 0 0 0 0 | 0 19 | 0 |
| 040138163012No1414132920180024040138163013No10681010670915040138163021No266821991601000173040138163022No1648120851009175040138164011Yes20351074379280268040138164012No167914411235400040138164021No12381147213000040138164022No853841000268040138164023No2422194797160268040138165011No24552041993312129040138165021No100270328602422040138165021No3634283952629382040138166001No3634283952629382040138166001No2639212069339030040138166001No2378199952809133040138168001No2378199952809133040138168001No2378199952809133040138168001No23781999528000040138168001No2378 <td>0 0 0</td> <td>19</td> <td></td> | 0 0 0 | 19 | |
| 040138163013No10681010670915040138163021No2668219916010000173040138163022No1648120851009175040138164011Yes20351074379280268040138164012No167914411235400040138164021No12381147213000040138164022No853841000268040138164023No2422194797160268040138165011No245520419933122129040138165021No1002703286024422040138166001No363428319526629382040138166002No191916432024057040138168001No237819995280933040138168002No2378199952809133040138168003No171115602789060040138169014No701596350070040138169012No29342457298204057 | 0 | - | |
| 040138163021No266821991601000173040138163022No1648120851009175040138164011Yes20351074379280268040138164012No167914411235400040138164021No12381147213000040138164022No853841000268040138164023No2422194797160268040138165011No24552041993312129040138165021No1002703286024222040138165021No1143113430073017304013816602No363428319526629382040138166003No392630197111119367040138168004No2378199952809133040138168003No2171115602789060040138169014No701596350070040138169012No22342457298204050 | 0 | 4.0 | 24 |
| 040138163022No1648120851009175040138164011Yes20351074379280268040138164012No167914411235400040138164021No12381147213000040138164023No2422194797160268040138165011No24552041993312129040138165021No100270328602422040138166001No36342831952629382040138166002No36342831952629382040138166002No32693019711119367040138168001No2378199952809133040138168003No171115602789060040138169014No2378199952809133040138168003No171115602789060040138169014No2014324598125028108040138169012No29342457298204050 | - | 16 | 18 |
| 040138164011Yes20351074379280268040138164012No167914411235400040138164021No12381147213000040138164022No853841000123040138164023No2422194797160268040138165011No24552041993312129040138165021No100270328602422040138166021No14341134300730173040138166001No36342831952629382040138166002No191916432024057040138168001No237819995280933040138168003No171115602789060040138169014No701596350070040138169012No20342457298204050 | 0 | 0 | 286 |
| 040138164012No167914411235400040138164021No12381147213000040138164022No85384100012040138164023No2422194797160268040138165011No24552041993312129040138165021No100270328602422040138165022No14341134300730173040138166001No36342831952629382040138166002No191916432024057040138168001No2639212069339030040138168002No2378199952809133040138168003No171115602789060040138169011No701596350070040138169012No4210324598125028108040138169014No29342457298204050 | | 125 | 131 |
| 040138164021No12381147213000040138164022No85384100012040138164023No2422194797160268040138165011No24552041993312129040138165021No100270328602422040138165022No14341134300730173040138166001No36342831952629382040138166002No191916432024057040138168001No2639212069339030040138168001No2378199952809133040138168003No171115602789060040138169011No701596350070040138169012No4210324598125028108040138169021No29342457298204050 | 0 | 56 | 609 |
| 040138164022No85384100012040138164023No2422194797160268040138165011No24552041993312129040138165021No100270328602422040138165022No14341134300730173040138166001No36342831952629382040138166002No191916432024057040138167001No2639212069339030040138168001No39263019711119367040138168002No2378199952809133040138168003No171115602789060040138169011No701596350070040138169012No4210324598125028108040138169021No29342457298204050 | 0 | 13 | 171 |
| 040138164023 No 2422 1947 97 16 0 268 040138165011 No 2455 2041 99 33 12 129 040138165021 No 1002 703 286 0 24 22 040138165021 No 1002 703 286 0 24 22 040138165022 No 1434 1134 300 73 0 173 040138166001 No 3634 2831 952 62 9 382 040138166002 No 1919 1643 202 4 0 57 040138167001 No 2639 2120 693 39 0 30 040138168001 No 3926 3019 711 119 3 67 040138168002 No 2378 1999 528 0 9 133 040138168003 No 1711 1560 <t< td=""><td>0</td><td>14</td><td>77</td></t<> | 0 | 14 | 77 |
| 040138165011No24552041993312129040138165021No100270328602422040138165022No14341134300730173040138166001No36342831952629382040138166002No191916432024057040138167001No2639212069339030040138168001No39263019711119367040138168002No2378199952809133040138168003No171115602789060040138169011No701596350070040138169012No4210324598125028108040138169021No29342457298204050 | 0 | 0 | 0 |
| 040138165021No100270328602422040138165022No14341134300730173040138166001No36342831952629382040138166002No191916432024057040138166002No2639212069339030040138168001No2639212069339030040138168002No2378199952809133040138168003No171115602789060040138169011No701596350070040138169012No4210324598125028108040138169021No29342457298204050 | 0 | 0 | 191 |
| 040138165022No14341134300730173040138166001No36342831952629382040138166002No191916432024057040138167001No2639212069339030040138168001No39263019711119367040138168002No2378199952809133040138168003No171115602789060040138169011No701596350070040138169012No4210324598125028108040138169021No29342457298204050 | 0 | 100 | 140 |
| 040138166001No36342831952629382040138166002No191916432024057040138167001No2639212069339030040138168001No39263019711119367040138168002No2378199952809133040138168003No171115602789060040138169011No701596350070040138169012No4210324598125028108040138169021No29342457298204050 | 0 | 115 | 138 |
| 040138166002No191916432024057040138167001No2639212069339030040138168001No392630197111119367040138168002No2378199952809133040138168003No171115602789060040138169011No701596350070040138169012No4210324598125028108040138169021No29342457298204050 | 0 | 20 | 34 |
| 040138167001 No 2639 2120 693 39 0 30 040138168001 No 3926 3019 711 119 3 67 040138168002 No 2378 1999 528 0 9 133 040138168003 No 1711 1560 278 90 6 0 040138169011 No 701 596 35 0 0 70 040138169012 No 4210 3245 981 250 28 108 040138169021 No 2934 2457 298 204 0 50 | 0 | 69 | 281 |
| 040138168001No39263019711119367040138168002No2378199952809133040138168003No171115602789060040138169011No701596350070040138169012No4210324598125028108040138169021No29342457298204050 | 0 | 135 | 80 |
| 040138168002 No 2378 1999 528 0 9 133 040138168003 No 1711 1560 278 90 6 0 040138168003 No 1711 1560 278 90 6 0 040138169011 No 701 596 35 0 0 70 040138169012 No 4210 3245 981 250 28 108 040138169021 No 2934 2457 298 204 0 50 | 0 | 9 | 441 |
| 040138168003 No 1711 1560 278 90 6 0 040138169011 No 701 596 35 0 0 70 040138169012 No 4210 3245 981 250 28 108 040138169021 No 2934 2457 298 204 0 50 | 0 | 24 | 694 |
| 040138169011 No 701 596 35 0 0 70 040138169012 No 4210 3245 981 250 28 108 040138169021 No 2934 2457 298 204 0 50 | 0 | 18 | 219 |
| 040138169012 No 4210 3245 981 250 28 108 040138169021 No 2934 2457 298 204 0 50 | 0 | 12 | 43 |
| 040138169021 No 2934 2457 298 204 0 50 | 0 | 0 | 35 |
| | 0 | 295 79 | 284 |
| 040138169031 NO 1629 1095 289 193 0 0 | 0 | | 144 341 |
| 040138169032 No 2082 1668 255 23 25 112 | 0 | 0 | 254 |
| 040138169032 NO 2082 1666 233 23 23 112 040138169041 No 1137 901 66 61 0 93 | 0 | 43 | 39 |
| 040138105041 NO 1137 301 00 01 0 33 040138169042 No 2517 2155 458 0 0 38 | 0 | 129 | 195 |
| Odd138100042 No 2517 2133 438 0 0 38 040138170001 No 1787 1292 620 33 0 51 | 0 | 125 | 399 |
| 040136170002 No 2091 1830 80 36 0 152 | 0 | 0 | |
| 040138171011 No 936 842 74 32 0 42 | 0 | 0 | |
| 040138171012 No 2174 1597 345 52 0 48 | 0 | 209 | 268 |
| 040138171021 No 932 367 0 0 73 0 | 0 | 16 | 476 |
| 040138171022 No 1714 1230 405 89 44 82 | 0 | 244 | 25 |
| 040138171023 No 1341 1254 101 43 0 0 | 0 | 23 | 21 |
| 040138171031 No 1272 983 79 54 0 14 | 12 | 12 | 197 |
| 040138171032 Yes 1222 856 552 26 8 7 | 0 | 11 | 314 |
| 040138171033 No 3272 1808 324 326 14 14 | 304 | 224 | 582 |
| 040138172001 No 1413 1034 396 0 11 0 | 0 | 174 | 194 |
| 040138172002 No 2351 1790 381 0 0 18 | 0 | 44 | 499 |
| 040138172003 No 903 892 77 0 0 0 | 0 | 2 | 9 |
| 040138172004 Yes 1651 1157 656 0 13 14 | 0 | 57 | 410 |
| 040138172005 Yes 2104 1446 758 353 0 0 | 0 | 42 | 263 |
| 040138173001 No 1794 1754 0 40 0 0 | 0 | 0 | |
| 040138173002 No 1597 1576 51 0 0 21 | 0 | 0 | |
| 040138173003 No 1989 1989 33 0 0 0 | 0 | 0 | |
| 040138174001 No 1422 1360 0 31 23 0 | 0 | 0 | |
| 040138174002 No 1489 1326 48 39 25 9 | 0 | 8 | |
| 040138175001 No 1345 1310 67 10 9 0 | 0 | 0 | |
| 040138175002 No 1369 1300 24 9 0 17 | 0 | 8 | |
| 040138176001 No 2251 1825 306 42 5 83 | 0 | 51 | 245 |
| 040138176002 Yes 225 207 150 0 0 0 | 0 | 0 | 18 |

| | Minority | | | | | | | | | |
|--------------|---------------|------------|-------|-------------|-------|----------|-------|----------|-------|----------|
| | Above Average | Total | | Hispanic or | | American | | Native | | |
| GEO ID | %? | Population | White | Latino | Black | Indian | Asian | Hawaiian | Other | TwoRaces |
| 040138176003 | No | 3593 | 2445 | 494 | 194 | 43 | 168 | 0 | 332 | 411 |
| 040139407001 | Yes | 24 | 0 | 0 | 0 | 24 | 0 | 0 | 0 | (|
| 040139410001 | Yes | 2968 | 101 | 477 | 6 | 2348 | 63 | 27 | 92 | 331 |
| 040139410002 | Yes | 17 | 11 | 8 | 0 | 1 | 0 | 0 | 5 | C |
| 040139411001 | Yes | 31 | 0 | 0 | 0 | 0 | 31 | 0 | 0 | C |
| 040139412001 | Yes | 1006 | 112 | 201 | 3 | 769 | 13 | 0 | 9 | 100 |
| 040139413001 | Yes | 1623 | 53 | 532 | 0 | 1310 | 0 | 0 | 17 | 243 |
| 040139413002 | Yes | 740 | 33 | 44 | 0 | 707 | 0 | 0 | 0 | C |
| 040139413003 | No | 1280 | 1184 | 106 | 20 | 48 | 0 | 0 | 15 | 13 |
| 040139413004 | Yes | 2306 | 50 | 374 | 1 | 1960 | 0 | 0 | 52 | 243 |
| 040139801001 | No | 0 | 0 | 0 | 0 | 0 | 0 | 0 | 0 | C |
| 040139804001 | Yes | 13 | 6 | 4 | 2 | 3 | 0 | 0 | 2 | C |
| 040139805001 | No | 0 | 0 | 0 | 0 | 0 | 0 | 0 | 0 | C |
| 040139807001 | No | 0 | 0 | 0 | 0 | 0 | 0 | 0 | 0 | C |
| 040139809001 | No | 315 | 315 | 82 | 0 | 0 | 0 | 0 | 0 | 0 |
| 040139810001 | Yes | 580 | 366 | 170 | 78 | 22 | 0 | 0 | 71 | 43 |

| 670 ID | Minority Above Average | Total | 14/1 ** | Hispanic or | D / | American | A.: | Native | 01 | T. 0 |
|------------------------------|---------------------------|------------------|----------------|--------------|--------------|----------|--------------|----------|-------|----------|
| GEO ID | %? | Population | White | Latino | Black | Indian | Asian | Hawaiian | Other | TwoRaces |
| 040130101021 | No | 100.0% | 99.7% | 30.1% | 0.3% | 0.0% | 0.0% | 0.0% | 0.0% | 0.0% |
| 040130101022 | No | 100.0% | 89.5% | 4.9% | 1.7% | 0.0% | 0.0% | 0.0% | 0.7% | 8.1% |
| 040130101023 | No | 100.0% | 96.0% | 1.5% | 0.0% | 0.0% | 1.7% | 0.0% | 0.0% | 2.4% |
| 040130101031 040130101032 | No | 100.0% | 98.6% 98.8% | 0.5% | 0.0% | 0.0% | 0.0% | 0.0% | 0.0% | 1.4% |
| | No | 100.0% | | 5.6% | 0.5% | 0.0% | 5.2% | 0.0% | 0.0% | 0.7% |
| 040130101041 040130101042 | No No | 100.0% 100.0% | 91.2% 95.4% | 0.0% | 0.0% | 0.0% | 0.0% | 0.0% | 0.0% | 3.7% |
| 040130101042 | No | 100.0% | 100.0% | 0.0% | 0.0% | 0.0% | 0.0% | 0.0% | 0.0% | 0.0% |
| 040130101043 | No | 100.0% | 94.6% | 3.0% | 1.6% | 0.0% | 1.6% | 0.0% | 0.0% | 1.9% |
| 040130304011 | No | 100.0% | 100.0% | 1.8% | 0.0% | 0.0% | 0.0% | 0.0% | 0.2% | 0.0% |
| 040130304012 | No | 100.0% | 86.2% | 0.8% | 0.0% | 0.0% | 4.1% | 0.0% | 0.0% | 9.7% |
| 040130304013 | No | 100.0% | 97.5% | 1.1% | 0.0% | 0.0% | 0.0% | 0.0% | 0.0% | 2.5% |
| 040130304022 | No | 100.0% | 93.9% | 6.3% | 0.0% | 1.3% | 3.5% | 0.0% | 0.0% | 1.3% |
| 040130304023 | No | 100.0% | 92.6% | 2.9% | 0.0% | 0.0% | 0.0% | 0.0% | 1.8% | 5.6% |
| 040130405021 | No | 100.0% | 96.1% | 0.0% | 1.6% | 2.3% | 0.0% | 0.0% | 0.0% | 0.0% |
| 040130405022 | No | 100.0% | 100.0% | 8.1% | 0.0% | 0.0% | 0.0% | 0.0% | 0.0% | 0.0% |
| 040130405023 | No | 100.0% | 99.6% | 19.5% | 0.0% | 0.0% | 0.0% | 0.0% | 0.0% | 0.4% |
| 040130405024 | No | 100.0% | 100.0% | 6.3% | 0.0% | 0.0% | 0.0% | 0.0% | 0.0% | 0.0% |
| 040130405025 | No | 100.0% | 96.0% | 0.5% | 1.1% | 0.6% | 0.0% | 0.0% | 0.5% | 1.8% |
| 040130405061 | No | 100.0% | 95.3% | 1.1% | 0.0% | 0.0% | 0.1% | 0.0% | 3.8% | 0.8% |
| 040130405062 | No | 100.0% | 100.0% | 0.0% | 0.0% | 0.0% | 0.0% | 0.0% | 0.0% | 0.0% |
| 040130405063 | No | 100.0% | 98.6% | 1.4% | 0.0% | 0.0% | 0.0% | 0.0% | 1.4% | 0.0% |
| 040130405064 | No | 100.0% | 94.5% | 2.7% | 0.0% | 0.0% | 2.8% | 0.0% | 0.0% | 2.7% |
| 040130405071 | No | 100.0% | 97.0% | 0.3% | 1.4% | 0.0% | 1.3% | 0.0% | 0.0% | 0.3% |
| 040130405072 | No | 100.0% | 92.3% | 2.7% | 2.4% | 0.0% | 2.4% | 0.0% | 0.0% | 2.9% |
| 040130405073 | No | 100.0% | 87.0% | 3.0% | 3.1% | 0.9% | 1.6% | 0.0% | 3.0% | 4.3% |
| 040130405074 | No | 100.0% | 96.6% | 1.0% | 0.8% | 0.7% | 0.0% | 0.0% | 1.0% | 0.8% |
| 040130405075 | No | 100.0% | 90.4% | 0.0% | 0.0% | 0.0% | 4.2% | 0.0% | 0.0% | 5.3% |
| 040130405121 | No | 100.0% | 94.8% | 0.8% | 0.5% | 0.0% | 1.8% | 0.0% | 0.0% | 3.0% |
| 040130405131 | No | 100.0% | 97.1% | 1.6% | 0.8% | 0.0% | 0.6% | 0.0% | 0.0% | 1.5% |
| 040130405132 | No | 100.0% | 99.5% | 1.3% | 0.5% | 0.0% | 0.0% | 0.0% | 0.0% | 0.0% |
| 040130405141 | No | 100.0% | 98.4% | 0.5% | 0.0% | 0.0% | 1.1% | 0.0% | 0.5% | 0.0% |
| 040130405142 | No | 100.0% | 95.1% | 2.1% | 1.5% | 0.7% | 1.8% | 0.0% | 0.0% | 1.0% |
| 040130405151 | No | 100.0% | 92.1% | 17.7% | 0.0% | 4.5% | 0.0% | 0.0% | 0.7% | 2.7% |
| 040130405152 | No | 100.0% | 81.9% | 6.7% | 1.8% | 1.1% | 1.1% | 0.0% | 0.0% | 14.2% |
| 040130405161 | No | 100.0% | 95.5% | 2.9% | 2.8% | 0.0% | 0.0% | 0.0% | 0.0% | 1.7% |
| 040130405162 | No | 100.0% | 97.5% | 0.0% | 0.0% | 0.0% | 2.5% | 0.0% | 0.0% | 0.0% |
| 040130405163 | No | 100.0% | 83.7% | 32.8% | 0.1% | 0.0% | 1.0% | 0.3% | 7.1% | 7.8% |
| 040130405164 | No | 100.0% | 92.0% | 4.8% | 0.0% | 1.4% | 0.0% | 0.0% | 4.7% | 2.0% |
| 040130405165 | No | 100.0% | 100.0% | 0.0% | 0.0% | 0.0% | 0.0% | 0.0% | 0.0% | 0.0% |
| 040130405221 | No | 100.0% | 96.6% | 2.0% | 0.0% | 0.0% | 1.3% | 0.0% | 0.0% | 2.1% |
| 040130405222 | No | 100.0% | 98.8% | 2.2% | 0.0% | 0.0% | 0.0% | 0.0% | 0.0% | 1.2% |
| 040130405223 | No | 100.0% | 97.5% | 1.9% | 1.7% | 0.0% | 0.0% | 0.0% | 0.0% | 0.8% |
| 040130405231 040130405232 | No | 100.0% | 91.8% | 1.2% | 1.4% | 0.0% | 1.5% 0.9% | 0.0% | 5.2% | 0.1% |
| 040130405232 | No No | 100.0% 100.0% | 95.6% 90.4% | 2.1% 6.2% | 1.2% 2.3% | 0.0% | 1.3% | 0.0% | 0.0% | 2.3% |
| 040130405251 | No | 100.0% | 90.4% | 2.1% | 0.0% | 0.0% | 1.3% | 0.0% | 0.0% | 1.2% |
| 040130405251 | No | 100.0% | 97.0% | 4.4% | 0.6% | 0.0% | 1.2% | 0.0% | 0.0% | 0.0% |
| 040130405261 | No | 100.0% | 98.0% | 2.2% | 0.8% | 0.0% | 0.7% | 0.0% | 0.0% | 0.5% |
| 040130405262 | No | 100.0% | 95.1% | 2.1% | 0.6% | 0.0% | 1.1% | 0.0% | 1.4% | 1.8% |
| 040130405271 | No | 100.0% | 99.5% | 0.0% | 0.0% | 0.0% | 0.5% | 0.0% | 0.0% | 0.0% |
| 040130405272 | No | 100.0% | 92.5% | 1.4% | 0.0% | 0.0% | 0.7% | 0.0% | 3.6% | 3.2% |
| 040130405273 | No | 100.0% | 77.6% | 18.3% | 0.6% | 0.9% | 7.7% | 0.3% | 3.5% | 9.4% |
| 040130405281 | No | 100.0% | 92.1% | 0.0% | 4.7% | 0.0% | 0.0% | 0.0% | 0.0% | 3.2% |
| 040130405282 | No | 100.0% | 100.0% | 0.0% | 0.0% | 0.0% | 0.0% | 0.0% | 0.0% | 0.0% |
| 040130405283 | No | 100.0% | 100.0% | 0.0% | 0.0% | 0.0% | 0.0% | 0.0% | 0.0% | 0.0% |
| 040130405284 | No | 100.0% | 78.3% | 15.5% | 6.2% | 0.0% | 0.0% | 0.0% | 0.0% | 15.5% |
| 040130405285 | No | 100.0% | 88.6% | 4.6% | 2.2% | 0.0% | 4.5% | 0.0% | 1.1% | 3.6% |
| 040130405286 | No | 100.0% | 97.2% | 2.5% | 0.0% | 0.0% | 2.6% | 0.0% | 0.0% | 0.1% |
| 040130405291 | No | 100.0% | 95.8% | 0.0% | 0.0% | 1.3% | 1.0% | 0.0% | 0.0% | 1.9% |
| 040130405292 | No | 100.0% | 96.6% | 0.7% | 1.5% | 1.3% | 0.0% | 0.6% | 0.0% | 0.0% |
| 040130405293 | No | 100.0% | 95.5% | 1.7% | 1.9% | 0.0% | 1.6% | 0.0% | 0.0% | 1.1% |

| | Minority | Total | | llisnanis ar | | American | | Notivo | | |
|------------------------------|---------------------|-------------------------|-----------------------|-----------------------|---------------------|---------------------|---------------------|---------------------|----------------------|-----------------------|
| GEO ID | Above Average %? | Total Population | White | Hispanic or Latino | Black | American Indian | Asian | Native Hawaiian | Other | TwoRaces |
| 040130405301 | Yes | 100.0% | 61.8% | 35.1% | 2.2% | 9.2% | 3.5% | 0.0% | 11.2% | 12.0% |
| 040130405302 | No | 100.0% | 82.6% | 11.3% | 6.2% | 0.0% | 4.0% | 0.0% | 1.5% | 5.8% |
| 040130405311 | No | 100.0% | 68.2% | 6.1% | 13.5% | 0.0% | 1.6% | 0.0% | 0.0% | 16.6% |
| 040130405312 | No | 100.0% | 93.9% | 4.8% | 0.0% | 0.0% | 0.3% | 0.0% | 0.0% | 5.8% |
| 040130405313 | No | 100.0% | 89.2% | 6.1% | 4.7% | 0.0% | 0.0% | 0.0% | 6.1% | 0.0% |
| 040130405314 | No | 100.0% | 97.8% | 5.4% | 2.2% | 0.0% | 0.0% | 0.0% | 0.0% | 0.0% |
| 040130405321 | No | 100.0% | 77.5% | 22.5% | 0.0% | 0.0% | 0.0% | 0.0% | 7.5% | 15.0% |
| 040130405322 | No | 100.0% | 82.3% | 9.5% | 1.0% | 0.0% | 2.7% | 0.0% | 0.0% | 14.0% |
| 040130405323 | No | 100.0% | 83.8% | 8.1% | 8.7% | 0.0% | 1.6% | 0.0% | 0.8% | 5.1% |
| 040130405331 | No | 100.0% | 78.4% | 20.8% | 5.3% | 0.0% | 5.2% | 0.0% | 2.6% | 8.4% |
| 040130405341 | No | 100.0% | 97.7% | 0.0% | 1.2% | 0.0% | 0.0% | 0.0% | 0.0% | 1.1% |
| 040130405342 | No | 100.0% | 93.9% | 1.7% | 0.6% | 0.0% | 1.5% | 0.0% | 0.0% | 3.9% |
| 040130405351 | No | 100.0% | 89.3% | 13.1% | 1.9% | 0.9% | 2.5% | 0.0% | 0.0% | 5.4% |
| 040130405352 | No | 100.0% | 89.5% | 16.1% | 2.5% | 0.0% | 0.0% | 0.0% | 0.0% | 8.0% |
| 040130405353 | No | 100.0% | 91.9% | 11.5% | 0.0% | 0.3% | 2.1% | 0.0% | 0.0% | 5.6% |
| 040130405354 | No | 100.0% | 100.0% | 0.0% | 0.0% | 0.0% | 0.0% | 0.0% | 0.0% | 0.0% |
| 040130405361 | No | 100.0% | 84.8% | 8.0% | 1.6% | 0.0% | 8.2% | 0.0% | 0.4% | 5.0% |
| 040130405362 | No | 100.0% | 84.7% | 11.6% | 7.7% | 0.5% | 3.0% | 0.0% | 2.0% | 2.0% |
| 040130405371 | No | 100.0% | 77.7% | 4.8% | 11.7% | 0.0% | 4.0% | 0.0% | 0.3% | 6.3% |
| 040130405381 040130405382 | Yes | 100.0% 100.0% | 70.5% 64.9% | 37.7% 7.4% | 0.0% 4.0% | 0.0% 0.0% | 0.0% 2.9% | 0.0% 0.0% | 1.7% 16.5% | 27.8% 11.8% |
| 040130405382 | No No | 100.0% | 87.1% | 6.7% | 4.0% | 0.0% | 7.6% | 0.0% | 2.6% | 2.7% |
| 040130405391 | No | 100.0% | 45.6% | 1.6% | 21.7% | 0.0% | 0.0% | 0.0% | 32.7% | 0.0% |
| 040130405392 | No | 100.0% | 77.3% | 6.4% | 7.6% | 0.0% | 9.1% | 0.0% | 0.0% | 6.0% |
| 040130405393 | No | 100.0% | 86.4% | 2.8% | 3.9% | 0.0% | 0.0% | 0.0% | 0.0% | 9.7% |
| 040130405394 | No | 100.0% | 92.1% | 15.9% | 0.0% | 0.0% | 1.0% | 0.0% | 3.7% | 3.2% |
| 040130405395 | No | 100.0% | 84.9% | 15.1% | 0.0% | 0.0% | 0.0% | 0.0% | 0.0% | 15.1% |
| 040130405396 | No | 100.0% | 95.7% | 2.0% | 0.0% | 0.8% | 0.2% | 0.0% | 0.0% | 3.3% |
| 040130405401 | No | 100.0% | 66.5% | 21.8% | 0.0% | 0.0% | 0.0% | 0.0% | 0.0% | 33.5% |
| 040130405402 | No | 100.0% | 72.3% | 27.2% | 4.0% | 0.0% | 0.0% | 0.0% | 15.8% | 8.0% |
| 040130405403 | Yes | 100.0% | 58.5% | 75.4% | 3.2% | 0.0% | 0.0% | 0.0% | 2.2% | 36.1% |
| 040130405411 | No | 100.0% | 72.3% | 25.4% | 0.0% | 0.0% | 0.0% | 0.0% | 13.2% | 14.5% |
| 040130405412 | No | 100.0% | 89.9% | 14.7% | 0.0% | 2.4% | 0.8% | 0.0% | 1.3% | 5.6% |
| 040130405413 | No | 100.0% | 77.0% | 24.7% | 1.1% | 4.0% | 1.1% | 0.0% | 5.8% | 11.0% |
| 040130506031 | No | 100.0% | 79.8% | 40.8% | 0.2% | 1.1% | 0.0% | 0.0% | 15.0% | 3.9% |
| 040130506032 | No | 100.0% | 79.8% | 37.2% | 0.7% | 1.1% | 0.1% | 0.1% | 3.7% | 14.4% |
| 040130506033 | Yes | 100.0% | 64.6% | 39.2% | 0.0% | 0.0% | 0.0% | 0.0% | 8.0% | 27.4% |
| 040130506034 | No | 100.0% | 80.5% | 39.4% | 0.8% | 0.0% | 0.0% | 0.0% | 15.8% | 2.9% |
| 040130506041 | No | 100.0% | 82.7% | 35.6% | 0.0% | 0.4% | 0.6% | 0.0% | 6.0% | 10.3% |
| 040130506042 | No | 100.0% | 79.0% | 28.0% | 0.4% | 1.0% | 1.7% | 0.0% | 10.1% | 7.8% |
| 040130506091 | No | 100.0% | 93.7% | 3.9% | 4.8% | 0.0% | 0.0% | 0.0% | 0.0% | 1.5% |
| 040130506092 | Yes | 100.0% | 65.2% | | 1.2% | 0.0% | 5.3% | 0.0% | 15.9% | 12.3% |
| 040130506093 | No | 100.0% | 100.0% | 0.0% | 0.0% | 0.0% | 0.0% | 0.0% | 0.0% | 0.0% |
| 040130506094 | Yes | 100.0% | 60.6% | | 0.0% | 0.0% | 0.0% | 0.2% | 20.9% | 18.4% |
| 040130506111 | Yes | 100.0% | 38.8% | 64.8% | 0.0% | 0.0% | 0.0% | 0.0% | 5.0% | 56.1% |
| 040130506112 | Yes | 100.0% | 76.5% | | 0.0% | 0.0% | 0.0% | 1.0% | 14.2% | 8.3% |
| 040130506113 040130506114 | Yes Yes | 100.0% 100.0% | 49.3% 70.9% | 52.8% 47.0% | 4.2% 8.3% | 2.0% 1.2% | 0.8% 0.0% | 0.4% 4.6% | 26.4% 10.8% | 16.8% 4.2% |
| 040130506115 | Yes | 100.0% | 100.0% | 47.0% 86.5% | 0.0% | 0.0% | 0.0% | 0.0% | 0.0% | 0.0% |
| 040130506121 | Yes | 100.0% | 64.2% | | 10.3% | 6.8% | 0.0% | 0.0% | 13.9% | 4.9% |
| 040130506122 | Yes | 100.0% | 50.3% | 59.9% | 6.9% | 0.0% | 1.3% | 0.0% | 18.8% | 22.7% |
| 040130506122 | Yes | 100.0% | 75.5% | 71.7% | 0.0% | 1.1% | 0.0% | 0.0% | 14.0% | 9.3% |
| 040130506131 | Yes | 100.0% | 75.5% | 62.5% | 0.0% | 0.0% | 0.0% | 0.0% | 14.9% | 10.6% |
| 040130506132 | No | 100.0% | 82.1% | 14.2% | 0.0% | 0.0% | 0.2% | 0.0% | 9.6% | 8.0% |
| 040130506132 | Yes | 100.0% | 70.0% | 67.7% | 11.2% | 0.3% | 0.2% | 0.0% | 10.0% | 8.5% |
| 040130506141 | Yes | 100.0% | 54.0% | 68.5% | 5.2% | 0.0% | 0.0% | 0.0% | 28.6% | 12.2% |
| 040130506142 | Yes | 100.0% | 41.6% | 58.4% | 0.0% | 0.0% | 0.0% | 0.0% | 46.8% | 11.6% |
| 040130506143 | Yes | 100.0% | 55.2% | | 8.3% | 0.0% | 1.5% | 0.0% | 29.4% | 5.5% |
| 040130506151 | Yes | 100.0% | 63.9% | 66.8% | 5.2% | 0.0% | 0.6% | 0.0% | 9.4% | 21.0% |
| 040130506152 | Yes | 100.0% | 71.5% | 43.1% | 4.0% | 1.1% | 0.0% | 0.0% | 7.1% | 16.4% |
| 040130506161 | Yes | 100.0% | 52.3% | | 3.5% | 11.2% | 3.5% | 0.0% | 14.0% | 15.4% |
| 040130506162 | Yes | 100.0% | 57.5% | | 7.1% | 0.0% | 0.0% | 0.0% | 33.5% | 1.9% |

| 050 10 | Minority Above Average | Total | 14/1-11 | Hispanic or | pla d | American | | Native | | |
|------------------------------|---------------------------|------------------|-----------------------|-----------------------|---------------------|--------------|---------------------|--------------|----------------------|----------------|
| GEO ID | %? | Population | White | Latino | Black | Indian | Asian | Hawaiian | Other | TwoRaces |
| 040130506171 | Yes | 100.0% | 53.3% | 49.8% | 14.4% | 1.2% | 13.9% | 0.0% | 10.4% | 6.7% |
| 040130506172 | Yes | 100.0% | 56.3% | 36.8% | 18.3% | 2.5% | 8.1% | 0.0% | 6.6% | 8.2% |
| 040130506173 | Yes | 100.0% 100.0% | 83.2% 55.7% | 52.7% 41.7% | 2.5% 0.5% | 0.0% 0.0% | 0.0% | 0.0% 0.0% | 11.5% 25.9% | 2.8% |
| 040130506174 040130506181 | Yes Yes | 100.0% | 37.4% | 41.7% 61.1% | 0.5% | 0.5% | 0.0% 3.1% | 0.0% | 25.9% 0.0% | 18.0% 58.5% |
| 040130506181 | No | 100.0% | 82.3% | 20.8% | 1.1% | 0.3% | 3.7% | 0.0% | 5.1% | 7.4% |
| 040130506182 | Yes | 100.0% | 51.3% | 64.2% | 0.1% | 0.4% | 0.0% | 0.0% | 12.5% | 36.1% |
| 040130506192 | Yes | 100.0% | 57.5% | 44.8% | 1.0% | 0.0% | 1.1% | 0.0% | 22.3% | 18.2% |
| 040130506193 | No | 100.0% | 89.2% | 4.9% | 1.0% | 0.0% | 3.1% | 0.0% | 0.0% | 6.8% |
| 040130506194 | Yes | 100.0% | 68.9% | 47.4% | 0.0% | 0.0% | 0.0% | 0.0% | 30.0% | 1.2% |
| 040130506201 | No | 100.0% | 65.9% | 23.2% | 2.1% | 0.0% | 2.3% | 0.0% | 0.9% | 28.8% |
| 040130506202 | No | 100.0% | 89.0% | 31.3% | 0.0% | 0.0% | 0.0% | 0.0% | 0.0% | 11.0% |
| 040130506203 | Yes | 100.0% | 62.6% | 43.8% | 1.2% | 0.0% | 1.7% | 0.0% | 22.8% | 11.8% |
| 040130506211 | No | 0.0% | 0.0% | 0.0% | 0.0% | 0.0% | 0.0% | 0.0% | 0.0% | 0.0% |
| 040130506212 | No | 0.0% | 0.0% | 0.0% | 0.0% | 0.0% | 0.0% | 0.0% | 0.0% | 0.0% |
| 040130506213 | Yes | 100.0% | 54.2% | 43.4% | 11.8% | 0.0% | 0.0% | 0.0% | 4.1% | 29.9% |
| 040130506214 | Yes | 100.0% | 60.3% | 54.4% | 0.7% | 2.6% | 0.0% | 0.0% | 15.3% | 21.0% |
| 040130506215 | Yes | 100.0% | 44.5% | 35.6% | 18.2% | 6.9% | 0.6% | 0.0% | 12.6% | 17.3% |
| 040130507011 | Yes | 100.0% | 74.4% | 56.9% | 0.0% | 0.0% | 0.0% | 0.0% | 18.3% | 7.2% |
| 040130507012 | Yes | 100.0% | 63.7% | 31.3% | 9.4% | 2.2% | 3.4% | 0.0% | 5.9% | 15.4% |
| 040130507013 | Yes | 100.0% | 54.6% | 55.3% | 5.5% | 0.0% | 1.1% | 0.0% | 21.9% | 16.9% |
| 040130507021 | Yes | 100.0% | 69.7% | 49.7% | 2.3% | 0.0% | 0.0% | 0.0% | 19.4% | 8.6% |
| 040130507022 | Yes | 100.0% | 65.9% | 66.5% | 4.0% | 6.9% | 1.6% | 0.0% | 18.6% | 3.0% |
| 040130507023 | Yes | 100.0% | 59.7% | 46.7% | 3.0% | 1.7% | 0.0% | 0.0% | 20.7% | 14.9% |
| 040130507024 | Yes | 100.0% | 47.2% | 87.4% | 7.1% | 12.3% | 0.0% | 0.0% | 33.4% | 0.0% |
| 040130608011 | Yes | 100.0% | 26.8% | 77.9% | 3.0% | 3.9% | 1.2% | 0.0% | 12.4% | 52.7% |
| 040130608012 | Yes | 100.0% | 44.8% | 76.5% | 5.0% | 0.5% | 0.0% | 0.0% | 6.0% | 43.6% |
| 040130608013 | Yes | 100.0% | 73.8% | 88.6% | 0.1% | 0.0% | 1.4% | 0.0% | 17.6% | 7.1% |
| 040130608014 | No | 100.0% | 89.1% | 4.7% | 5.3% | 0.0% | 0.0% | 0.0% | 0.0% | 5.7% |
| 040130608015 | Yes | 100.0% | 43.2% | 95.9% | 0.0% | 0.5% | 0.0% | 0.0% | 26.8% | 29.4% |
| 040130608021 | No | 100.0% | 80.3% | 22.6% | 12.3% | 0.0% | 0.0% | 0.0% | 2.2% | 5.1% |
| 040130608022 | Yes | 100.0% | 50.4% | 48.9% | 4.7% | 0.2% | 0.5% | 4.0% | 7.6% | 32.5% |
| 040130609011 | Yes | 100.0% | 45.3% | 51.2% | 0.0% | 5.1% | 3.6% | 0.0% | 14.4% | 31.6% |
| 040130609012 | Yes | 100.0% | 34.3% | 37.7% | 14.1% | 0.0% | 4.5% | 7.7% | 18.8% | 20.6% |
| 040130609013 | Yes | 100.0% | 57.4% | 48.4% | 16.7% | 0.0% | 0.1% | 0.0% | 4.6% | 21.2% |
| 040130609021 | Yes | 100.0% | 62.3% | 37.4% | 27.4% | 0.8% | 0.0% | 0.0% | 1.6% | 8.0% |
| 040130609022 | Yes | 100.0% | 28.2% | 89.2% | 7.5% | 0.0% | 0.0% | 0.0% | 24.4% | 39.9% |
| 040130609023 | Yes | 100.0% | 26.0% | 93.4% | 0.0% | 0.0% | 0.0% | 0.0% | 25.0% | 49.0% |
| 040130609031 | Yes | 100.0% | 58.1% | 46.9% | 0.0% | 32.0% | 0.0% | 0.0% | 4.7% | 5.2% |
| 040130609032 | Yes | 100.0% | 16.9% | 97.5% | 0.8% | 0.0% | 0.0% | 0.0% | 44.5% | 37.8% |
| 040130609033 | Yes | 100.0% | 28.1% | 49.5% | 9.1% | 1.9% | 0.0% | 0.0% | 26.2% | 34.7% |
| 040130609034 040130609041 | No Yes | 100.0% 100.0% | 76.1% 41.7% | 29.7% 91.3% | 6.1% 0.0% | 0.0% | 2.3% 0.0% | 0.0% | 2.5% 34.9% | 13.0% 23.4% |
| 040130609041 | Yes | 100.0% | 64.5% | 41.6% | 6.8% | 3.1% | 0.0% | 0.0% | 11.6% | 13.9% |
| 040130609043 | Yes | 100.0% | 57.0% | 64.2% | 4.2% | 3.1% | 2.6% | 0.7% | 12.1% | 20.3% |
| 040130610101 | No | 100.0% | 73.2% | 35.5% | 1.5% | 0.0% | 3.5% | 0.0% | 6.9% | 15.0% |
| 040130610102 | No | 100.0% | 87.8% | 10.1% | 3.7% | 0.0% | 4.1% | 1.5% | 0.5% | 2.4% |
| 040130610103 | No | 100.0% | 76.1% | 21.0% | 0.5% | 0.4% | 5.0% | 0.0% | 2.9% | 15.0% |
| 040130610111 | Yes | 100.0% | 55.9% | 55.9% | 1.7% | 1.8% | 5.3% | 0.0% | 10.1% | 25.1% |
| 040130610112 | Yes | 100.0% | 36.4% | 40.8% | 7.3% | 16.6% | 13.5% | 0.0% | 4.9% | 21.3% |
| 040130610113 | Yes | 100.0% | 54.9% | 41.1% | 8.7% | 0.0% | 1.9% | 0.0% | 5.3% | 29.2% |
| 040130610131 | No | 100.0% | 61.6% | 17.1% | 19.6% | 0.0% | 7.9% | 0.0% | 3.0% | 7.9% |
| 040130610132 | No | 100.0% | 67.7% | 26.6% | 1.1% | 4.0% | 4.5% | 0.0% | 5.7% | 17.0% |
| 040130610141 | Yes | 100.0% | 65.5% | 35.5% | 1.1% | 3.8% | 3.5% | 0.0% | 5.5% | 20.6% |
| 040130610142 | Yes | 100.0% | 33.5% | 53.8% | 15.6% | 0.0% | 0.0% | 0.7% | 18.1% | 32.1% |
| 040130610143 | Yes | 100.0% | 61.5% | 37.7% | 0.0% | 0.0% | 3.1% | 0.0% | 24.4% | 10.9% |
| 040130610151 | No | 100.0% | 77.0% | 31.7% | 9.1% | 0.0% | 0.0% | 0.0% | 5.2% | 8.7% |
| 040130610152 | Yes | 100.0% | 52.7% | 23.1% | 26.8% | 0.0% | 2.6% | 0.0% | 14.3% | 3.6% |
| 040130610153 | Yes | 100.0% | 61.8% | 61.3% | 2.7% | 3.9% | 1.6% | 0.4% | 14.7% | 14.8% |
| 040130610171 | Yes | 100.0% | 63.8% | 33.4% | 10.6% | 5.0% | 1.3% | 0.0% | 9.9% | 9.3% |
| 040130610181 | No | 100.0% | 94.2% | 1.6% | 3.9% | 0.0% | 0.0% | 0.0% | 1.2% | 0.7% |
| 040130610182 | No | 100.0% | 88.5% | 1.8% | 6.3% | 0.0% | 3.4% | 0.0% | 0.0% | 1.8% |

| 040130610203 040130610211 040130610241 040130610261 040130610262 040130610263 040130610271 040130610272 040130610273 040130610274 040130610274 040130610274 040130610274 040130610291 040130610292 040130610294 040130610311 040130610312 040130610313 040130610314 040130610315 040130610317 040130610318 040130610317 040130610318 040130610321 040130610323 040130610324 040130610333 040130610334 040130610341 040130610342 040130610343 040130610343 040130610343 040130610343 | %? No No Yes Yes Yes Yes Yo Yo No No | Population 100.0% 100.0% 100.0% 100.0% 100.0% 100.0% 100.0% 100.0% 100.0% 100.0% 100.0% 100.0% 100.0% 100.0% 100.0% 100.0% 100.0% 100.0% 100.0% 100.0% 100.0% 100.0% 100.0% 100.0% 100.0% 100.0% 100.0% 100.0% 100.0% 100.0% 100.0% 100.0% 100.0% 100.0% 100.0% 100.0% 100.0% 100.0% 100.0% 100.0% | White 89.4% 78.6% 54.9% 53.2% 65.5% 78.8% 83.2% 81.3% 92.7% 97.0% 74.1% 82.3% 91.1% 69.3% 86.5% 84.0% 65.5% 100.0% 64.3% 97.0% 78.6% 0.0% 87.2% 74.3% | Latino 7.8% 23.1% 22.3% 46.1% 38.1% 23.1% 23.1% 23.1% 34.8% 22.3% 38.3% 5.8% 18.6% 10.6% 12.3% 30.5% 8.2% 12.5% 12.0% 0.0% 22.9% 47.3% 26.8% 21.7% 0.0% | Black 1.8% 3.2% 1.8% 3.2% 17.5% 2.4% 9.5% 1.4% 4.8% 1.6% 5.3% 0.0% 2.7% 16.4% 14.7% 1.9% 8.8% 1.8% 7.3% 1.8% 7.3% 14.7% 0.0% 6.9% 0.0% 0.0% 9.8% 0.0% | Indian 0.0% 3.9% 1.7% 0.5% 0.3% 0.5% 0.3% 0.0% 0.0% 0.0% 0.0% 0.0% 0.0% 0.0% 0.0% 0.0% 0.0% 0.0% 0.0% 0.0% 0.0% 0.0% 0.0% 0.0% 0.0% 0.0% 0.0% 0.0% 0.0% 0.0% 0.0% 0.0% 0.0% 0.0% | Asian 0.0% 11.0% 0.0% 5.2% 0.1% 2.5% 0.4% 3.7% 0.0% 0.0% 0.0% 0.0% 0.0% 0.0% 0.0% 0 | Hawaiian 0.0% 0.0% 0.0% 0.0% 0.0% 0.0% 0.0% 0.0% 0.0% 0.0% 0.0% 0.0% 0.0% 0.0% 0.0% 0.0% 0.0% 0.0% 0.0% 0.0% 0.0% 0.0% | Other 0.0% 0.0% 0.0% 12.2% 2.9% 13.7% 14.5% 5.6% 1.6% 0.4% 0.3% 3.1% 2.0% 17.3% 1.6% 1.1% 1.7% 0.0% 4.3% 0.0% | TwoRaces 8.7% 3.3% 13.6% 33.0% 17.6% 15.1% 8.2% 13.2% 9.3% 1.0% 0.0% 0.0% 3.5% 4.5% 16.1% 0.0% 15.0% 1.5% |
|---------------------------------------------------------------------------------------------------------------------------------------------------------------------------------------------------------------------------------------------------------------------------------------------------------------------------------------------------------------------------------------------------------------------------------------------------------------------------------------------------------------------------------------------------------------------------------------------------------------------------------------------------------------------------------------------------------------------------------------------------------------------------------------------------------------------------------------------------------------------------------------------------------------------------------------------------------------------------------------------------------------------------------------------------------------------------------------------------------------------------------------------------------------------------------------------------------------------------------------------------------------------------------------------------------------------------------------------------------------------------------------------------------------------------------------------------------------------------------------------------------------------------------------------------------------------------------------------------------------------------------------------------------------------------------------------------------------------------------------------------------------------------------------------------------------------------------------------------------------------------------------------------------------------------------------------------------------------------------------------------------------------------------------------------------------------------------------------------------------------------------------------------------------------------------------------------------------------------------------------------------------------------------------------------------------------------------------------------------------------------------------------------------------------------------------------------------------------------------------------------------------------------------------------------------------------------------------------------------------------------------------------------------------------------------------------------------------------------------------------------------------------------------------------------------------------------------------------------------------------------------------------------------------------------------------------------------------------------------------------------------------------------------------------------------------------------------------------------------------------------------------------------------------------------------------------------------------------------------------------------------------------------------------------------------------------------------------------------------------------------------------------------------------------------------------------------------------------------------------------------------------------------------------------------------------------------------------------------------------------------------------------------------------------------------------------------------------------------------------------------------------------------------------------------------------------------------------------------------------------------|-----------------------------------------------------------------------------------------------------------------------------------------------------------------------------------------------------------------------------------------------------------------------------------------------------------------------------------------------------------------------------------------------------------------------------------------------------------------------------------------------------------------------------------------------------------------------------------------------------------------------------------------------------------------------------------------------|---------------------------------------------------------------------------------------------------------------------------------------------------------------------------------------------------------------------------------------------------------------------------------------------------------------------------------------------------------------------------------------------------------------------------------------------------------------------------------------------------------------------------------------------------------------------------------------------------------------------------------------------------------------------------------------------------------------------------------------------------------------------------------------------------------------------------------------------------------------------------------------------------------------------------------|-------------------------------------------------------------------------------------------------------------------------------------------------------------------------------------------------------------------------------|-------------------------------------------------------------------------------------------------------------------------------------------------------------------------------------------------------------------------------------------------------------------------------------------------------------------|----------------------------------------------------------------------------------------------------------------------------------------------------------------------------------|--------------------------------------------------------------------------------------------------------------------------------------------------------------------------------------------------------------------------------------------------------------------------------------------------------------------------------------------------------------------------------------------------------------------------------------------------------------------------------------------------------------------------------------------------------------------------------------------------------------------------------------------------------------------------------------------------------------------------------------------------------------------------------------------------------------------------------------------------------------------------------------------------------------------------------------------------------------------------------------------------------------------------------------------------------------------------------------------------------------------------------------------------------------------------------------------------------------------------------------------------------------------------------------------------------------------------------------------------------------------------------------------------------------------------------------------------------------------------------------------------------------------------------------------------------------------------------------------------------------------------------------------------------------------------------------------------------------------------------------------------------------------------------------------------------------------------------------------------------------------------------------------------------------------------------------------------------------------------------------------------------------------------------------------------------------------------------------------------------------------------------------------------------------------------------------------------------------------------------------------------------------------------------------------------------------------------------------------------------------------------------------------------------------------------------------------------------------------------------------------------------------------------------------------------------------------------------------------------------------------------------------------------------------------------------------------------------------------------------------------------------------------------------------------------------------------------------------|--------------------------------------------------------------------------------------------------------------------------------------------------------------|---------------------------------------------------------------------------------------------------------------------------------------------------------------------------------------------------------------------------------------------------------------------------------------------------------------------------------------------------------------------------------------------------------------------------------------------------------|-----------------------------------------------------------------------------------------------------------------------------------------------------------------------------------------------------------------------------------------------------------------------------------------------------------------------|-----------------------------------------------------------------------------------------------------------------------------------------------------------------------------------------------------------------------------------------------------------------------------------------------|
| 040130610201040130610202040130610203040130610211040130610241040130610261040130610262040130610271040130610273040130610274040130610274040130610274040130610274040130610274040130610273040130610274040130610274040130610294040130610294040130610294040130610311040130610313040130610314040130610315040130610317040130610317040130610317040130610321040130610321040130610323040130610324040130610331040130610333040130610344040130610345040130610341040130610342040130610343040130610343040130610343040130610343040130610343040130610343040130610343040130610343040130610343040130610343040130610343040130610344040130610345040130610354040130610354040130610354040130610354040130610354040130610354040130610354040130610354 | NoYesYesYesNoNoNoNoNoNoNoNoNoNoNoNoNoNoNoNoNoNoNoNoNoNoNoNoNoNoNoNoNoNoNoNoNoNoNoNoNoNoNoNoNoNo | 100.0% 100.0% 100.0% 100.0% 100.0% 100.0% 100.0% 100.0% 100.0% 100.0% 100.0% 100.0% 100.0% 100.0% 100.0% 100.0% 100.0% 100.0% 100.0% 100.0% 100.0% 100.0% 100.0% 100.0% 100.0% 100.0% 100.0% 100.0% 100.0% 100.0% 100.0% 100.0% 100.0% 100.0% 100.0% 100.0% 100.0% 100.0% 100.0% 100.0% 100.0% 100.0% 100.0% 100.0% 100.0% 100.0% 100.0% 100.0% 100.0% 100.0% 100.0% 100.0% 100.0% 100.0% 100.0% 100.0% 100.0% 100.0% 100.0% 100.0% 100.0% 100.0% 100.0% 100.0% 100.0% 100.0% 100.0% 100.0% 100.0% 100.0% 100.0% 100.0% 100.0% 100.0% 100.0% 100.0% 100.0% 100.0% 100.0% 100.0% 100.0% 100.0% 100.0% 100.0% 100.0% 100.0% 100.0% 100.0% 100.0% 100.0% 100.0% 100.0% 100.0% 100.0% 100.0% 100.0% 100.0% 100.0% 100.0% 100.0% 100.0% 100.0% 100.0% 100.0% 100.0% 100.0% 100.0% 100.0% 100.0% 100.0% 100.0% 100.0% 100.0% 100.0% 100.0% 100.0% 100.0% 100.0% 100.0% 100.0% 100.0% 100.0% 100.0% 100.0% 100.0% 100.0% 100.0% 100.0% | 78.6% 54.9% 59.8% 65.5% 78.8% 83.2% 81.3% 92.7% 97.0% 74.1% 82.3% 91.1% 69.3% 86.5% 84.0% 65.5% 100.0% 64.3% 91.3% 97.0% 78.6% 0.0% 87.2% | 23.1% 22.3% 46.1% 38.1% 23.1% 34.8% 22.3% 38.3% 5.8% 18.6% 10.6% 10.6% 12.3% 30.5% 8.2% 12.5% 12.0% 0.0% 22.9% 47.3% 26.8% 21.7% 0.0% | 3.2% 17.5% 2.4% 9.5% 1.4% 4.8% 1.6% 5.3% 0.0% 2.7% 16.4% 14.7% 1.9% 8.8% 1.8% 7.3% 14.7% 0.0% 6.9% 0.0% 0.0% 9.8% | 3.9% 1.7% 0.5% 0.3% 0.0% 0.0% 0.0% 0.0% 0.0% 0.0% 0.0% 0.0% 0.0% 0.0% 0.0% 0.0% 0.0% 0.0% 0.0% 0.0% 0.0% 0.0% 0.0% 0.0% 0.0% 0.0% 0.0% 0.0% 0.0% 0.0% 0.0% 0.0% 0.0% 0.0% 0.0% 0.0% 0.0% 0.0% 0.0% 0.0% 0.0% 0.0% 0.0% 0.0% 0.0% 0.0% 0.0% 0.0% 0.0% 0.0% 0.0% 0.0% 0.0% 0.0% 0.0% 0.0% 0.0% 0.0% 0.0% 0.0% 0.0% 0.0% 0.0% 0.0% 0.0% 0.0% 0.0% 0.0% 0.0% 0.0% 0.0% 0.0% 0.0% 0.0% 0.0% 0.0% 0.0% 0.0% 0.0% 0.0% 0.0% 0.0% 0.0% 0.0% 0.0% 0.0% 0.0% 0.0% 0.0% 0.0% 0.0% 0.0% 0.0% 0.0% 0.0% 0.0% 0.0% 0.0% 0.0% 0.0% 0.0% 0.0% 0.0% 0.0% 0.0% 0.0% 0.0% 0.0% 0.0% 0.0% 0.0% 0.0% 0.0% 0.0% 0.0% 0.0% 0.0% 0.0% 0.0% 0.0% 0.0% 0.0% 0.0% 0.0% 0.0% 0.0% 0.0% 0.0% 0.0% 0.0% 0.0% 0.0% 0.0% 0.0% 0.0% 0.0% 0.0% 0.0% 0.0% 0.0% 0.0% 0.0% 0.0% 0.0% 0.0% 0.0% 0.0% 0.0% 0.0% 0.0% 0.0% 0.0% 0.0% 0.0% 0.0% 0.0% 0.0% 0.0% 0.0% 0.0% 0.0% 0.0% 0.0% 0.0% 0.0% 0.0% 0.0% 0.0% 0.0% 0.0% 0.0% 0.0% 0.0% 0.0% 0.0% 0.0% 0.0% 0.0% 0.0% 0.0% 0.0% 0.0% 0.0% 0.0% 0.0% 0.0% 0.0% 0.0% 0.0% 0.0% 0.0% 0.0% 0.0% 0.0% 0.0% 0.0% 0.0% 0.0% 0.0% 0.0% 0.0% 0.0% 0.0% 0.0% 0.0% 0.0% 0.0% 0.0% 0.0% 0.0% 0.0% 0.0% 0.0% 0.0% 0.0% 0.0% 0.0% 0.0% 0.0% 0.0% 0.0% 0.0% 0.0% 0.0% 0.0% 0.0% 0.0% 0.0% 0.0% 0.0% 0.0% 0.0% 0.0% 0.0% 0.0% 0.0% 0.0% 0.0% 0.0% 0.0% 0.0% 0.0% 0.0% 0.0% 0.0% 0.0% 0.0% 0.0% 0.0% 0.0% 0.0% 0.0% 0.0% 0.0% 0.0% 0.0% 0.0% 0.0% 0.0% 0.0% 0.0% 0.0% 0.0% 0.0% 0.0% 0.0% 0.0% 0.0% 0.0% 0.0% 0.0% 0.0% 0.0% 0.0% 0.0% 0.0% 0.0% 0.0% 0.0% 0.0% 0.0% 0.0% 0.0% 0.0% 0.0% 0.0% 0.0% 0.0% 0.0% 0.0% 0.0% 0.0% 0.0% 0.0% 0.0% 0.0% 0.0% 0.0% 0.0% 0.0% 0.0% 0.0% 0.0% 0.0% 0.0% 0.0% 0.0% 0.0% 0.0% 0.0% 0.0% 0.0% 0.0% 0.0% 0.0% 0.0% 0.0% 0.0% 0.0% 0.0% 0.0% 0.0% 0.0% 0.0% 0.0% 0.0% 0.0% 0.0% 0.0% 0.0% 0.0% 0.0% 0.0% 0.0% 0.0% 0.0% 0.0% 0.0% 0.0% 0.0% 0.0% | 11.0% 0.0% 1.5% 5.2% 0.1% 2.5% 0.4% 3.7% 0.0% 0.0% 0.0% 1.5% 0.0% 0.0% 0.0% 0.0% 0.0% 0.0% 0.0% 0 | 0.0% 0.0% 0.5% 2.9% 0.0% 0.0% 0.0% 6.3% 0.0% 0.0% 0.0% 0.0% 0.0% 2.8% 2.7% 0.0% 0.0% 0.0% | 0.0% 12.2% 2.9% 13.7% 14.5% 5.6% 1.6% 0.4% 0.0% 6.3% 3.1% 2.0% 17.3% 1.6% 1.7% 0.0% 4.3% 0.0% | 3.3% 13.6% 33.0% 17.6% 15.1% 8.2% 13.2% 9.3% 1.0% 0.0% 0.0% 3.5% 4.5% 7.4% 4.5% 16.1% 0.0% 15.0% |
| 040130610202040130610203040130610211040130610261040130610262040130610263040130610271040130610273040130610274040130610274040130610274040130610274040130610274040130610274040130610273040130610294040130610294040130610294040130610311040130610313040130610314040130610315040130610317040130610317040130610318040130610319040130610319040130610321040130610321040130610323040130610331040130610334040130610342040130610343040130610343040130610344040130610345040130610345040130610343040130610343040130610343040130610343040130610343040130610343040130610343040130610343040130610343040130610343040130610344040130610345040130610351040130610354040130610353040130610354 | Yes Yes Yes Yes No So No | 100.0% 100.0% 100.0% 100.0% 100.0% 100.0% 100.0% 100.0% 100.0% 100.0% 100.0% 100.0% 100.0% 100.0% 100.0% 100.0% 100.0% 100.0% 100.0% 100.0% 100.0% 100.0% 100.0% 100.0% 100.0% 100.0% 100.0% 100.0% 100.0% 100.0% 100.0% 100.0% 100.0% 100.0% 100.0% 100.0% 100.0% 100.0% | 54.9% 59.8% 53.2% 65.5% 78.8% 83.2% 81.3% 92.7% 97.0% 74.1% 82.3% 91.1% 69.3% 86.5% 84.0% 65.5% 100.0% 64.3% 91.3% 97.0% 78.6% 0.0% 87.2% | 22.3% 46.1% 38.1% 23.1% 34.8% 22.3% 38.3% 5.8% 18.6% 10.6% 10.6% 12.3% 30.5% 8.2% 12.5% 12.5% 12.0% 0.0% | 17.5% 2.4% 9.5% 1.4% 4.8% 1.6% 5.3% 0.0% 2.7% 16.4% 14.7% 1.9% 8.8% 1.8% 7.3% 14.7% 0.0% 6.9% 0.0% 0.0% 9.8% | 1.7% 0.5% 0.3% 0.0% 0.0% 0.0% 0.0% 0.0% 0.0% 0.0 | 0.0% 1.5% 5.2% 0.1% 2.5% 0.4% 3.7% 0.0% 0.0% 3.2% 0.0% 1.5% 0.0% 0.0% 0.0% 0.0% 0.0% 0.0% 0.5% 7.2% | 0.0% 0.0% 0.5% 2.9% 0.0% 0.0% 0.0% 0.0% 0.0% 0.0% 0.0% 0.0% 0.0% 0.0% 0.0% 0.0% 0.0% 0.0% 0.0% 0.0% 0.0% 0.0% 0.0% 0.0% 0.0% 0.0% 0.0% 0.0% 0.0% 0.0% | 12.2% 2.9% 13.7% 14.5% 5.6% 1.6% 0.4% 0.4% 6.3% 3.1% 2.0% 17.3% 1.6% 1.1% 1.7% 0.0% 4.3% 0.0% | 13.6% 33.0% 17.6% 15.1% 8.2% 13.2% 9.3% 1.0% 0.0% 0.0% 3.5% 4.5% 7.4% 4.5% 16.1% 0.0% 15.0% |
| 040130610211040130610261040130610262040130610263040130610271040130610273040130610274040130610274040130610274040130610274040130610294040130610294040130610294040130610294040130610311040130610313040130610314040130610315040130610315040130610316040130610317040130610318040130610319040130610319040130610321040130610321040130610323040130610324040130610331040130610331040130610332040130610341040130610342040130610343040130610343040130610343040130610343040130610343040130610343040130610343040130610343040130610343040130610343040130610343040130610343040130610344040130610345040130610351040130610353040130610354040130610354040130610354040130610354040130610354 | Yes No | 100.0% 100.0% 100.0% 100.0% 100.0% 100.0% 100.0% 100.0% 100.0% 100.0% 100.0% 100.0% 100.0% 100.0% 100.0% 100.0% 100.0% 100.0% 100.0% 100.0% 100.0% 100.0% 100.0% 100.0% 100.0% 100.0% 100.0% 100.0% 100.0% 100.0% 100.0% 100.0% 100.0% 100.0% | 53.2% 65.5% 78.8% 83.2% 81.3% 92.7% 97.0% 74.1% 82.3% 91.1% 69.3% 86.5% 84.0% 65.5% 100.0% 64.3% 91.3% 97.0% 78.6% 0.0% 87.2% | 38.1% 41.3% 23.1% 34.8% 22.3% 38.3% 5.8% 18.6% 10.6% 12.3% 30.5% 8.2% 12.5% 12.0% 0.0% 22.9% 47.3% 26.8% 21.7% 0.0% | 9.5% 1.4% 4.8% 1.6% 5.3% 0.0% 2.7% 16.4% 14.7% 1.9% 8.8% 1.8% 7.3% 14.7% 0.0% 6.9% 0.0% 9.8% | 0.3% 0.0% 0.0% 0.0% 0.0% 0.0% 0.0% 0.0% | 5.2% 0.1% 0.4% 3.7% 0.0% 0.0% 3.2% 0.0% 1.5% 0.0% 0.0% 0.0% 0.0% 0.8% 0.0% 9.5% 7.2% | 0.5% 2.9% 0.0% 0.0% 6.3% 0.0% 0.0% 0.0% 0.0% 2.8% 2.7% 0.0% 0.0% 0.0% | 13.7% 14.5% 5.6% 1.6% 0.4% 0.0% 3.1% 2.0% 17.3% 1.6% 1.1% 0.0% 4.3% 0.0% | 17.6% 15.1% 8.2% 13.2% 9.3% 1.0% 0.0% 0.0% 3.5% 4.5% 7.4% 4.5% 16.1% 0.0% 15.0% |
| 040130610241 040130610261 040130610262 040130610263 040130610271 040130610272 040130610273 040130610274 040130610273 040130610274 040130610274 040130610274 040130610291 040130610292 040130610293 040130610294 040130610312 040130610313 040130610314 040130610315 040130610316 040130610317 040130610317 040130610321 040130610322 040130610323 040130610324 040130610331 040130610332 040130610333 040130610341 040130610342 040130610343 040130610343 040130610351 040130610351 040130610353 040130610353 040130610353 040130610353 040130610353 040130610353 </td <td>Yes No No</td> <td>100.0% 100.0% 100.0% 100.0% 100.0% 100.0% 100.0% 100.0% 100.0% 100.0% 100.0% 100.0% 100.0% 100.0% 100.0% 100.0% 100.0% 100.0% 100.0% 100.0% 100.0% 100.0% 100.0% 100.0% 100.0% 100.0% 100.0% 100.0% 100.0% 100.0% 100.0%</td> <td>65.5% 78.8% 83.2% 81.3% 92.7% 97.0% 74.1% 82.3% 91.1% 69.3% 86.5% 84.0% 65.5% 100.0% 64.3% 91.3% 97.0% 78.6% 0.0% 87.2%</td> <td>41.3% 23.1% 34.8% 22.3% 38.3% 5.8% 18.6% 10.6% 12.3% 30.5% 8.2% 12.5% 12.0% 0.0% 22.9% 47.3% 26.8% 21.7% 0.0%</td> <td>1.4% 4.8% 1.6% 5.3% 0.0% 2.7% 16.4% 14.7% 1.9% 8.8% 1.8% 7.3% 14.7% 0.0% 6.9% 0.0% 0.0% 9.8%</td> <td>0.5% 0.0% 0.0% 0.0% 0.0% 0.0% 0.0% 0.0% 0.0% 0.0% 0.0% 0.0% 0.0% 0.0% 0.0% 0.0% 0.0% 0.0% 0.0% 0.0% 0.0% 0.0% 0.0% 0.0% 0.0% 0.0% 0.0%</td> <td>0.1% 2.5% 0.4% 3.7% 0.0% 3.2% 0.0% 1.5% 0.0% 0.0% 0.0% 0.0% 0.8% 0.0% 9.5% 7.2%</td> <td>2.9% 0.0% 0.0% 6.3% 0.0% 0.0% 0.0% 0.0% 2.8% 2.7% 0.0% 0.0% 0.0%</td> <td>14.5% 5.6% 1.6% 0.4% 0.4% 6.3% 3.1% 2.0% 17.3% 1.6% 1.1% 1.7% 0.0% 4.3% 0.0%</td> <td>15.1% 8.2% 13.2% 9.3% 1.0% 0.0% 3.5% 4.5% 7.4% 4.5% 16.1% 0.0% 15.0%</td> | Yes No | 100.0% 100.0% 100.0% 100.0% 100.0% 100.0% 100.0% 100.0% 100.0% 100.0% 100.0% 100.0% 100.0% 100.0% 100.0% 100.0% 100.0% 100.0% 100.0% 100.0% 100.0% 100.0% 100.0% 100.0% 100.0% 100.0% 100.0% 100.0% 100.0% 100.0% 100.0% | 65.5% 78.8% 83.2% 81.3% 92.7% 97.0% 74.1% 82.3% 91.1% 69.3% 86.5% 84.0% 65.5% 100.0% 64.3% 91.3% 97.0% 78.6% 0.0% 87.2% | 41.3% 23.1% 34.8% 22.3% 38.3% 5.8% 18.6% 10.6% 12.3% 30.5% 8.2% 12.5% 12.0% 0.0% 22.9% 47.3% 26.8% 21.7% 0.0% | 1.4% 4.8% 1.6% 5.3% 0.0% 2.7% 16.4% 14.7% 1.9% 8.8% 1.8% 7.3% 14.7% 0.0% 6.9% 0.0% 0.0% 9.8% | 0.5% 0.0% 0.0% 0.0% 0.0% 0.0% 0.0% 0.0% 0.0% 0.0% 0.0% 0.0% 0.0% 0.0% 0.0% 0.0% 0.0% 0.0% 0.0% 0.0% 0.0% 0.0% 0.0% 0.0% 0.0% 0.0% 0.0% | 0.1% 2.5% 0.4% 3.7% 0.0% 3.2% 0.0% 1.5% 0.0% 0.0% 0.0% 0.0% 0.8% 0.0% 9.5% 7.2% | 2.9% 0.0% 0.0% 6.3% 0.0% 0.0% 0.0% 0.0% 2.8% 2.7% 0.0% 0.0% 0.0% | 14.5% 5.6% 1.6% 0.4% 0.4% 6.3% 3.1% 2.0% 17.3% 1.6% 1.1% 1.7% 0.0% 4.3% 0.0% | 15.1% 8.2% 13.2% 9.3% 1.0% 0.0% 3.5% 4.5% 7.4% 4.5% 16.1% 0.0% 15.0% |
| 040130610261 040130610262 040130610263 040130610271 040130610272 040130610273 040130610274 040130610274 040130610274 040130610274 040130610274 040130610291 040130610292 040130610294 040130610313 040130610314 040130610315 040130610316 040130610317 040130610317 040130610317 040130610318 040130610321 040130610323 040130610324 040130610323 040130610331 040130610332 040130610333 040130610341 040130610342 040130610343 040130610343 040130610351 040130610351 040130610353 040130610353 040130610353 | No N | 100.0% 100.0% 100.0% 100.0% 100.0% 100.0% 100.0% 100.0% 100.0% 100.0% 100.0% 100.0% 100.0% 100.0% 100.0% 100.0% 100.0% 100.0% | 78.8% 83.2% 92.7% 97.0% 74.1% 82.3% 91.1% 69.3% 86.5% 84.0% 65.5% 100.0% 64.3% 91.3% 97.0% 78.6% 0.0% 87.2% | 23.1% 34.8% 22.3% 38.3% 5.8% 18.6% 10.6% 12.3% 30.5% 8.2% 12.5% 12.0% 0.0% 22.9% 47.3% 26.8% 21.7% 0.0% | 4.8% 1.6% 5.3% 0.0% 2.7% 16.4% 14.7% 1.9% 8.8% 1.8% 7.3% 14.7% 0.0% 6.9% 0.0% 0.0% 9.8% | 0.0% 0.0% 0.0% 0.0% 0.0% 0.0% 0.0% 0.0% | 2.5% 0.4% 3.7% 0.0% 3.2% 0.0% 1.5% 0.0% 0.0% 0.0% 0.0% 0.8% 0.0% 9.5% 7.2% | 0.0% 0.0% 6.3% 0.0% 0.0% 0.0% 0.0% 2.8% 2.7% 0.0% 0.0% 0.0% | 5.6% 1.6% 0.4% 0.0% 6.3% 3.1% 2.0% 17.3% 1.6% 1.1% 1.7% 0.0% 4.3% 0.0% | 8.2% 13.2% 9.3% 1.0% 0.0% 0.0% 3.5% 4.5% 7.4% 4.5% 16.1% 0.0% 15.0% |
| 040130610262 040130610263 040130610271 040130610272 040130610273 040130610274 040130610274 040130610274 040130610274 040130610274 040130610291 040130610292 040130610293 040130610294 040130610312 040130610313 040130610314 040130610315 040130610316 040130610317 040130610317 040130610321 040130610322 040130610323 040130610324 040130610323 040130610331 040130610332 040130610333 040130610341 040130610342 040130610343 040130610351 040130610351 040130610353 040130610353 | No N | 100.0% 100.0% 100.0% 100.0% 100.0% 100.0% 100.0% 100.0% 100.0% 100.0% 100.0% 100.0% 100.0% 100.0% | 83.2% 81.3% 92.7% 97.0% 74.1% 82.3% 91.1% 69.3% 86.5% 84.0% 65.5% 100.0% 64.3% 91.3% 97.0% 78.6% 0.0% 87.2% | 34.8% 22.3% 38.3% 5.8% 18.6% 10.6% 12.3% 30.5% 8.2% 12.5% 12.0% 0.0% 22.9% 47.3% 26.8% 21.7% 0.0% | 1.6% 5.3% 0.0% 2.7% 16.4% 14.7% 1.9% 8.8% 1.8% 7.3% 14.7% 0.0% 6.9% 0.0% 0.0% 9.8% | 0.0% 0.0% 0.0% 0.0% 0.0% 0.0% 0.0% 0.0% | 0.4% 3.7% 0.0% 3.2% 0.0% 1.5% 0.0% 0.0% 0.0% 0.0% 0.8% 0.0% 9.5% 7.2% | 0.0% 0.0% 6.3% 0.0% 0.0% 0.0% 0.0% 2.8% 2.7% 0.0% 0.0% 0.0% | 1.6% 0.4% 0.0% 6.3% 3.1% 2.0% 17.3% 1.6% 1.1% 1.7% 0.0% 4.3% 0.0% | 13.2% 9.3% 1.0% 0.0% 0.0% 3.5% 4.5% 7.4% 4.5% 16.1% 0.0% 15.0% |
| 040130610263040130610271040130610272040130610273040130610274040130610274040130610291040130610292040130610294040130610294040130610313040130610314040130610315040130610315040130610316040130610317040130610317040130610318040130610319040130610319040130610319040130610321040130610321040130610323040130610324040130610331040130610333040130610341040130610342040130610343040130610343040130610343040130610343040130610343040130610343040130610343040130610343040130610343040130610343040130610343040130610343040130610343040130610353040130610354 | No N | 100.0% 100.0% 100.0% 100.0% 100.0% 100.0% 100.0% 100.0% 100.0% 100.0% 100.0% 100.0% 100.0% 100.0% | 81.3% 92.7% 97.0% 74.1% 82.3% 91.1% 69.3% 86.5% 84.0% 65.5% 100.0% 64.3% 91.3% 97.0% 78.6% 0.0% 87.2% | 22.3% 38.3% 5.8% 18.6% 10.6% 12.3% 30.5% 8.2% 12.5% 12.0% 0.0% 22.9% 47.3% 26.8% 21.7% 0.0% | 5.3% 0.0% 2.7% 16.4% 14.7% 1.9% 8.8% 1.8% 7.3% 14.7% 0.0% 6.9% 0.0% 0.0% 9.8% | 0.0% 0.0% 0.0% 0.0% 0.0% 0.0% 0.0% 0.4% 1.2% 0.0% 0.0% | 3.7% 0.0% 3.2% 0.0% 1.5% 0.0% 0.0% 0.0% 0.8% 0.0% 9.5% 7.2% | 0.0% 6.3% 0.0% 0.0% 0.0% 0.0% 2.8% 2.7% 0.0% 0.0% 0.0% | 0.4% 0.0% 0.4% 6.3% 2.0% 17.3% 1.6% 1.1% 1.7% 0.0% 4.3% 0.0% | 9.3% 1.0% 0.0% 0.0% 3.5% 4.5% 7.4% 4.5% 16.1% 0.0% 15.0% |
| 040130610271 040130610272 040130610273 040130610274 040130610274 040130610274 040130610291 040130610292 040130610293 040130610294 040130610294 040130610312 040130610313 040130610314 040130610315 040130610316 040130610317 040130610317 040130610321 040130610323 040130610324 040130610323 040130610324 040130610323 040130610331 040130610332 040130610333 040130610341 040130610342 040130610343 040130610343 040130610351 040130610351 040130610353 040130610353 040130610353 | No N | 100.0% 100.0% 100.0% 100.0% 100.0% 100.0% 100.0% 100.0% 100.0% 100.0% 100.0% 100.0% 100.0% | 92.7% 97.0% 74.1% 82.3% 91.1% 69.3% 86.5% 84.0% 65.5% 100.0% 64.3% 91.3% 97.0% 78.6% 0.0% 87.2% | 38.3% 5.8% 10.6% 12.3% 30.5% 8.2% 12.5% 12.0% 0.0% 22.9% 47.3% 26.8% 21.7% 0.0% | 0.0% 2.7% 16.4% 14.7% 9% 8.8% 1.8% 7.3% 14.7% 0.0% 6.9% 0.0% 0.0% 9.8% | 0.0% 0.0% 0.0% 0.0% 0.0% 0.0% 0.4% 1.2% 0.0% 0.0% | 0.0% 0.0% 3.2% 0.0% 1.5% 0.0% 0.0% 0.0% 0.8% 0.0% 9.5% 7.2% | 6.3% 0.0% 0.0% 0.0% 0.0% 2.8% 2.7% 0.0% 0.0% 0.0% | 0.0% 0.4% 6.3% 3.1% 2.0% 17.3% 1.6% 1.1% 1.7% 0.0% 4.3% 0.0% | 1.0% 0.0% 0.0% 3.5% 4.5% 7.4% 4.5% 16.1% 0.0% 15.0% |
| 040130610272 040130610273 040130610274 040130610291 040130610291 040130610292 040130610293 040130610294 040130610294 040130610312 040130610314 040130610315 040130610316 040130610317 040130610317 040130610317 040130610321 040130610322 040130610323 040130610324 040130610323 040130610331 040130610324 040130610333 040130610341 040130610342 040130610343 040130610343 040130610351 040130610351 040130610353 040130610353 040130610353 | No N | 100.0% 100.0% 100.0% 100.0% 100.0% 100.0% 100.0% 100.0% 100.0% 100.0% 100.0% 100.0% | 97.0% 74.1% 82.3% 91.1% 69.3% 86.5% 84.0% 65.5% 100.0% 64.3% 91.3% 97.0% 78.6% 0.0% 87.2% | 5.8% 18.6% 10.6% 12.3% 30.5% 8.2% 12.5% 12.0% 0.0% 22.9% 47.3% 26.8% 21.7% 0.0% | 2.7% 16.4% 14.7% 1.9% 8.8% 1.8% 7.3% 14.7% 0.0% 6.9% 0.0% 0.0% 9.8% | 0.0% 0.0% 0.0% 0.0% 0.0% 0.4% 1.2% 0.0% 0.0% | 0.0% 3.2% 0.0% 1.5% 0.0% 0.0% 0.0% 0.8% 0.0% 9.5% 7.2% | 0.0% 0.0% 0.0% 0.0% 2.8% 2.7% 0.0% 0.0% 0.0% | 0.4% 6.3% 3.1% 2.0% 17.3% 1.6% 1.1% 1.7% 0.0% 4.3% 0.0% | 0.0% 0.0% 3.5% 4.5% 7.4% 4.5% 16.1% 0.0% 15.0% |
| 040130610273 040130610274 040130610291 040130610292 040130610293 040130610294 040130610294 040130610294 040130610294 040130610311 040130610312 040130610314 040130610315 040130610316 040130610317 040130610317 040130610321 040130610323 040130610324 040130610323 040130610324 040130610323 040130610331 040130610332 040130610333 040130610341 040130610342 040130610343 040130610343 040130610351 040130610351 040130610353 040130610353 | No N | 100.0% 100.0% 100.0% 100.0% 100.0% 100.0% 100.0% 100.0% 100.0% 100.0% 100.0% 100.0% | 74.1% 82.3% 91.1% 69.3% 86.5% 84.0% 65.5% 100.0% 64.3% 91.3% 97.0% 78.6% 0.0% 87.2% | 18.6% 10.6% 12.3% 30.5% 8.2% 12.5% 12.0% 0.0% 22.9% 47.3% 26.8% 21.7% 0.0% | 16.4% 14.7% 1.9% 8.8% 1.8% 7.3% 14.7% 0.0% 6.9% 0.0% 0.0% 9.8% | 0.0% 0.0% 0.0% 0.0% 0.4% 1.2% 0.0% 0.0% | 3.2% 0.0% 1.5% 0.0% 0.0% 0.8% 0.0% 9.5% 7.2% | 0.0% 0.0% 0.0% 2.8% 2.7% 0.0% 0.0% 0.0% | 6.3% 3.1% 2.0% 17.3% 1.6% 1.1% 1.7% 0.0% 4.3% 0.0% | 0.0% 0.0% 3.5% 4.5% 7.4% 4.5% 16.1% 0.0% 15.0% |
| 040130610274 040130610291 040130610292 040130610293 040130610294 040130610294 040130610294 040130610294 040130610294 040130610311 040130610312 040130610314 040130610315 040130610316 040130610317 040130610321 040130610322 040130610323 040130610324 040130610331 040130610323 040130610334 040130610341 040130610342 040130610343 040130610343 040130610351 040130610351 040130610353 040130610353 | No N | 100.0% 100.0% 100.0% 100.0% 100.0% 100.0% 100.0% 100.0% 100.0% 100.0% 100.0% | 82.3% 91.1% 69.3% 86.5% 84.0% 65.5% 100.0% 64.3% 91.3% 97.0% 78.6% 0.0% 87.2% | 10.6% 12.3% 30.5% 8.2% 12.5% 12.0% 0.0% 22.9% 47.3% 26.8% 21.7% 0.0% | 14.7% 1.9% 8.8% 1.8% 7.3% 14.7% 0.0% 6.9% 0.0% 0.0% 9.8% | 0.0% 0.0% 0.0% 0.4% 1.2% 0.0% 0.0% | 0.0% 1.5% 0.0% 0.0% 0.8% 0.0% 9.5% 7.2% | 0.0% 0.0% 2.8% 2.7% 0.0% 0.0% 0.0% | 3.1% 2.0% 17.3% 1.6% 1.1% 1.7% 0.0% 4.3% 0.0% | 0.0% 3.5% 4.5% 7.4% 4.5% 16.1% 0.0% 15.0% |
| 040130610281 040130610291 040130610292 040130610293 040130610294 040130610294 040130610294 040130610311 040130610312 040130610313 040130610314 040130610315 040130610316 040130610317 040130610321 040130610322 040130610323 040130610324 040130610323 040130610331 040130610332 040130610333 040130610341 040130610342 040130610343 040130610351 040130610351 040130610353 040130610353 040130610353 | No N | 100.0% 100.0% 100.0% 100.0% 100.0% 100.0% 100.0% 100.0% 100.0% 100.0% 100.0% | 91.1% 69.3% 86.5% 84.0% 65.5% 100.0% 64.3% 91.3% 97.0% 78.6% 0.0% 87.2% | 12.3% 30.5% 8.2% 12.5% 12.0% 0.0% 22.9% 47.3% 26.8% 21.7% 0.0% | 1.9% 8.8% 1.8% 7.3% 14.7% 0.0% 6.9% 0.0% 0.0% 9.8% | 0.0% 0.0% 0.4% 1.2% 0.0% 0.0% | 1.5% 0.0% 0.0% 0.8% 0.0% 9.5% 7.2% | 0.0% 0.0% 2.8% 2.7% 0.0% 0.0% 0.0% | 2.0% 17.3% 1.6% 1.1% 1.7% 0.0% 4.3% 0.0% | 3.5% 4.5% 7.4% 4.5% 16.1% 0.0% 15.0% |
| 040130610291 040130610292 040130610293 040130610294 040130610294 040130610294 040130610311 040130610312 040130610313 040130610314 040130610315 040130610316 040130610317 040130610321 040130610322 040130610323 040130610324 040130610323 040130610331 040130610332 040130610333 040130610341 040130610342 040130610343 040130610351 040130610351 040130610353 040130610353 | No N | 100.0% 100.0% 100.0% 100.0% 100.0% 100.0% 100.0% 100.0% 100.0% 100.0% | 69.3% 86.5% 84.0% 65.5% 100.0% 64.3% 91.3% 97.0% 78.6% 0.0% 87.2% | 30.5% 8.2% 12.5% 12.0% 0.0% 22.9% 47.3% 26.8% 21.7% 0.0% | 8.8% 1.8% 7.3% 14.7% 0.0% 6.9% 0.0% 0.0% 9.8% | 0.0% 0.0% 1.2% 0.0% 0.0% | 0.0% 0.0% 0.0% 0.8% 0.0% 9.5% 7.2% | 0.0% 2.8% 2.7% 0.0% 0.0% 0.0% | 17.3% 1.6% 1.1% 1.7% 0.0% 4.3% 0.0% | 4.5% 7.4% 4.5% 16.1% 0.0% 15.0% |
| 040130610292 040130610293 040130610294 040130610311 040130610312 040130610313 040130610314 040130610315 040130610316 040130610317 040130610317 040130610321 040130610323 040130610324 040130610323 040130610331 040130610332 040130610333 040130610341 040130610342 040130610343 040130610351 040130610351 040130610353 040130610353 | No N | 100.0% 100.0% 100.0% 100.0% 100.0% 100.0% 100.0% 100.0% 100.0% | 86.5% 84.0% 65.5% 100.0% 64.3% 91.3% 97.0% 78.6% 0.0% 87.2% | 8.2% 12.5% 12.0% 0.0% 22.9% 47.3% 26.8% 21.7% 0.0% | 1.8% 7.3% 14.7% 0.0% 6.9% 0.0% 0.0% 9.8% | 0.0% 0.4% 1.2% 0.0% 0.0% 0.0% | 0.0% 0.0% 0.8% 0.0% 9.5% 7.2% | 2.8% 2.7% 0.0% 0.0% 0.0% | 1.6% 1.1% 1.7% 0.0% 4.3% 0.0% | 7.4% 4.5% 16.1% 0.0% 15.0% |
| 040130610293 040130610294 040130610311 040130610312 040130610313 040130610314 040130610315 040130610316 040130610317 040130610317 040130610321 040130610322 040130610323 040130610324 040130610331 040130610332 040130610333 040130610341 040130610342 040130610343 040130610351 040130610351 040130610353 040130610353 | No No No No No No No No No No No No No | 100.0% 100.0% 100.0% 100.0% 100.0% 100.0% 100.0% 100.0% 100.0% | 84.0% 65.5% 100.0% 64.3% 91.3% 97.0% 78.6% 0.0% 87.2% | 12.5% 12.0% 0.0% 22.9% 47.3% 26.8% 21.7% 0.0% | 7.3% 14.7% 0.0% 6.9% 0.0% 0.0% 9.8% | 0.4% 1.2% 0.0% 0.0% | 0.0% 0.8% 0.0% 9.5% 7.2% | 2.7% 0.0% 0.0% 0.0% 0.0% | 1.1% 1.7% 0.0% 4.3% 0.0% | 4.5% 16.1% 0.0% 15.0% |
| 040130610294 040130610311 040130610312 040130610313 040130610314 040130610315 040130610315 040130610316 040130610317 040130610321 040130610322 040130610323 040130610324 040130610331 040130610332 040130610333 040130610341 040130610342 040130610343 040130610343 040130610351 040130610351 040130610353 040130610353 | No No No No No No No No No No No | 100.0% 100.0% 100.0% 100.0% 100.0% 0.0% | 65.5% 100.0% 64.3% 91.3% 97.0% 78.6% 0.0% 87.2% | 12.0% 0.0% 22.9% 47.3% 26.8% 21.7% 0.0% | 14.7% 0.0% 6.9% 0.0% 0.0% 9.8% | 1.2% 0.0% 0.0% 0.0% | 0.8% 0.0% 9.5% 7.2% | 0.0% 0.0% 0.0% | 1.7% 0.0% 4.3% 0.0% | 16.1% 0.0% 15.0% |
| 040130610311 040130610312 040130610313 040130610314 040130610315 040130610314 040130610315 040130610316 040130610317 040130610321 040130610322 040130610323 040130610324 040130610331 040130610332 040130610333 040130610341 040130610342 040130610343 040130610344 040130610351 040130610353 040130610353 040130610353 | No No No No No No No No No No | 100.0% 100.0% 100.0% 100.0% 0.0% 100.0% 100.0% | 100.0% 64.3% 91.3% 97.0% 78.6% 0.0% 87.2% | 0.0% 22.9% 47.3% 26.8% 21.7% 0.0% | 0.0% 6.9% 0.0% 0.0% 9.8% | 0.0% 0.0% 0.0% | 0.0% 9.5% 7.2% | 0.0% 0.0% 0.0% | 0.0% 4.3% 0.0% | 0.0% 15.0% |
| 040130610313 040130610314 040130610315 040130610316 040130610317 040130610321 040130610322 040130610323 040130610324 040130610323 040130610324 040130610331 040130610332 040130610333 040130610341 040130610342 040130610343 040130610344 040130610351 040130610352 040130610353 040130610353 | No No No No No No No | 100.0% 100.0% 0.0% 100.0% 100.0% 100.0% | 91.3% 97.0% 78.6% 0.0% 87.2% | 47.3% 26.8% 21.7% 0.0% | 0.0% 0.0% 9.8% | 0.0% | 7.2% | 0.0% | 0.0% | |
| 040130610314 040130610315 040130610317 040130610317 040130610321 040130610322 040130610323 040130610324 040130610323 040130610324 040130610323 040130610331 040130610332 040130610333 040130610341 040130610342 040130610343 040130610344 040130610351 040130610352 040130610353 040130610354 | No No No No No No | 100.0% 100.0% 100.0% 100.0% 100.0% | 97.0% 78.6% 0.0% 87.2% | 26.8% 21.7% 0.0% | 0.0% 9.8% | | | | | 1.5% |
| 040130610315 040130610316 040130610317 040130610321 040130610322 040130610323 040130610324 040130610331 040130610332 040130610333 040130610334 040130610341 040130610343 040130610343 040130610351 040130610353 040130610353 | No No No No No | 100.0% 0.0% 100.0% 100.0% 100.0% | 78.6% 0.0% 87.2% | 21.7% 0.0% | 9.8% | 0.0% | 0.0% | | | |
| 040130610316 040130610317 040130610321 040130610322 040130610323 040130610324 040130610331 040130610332 040130610333 040130610334 040130610341 040130610342 040130610343 040130610344 040130610351 040130610353 040130610353 | No No No No | 0.0% 100.0% 100.0% 100.0% | 0.0% 87.2% | 0.0% | | | 0.070 | 0.0% | 0.0% | 3.0% |
| 040130610317 040130610321 040130610322 040130610323 040130610324 040130610331 040130610332 040130610333 040130610334 040130610341 040130610342 040130610343 040130610344 040130610345 040130610351 040130610353 040130610353 | No No No | 100.0% 100.0% 100.0% | 87.2% | | 0.0% | 0.0% | 0.0% | 0.0% | 2.5% | 9.0% |
| 040130610321 040130610322 040130610323 040130610324 040130610331 040130610332 040130610333 040130610333 040130610341 040130610342 040130610343 040130610344 040130610351 040130610353 040130610353 | No No No | 100.0% 100.0% | | | 0.070 | 0.0% | 0.0% | 0.0% | 0.0% | 0.0% |
| 040130610322 040130610323 040130610324 040130610331 040130610332 040130610333 040130610341 040130610342 040130610343 040130610343 040130610344 040130610351 040130610353 040130610353 | No No | 100.0% | 74.3% | 10.8% | 4.3% | 1.6% | 0.0% | 0.0% | 0.0% | 6.9% |
| 040130610323 040130610324 040130610331 040130610332 040130610333 040130610341 040130610342 040130610343 040130610343 040130610344 040130610351 040130610353 040130610353 | No | | | 26.6% | 7.4% | 0.0% | 0.0% | 0.0% | 16.3% | 1.9% |
| 040130610324 040130610331 040130610332 040130610333 040130610341 040130610342 040130610343 040130610344 040130610351 040130610353 040130610353 | | | 74.3% | 22.4% | 9.3% | 0.0% | 1.9% | 0.0% | 1.2% | 13.3% |
| 040130610331 040130610332 040130610333 040130610341 040130610342 040130610343 040130610344 040130610351 040130610353 040130610353 | | 100.0% | 88.7% | 15.0% | 2.5% | 0.0% | 0.9% | 0.0% | 6.1% | 1.9% |
| 040130610332 040130610333 040130610341 040130610342 040130610343 040130610344 040130610351 040130610352 040130610353 040130610354 | No | 100.0% | 80.8% | 27.3% | 2.4% | 0.8% | 0.0% | 0.0% | 1.8% | 14.2% |
| 040130610333 040130610341 040130610342 040130610343 040130610344 040130610351 040130610352 040130610353 040130610354 | No No | 100.0% 100.0% | 65.4% 71.3% | 11.4% 22.0% | 6.0% 0.0% | 0.0% | 3.6% 6.9% | 0.0% | 20.5% 9.4% | 4.5% 12.3% |
| 040130610341 040130610342 040130610343 040130610344 040130610351 040130610352 040130610353 040130610354 | No | 100.0% | 82.1% | 17.0% | 4.8% | 0.5% | 10.4% | 0.0% | 9.4% | 12.5% |
| 040130610342 040130610343 040130610344 040130610351 040130610352 040130610353 040130610354 | No | 100.0% | 79.2% | 24.4% | 9.7% | 0.0% | 2.3% | 2.9% | 0.0% | 5.9% |
| 040130610343 040130610344 040130610351 040130610352 040130610353 040130610354 | No | 100.0% | 85.1% | 7.8% | 0.8% | 0.1% | 10.5% | 0.0% | 0.0% | 3.4% |
| 040130610351 040130610352 040130610353 040130610354 | No | 100.0% | 64.6% | 10.4% | 0.0% | 1.3% | 0.1% | 0.0% | 0.6% | 33.4% |
| 040130610352 040130610353 040130610354 | Yes | 100.0% | 62.7% | 35.4% | 16.4% | 0.0% | 10.7% | 0.0% | 0.0% | 10.3% |
| 040130610353 040130610354 | No | 100.0% | 59.0% | 18.8% | 23.2% | 0.0% | 0.3% | 0.0% | 4.1% | 13.4% |
| 040130610354 | Yes | 100.0% | 62.7% | 49.0% | 0.0% | 0.0% | 0.0% | 1.0% | 0.5% | 35.8% |
| | No | 100.0% | 56.3% | 10.5% | 27.0% | 0.0% | 3.2% | 0.0% | 10.5% | 2.9% |
| 040130610361 | No | 100.0% | 88.8% | 35.1% | 1.3% | 0.0% | 3.3% | 0.0% | 4.2% | 2.4% |
| | No | 100.0% | 73.5% | 34.2% | 4.2% | 0.0% | 4.8% | 0.4% | 1.9% | 15.2% |
| 040130610362 | No | 100.0% | 66.7% | 22.3% | 10.0% | 0.2% | 2.6% | 0.4% | 7.2% | 12.9% |
| 040130610371 | No | 100.0% | 70.7% | 25.4% | 8.9% | 0.0% | 0.8% | 0.0% | 9.8% | 9.8% |
| 040130610372 | No | 100.0% | 83.5% | 28.9% | 0.2% | 0.0% | 3.8% | 1.3% | 4.8% | 6.3% |
| 040130610373 040130610381 | No No | 100.0% 100.0% | 58.9% 88.9% | 19.3% 19.3% | 6.1% 0.9% | 0.0% | 9.4% 2.2% | 0.0% | 9.0% 1.6% | 16.6% 5.7% |
| 040130610381 | No | 100.0% | 64.1% | 29.1% | 2.6% | 0.7% | 0.8% | 0.0% | 1.0% | 15.0% |
| | Yes | 100.0% | 41.4% | | 0.0% | 6.6% | 2.5% | 0.0% | 34.7% | 13.0% |
| 040130610391 | No | 100.0% | 60.1% | 18.2% | 14.9% | 0.0% | 4.2% | 0.0% | 11.0% | 9.8% |
| 040130610392 | No | 100.0% | 82.9% | 24.7% | 17.1% | 0.0% | 0.0% | 0.0% | 0.0% | 0.0% |
| 040130610393 | No | 100.0% | 75.5% | 19.8% | 5.6% | 0.0% | 3.6% | 0.0% | 1.6% | 13.7% |
| | Yes | 100.0% | 39.7% | | 20.5% | 0.0% | 0.0% | 0.0% | 19.2% | 20.6% |
| | Yes | 100.0% | 60.0% | | 6.3% | 0.0% | 2.8% | 0.0% | 27.9% | 3.0% |
| 040130610403 | No | 100.0% | 54.2% | 10.8% | 10.6% | 1.2% | 1.3% | 0.0% | 3.3% | 29.4% |
| 040130610411 | No | 100.0% | 69.4% | 32.6% | 0.0% | 0.0% | 3.7% | 0.0% | 18.4% | 8.6% |
| 040130610412 | Yes | 100.0% | 35.1% | 63.2% | 0.9% | 0.0% | 2.4% | 3.6% | 3.4% | 54.6% |
| | Yes | 100.0% | 43.0% | | 6.7% | 0.6% | 3.8% | 2.2% | 14.5% | 29.1% |
| 040130610414 | | 100.0% | 91.0% | 42.6% | 0.0% | 0.0% | 0.0% | 0.0% | 4.1% | 5.0% |
| | No | 100.0% | 42.3% | | 7.2% | 0.6% | 0.0% | 0.0% | 17.0% | 32.8% |
| 040130610422 | Yes | 100.0% | 99.5% | 1.3% | 0.0% | 0.0% | 0.0% | 0.0% | 0.0% | 0.5% |
| 040130610431 040130610432 | | 100.0% | 67.5% 50.1% | | 6.5% 0.0% | 0.0% 0.0% | 4.0% 0.7% | 0.0% 0.0% | 6.8% 20.7% | 15.3% 28.6% |

| | Minority | Tatal | | | | A | | Nativa | | |
|------------------------------|------------------|---------------------|--------------------|-----------------------|-------------------|--------------------|-------------------|--------------------|---------------|----------------|
| GEO ID | Above Average %? | Total Population | White | Hispanic or Latino | Black | American Indian | Asian | Native Hawaiian | Other | TwoRaces |
| 040130610433 | Yes | 100.0% | 53.4% | 52.0% | 0.8% | 0.0% | Asian 0.0% | 0.0% | 24.1% | 21.7% |
| 040130610433 | Yes | 100.0% | 53.8% | 26.0% | 19.8% | 0.0% | 4.2% | 0.0% | 4.0% | 18.3% |
| 040130610442 | No | 100.0% | 77.6% | 30.1% | 0.0% | 0.0% | 2.2% | 0.0% | 8.9% | 11.3% |
| 040130610443 | No | 100.0% | 67.9% | 25.4% | 7.3% | 1.8% | 4.2% | 1.6% | 4.6% | 12.6% |
| 040130610444 | Yes | 100.0% | 67.1% | 40.0% | 3.5% | 0.0% | 0.0% | 0.0% | 0.0% | 29.4% |
| 040130610451 | No | 100.0% | 64.7% | 6.2% | 2.6% | 11.8% | 3.9% | 0.0% | 4.8% | 12.2% |
| 040130610452 | Yes | 100.0% | 54.9% | 26.8% | 23.6% | 0.0% | 3.6% | 0.0% | 5.5% | 12.4% |
| 040130610453 | No | 100.0% | 74.2% | 13.3% | 2.0% | 1.8% | 5.7% | 0.0% | 3.8% | 12.4% |
| 040130610454 | Yes | 100.0% | 57.0% | 41.5% | 2.7% | 0.0% | 3.4% | 0.0% | 3.9% | 33.0% |
| 040130610461 | Yes | 100.0% | 48.0% | 37.0% | 30.7% | 1.3% | 3.8% | 0.0% | 5.0% | 11. 2 % |
| 040130610462 | Yes | 100.0% | 59.2% | 65.0% | 1.3% | 0.0% | 0.0% | 0.0% | 32.0% | 7.5% |
| 040130610463 | Yes | 100.0% | 47.8% | 26.1% | 13.9% | 0.0% | 1.9% | 1.2% | 1.9% | 33.2% |
| 040130610471 | No | 100.0% | 69.5% | 27.3% | 2.4% | 1.0% | 2.5% | 0.0% | 7.0% | 17.6% |
| 040130610472 | Yes | 100.0% | 52.8% | 42.8% | 4.8% | 0.0% | 12.0% | 0.0% | 10.4% | 20.0% |
| 040130610481 | No | 100.0% | 69.1% | 26.4% | 10.9% | 0.2% | 3.5% | 0.0% | 9.3% | 7.0% |
| 040130610482 | No | 100.0% | 85.2% | 25.3% | 1.7% | 0.0% | 1.3% | 0.0% | 4.8% | 7.1% |
| 040130610491 | Yes | 100.0% | 41.3% | 37.1% | 10.3% | 2.4% | 0.6% | 0.0% | 3.3% | 42.2% |
| 040130610492 | Yes | 100.0% | 63.9% | 49.7% | 4.5% | 0.0% | 0.4% | 0.0% | 22.4% | 8.7% |
| 040130610501 | Yes | 100.0% | 74.3% | 46.2% | 0.0% | 0.0% | 2.5% | 0.0% | 9.5% | 13.7% |
| 040130610502 | Yes | 100.0% | 40.1% | 55.2% | 0.6% | 11.2% | 0.0% | 0.0% | 21.2% | 27.0% |
| 040130610503 | Yes | 100.0% | 70.3% | 41.0% | 9.5% | 1.1% | 3.5% | 3.9% | 6.9% | 4.9% |
| 040130610511 | Yes | 100.0% | 56.1% | 60.2% | 2.0% | 0.0% | 3.6% | 0.0% | 2.7% | 35.7% |
| 040130610512 | Yes | 100.0% | 27.5% | 63.9% | 12.1% | 0.0% | 8.8% | 0.0% | 20.9% | 30.6% 40.4% |
| 040130610521 040130610522 | Yes Yes | 100.0% 100.0% | 46.9% 43.6% | 63.6% 41.5% | 0.8% 12.1% | 0.0% 0.0% | 3.4% 10.2% | 0.0% 0.0% | 8.6% 7.2% | 40.4% 26.9% |
| 040130610522 | Yes | 100.0% | 45.6% 66.6% | 37.4% | 12.1% | 0.0% | 0.0% | 0.0% | 21.1% | 0.0% |
| 040130610523 | Yes | 100.0% | 39.4% | 44.0% | 20.2% | 10.0% | 2.5% | 0.0% | 13.3% | 14.6% |
| 040130610532 | Yes | 100.0% | 60.7% | 34.2% | 7.7% | 0.0% | 0.6% | 0.2% | 16.0% | 14.8% |
| 040130610533 | No | 100.0% | 69.4% | 32.2% | 11.2% | 2.6% | 2.7% | 0.0% | 6.3% | 7.9% |
| 040130610541 | No | 100.0% | 74.6% | 12.6% | 3.2% | 11.8% | 8.2% | 0.0% | 1.2% | 1.0% |
| 040130610542 | No | 100.0% | 92.0% | 1.4% | 4.9% | 0.0% | 0.6% | 0.0% | 1.5% | 1.0% |
| 040130610543 | Yes | 100.0% | 53.6% | 29.3% | 4.6% | 0.7% | 10.2% | 0.0% | 8.8% | 22.1% |
| 040130610551 | Yes | 100.0% | 61.1% | 28.9% | 0.3% | 9.4% | 7.0% | 0.0% | 6.3% | 15.9% |
| 040130610552 | No | 100.0% | 64.0% | 26.5% | 6.8% | 0.0% | 12.2% | 0.0% | 9.5% | 7.6% |
| 040130610561 | No | 100.0% | 68.8% | 22.0% | 5.1% | 0.0% | 7.7% | 0.0% | 2.9% | 15.5% |
| 040130610571 | Yes | 100.0% | 60.0% | 40.3% | 5.6% | 0.0% | 0.0% | 0.0% | 5.6% | 28.9% |
| 040130610572 | Yes | 100.0% | 37.4% | 62.6% | 0.0% | 0.0% | 0.0% | 0.0% | 62.6% | 0.0% |
| 040130610573 | Yes | 100.0% | 48.6% | 68.3% | 0.0% | 0.0% | 0.0% | 0.0% | 51.4% | 0.0% |
| 040130610574 | No | 100.0% | 65.9% | 27.2% | 4.1% | 1.4% | 0.8% | 0.0% | 14.8% | 13.0% |
| 040130610581 | Yes | 100.0% | 97.5% | 77.2% | 0.0% | 0.0% | 0.0% | 0.0% | 0.0% | 2.5% |
| 040130610582 | Yes | 100.0% | <mark>63.1%</mark> | 35.5% | <mark>9.7%</mark> | 3.5% | <mark>3.8%</mark> | 0.0% | 7.7% | 12.2% |
| 040130610591 | No | 100.0% | 87.2% | 11.3% | 4.8% | 0.0% | 0.0% | 0.0% | 0.0% | 8.0% |
| 040130610592 | No | 100.0% | 90.0% | 25.3% | 2.1% | 0.0% | 0.0% | 0.0% | 0.7% | 7.3% |
| 040130610601 | No | 100.0% | 73.4% | 21.6% | 13.8% | 0.0% | 0.7% | 0.0% | 4.5% | 7.5% |
| 040130610611 | No | 100.0% | 73.1% | 26.3% | 5.7% | 0.0% | 2.6% | 0.0% | 1.9% | 16.6% |
| 040130610612 | No | 100.0% | 86.7% | 15.1% | 1.4% | 0.0% | 6.7% | 0.0% | 5.3% | 0.0% |
| 040130610621 040130610622 | No | 100.0% 100.0% | 68.8% 80.1% | 29.2% 16.5% | 1.2% 2.7% | 0.0% | 8.4% 0.0% | 0.0% | 12.3% 0.5% | 9.3% 2.5% |
| 040130610622 | No No | 100.0% | 60.6% | 23.3% | 17.4% | 0.0% | 2.1% | 0.0% | 0.5% | 19.9% |
| 040130610623 | Yes | 100.0% | 52.8% | 49.2% | 17.4% | 0.0% | 2.1/8 2.3% | 4.3% | 0.0% | 26.3% |
| 040130610641 | No | 100.0% | 66.0% | 27.9% | 0.0% | 0.0% | 10.2% | 0.0% | 4.4% | 19.3% |
| 040130611001 | Yes | 100.0% | 51.5% | 27 .5% | 23.7% | 0.0% | 5.6% | 0.0% | 6.6% | <u>9.7%</u> |
| 040130611001 | No | 100.0% | 73.5% | 22.3% | 10.7% | 6.5% | 0.0% | 0.0% | 1.3% | 8.1% |
| 040130611002 | No | 100.0% | 73.9% | 15.4% | 8.5% | 0.0% | 2.3% | 0.0% | 2.1% | 13.2% |
| 040130612001 | Yes | 100.0% | 32.0% | 84.7% | 0.0% | 0.0% | 0.0% | 0.0% | 34.6% | 33.4% |
| 040130612002 | No | 100.0% | 73.2% | 36.2% | 14.3% | 1.5% | 0.6% | 0.0% | 7.4% | 3.0% |
| 040130612002 | Yes | 100.0% | 18.7% | 91.8% | 0.0% | 1.9% | 0.0% | 0.0% | 44.0% | 35.5% |
| 040130612004 | No | 100.0% | 56.9% | 19.6% | 15.5% | 0.0% | 5.4% | 0.0% | 9.4% | 12.9% |
| 040130612005 | Yes | 100.0% | 48.8% | 97.1% | 0.0% | 0.0% | 0.0% | 0.0% | 34.6% | 16.6% |
| 040130613001 | Yes | 100.0% | 45.1% | 68.4% | 2.9% | 0.3% | 2.0% | 0.3% | 30.5% | 18.8% |
| 040130614011 | Yes | 100.0% | 53.8% | 77.2% | 0.0% | 0.0% | 0.0% | 0.0% | 46.2% | 0.0% |
| 040130614012 | Yes | 100.0% | 50.4% | 70.9% | 10.7% | 2.8% | 0.0% | 0.0% | 20.5% | |

| | Minority Above Average | Total | | Hispanic or | | American | | Native | | |
|------------------------------|---------------------------|------------------|-----------------|---------------|--------------|----------|-------|-------------|--------------|---------------|
| GEO ID | %? | Population | White | Latino | Black | Indian | Asian | Hawaiian | Other | TwoRaces |
| 040130614021 | Yes | 100.0% | 37.5% | 91.0% | 2.9% | 0.6% | 0.0% | 0.0% | 18.2% | 40.8% |
| 040130614022 | Yes | 100.0% | 28.7% | 84.0% | 9.1% | 0.0% | 0.0% | 0.0% | 39.4% | 22.7% |
| 040130614023 | Yes | 100.0% | 47.1% | 58.5% | 19.4% | 0.0% | 0.4% | 5.0% | 22.6% | 5.6% |
| 040130715031 | No | 100.0% | 80.0% | 20.0% | 0.0% | 0.0% | 0.0% | 0.0% | 0.0% | 20.0% |
| 040130715032 | No | 100.0% | 100.0% | 0.0% | 0.0% | 0.0% | 0.0% | 0.0% | 0.0% | 0.0% |
| 040130715033 | No | 100.0% | 98.3% | 1.7% | 1.7% | 0.0% | 0.0% | 0.0% | 0.0% | 0.0% |
| 040130715034 | No | 100.0% | 92.9% | 7.7% | 2.1% | 0.2% | 1.1% | 0.0% | 0.0% | 3.6% |
| 040130715035 | No | 100.0% | 92.0% | 0.0% | 8.0% | 0.0% | 0.0% | 0.0% | 0.0% | 0.0% |
| 040130715041 | No | 100.0% | 100.0% | 0.0% | 0.0% | 0.0% | 0.0% | 0.0% | 0.0% | 0.0% |
| 040130715042 | No | 100.0% | 92.1% | 0.0% | 3.7% | 0.0% | 1.7% | 0.0% | 1.5% | 1.0% |
| 040130715043 | No | 100.0% | 95.2% | 0.0% | 0.0% | 0.0% | 0.0% | 2.5% | 0.0% | 2.3% |
| 040130715044 | No | 100.0% | 100.0% | 0.0% | 0.0% | 0.0% | 0.0% | 0.0% | 0.0% | 0.0% |
| 040130715051 | No | 100.0% | 76.7% | 20.5% | 1.5% | 0.0% | 0.0% | 0.0% | 1.4% | 20.5% |
| 040130715052 | No | 100.0% | 88.4% | 2.3% | 2.7% | 1.0% | 3.9% | 0.0% | 0.0% | 4.0% |
| 040130715053 | No | 100.0% | 91.4% | 7.1% | 0.0% | 0.0% | 1.5% | 0.0% | 5.6% | 1.4% |
| 040130715054 | No | 100.0% | 91.4% | 3.7% | 1.9% | 0.0% | 1.3% | 0.0% | 2.2% | 3.2% |
| 040130715061 | No | 100.0% | 96.3% | 2.3% | 0.0% | 0.0% | 0.0% | 0.0% | 0.0% | 3.7% |
| 040130715062 | No | 100.0% | 95.0% | 3.7% | 2.1% | 0.0% | 0.0% | 0.0% | 0.3% | 2.6% |
| 040130715063 | No | 100.0% | 96.9% | 0.0% | 0.0% | 0.0% | 0.0% | 0.0% | 0.0% | 3.1% |
| 040130715064 | No | 100.0% | 97.6% | 2.3% | 1.1% | 0.0% | 0.0% | 0.0% | 0.0% | 1.3% |
| 040130715091 | No | 100.0% | 84.1% | 10.3% | 0.0% | 0.0% | 11.1% | 0.0% | 0.0% | 4.7% |
| 040130715092 | No | 100.0% | 80.9% | 13.8% | 4.9% | 0.0% | 0.9% | 0.0% | 2.3% | 11.0% |
| 040130715093 | No | 100.0% | 73.6% | 32.3% | 0.0% | 6.4% | 0.0% | 0.0% | 14.5% | 5.4% |
| 040130715094 | No | 100.0% | 60.2% | 11.0% | 4.1% | 0.0% | 30.3% | 0.0% | 2.6% | 2.8% |
| 040130715095 | No | 100.0% | 78.0% | 23.2% | 0.6% | 0.0% | 1.2% | 0.0% | 11.8% | 8.4% |
| 040130715101 | No | 100.0% | 85.4% | 14.7% | 3.9% | 0.4% | 1.8% | 0.0% | 1.3% | 7.2% |
| 040130715102 | No | 100.0% | 93.6% | 28.2% | 0.0% | 0.0% | 0.8% | 1.0% | 4.7% | 0.0% |
| 040130715103 | No | 100.0% | 73.2% | 26.7% | 0.0% | 1.9% | 5.6% | 0.0% | 12.8% | 6.5% |
| 040130715111 | No | 100.0% | 78.6% | 18.3% | 1.5% | 0.0% | 7.8% | 0.0% | 1.8% | 10.4% |
| 040130715112 | No | 100.0% | 70.6% | 21.1% | 0.0% | 0.0% | 5.3% | 0.0% | 0.0% | 24.1% |
| 040130715121 | No | 100.0% | 65.3% | 28.0% | 1.3% | 0.0% | 5.1% | 0.0% | 0.0% | 28.3% |
| 040130715122 | No | 100.0% | 97.2% | 23.4% | 0.6% | 0.0% | 0.0% | 0.0% | 0.0% | 2.2% |
| 040130715123 | Yes | 100.0% | 68.5% | 35.3% | 1.0% | 0.0% | 0.0% | 0.0% | 1.1% | 29.4% |
| 040130715124 | No | 100.0% | 93.2% | 6.2% | 1.6% | 3.4% | 0.0% | 0.0% | 0.0% | 1.8% |
| 040130715131 | No | 100.0% | 69.3% | 19.7% | 9.2% | 0.0% | 12.9% | 0.0% | 2.2% | 6.5% |
| 040130715132 | No | 100.0% | 75.5% | 16.3% | 7.5% | 0.0% | 1.5% | 0.0% | 10.3% | 5.2% |
| 040130715141 | No | 100.0% | 92.1% | 9.8% | 0.0% | 0.0% | 0.0% | 0.0% | 0.0% | 7.9% |
| 040130715142 | No | 100.0% | 73.2% | 23.8% | 2.7% | 0.7% | 3.3% | 0.0% | 3.4% | 16.7% |
| 040130715143 | No | 100.0% | 77.8% | 16.2% | 3.0% | 0.0% | 1.2% | 0.0% | 18.0% | 0.0% |
| 040130715151 | No | 100.0% 100.0% | 82.5% | 25.9% 9.8% | 0.6% | 4.2% | 0.0% | 0.0% | 1.7% 0.0% | 10.9% 5.3% |
| 040130715152 040130715153 | No No | 100.0% | 85.1% 62.6% | 3.2% | 26.1% | 0.0% | 5.3% | 0.0% | 3.2% | 2.8% |
| 040130715153 | No | 100.0% | 72.0% | 17.9% | 0.0% | 0.0% | 12.1% | 0.0% | 0.0% | 15.9% |
| 040130715154 | No | 100.0% | 80.1% | 29.5% | 3.7% | 1.6% | 12.1% | 0.0% | 1.6% | 13.9% |
| 040130715161 | No | 100.0% | 78.6% | 11.6% | 7.8% | 1.0% | 2.4% | 0.0% | 2.7% | 7.2% |
| 040130715182 | No | 100.0% | 78.8% | 20.0% | 3.8% | 0.0% | 2.4% | 0.0% | 9.6% | 10.4% |
| 040130715171 | No | 100.0% | 79.6% | 13.4% | 2.3% | 0.0% | 7.9% | 0.0% | 0.0% | 10.4% |
| 040130715172 040130715173 | Yes | 100.0% | 64.7% | 29.7% | 2.3% | 0.0% | 6.4% | 0.0% | 14.0% | 10.2% 8.8% |
| 040130716001 | Yes | 100.0% | 65.1% | 32.2% | 4.3% | 1.2% | 0.9% | 0.0% | 11.0% | 17.6% |
| 040130716002 | Yes | 100.0% | 67.4% | 67.3% | 4.3% 1.1% | 2.2% | 0.5% | 0.0% | 8.9% | 19.9% |
| 040130717011 | No | 100.0% | 67.4% | 30.2% | 1.3% | 0.3% | 1.0% | 1.8% | 13.5% | 14.7% |
| 040130717021 | No | 100.0% | 98.1% | 0.0% | 0.0% | 0.0% | 0.0% | 0.0% | 0.0% | 14.7% |
| 040130717021 | No | 100.0% | 98.1% 81.7% | 10.4% | 0.0% | 6.4% | 0.0% | 0.0% | 6.7% | 5.2% |
| 040130717022 | No | 100.0% | 90.2% | 10.4% | 3.2% | 0.4% | 0.0% | 0.0% | 0.0% | 6.7% |
| 040130717023 | No | 100.0% | 90.2% | 4.1% | 0.0% | 2.7% | 0.0% | 0.0% | 1.4% | 1.5% |
| 040130717024 | No | 100.0% | 68.6% | 28.1% | 3.4% | 0.0% | 0.0% | 0.0% | 0.0% | 28.1% |
| 040130717025 | No | 100.0% | 93.2% | 5.9% | 2.3% | 0.0% | 0.0% | 0.0% | 0.0% | 4.0% |
| | | | | | | | | | | |
| 040130718012 | No | 100.0% | 97.2% | 0.0% | 0.0% | 0.0% | 0.0% | 0.0% | 0.0% | 2.8% |
| 040130718013 | No | 100.0% | 86.3% | 9.6% | 2.3% | 0.0% | 0.0% | 0.0% | 0.0% | 11.4% |
| 040130718014 | No No | 100.0% 100.0% | 81.9% 100.0% | 9.9% 5.1% | 8.3% 0.0% | 0.0% | 0.0% | 0.0% | 9.9% 0.0% | 0.0% |
| 040130718015 | | | | | | | | | | 0.0% |

| GEO ID | Minority Above Average %? | Total Population | White | Hispanic or Latino | Black | American Indian | Asian | Native Hawaiian | Other | TwoRaces |
|------------------------------|---------------------------------|---------------------|-----------------------|-----------------------|--------------|--------------------|---------------------|--------------------|----------------|----------------|
| 040130718021 | No | 100.0% | 87.0% | 1.5% | 4.0% | 4.1% | 0.0% | 0.0% | 1.4% | 3.5% |
| 040130718022 | No | 100.0% | 95.3% | 2.3% | 0.0% | 0.0% | 2.4% | 0.0% | 0.0% | 2.3% |
| 040130718023 | No | 100.0% | 100.0% | 12.3% | 0.0% | 0.0% | 0.0% | 0.0% | 0.0% | 0.0% |
| 040130718024 | No | 100.0% | 83.4% | 16.5% | 0.0% | 0.1% | 0.0% | 0.0% | 12.5% | 4.0% |
| 040130719031 | No | 100.0% | 94.0% | 44.1% | 0.0% | 2.0% | 0.0% | 0.0% | 4.0% | 0.0% |
| 040130719032 | Yes | 100.0% | 62.4% | 47.0% | 0.0% | 9.4% | 9.9% | 0.0% | 5.3% | 12.9% |
| 040130719033 | No | 100.0% | 68.9% | 21.3% | 1.4% | 0.0% | 1.8% | 0.0% | 17.5% | 10.4% |
| 040130719034 | No | 100.0% | 80.0% | 0.0% | 0.0% | 8.3% | 0.0% | 0.0% | 0.0% | 11.7% |
| 040130719035 | Yes | 100.0% | 45.1% | 73.8% | 0.0% | 36.3% | 0.0% | 0.0% | 18.6% | 0.0% |
| 040130719036 | No | 100.0% | 71.5% | 0.0% | 0.0% | 0.0% | 10.5% | 0.0% | 7.9% | 10.1% |
| 040130719037 | No | 100.0% | 84.4% | 10.3% | 8.0% | 0.0% | 0.0% | 0.0% | 0.0% | 7.6% |
| 040130719061 | Yes | 100.0% | 58.8% | 40.6% | 13.7% | 0.2% | 2.1% | 0.0% | 8.4% | 16.7% |
| 040130719062 | Yes | 100.0% | 61.8% | 50.5% | 1.7% | 1.9% | 2.6% | 0.0% | 16.2% | 15.8% |
| 040130719063 | Yes | 100.0% | 58.7% | 52.5% | 9.0% | 1.1% | 1.7% | 0.0% | 17.1% | 12.5% |
| 040130719064 | Yes | 100.0% | 71.5% | 65.6% | 2.2% | 2.0% | 11.0% | 0.0% | 13.4% | 0.0% |
| 040130719091 | No | 100.0% | 79.3% | 20.0% | 3.9% | 1.7% | 1.6% | 0.0% | 6.2% | 7.3% |
| 040130719092 | Yes | 100.0% | 59.5% | 36.6% | 3.5% | 10.5% | 12.5% | 0.0% | 6.6% | 7.5% |
| 040130719093 | Yes | 100.0% | 57.2% 89.9% | 49.2% 33.7% | 5.6% | 2.6% | 1.8% 0.0% | 0.0% | 26.2% | 6.5% |
| 040130719094 040130719101 | No No | 100.0% 100.0% | 68.0% | 22.6% | 0.0% | 5.9% 2.2% | 0.0% | 0.0% | 0.0% 10.5% | 4.2% |
| 040130719101 040130719102 | Yes | 100.0% | 68.0% | 61.9% | 13.6% | 6.4% | 0.0% | 0.0% | 10.5% 15.6% | 7.8% |
| 040130719102 | No | 100.0% | 95.0% | 1.5% | 2.3% | 0.0% | 0.0% | 0.0% | 0.0% | 2.7% |
| 040130719103 | Yes | 100.0% | 31.1% | 57.9% | 1.3% | 0.0% | 5.0% | 2.8% | 40.5% | 19.2% |
| 040130719105 | Yes | 100.0% | 68.3% | 38.3% | 2.2% | 9.6% | 4.6% | 0.0% | 3.2% | 12.1% |
| 040130719111 | Yes | 100.0% | 56.6% | 30.6% | 9.5% | 0.0% | 7.0% | 0.0% | 9.0% | 17.8% |
| 040130719112 | No | 100.0% | 70.5% | 32.7% | 1.1% | 0.0% | 13.1% | 0.0% | 10.0% | 5.3% |
| 040130719121 | Yes | 100.0% | 75.7% | 46.9% | 3.8% | 0.2% | 0.0% | 0.0% | 18.7% | 1.7% |
| 040130719122 | Yes | 100.0% | 59.0% | 42.2% | 7.0% | 0.0% | 1.9% | 0.0% | 8.0% | 24.1% |
| 040130719131 | No | 100.0% | 69.4% | 31.7% | 0.5% | 3.9% | 6.6% | 0.0% | 6.2% | 13.4% |
| 040130719132 | Yes | 100.0% | 44.2% | 24.1% | 21.3% | 0.0% | 0.0% | 0.0% | 7.0% | 27.5% |
| 040130719133 | Yes | 100.0% | 52.6% | 56.4% | 0.0% | 0.7% | 0.9% | 0.0% | 15.7% | 30.0% |
| 040130719141 | Yes | 100.0% | 35.8% | 62.3% | 9.5% | 2.2% | 0.0% | 2.2% | 8.1% | 42.2% |
| 040130719142 | Yes | 100.0% | 51.9% | 69.1% | 0.0% | 0.0% | 0.0% | 0.0% | 29.8% | 18.4% |
| 040130719143 | Yes | 100.0% | 60.8% | 49.3% | 3.0% | 0.0% | 6.5% | 1.3% | 10.6% | 17.8% |
| 040130719151 | Yes | 100.0% | <mark>66.3%</mark> | 55.1% | 2.5% | 5.3% | 0.0% | 0.0% | 22.2% | 3.7% |
| 040130719152 | No | 100.0% | 68.8% | 19.9% | 7.8% | 8.4% | 0.9% | 0.0% | 0.0% | 14.1% |
| 040130719153 | Yes | 100.0% | 50.4% | 37.5% | 7.7% | 1.0% | 2.9% | 0.0% | 11.8% | 26.3% |
| 040130820021 | Yes | 100.0% | 40.5% | 58.0% | 14.3% | 0.0% | 0.0% | 0.0% | 17.5% | 27.8% |
| 040130820022 | Yes | 100.0% | 68.2% | 55.4% | 11.5% | 1.0% | 4.8% | 1.3% | 1.3% | 11.7% |
| 040130820023 | Yes | 100.0% | 61.5% | 72.3% | 0.0% | 0.0% | 0.0% | 0.0% | 3.1% | 35.4% |
| 040130820071 | Yes | 100.0% | 59.4% | 59.6% | 11.3% | 0.0% | 0.4% | 0.0% | 5.6% | 23.3% |
| 040130820072 040130820081 | Yes | 100.0% | 58.6% | 86.0% | 1.7% | 0.0% | 0.6% | 0.0% | 6.9% | 32.2% |
| 040130820081 | Yes Yes | 100.0% 100.0% | 42.5% 41.9% | 81.7% 74.5% | 2.2% | 0.0% | 0.0% 3.4% | 0.0% 9.4% | 16.1% 5.5% | 39.2% 39.9% |
| 040130820082 | Yes | 100.0% | 41.9% | 74.5% | 0.0% 2.4% | 0.0% | 0.6% | 0.0% | 20.7% | 27.1% |
| 040130820083 | Yes | 100.0% | 46.2% | 82.0% | 7.1% | 4.4% | 0.0% | 0.0% | 11.8% | 30.5% |
| 040130820092 | Yes | 100.0% | 62.9% | 81.8% | 0.2% | 5.0% | 0.0% | 0.0% | 10.1% | 21.8% |
| 040130820101 | Yes | 100.0% | 55.9% | 72.4% | 4.5% | 0.4% | 0.0% | 0.0% | 30.0% | 9.2% |
| 040130820102 | Yes | 100.0% | 29.7% | 50.0% | 28.1% | 1.1% | 0.0% | 0.0% | 6.4% | 34.6% |
| 040130820121 | Yes | 100.0% | 51.7% | 44.6% | 5.3% | 0.0% | 4.3% | 0.0% | 13.9% | 24.9% |
| 040130820122 | Yes | 100.0% | 54.6% | 71.8% | 3.1% | 1.1% | 3.9% | 0.5% | 10.9% | 25.9% |
| 040130820123 | Yes | 100.0% | 43.1% | 59.6% | 11.9% | 1.6% | 0.3% | 0.0% | 20.9% | 22.2% |
| 040130820161 | No | 0.0% | 0.0% | 0.0% | 0.0% | 0.0% | 0.0% | 0.0% | 0.0% | 0.0% |
| 040130820162 | Yes | 100.0% | 41.9% | 55.3% | 10.0% | 0.5% | 11.3% | 0.0% | 21.4% | 14.9% |
| 040130820171 | Yes | 100.0% | 44.8% | 51.5% | 37.2% | 2.1% | 2.0% | 0.0% | 9.2% | 4.7% |
| 040130820172 | No | 0.0% | 0.0% | 0.0% | 0.0% | 0.0% | 0.0% | 0.0% | 0.0% | 0.0% |
| 040130820173 | Yes | 100.0% | 33.7% | 54.9% | 23.4% | 0.0% | 6.2% | 0.0% | 13.2% | 23.4% |
| 040130820181 | Yes | 100.0% | 38.4% | 69.6% | 3.9% | 3.1% | 6.1% | 0.0% | 22.4% | 26.1% |
| 040130820182 | Yes | 100.0% | 35.8% | 73.0% | 15.7% | 2.9% | 1.9% | 1.8% | 25.0% | 16.9% |
| 040130820191 | Yes | 100.0% | 57.7% | 33.0% | 13.9% | 0.0% | 3.8% | 0.0% | 5.9% | 18.7% |
| 040130820192 | Yes | 100.0% | 46.9% | 35.2% | 6.8% | 0.4% | 22.0% | 0.0% | 10.0% | 13.9% |
| 040130820201 | Yes | 100.0% | 54.1% | 43.4% | 6.8% | 0.0% | 4.4% | 0.0% | 26.0% | 8.7% |

| GEO ID 040130820202 040130820211 040130820212 040130820212 040130820221 040130820221 040130820222 040130820231 040130820232 040130820232 040130820232 040130820232 040130820232 040130820232 040130820233 040130820241 040130820251 040130820262 040130820273 040130820273 040130820273 040130820273 040130820273 040130820273 040130820273 040130820274 040130820275 040130820275 04013082042 04013082043 04013082043 04013082043 04013082043 04013082043 04013082043 04013082043 04013082043 04013082043 04013082043 04013082043 04013082043 < | %? Yes Ye | Population 100.0% 100.0% 100.0% 100.0% 100.0% 100.0% 100.0% 100.0% 100.0% 100.0% 100.0% 100.0% 100.0% 100.0% 100.0% 100.0% 100.0% 100.0% 100.0% 100.0% 100.0% 100.0% 100.0% 100.0% 100.0% 100.0% 100.0% 100.0% 100.0% 100.0% 100.0% 100.0% 100.0% 100.0% 100.0% 100.0% 100.0% 100.0% 100.0% 100.0% 100.0% 100.0% 100.0% 100.0% | White 55.7% 51.1% 89.6% 34.6% 55.7% 46.3% 48.9% 52.3% 69.5% 67.5% 47.0% 46.1% 55.2% 44.9% 56.3% 37.7% 39.0% 54.0% 57.8% 18.8% 37.8% 49.0% 44.2% 43.3% 30.6% | Latino 33.9% 42.1% 54.8% 55.1% 46.9% 53.6% 37.5% 44.9% 49.2% 49.2% 49.2% 49.2% 49.2% 49.2% 49.2% 49.2% 49.2% 49.2% 49.2% 49.2% 49.2% 49.2% 49.2% 49.2% 49.2% 49.2% 49.2% 49.2% 49.2% 49.2% 49.2% 49.2% 49.2% 49.2% 49.2% 49.2% 49.2% 49.2% 49.2% 49.2% 49.2% 49.2% 49.2% 49.2% 49.2% 49.2% 49.2% 49.2% 49.2% 49.2% 49.2% 49.2% 49.2% 49.2% 49.2% 49.2% 49.2% 49.2% 49.2% 49.2% 49.2% 49.2% 49.2% 49.2% 49.2% 49.2% 49.2% 49.2% 49.2% 49.2% 49.2% 49.2% 49.2% 49.2% 49.2% 49.2% 49.2% 49.2% 49.2% 49.2% 49.2% 49.2% 49.2% 49.2% 49.2% 49.2% 49.2% 49.2% 49.2% 49.2% 49.2% 49.2% 49.2% 49.2% 49.2% 49.2% 49.2% 49.2% 49.2% 49.2% 49.2% 49.2% 49.2% 49.2% 49.2% 49.2% 49.2% 49.2% 49.2% 49.2% 49.2% 49.2% 49.2% 49.2% 49.2% 49.2% 49.2% 49.2% 49.2% 49.2% 49.2% 49.2% 49.2% 49.2% 49.2% 49.2% 49.2% 49.2% 49.2% 49.2% 49.2% 49.2% 49.2% 49.2% 49.2% 49.2% 49.2% 49.2% 49.2% 49.2% 49.2% 49.2% 49.2% 49.2% 49.2% 49.2% 49.2% 49.2% 49.2% 49.2% 49.2% 49.2% 49.2% 49.2% 49.2% 49.2% 49.2% 49.2% 49.2% 49.2% 49.2% 49.2% 49.2% 49.2% 49.2% 49.2% 49.2% 49.2% 49.2% 49.2% 49.2% 49.2% 49.2% 49.2% 49.2% 49.2% 49.2% 49.2% 49.2% 49.2% 49.2% 49.2% 49.2% 49.2% 49.2% 49.2% 49.2% 49.2% 49.2% 49.2% 49.2% 49.2% 49.2% 49.2% 49.2% 49.2% 49.2% 49.2% 49.2% 49.2% 49.2% 49.2% 49.2% 49.2% 49.2% 49.2% 49.2% 49.2% 49.2% 49.2% 49.2% 49.2% 49.2% 49.2% 49.2% 49.2% 49.2% 49.2% 49.2% 49.2% 49.2% 49.2% 49.2% 49.2% 49.2% 49.2% 49.2% 49.2% 49.2% 49.2% 49.2% 49.2% 49.2% 49.2% 49.2% 49.2% 49.2% 49.2% 49.2% 49.2% 49.2% 49.2% 49.2% 49.2% 49.2% 49.2% 49.2% 49.2% 49.2% 49.2% 49.2% 49.2% 49.2% 49.2% 49.2% 49.2% 49.2% 49.2% 4 | Black 10.3% 13.4% 0.1% 14.6% 3.7% 1.0% 6.9% 16.5% 2.8% 9.5% 8.7% 10.5% 20.5% 21.9% 12.6% 0.0% 28.2% 8.6% 1.1% 13.4% 36.4% 1.7% 14.3% 2.4% 16.2% 18.7% | Indian 0.0% 0.8% 0.2% 0.0% 9.7% 4.7% 3.6% 0.0% 0.0% 0.0% 0.0% 0.0% 1.3% 0.0% 1.2% 0.9% 1.2% 0.9% 1.2% 0.9% 1.2% 0.9% 1.3% 0.0% 0.9% 1.3% 0.0% 0.0% 0.0% 0.0% 0.0% 0.0% 0.0% 0.0% 0.0% 0.0% 0.0% 0.0% 0.0% 0.0% 0.0% 0.0% 0.0% 0.0% 0.0% 0.0% 0.0% 0.0% 0.0% 0.0% 0.0% 0.0% 0.0% 0.0% 0.0% 0.0% 0.0% 0.0% 0.0% 0.0% 0.0% 0.0% 0.0% 0.0% 0.0% 0.0% 0.0% 0.0% 0.0% 0.0% 0.0% 0.0% 0.0% 0.0% 0.0% 0.0% 0.0% 0.0% 0.0% 0.0% 0.0% 0.0% 0.0% 0.0% 0.0% 0.0% 0.0% 0.0% 0.0% 0.0% 0.0% 0.0% 0.0% 0.0% 0.0% 0.0% 0.0% 0.0% 0.0% 0.0% 0.0% 0.0% 0.0% 0.0% 0.0% 0.0% 0.0% 0.0% 0.0% 0.0% 0.0% 0.0% 0.0% 0.0% 0.0% 0.0% 0.0% 0.0% 0.0% 0.0% 0.0% 0.0% 0.0% 0.0% 0.0% 0.0% 0.0% 0.0% 0.0% 0.0% 0.0% 0.0% 0.0% 0.0% 0.0% 0.0% 0.0% 0.0% 0.0% 0.0% 0.0% 0.0% 0.0% 0.0% 0.0% 0.0% 0.0% 0.0% 0.0% 0.0% 0.0% 0.0% 0.0% 0.0% 0.0% 0.0% 0.0% 0.0% 0.0% 0.0% 0.0% 0.0% 0.0% 0.0% 0.0% 0.0% 0.0% 0.0% 0.0% 0.0% 0.0% 0.0% 0.0% 0.0% 0.0% 0.0% 0.0% 0.0% 0.0% 0.0% 0.0% 0.0% 0.0% 0.0% 0.0% 0.0% 0.0% 0.0% 0.0% 0.0% 0.0% 0.0% 0.0% 0.0% 0.0% 0.0% 0.0% 0.0% 0.0% 0.0% 0.0% 0.0% 0.0% 0.0% 0.0% 0.0% 0.0% 0.0% 0.0% 0.0% 0.0% 0.0% 0.0% 0.0% 0.0% 0.0% 0.0% 0.0% 0.0% 0.0% 0.0% 0.0% 0.0% 0.0% 0.0% 0.0% 0.0% 0.0% 0.0% 0.0% 0.0% 0.0% 0.0% 0.0% 0.0% 0.0% 0.0% 0.0% 0.0% 0.0% 0.0% 0.0% 0.0% 0.0% 0.0% 0.0% 0.0% 0.0% 0.0% 0.0% 0.0% 0.0% 0.0% 0.0% 0.0% 0.0% 0.0% 0.0% 0.0% 0.0% 0.0% 0.0% 0.0% 0.0% 0.0% 0.0% 0.0% 0.0% 0.0% 0.0% 0.0% 0.0% 0.0% 0.0% 0.0% 0.0% 0.0% 0.0% 0.0% 0.0% 0.0% 0.0% 0.0% 0.0% 0.0% 0.0% 0.0% 0.0% 0.0% 0.0% 0.0% 0.0% 0.0% 0.0% 0.0% 0.0% 0.0% 0.0% 0.0% 0.0% 0.0% 0.0% 0.0% 0.0% 0.0% 0.0% 0.0% 0.0% 0.0% 0.0% 0.0% 0.0% 0.0% 0.0% 0.0% 0.0% 0.0% 0.0% 0.0% 0.0% 0.0% 0.0% 0.0% 0.0% 0.0% 0.0% 0.0% 0.0% 0.0% 0.0% 0.0% 0.0% 0.0% 0.0% 0.0% 0.0% 0.0% 0.0% 0.0% 0.0% | Asian 10.3% 2.7% 0.0% 1.9% 1.1% 2.3% 4.5% 6.0% 3.6% 2.4% 3.2% 9.1% 0.0% 7.3% 0.0% 5.2% 1.9% 0.0% 1.0% 0.0% 6.0% 0.0% 6.0% | Hawaiian 0.0% 0.0% 0.0% 0.0% 0.0% 0.0% 0.0% 0.0% 0.0% 0.0% 0.0% 0.0% 0.0% 0.0% 0.0% 0.0% 0.0% 0.0% 0.0% 0.0% 0.0% 0.0% 0.0% 0.0% 0.0% 0.0% 0.0% 0.0% 0.0% 0.0% 0.0% 0.0% | Other 20.3% 6.7% 4.3% 11.1% 6.4% 23.5% 4.3% 13.0% 16.3% 8.3% 11.0% 14.9% 10.4% 14.1% 21.0% 14.8% 9.4% 17.8% 13.5% 4.3% 5.8% 20.2% 5.9% 19.6% | TwoRaces 3.3% 25.3% 25.3% 37.1% 23.5% 22.3% 31.3% 12.2% 7.8% 23.5% 9.6% 17.7% 23.0% 12.9% 3.5% 12.9% 3.5% 12.9% 3.5% 12.9% 3.5% 12.9% 12.9% 12.9% 12.9% 12.9% 12.9% 12.9% 12.9% 12.9% 12.9% 12.9% 12.9% 12.9% 12.9% 12.9% 12.9% 12.9% 12.9% 12.9% 12.9% 12.9% 12.9% 12.9% 12.9% 12.9% 12.9% 12.9% 12.9% 12.9% 12.9% 12.9% 12.9% 12.9% 12.9% 12.9% 12.9% 12.9% 12.9% 12.9% 12.9% 12.9% 12.9% 12.9% 12.9% 12.9% 12.9% 12.9% 12.9% 12.9% 12.9% 12.9% 13.9% 12.9% 12.9% 13.9% 12.9% 13.9% 12.9% 12.9% 13.9% 13.9% 13.9% 13.9% 13.9% 13.9% 13.9% 13.9% 13.9% 13.9% 13.9% 13.9% 13.9% 13.9% 13.9% 13.9% 13.9% 13.9% 13.9% 13.9% 13.9% 13.9% 13.9% 13.9% 13.9% 13.9% 13.9% 13.9% 13.9% 13.9% 13.9% 13.9% 13.9% 13.9% 13.9% 13.9% 13.9% 13.9% 13.9% 13.9% 13.9% 13.9% 13.9% 13.9% 13.9% 13.9% 13.9% 13.9% 13.9% 13.9% 13.9% 13.9% 13.9% 13.9% 13.9% 13.9% 13.9% 13.9% 13.9% 13.9% 13.9% 13.9% 13.9% 13.9% 13.9% 13.9% 13.9% 13.9% 13.9% 13.9% 13.9% 13.9% 13.9% 13.9% 13.9% 13.9% 13.9% 13.9% 13.9% 13.9% 13.9% 13.9% 13.9% 13.9% 13.9% 13.9% 13.9% 13.9% 13.9% 13.9% 13.9% 13.9% 13.9% 13.9% 13.9% 13.9% 13.9% 13.9% 13.9% 13.9% 13.9% 13.9% 13.9% 13.9% 13.9% 13.9% 13.9% 13.9% 13.9% 13.9% 13.9% 13.9% 13.9% 13.9% 13.9% 13.9% 13.9% 13.9% 13.9% 13.9% 13.9% 13.9% 13.9% 13.9% 13.9% 13.9% 13.9% 13.9% 13.9% 13.9% 13.9% 13.9% 13.9% 13.9% 13.9% 13.9% 13.9% 13.9% 13.9% 13.9% 13.9% 13.9% 13.9% 13.9% 13.9% 13.9% 13.9% 13.9% 13.9% 13.9% 13.9% 13.9% 13.9% 13.9% 13.9% 13.9% 13.9% 13.9% 13.9% 13.9% 13.9% 13.9% 13.9% 13.9% 13.9% 13.9% 13.9% 13.9% 13.9% 13.9% 13.9% 13.9% 13.9% 13.9% 13.9% 13.9% 13.9% 13.9% 13.9% 13.9% 13.9% 13.9% 13.9% 13.9% 13.9% 13.9% 13.9% 13.9% 13.9% 13.9% 13.9% 13.9% 13.9% 13.9% 13.9% 13.9% 13.9% 13.9% 13.9% 13.9% 13.9% 13.9% 13.9% 13.9% 13.9% 13.9% 13.9% 13.9% 13.9% 13.9% 13.9% 13.9% |
|----------------------------------------------------------------------------------------------------------------------------------------------------------------------------------------------------------------------------------------------------------------------------------------------------------------------------------------------------------------------------------------------------------------------------------------------------------------------------------------------------------------------------------------------------------------------------------------------------------------------------------------------------------------------------------------------------------------------------------------------------------------------------------------------------------------------------------------------------------------------------------------------------------------------------------------------------------------------------------------------------------------------------------------------------------------------------------------------------------------------------------------------------------------------------------------------------------------------------------------------------------------------------------------------------------------------------------------------------------------------------------------------------------------------------------------------------------------------------------------------------------------------------------------------------------------------------------------------------------------------------------------------------------------------------------------------------------------------------------------------------------------------------------------------------------------------------------------------------------------------------------------------------------------------------------------------------------------------------------------------------------------------------------------------------------------------------------------------------------------------------------------------------------------------------------------------------------------------------------------------------------------------------------------------------------------------------------------------------------------------------------------------------------------------------------------------------------------------------------------------------------------------------------------------------------------------------------------------------------------------------------------------------------------------------------------------------------------------------------------------------------------------------------------------------------------------------------------------------------------------------------------------------------------------------------------------------------------------------------------------------------------------------------------------------------------------------------------------------------------------------------------------------------------------------------------------------------------------------------------------------------------------------------------------------------------------------------------------------------------------------------------------------------------------------------------------------------------------------------------------------------------------------------------------------------------------------------------------------------------------------------------------------------------------------------------------------------------------------------------------------------------------------------------------------------------------------------------------------------------------------------------------------------------------------------------------------------------------------------------------------------------------------------------------------------------------------------------------------------------------------------------------------------------------------------------------------------------------------------------------------------------------------------------------------------------------------------------------------------------------------------------------------------------------------------------------------------------------------------------------------------------------------------------------------------------------------------------------------------------------------------------------------------------------------------------------------------------------------------------------------------------------------------------------------------------------------------------------------------------------------------------------------------------------------------------------------------------------------------------------------------------------------------------------------------------------------------------------------------------------------------------------------------------------------------------------------------------------------------------------------------------------------------------------------------------------------------------------------------------------------------------------------------------------------------------------------------------------------------------------------------------------------------------------------------------------------------------------------------------------------------------------------------------------------------------------------------------------------------------------------------------------------------------------------------------------------------------------------------------------------------------------------------------------------------------------------------------------------------------------------------------------------------------------------------------------------------------------------------------------------------------------------------------------------------------------------------------------------------------------------------------------------------------------------------------------------------------------------------------------------------------------------------------------------------------------------------------------------------------------------------------------------------------------------------------------------------------------------------------------------------------------------------------------------------------------------------------------------------------------------------------------------------------------------------------------------------------------------|---------------------------------------------------------------------------------------------------------------------------------------------------------------------------------------------------------------------------------------------------------------------------------------------------------------------------------------------------------------------------------------------------------------------------------------------------------------------------------------------------------------------------------------------------------------------------------------------------------------------------------------------------------------|----------------------------------------------------------------------------------------------------------------------------------------------------------------------------------------------------------------------------------------------------------------------------------------------------------------------------------------------------------------------------------------------------------------------------------------------------------------------------------------------------------------------------------------------------------------------------------------------------------------------------------------------------------------------------------------------------------------------------------------------------------------------------------------|----------------------------------------------------------------------------------------------------------------------------------------------------------------------------------------------------------------------------------------|-------------------------------------------------------------------------------------------------------------------------------------------------------------------------------------------------------------------------------------------------------------------------------------------------------------------------------------------------------------------------------------------------------------------------------------------------------------------------------------------------------------------------------------------------------------------------------------------------------------------------------------------------------------------------------------------------------------------------------------------------------------------------------------------------------------------------------------------------------------------------------------------------------------------------------------------------------------------------------------------------------------------------------------------------------------------------------------------------------------------------------------------------------------------------------------------------------------------------------------------------------------------------------------------------------------------------------------------------------------------------------------------------------------------------------------------------------------------------------------------------------------------------------------------------------------------------------------------------------------------------------------------------------------------------------------------------------------------------------------------------------------------------------------------------------------------------------------------------------------------------------------------------------------------------------------------------------------------------------------------------------------------------------------------------------------------------------------------------------------------------------------------------------------------------------------------------------------------------------------------------------------------------------------------------------------------------------------------------------------------------------------------------------------------------------------------------------------------------------------------------------------------------------------------------------------------------------------------------------------------------------------------------------------------------------------------------------------------------------------------------------------------------------------------------------------------------------------------------------------------------------------------------------------------------------------------------------------------------------------------------------------------------------------------------------------------------------------------------------------------------------------------------------------------------------------------|-------------------------------------------------------------------------------------------------------------------------------------------------------------------------------------------------------------------------------------|----------------------------------------------------------------------------------------------------------------------------------------------------------------------------------------------------------------------------------------------------------------------------------------------------------------------------------------------------------------------------------------------------------------------------------------------------------------------------------------------------------------------------------------------------------------------------------------------------------------------------------------------------------------------------------------------------------------------------------------------------------------------------------------------------------------------------------------------------------------------------------------------------------------------------------------------------------------------------------------------------------------------------------------------------------------------------------------------------------------------------------------------------------------------------------------------------------------------------------------------------------------------------------------------------------------------------------------------------------------------------------------------------------------------------------------------------------------------------------------------------------------------------------------------------------------------------------------------------------------------------------------------------------------------------------------------------------------------------------------------------------------------------------------------------------------------------------------------------------------------------------------------------------------------------------------------------------------------------------------------------------------------------------------------------------------------------------------------------------------------------------------------------------------------------------------------------------------------------------------------------------------------------------------------------------------------------------------------------------------------------------------------------------------------------------------------------------------------------------------------------------------------------------------------------------------------------------------------------------------------------------------------------------------------------------------------------------------------------------------------------------------------------------------------------------------------------------------|----------------------------------------------------------------------------------------------------------------------------------------------|----------------------------------------------------------------------------------------------------------------------------------------------------------------------------------------------------------------------------------------------------------------------------------------------------------------------------------------------------------------------------------------------------------------------------------------------------------------------------------------------------------|----------------------------------------------------------------------------------------------------------------------------------------------------------------------------------------------------------------------|---------------------------------------------------------------------------------------------------------------------------------------------------------------------------------------------------------------------------------------------------------------------------------------------------------------------------------------------------------------------------------------------------------------------------------------------------------------------------------------------------------------------------------------------------------------------------------------------------------------------------------------------------------------------------------------------------------------------------------------------------------------------------------------------------------------------------------------------------------------------------------------------------------------------------------------------------------------------------------------------------------------------------------------------------------------------------------------------------------------------------------------------------------------------------------------------------------------------------------------------------------------------------------------------------------------------------------------------------------------------------------------------------------------------------------------------------------------------------------------------------------------------------------------------------------------------------------------------------------------------------------------------------------------------------------------------------------------------------------------------------------------------------------------------------------------------------------------------------------------------------------------------------------------------------------------------------------------------------------------------------------------------------------------------------------------------------------------------------------------------------------------------------------------------------------------------------------------------------------------------------------------------------------------------------------------------------------------------------------------------------------------------------------------------------------------------------------------------------------------------------------------------------------------------------------------------------------------------------------------------------------------------------------------------------------------------------------------------------------------|
| 040130820211 040130820221 040130820221 040130820222 040130820223 040130820231 040130820233 040130820233 040130820233 040130820234 040130820241 040130820241 040130820242 040130820243 040130820243 040130820263 040130820273 040130820273 040130820273 040130820273 040130820273 040130820273 040130820273 040130820273 040130820273 040130820273 040130820273 040130820273 04013082041 04013082052 040130822053 040130822063 040130822063 040130822063 040130822071 040130822083 040130822083 040130822083 040130822083 040130822083 040130822083 040130822083 <th>Yes Yes Y</th> <th>100.0% 100.0% 100.0% 100.0% 100.0% 100.0% 100.0% 100.0% 100.0% 100.0% 100.0% 100.0% 100.0% 100.0% 100.0% 100.0% 100.0% 100.0%</th> <th>51.1% 89.6% 34.6% 55.7% 46.3% 48.9% 52.3% 69.5% 67.5% 47.0% 46.1% 55.2% 44.9% 56.3% 37.7% 39.0% 54.0% 57.8% 18.8% 37.8% 44.2% 43.3% 30.6%</th> <th>42.1% 54.8% 55.1% 51.6% 46.9% 53.6% 37.5% 58.0% 49.2% 47.8% 39.5% 48.3% 42.8% 58.2% 58.2% 58.2% 58.2% 58.2% 58.2% 58.2% 58.2% 58.2% 58.2% 58.2% 58.2% 58.2% 58.2% 58.2% 58.2% 58.2% 58.2% 58.2% 58.2% 58.2% 58.2% 58.2% 58.2% 58.2% 58.2% 58.2% 58.2% 58.2% 58.2% 58.2% 58.2% 58.2% 58.2% 58.2% 58.2% 58.2% 58.2% 58.2% 58.2% 58.2% 58.2% 58.2% 58.2% 58.2% 58.2% 58.2% 58.2% 58.2% 58.2% 58.2% 58.2% 58.2% 58.2% 58.2% 58.2% 58.2% 58.2% 58.2% 58.2% 58.2% 58.2% 58.2% 58.2% 58.2% 58.2% 58.2% 58.2% 58.2% 58.2% 58.2% 58.2% 58.2% 58.2% 58.2% 58.2% 58.2% 58.2% 58.2% 58.2% 58.2% 58.2% 58.2% 58.2% 58.2% 58.2% 58.2% 58.2% 58.2% 58.2% 58.2% 58.2% 58.2% 58.2% 58.2% 58.2% 58.2% 58.2% 58.2% 58.2% 58.2% 58.2% 58.2% 58.2% 58.2% 58.2% 58.2% 58.2% 58.2% 58.2% 58.2% 58.2% 58.2% 58.2% 58.2% 58.2% 58.2% 58.2% 58.2% 58.2% 58.2% 58.2% 58.2% 58.2% 58.2% 58.2% 58.2% 57.2% 57.2% 57.2% 57.2% 57.2% 57.2% 57.2% 57.2% 57.2% 57.2% 57.2% 57.2% 57.2% 57.2% 57.2% 57.2% 57.2% 57.2% 57.2% 57.2% 57.2% 57.2% 57.2% 57.2% 57.2% 57.2% 57.2% 57.2% 57.2% 57.2% 57.2% 57.2% 57.2% 57.2% 57.2% 57.2% 57.2% 57.2% 57.2% 57.2% 57.2% 57.2% 57.2% 57.2% 57.2% 57.2% 57.2% 57.2% 57.2% 57.2% 57.2% 57.2% 57.2% 57.2% 57.2% 57.2% 57.2% 57.2% 57.2% 57.2% 57.2% 57.2% 57.2% 57.2% 57.2% 57.2% 57.2% 57.2% 57.2% 57.2% 57.2% 57.2% 57.2% 57.2% 57.2% 57.2% 57.2% 57.2% 57.2% 57.2% 57.2% 57.2% 57.2% 57.2% 57.2% 57.2% 57.2% 57.2% 57.2% 57.2% 57.2% 57.2% 57.2% 57.2% 57.2% 57.2% 57.2% 57.2% 57.2% 57.2% 57.2% 57.2% 57.2% 57.2% 57.2% 57.2% 57.2% 57.2% 57.2% 57.2% 57.2% 57.2% 57.2% 57.2% 57.2% 57.2% 57.2% 57.2% 57.2% 57.2% 57.2% 57.2% 57.2% 57.2% 57.2% 57.2% 57.2% 57.2% 57.2% 57.2% 57.2% 57.2% 57.2% 57.2% 57.2% 57.2% 57.2% 57.2% 57.2% 57.2% 57.2% 57.2% 57.2% 57.2% 57.2% 57.2% 57.2% 57.2% 57.2% 57.2% 57.2% 57.2% 57.2% 57.2% 57.2% 57.2% 57.2% 57.2% 57.2% 57.2% 57.2% 57.2% 57.2% 57.2% 57.2% 57.2% 57.2% 57.2% 57.2% 57.2% 57.2% 57.2% 57.2% 57.2% 57.2% 57.2% 57.2% 57.2% 57.2% 57.2% 57.2% 57.2% 57.2% 57.2% 57.2% 57.2% 57.2% 57.2% 57.2% 57.2% 57.2% 57.2% 57.2% 57.2% 57.2% 57.2% 57.2% 57.2% 57.2% 57.2% 57.2%</th> <th>13.4% 0.1% 14.6% 3.7% 1.0% 6.9% 16.5% 2.8% 9.5% 8.7% 10.5% 20.5% 21.9% 12.6% 0.0% 28.2% 8.6% 1.1% 13.4% 36.4% 1.7% 14.3% 2.4%</th> <th>0.8% 0.2% 0.0% 9.7% 4.7% 3.6% 0.0% 0.0% 1.3% 0.0% 0.8% 0.0% 2.9% 1.2% 25.5% 0.9% 1.2% 25.5% 0.9% 1.3% 2.5% 3.5% 1.4% 0.0%</th> <th>2.7% 0.0% 1.9% 2.3% 4.5% 6.0% 3.6% 2.4% 3.2% 9.1% 0.0% 0.7% 7.3% 0.0% 5.2% 1.9% 0.0% 6.0%</th> <th>0.0% 0.0% 0.0% 0.0% 0.0% 0.0% 0.0% 0.0%</th> <th>6.7% 4.3% 11.1% 6.4% 23.5% 4.3% 13.0% 16.3% 8.3% 11.0% 14.9% 10.4% 14.1% 21.0% 14.8% 9.4% 17.8% 13.5% 4.3% 5.8% 20.2% 5.9%</th> <th>25.3% 5.8% 37.1% 22.3% 31.3% 12.2% 7.8% 23.5% 9.6% 17.7% 23.0% 5.2% 12.9% 3.5% 12.9% 3.5% 31.4% 26.7% 23.2% 33.7% 30.9% 29.4%</th> | Yes Y | 100.0% 100.0% 100.0% 100.0% 100.0% 100.0% 100.0% 100.0% 100.0% 100.0% 100.0% 100.0% 100.0% 100.0% 100.0% 100.0% 100.0% 100.0% | 51.1% 89.6% 34.6% 55.7% 46.3% 48.9% 52.3% 69.5% 67.5% 47.0% 46.1% 55.2% 44.9% 56.3% 37.7% 39.0% 54.0% 57.8% 18.8% 37.8% 44.2% 43.3% 30.6% | 42.1% 54.8% 55.1% 51.6% 46.9% 53.6% 37.5% 58.0% 49.2% 47.8% 39.5% 48.3% 42.8% 58.2% 58.2% 58.2% 58.2% 58.2% 58.2% 58.2% 58.2% 58.2% 58.2% 58.2% 58.2% 58.2% 58.2% 58.2% 58.2% 58.2% 58.2% 58.2% 58.2% 58.2% 58.2% 58.2% 58.2% 58.2% 58.2% 58.2% 58.2% 58.2% 58.2% 58.2% 58.2% 58.2% 58.2% 58.2% 58.2% 58.2% 58.2% 58.2% 58.2% 58.2% 58.2% 58.2% 58.2% 58.2% 58.2% 58.2% 58.2% 58.2% 58.2% 58.2% 58.2% 58.2% 58.2% 58.2% 58.2% 58.2% 58.2% 58.2% 58.2% 58.2% 58.2% 58.2% 58.2% 58.2% 58.2% 58.2% 58.2% 58.2% 58.2% 58.2% 58.2% 58.2% 58.2% 58.2% 58.2% 58.2% 58.2% 58.2% 58.2% 58.2% 58.2% 58.2% 58.2% 58.2% 58.2% 58.2% 58.2% 58.2% 58.2% 58.2% 58.2% 58.2% 58.2% 58.2% 58.2% 58.2% 58.2% 58.2% 58.2% 58.2% 58.2% 58.2% 58.2% 58.2% 58.2% 58.2% 58.2% 58.2% 58.2% 58.2% 58.2% 58.2% 58.2% 58.2% 58.2% 58.2% 58.2% 58.2% 58.2% 58.2% 58.2% 58.2% 58.2% 58.2% 58.2% 58.2% 57.2% 57.2% 57.2% 57.2% 57.2% 57.2% 57.2% 57.2% 57.2% 57.2% 57.2% 57.2% 57.2% 57.2% 57.2% 57.2% 57.2% 57.2% 57.2% 57.2% 57.2% 57.2% 57.2% 57.2% 57.2% 57.2% 57.2% 57.2% 57.2% 57.2% 57.2% 57.2% 57.2% 57.2% 57.2% 57.2% 57.2% 57.2% 57.2% 57.2% 57.2% 57.2% 57.2% 57.2% 57.2% 57.2% 57.2% 57.2% 57.2% 57.2% 57.2% 57.2% 57.2% 57.2% 57.2% 57.2% 57.2% 57.2% 57.2% 57.2% 57.2% 57.2% 57.2% 57.2% 57.2% 57.2% 57.2% 57.2% 57.2% 57.2% 57.2% 57.2% 57.2% 57.2% 57.2% 57.2% 57.2% 57.2% 57.2% 57.2% 57.2% 57.2% 57.2% 57.2% 57.2% 57.2% 57.2% 57.2% 57.2% 57.2% 57.2% 57.2% 57.2% 57.2% 57.2% 57.2% 57.2% 57.2% 57.2% 57.2% 57.2% 57.2% 57.2% 57.2% 57.2% 57.2% 57.2% 57.2% 57.2% 57.2% 57.2% 57.2% 57.2% 57.2% 57.2% 57.2% 57.2% 57.2% 57.2% 57.2% 57.2% 57.2% 57.2% 57.2% 57.2% 57.2% 57.2% 57.2% 57.2% 57.2% 57.2% 57.2% 57.2% 57.2% 57.2% 57.2% 57.2% 57.2% 57.2% 57.2% 57.2% 57.2% 57.2% 57.2% 57.2% 57.2% 57.2% 57.2% 57.2% 57.2% 57.2% 57.2% 57.2% 57.2% 57.2% 57.2% 57.2% 57.2% 57.2% 57.2% 57.2% 57.2% 57.2% 57.2% 57.2% 57.2% 57.2% 57.2% 57.2% 57.2% 57.2% 57.2% 57.2% 57.2% 57.2% 57.2% 57.2% 57.2% 57.2% 57.2% 57.2% 57.2% 57.2% 57.2% 57.2% 57.2% 57.2% 57.2% 57.2% 57.2% 57.2% 57.2% 57.2% 57.2% 57.2% 57.2% 57.2% 57.2% 57.2% 57.2% 57.2% | 13.4% 0.1% 14.6% 3.7% 1.0% 6.9% 16.5% 2.8% 9.5% 8.7% 10.5% 20.5% 21.9% 12.6% 0.0% 28.2% 8.6% 1.1% 13.4% 36.4% 1.7% 14.3% 2.4% | 0.8% 0.2% 0.0% 9.7% 4.7% 3.6% 0.0% 0.0% 1.3% 0.0% 0.8% 0.0% 2.9% 1.2% 25.5% 0.9% 1.2% 25.5% 0.9% 1.3% 2.5% 3.5% 1.4% 0.0% | 2.7% 0.0% 1.9% 2.3% 4.5% 6.0% 3.6% 2.4% 3.2% 9.1% 0.0% 0.7% 7.3% 0.0% 5.2% 1.9% 0.0% 6.0% | 0.0% 0.0% 0.0% 0.0% 0.0% 0.0% 0.0% 0.0% | 6.7% 4.3% 11.1% 6.4% 23.5% 4.3% 13.0% 16.3% 8.3% 11.0% 14.9% 10.4% 14.1% 21.0% 14.8% 9.4% 17.8% 13.5% 4.3% 5.8% 20.2% 5.9% | 25.3% 5.8% 37.1% 22.3% 31.3% 12.2% 7.8% 23.5% 9.6% 17.7% 23.0% 5.2% 12.9% 3.5% 12.9% 3.5% 31.4% 26.7% 23.2% 33.7% 30.9% 29.4% |
| 040130820212 040130820221 040130820222 040130820222 040130820231 040130820232 040130820233 040130820231 040130820232 040130820233 040130820231 040130820242 040130820242 040130820242 040130820251 040130820263 040130820273 040130820273 040130820273 040130820273 040130820273 040130820274 040130820273 040130820274 040130820273 040130820274 040130820275 040130820274 04013082075 04013082075 04013082075 04013082071 04013082072 04013082071 040130822072 040130822071 040130822072 040130822071 040130822072 040130822081 040130822081 040130822091 | Yes Y | 100.0% 100.0% 100.0% 100.0% 100.0% 100.0% 100.0% 100.0% 100.0% 100.0% 100.0% 100.0% 100.0% 100.0% 100.0% 100.0% 100.0% | 89.6% 34.6% 55.7% 46.3% 48.9% 52.3% 69.5% 67.5% 47.0% 46.1% 55.2% 44.9% 56.3% 37.7% 39.0% 54.0% 57.8% 18.8% 37.8% 49.0% 44.2% 43.3% 30.6% | 54.8% 55.1% 51.6% 46.9% 53.6% 37.5% 58.0% 49.2% 47.8% 39.5% 48.3% 42.8% 58.2% 52.2% 55.2% 55.2% 37.2% 85.6% 89.4% 73.6% 43.3% 67.4% 66.3% 75.0% | 0.1% 14.6% 3.7% 1.0% 6.9% 16.5% 2.8% 9.5% 8.7% 10.5% 20.5% 21.9% 12.6% 0.0% 28.2% 8.6% 1.1% 13.4% 36.4% 1.7% 14.3% 2.4% | 0.2% 0.0% 9.7% 4.7% 3.6% 0.0% 0.0% 1.3% 0.0% 2.9% 1.2% 25.5% 0.9% 1.2% 25.5% 0.9% 1.3% 4.3% 0.2% 5.3% 3.5% | 0.0% 1.9% 2.3% 4.5% 6.0% 3.6% 2.4% 3.2% 9.1% 0.0% 0.7% 7.3% 0.0% 5.2% 1.9% 0.0% 1.0% 0.0% | 0.0% 0.6% 0.0% 0.5% 0.0% 0.0% 0.0% 0.0% 0.0% 0.0 | 4.3% 11.1% 6.4% 23.5% 4.3% 13.0% 16.3% 8.3% 11.0% 14.9% 10.4% 14.1% 21.0% 14.8% 9.4% 13.5% 4.3% 5.8% 20.2% 5.9% | 5.8% 37.1% 23.5% 22.3% 31.3% 12.2% 7.8% 23.5% 9.6% 17.7% 23.0% 5.2% 12.9% 3.5% 18.7% 31.4% 26.7% 23.2% 33.7% 30.9% 29.4% |
| 040130820221 040130820222 040130820231 040130820232 040130820233 040130820234 040130820241 040130820242 040130820243 040130820241 040130820242 040130820243 040130820263 040130820263 040130820271 040130820273 040130820274 040130820273 040130820274 040130820273 040130820281 040130820282 04013082043 04013082043 04013082043 04013082043 04013082043 04013082043 04013082043 04013082043 04013082043 04013082043 04013082043 04013082043 04013082043 04013082043 04013082043 04013082043 04013082043 04013082043 04013082043 04013082043 <t< td=""><td>Yes Yes Y</td><td>100.0% 100.0% 100.0% 100.0% 100.0% 100.0% 100.0% 100.0% 100.0% 100.0% 100.0% 100.0% 100.0% 100.0% 100.0% 100.0%</td><td>34.6% 55.7% 46.3% 48.9% 52.3% 69.5% 67.5% 47.0% 46.1% 55.2% 44.9% 56.3% 37.7% 39.0% 54.0% 57.8% 18.8% 37.8% 49.0% 44.2% 43.3% 30.6%</td><td>55.1% 51.6% 46.9% 53.6% 37.5% 58.0% 49.2% 47.8% 39.5% 48.3% 58.2% 52.2% 37.2% 85.6% 89.4% 73.6% 43.3% 67.4% 66.3% 71.3% 64.0%</td><td>14.6% 3.7% 1.0% 6.9% 2.8% 9.5% 8.7% 10.5% 20.5% 21.9% 12.6% 0.0% 28.2% 8.6% 11.4% 13.4% 36.4% 1.7% 14.3% 2.4%</td><td>0.0% 9.7% 4.7% 3.6% 0.0% 1.3% 0.0% 0.8% 0.0% 2.9% 1.2% 25.5% 0.9% 1.2% 25.5% 0.9% 1.3% 2.5% 3.5% 3.5%</td><td>1.9% 1.1% 2.3% 4.5% 6.0% 3.6% 2.4% 3.2% 9.1% 0.0% 0.7% 7.3% 0.0% 5.2% 1.9% 0.0% 6.0% 0.0%</td><td>0.6% 0.0% 0.0% 0.0% 0.0% 0.0% 0.0% 0.0%</td><td>11.1% 6.4% 23.5% 4.3% 13.0% 16.3% 8.3% 11.0% 14.9% 10.4% 14.1% 21.0% 14.8% 9.4% 17.8% 13.5% 4.3% 5.8% 20.2% 5.9%</td><td>37.1% 23.5% 22.3% 31.3% 12.2% 7.8% 23.5% 9.6% 17.7% 23.0% 5.2% 12.9% 3.5% 18.7% 31.4% 26.7% 23.2% 33.7% 30.9% 29.4%</td></t<> | Yes Y | 100.0% 100.0% 100.0% 100.0% 100.0% 100.0% 100.0% 100.0% 100.0% 100.0% 100.0% 100.0% 100.0% 100.0% 100.0% 100.0% | 34.6% 55.7% 46.3% 48.9% 52.3% 69.5% 67.5% 47.0% 46.1% 55.2% 44.9% 56.3% 37.7% 39.0% 54.0% 57.8% 18.8% 37.8% 49.0% 44.2% 43.3% 30.6% | 55.1% 51.6% 46.9% 53.6% 37.5% 58.0% 49.2% 47.8% 39.5% 48.3% 58.2% 52.2% 37.2% 85.6% 89.4% 73.6% 43.3% 67.4% 66.3% 71.3% 64.0% | 14.6% 3.7% 1.0% 6.9% 2.8% 9.5% 8.7% 10.5% 20.5% 21.9% 12.6% 0.0% 28.2% 8.6% 11.4% 13.4% 36.4% 1.7% 14.3% 2.4% | 0.0% 9.7% 4.7% 3.6% 0.0% 1.3% 0.0% 0.8% 0.0% 2.9% 1.2% 25.5% 0.9% 1.2% 25.5% 0.9% 1.3% 2.5% 3.5% 3.5% | 1.9% 1.1% 2.3% 4.5% 6.0% 3.6% 2.4% 3.2% 9.1% 0.0% 0.7% 7.3% 0.0% 5.2% 1.9% 0.0% 6.0% 0.0% | 0.6% 0.0% 0.0% 0.0% 0.0% 0.0% 0.0% 0.0% | 11.1% 6.4% 23.5% 4.3% 13.0% 16.3% 8.3% 11.0% 14.9% 10.4% 14.1% 21.0% 14.8% 9.4% 17.8% 13.5% 4.3% 5.8% 20.2% 5.9% | 37.1% 23.5% 22.3% 31.3% 12.2% 7.8% 23.5% 9.6% 17.7% 23.0% 5.2% 12.9% 3.5% 18.7% 31.4% 26.7% 23.2% 33.7% 30.9% 29.4% |
| D40130820222 D40130820231 D40130820232 D40130820233 D40130820231 D40130820231 D40130820231 D40130820231 D40130820241 D40130820251 D40130820251 D40130820262 D40130820271 D40130820273 D40130820274 D40130820275 D40130820051 D40130820052 D40130820053 D40130820051 D40130820052 D40130820053 D40130820051 D40130820052 D40130820053 D40130820051 D40130820052 D40130820052 D40130820053 D40130820054 D40130820052 D40130820052 D40130820053 D40130820054 D40130820052 D40130820052 | Yes Y | 100.0% 100.0% 100.0% 100.0% 100.0% 100.0% 100.0% 100.0% 100.0% 100.0% 100.0% 100.0% 100.0% 100.0% 100.0% 100.0% | 55.7% 46.3% 48.9% 52.3% 69.5% 67.5% 47.0% 46.1% 55.2% 44.9% 56.3% 37.7% 39.0% 54.0% 57.8% 18.8% 37.8% 44.2% 43.3% 30.6% 41.2% | 51.6% 46.9% 53.6% 37.5% 58.0% 49.2% 47.8% 39.5% 48.3% 42.8% 58.2% 58.2% 58.2% 58.2% 58.2% 58.2% 48.3% 58.2% 58.2% 58.2% 58.2% 58.2% 58.2% 58.2% 58.2% 58.2% 58.2% 58.2% 58.2% 58.2% 58.2% 58.2% 58.2% 58.2% 58.2% 58.2% 58.2% 58.2% 58.2% 58.2% 58.2% 58.2% 58.2% 58.2% 58.2% 58.2% 58.2% 58.2% 58.2% 58.2% 58.2% 58.2% 58.2% 58.2% 58.2% 58.2% 58.2% 58.2% 58.2% 58.2% 58.2% 58.2% 58.2% 58.2% 58.2% 58.2% 58.2% 58.2% 58.2% 58.2% 58.2% 58.2% 58.2% 58.2% 58.2% 58.2% 58.2% 58.2% 58.2% 58.2% 58.2% 58.2% 58.2% 58.2% 58.2% 58.2% 58.2% 58.2% 58.2% 58.2% 58.2% 58.2% 58.2% 58.2% 58.2% 58.2% 58.2% 58.2% 58.2% 58.2% 58.2% 58.2% 58.2% 58.2% 58.2% 58.2% 58.2% 58.2% 58.2% 58.2% 58.2% 58.2% 58.2% 58.2% 58.2% 58.2% 58.2% 58.2% 58.2% 58.2% 58.2% 58.2% 58.2% 58.2% 58.2% 58.2% 58.2% 58.2% 58.2% 58.2% 58.2% 58.2% 58.2% 58.2% 58.2% 58.2% 58.2% 58.2% 58.2% 58.2% 57.2% 57.2% 57.2% 57.2% 57.2% 57.2% 57.2% 57.2% 57.2% 57.2% 57.2% 57.2% 57.2% 57.2% 57.2% 57.2% 57.2% 57.2% 57.2% 57.2% 57.2% 57.2% 57.2% 57.2% 57.2% 57.2% 57.2% 57.2% 57.2% 57.2% 57.2% 57.2% 57.2% 57.2% 57.2% 57.2% 57.2% 57.2% 57.2% 57.2% 57.2% 57.2% 57.2% 57.2% 57.2% 57.2% 57.2% 57.2% 57.2% 57.2% 57.2% 57.2% 57.2% 57.2% 57.2% 57.2% 57.2% 57.2% 57.2% 57.2% 57.2% 57.2% 57.2% 57.2% 57.2% 57.2% 57.2% 57.2% 57.2% 57.2% 57.2% 57.2% 57.2% 57.2% 57.2% 57.2% 57.2% 57.2% 57.2% 57.2% 57.2% 57.2% 57.2% 57.2% 57.2% 57.2% 57.2% 57.2% 57.2% 57.2% 57.2% 57.2% 57.2% 57.2% 57.2% 57.2% 57.2% 57.2% 57.2% 57.2% 57.2% 57.2% 57.2% 57.2% 57.2% 57.2% 57.2% 57.2% 57.2% 57.2% 57.2% 57.2% 57.2% 57.2% 57.2% 57.2% 57.2% 57.2% 57.2% 57.2% 57.2% 57.2% 57.2% 57.2% 57.2% 57.2% 57.2% 57.2% 57.2% 57.2% 57.2% 57.2% 57.2% 57.2% 57.2% 57.2% 57.2% 57.2% 57.2% 57.2% 57.2% 57.2% 57.2% 57.2% 57.2% 57.2% 57.2% 57.2% 57.2% 57.2% 57.2% 57.2% 57.2% 57.2% 57.2% 57.2% 57.2% 57.2% 57.2% 57.2% 57.2% 57.2% 57.2% 57.2% 57.2% 57.2% 57.2% 57.2% 57.2% 57.2% 57.2% 57.2% 57.2% 57.2% 57.2% 57.2% 57.2% 57.2% 57.2% 57.2% 57.2% 57.2% 57.2% 57.2% 57.2% 57.2% 57.2% 57.2% 57.2% 57.2% 57.2% 57.2% 57.2% 57.2% 57.2% 57.2% 57.2% 57.2% 57.2% 57.2% 57.2% | 3.7% 1.0% 6.9% 16.5% 2.8% 9.5% 8.7% 10.5% 20.5% 21.9% 12.6% 0.0% 28.2% 8.6% 1.1% 13.4% 36.4% 1.7% 14.3% 2.4% | 9.7% 4.7% 3.6% 0.0% 1.3% 0.0% 0.8% 0.0% 2.9% 1.2% 25.5% 0.9% 1.3% 4.3% 0.2% 5.3% 3.5% 1.4% 0.0% | 1.1% 2.3% 4.5% 6.0% 3.6% 2.4% 9.1% 0.0% 0.7% 7.3% 0.0% 5.2% 1.9% 0.0% 1.0% 0.0% | 0.0% 0.0% 0.0% 0.0% 0.0% 0.0% 0.0% 0.0% | 6.4% 23.5% 4.3% 13.0% 16.3% 8.3% 11.0% 14.9% 10.4% 14.1% 21.0% 14.8% 9.4% 17.8% 13.5% 4.3% 5.8% 20.2% 5.9% | 23.5% 22.3% 31.3% 22.5% 9.6% 17.7% 23.0% 5.2% 12.9% 3.5% 18.7% 31.4% 26.7% 23.2% 33.7% 30.9% 29.4% |
| D40130820231 D40130820232 D40130820233 D40130820241 D40130820242 D40130820241 D40130820251 D40130820251 D40130820251 D40130820262 D40130820273 D40130820051 D40130820052 D40130820053 D40130820053 D40130820051 D40130820052 D40130820053 D40130820051 D40130820052 D40130820053 D40130820051 D40130820052 D40130820052 D40130820053 D40130820051 D40130820052 D40130820052 D40130820052 D40130820052 D40130820052 | Yes Y | 100.0% 100.0% 100.0% 100.0% 100.0% 100.0% 100.0% 100.0% 100.0% 100.0% 100.0% 100.0% 100.0% 100.0% | 46.3% 48.9% 52.3% 69.5% 67.5% 47.0% 46.1% 55.2% 44.9% 56.3% 37.7% 39.0% 54.0% 57.8% 18.8% 37.8% 49.0% 44.2% 43.3% 30.6% | 46.9% 53.6% 37.5% 49.2% 47.8% 39.5% 48.3% 42.8% 58.2% 52.2% 37.2% 85.6% 89.4% 73.6% 43.3% 67.4% 66.3% 75.0% 71.3% 64.0% | 1.0% 6.9% 16.5% 2.8% 9.5% 8.7% 10.5% 20.5% 21.9% 12.6% 0.0% 28.2% 8.6% 1.1% 13.4% 36.4% 1.7% 14.3% 2.4% | 4.7% 3.6% 0.0% 1.3% 0.0% 0.8% 0.0% 2.9% 1.2% 25.5% 0.9% 1.3% 4.3% 0.2% 5.3% 3.5% 1.4% 0.0% | 2.3% 4.5% 6.0% 3.6% 2.4% 9.1% 0.0% 0.7% 7.3% 0.0% 5.2% 1.9% 0.0% 1.0% 0.0% | 0.0% 0.5% 0.0% 0.0% 0.0% 0.0% 0.0% 0.0% | 23.5% 4.3% 13.0% 16.3% 8.3% 11.0% 14.9% 10.4% 14.1% 21.0% 14.8% 9.4% 17.8% 13.5% 4.3% 5.8% 20.2% 5.9% | 22.3% 31.3% 12.2% 7.8% 23.5% 9.6% 17.7% 23.0% 5.2% 12.9% 3.5% 18.7% 31.4% 26.7% 23.2% 33.7% 30.9% 29.4% |
| 940130820232 940130820233 940130820241 940130820242 940130820251 940130820251 940130820251 940130820251 940130820251 940130820251 940130820273 940130820273 940130820273 940130820273 940130820273 940130820273 940130820273 940130820273 940130820273 940130820273 940130820273 940130820273 940130820273 940130820274 940130820051 940130820052 940130820053 940130820053 940130820051 940130820052 940130820053 940130820071 940130820072 940130820073 940130820071 940130820072 940130822072 940130822073 940130822074 940130822075 940130822072 940130822073 940130822074 | Yes Y | 100.0% 100.0% 100.0% 100.0% 100.0% 100.0% 100.0% 100.0% 100.0% 100.0% 100.0% 100.0% 100.0% 100.0% | 48.9% 52.3% 69.5% 54.9% 67.5% 47.0% 46.1% 55.2% 44.9% 56.3% 37.7% 39.0% 54.0% 57.8% 18.8% 37.8% 49.0% 44.2% 43.3% 30.6% | 53.6% 37.5% 49.2% 47.8% 39.5% 48.3% 42.8% 58.2% 58.2% 52.2% 37.2% 85.6% 89.4% 73.6% 43.3% 67.4% 66.3% 75.0% 71.3% 64.0% | 6.9% 16.5% 2.8% 9.5% 8.7% 10.5% 20.5% 21.9% 12.6% 0.0% 28.2% 8.6% 1.1% 13.4% 36.4% 1.7% 14.3% 2.4% 16.2% | 3.6% 0.0% 1.3% 0.0% 0.8% 0.0% 2.9% 1.2% 25.5% 0.9% 1.3% 4.3% 0.2% 5.3% 3.5% 1.4% 0.0% | 4.5% 6.0% 3.6% 2.4% 9.1% 0.0% 0.7% 7.3% 0.0% 5.2% 1.9% 0.0% 1.0% 0.0% | 0.5% 0.0% 0.0% 0.0% 0.0% 0.0% 0.0% 0.0% | 4.3% 13.0% 16.3% 8.3% 11.0% 14.9% 10.4% 14.1% 21.0% 14.8% 9.4% 17.8% 13.5% 4.3% 5.8% 20.2% 5.9% | 31.3% 12.2% 7.8% 23.5% 9.6% 17.7% 23.0% 5.2% 12.9% 3.5% 18.7% 31.4% 26.7% 23.2% 33.7% 30.9% 29.4% |
| 940130820233 940130820241 940130820242 940130820251 940130820251 940130820251 940130820251 940130820252 940130820273 940130820273 940130820273 940130820273 940130820273 940130820273 940130820273 940130820273 940130820273 940130820273 940130820273 940130820273 9401308202041 940130822042 940130822043 940130822051 940130822052 940130822053 940130822061 940130822071 940130822071 940130822072 940130822073 940130822074 940130822075 940130822071 940130822072 940130822073 940130822074 940130822075 940130822071 940130822072 940130822073 940130822074 940130822075 940130822075 940130822075 940130822075 940130822075 940130822075 940130822075 940130822075 | Yes Y | 100.0% 100.0% 100.0% 100.0% 100.0% 100.0% 100.0% 100.0% 100.0% 100.0% 100.0% 100.0% 100.0% | 52.3% 69.5% 54.9% 67.5% 47.0% 46.1% 55.2% 44.9% 56.3% 37.7% 39.0% 54.0% 57.8% 18.8% 37.8% 49.0% 44.2% 43.3% 30.6% | 37.5% 58.0% 49.2% 47.8% 39.5% 48.3% 42.8% 58.2% 52.2% 37.2% 85.6% 89.4% 73.6% 43.3% 67.4% 66.3% 75.0% 71.3% 64.0% | 16.5% 2.8% 9.5% 8.7% 10.5% 20.5% 21.9% 12.6% 0.0% 28.2% 8.6% 1.1% 13.4% 36.4% 1.7% 14.3% 2.4% 16.2% | 0.0% 0.0% 1.3% 0.0% 2.9% 1.2% 25.5% 0.9% 1.3% 4.3% 0.2% 5.3% 3.5% 1.4% | 6.0% 3.6% 2.4% 3.2% 9.1% 0.0% 7.3% 0.0% 5.2% 1.9% 0.0% 1.0% 0.0% | 0.0% 0.0% 0.0% 0.0% 0.0% 0.0% 0.0% 0.0% | 13.0% 16.3% 8.3% 11.0% 14.9% 10.4% 14.1% 21.0% 14.8% 9.4% 17.8% 13.5% 4.3% 5.8% 20.2% 5.9% | 12.2% 7.8% 23.5% 9.6% 17.7% 23.0% 5.2% 12.9% 3.5% 18.7% 31.4% 26.7% 23.2% 33.7% 30.9% 29.4% |
| 040130820241 040130820242 040130820251 040130820251 040130820251 040130820251 040130820252 040130820253 040130820273 040130820273 040130820273 040130820273 040130820273 040130820273 040130820273 040130820273 040130820273 040130820273 040130820273 040130820273 040130820273 040130820042 040130820043 040130820051 040130820052 040130820053 040130820053 040130820051 040130820052 040130822063 040130822071 040130822072 040130822081 040130822082 040130822081 040130822082 040130822082 040130822082 040130822082 040130822082 040130822082 040130822082 </td <td>Yes Yes Y</td> <td>100.0% 100.0% 100.0% 100.0% 100.0% 100.0% 100.0% 100.0% 100.0% 100.0% 100.0% 100.0% 100.0%</td> <td>69.5% 54.9% 67.5% 44.0% 55.2% 44.9% 56.3% 37.7% 39.0% 54.0% 57.8% 18.8% 37.8% 49.0% 44.2% 43.3% 30.6% 41.2%</td> <td>58.0% 49.2% 47.8% 39.5% 48.3% 42.8% 58.2% 52.2% 37.2% 85.6% 89.4% 73.6% 43.3% 67.4% 66.3% 75.0% 71.3% 64.0%</td> <td>2.8% 9.5% 8.7% 20.5% 21.9% 12.6% 0.0% 28.2% 8.6% 1.1% 13.4% 36.4% 1.7% 14.3% 2.4% 16.2%</td> <td>0.0% 1.3% 0.0% 0.8% 2.9% 1.2% 25.5% 0.9% 1.3% 4.3% 0.2% 5.3% 3.5% 1.4% 0.0%</td> <td>3.6% 2.4% 3.2% 9.1% 0.0% 7.3% 0.0% 5.2% 1.9% 0.0% 1.0% 0.0%</td> <td>0.0% 0.0% 0.0% 0.0% 0.0% 0.0% 0.0% 0.0%</td> <td>16.3% 8.3% 11.0% 14.9% 10.4% 14.1% 21.0% 14.8% 9.4% 17.8% 13.5% 4.3% 5.8% 20.2% 5.9%</td> <td>7.89 9.69 17.79 23.09 5.29 12.99 3.59 18.79 31.49 26.79 23.29 33.79 30.99 29.49</td> | Yes Y | 100.0% 100.0% 100.0% 100.0% 100.0% 100.0% 100.0% 100.0% 100.0% 100.0% 100.0% 100.0% 100.0% | 69.5% 54.9% 67.5% 44.0% 55.2% 44.9% 56.3% 37.7% 39.0% 54.0% 57.8% 18.8% 37.8% 49.0% 44.2% 43.3% 30.6% 41.2% | 58.0% 49.2% 47.8% 39.5% 48.3% 42.8% 58.2% 52.2% 37.2% 85.6% 89.4% 73.6% 43.3% 67.4% 66.3% 75.0% 71.3% 64.0% | 2.8% 9.5% 8.7% 20.5% 21.9% 12.6% 0.0% 28.2% 8.6% 1.1% 13.4% 36.4% 1.7% 14.3% 2.4% 16.2% | 0.0% 1.3% 0.0% 0.8% 2.9% 1.2% 25.5% 0.9% 1.3% 4.3% 0.2% 5.3% 3.5% 1.4% 0.0% | 3.6% 2.4% 3.2% 9.1% 0.0% 7.3% 0.0% 5.2% 1.9% 0.0% 1.0% 0.0% | 0.0% 0.0% 0.0% 0.0% 0.0% 0.0% 0.0% 0.0% | 16.3% 8.3% 11.0% 14.9% 10.4% 14.1% 21.0% 14.8% 9.4% 17.8% 13.5% 4.3% 5.8% 20.2% 5.9% | 7.89 9.69 17.79 23.09 5.29 12.99 3.59 18.79 31.49 26.79 23.29 33.79 30.99 29.49 |
| 940130820242 940130820251 940130820251 940130820251 940130820251 940130820252 940130820273 940130820273 940130820273 940130820273 940130820273 940130820273 940130820273 940130820273 940130820273 940130820273 940130820281 940130822042 940130822051 940130822052 940130822053 940130822064 940130822071 940130822072 940130822073 940130822074 940130822075 940130822071 940130822072 940130822073 940130822083 940130822091 940130822092 940130822092 940130822092 940130822092 940130822102 940130822103 940130822103 940130822103 940130822103 940130822103 </td <td>Yes Yes Yes</td> <td>100.0% 100.0% 100.0% 100.0% 100.0% 100.0% 100.0% 100.0% 100.0% 100.0% 100.0% 100.0%</td> <td>54.9% 67.5% 44.0% 55.2% 44.9% 56.3% 37.7% 39.0% 54.0% 57.8% 18.8% 37.8% 49.0% 44.2% 43.3% 30.6% 41.2%</td> <td>49.2% 47.8% 39.5% 48.3% 42.8% 58.2% 52.2% 37.2% 85.6% 89.4% 73.6% 43.3% 67.4% 66.3% 75.0% 71.3% 64.0%</td> <td>9.5% 8.7% 20.5% 21.9% 12.6% 0.0% 28.2% 8.6% 1.1% 13.4% 36.4% 1.7% 14.3% 2.4% 16.2%</td> <td>1.3% 0.0% 0.8% 0.0% 2.9% 1.2% 25.5% 0.9% 1.3% 4.3% 0.2% 5.3% 3.5% 1.4% 0.0%</td> <td>2.4% 3.2% 9.1% 0.0% 7.3% 0.0% 5.2% 1.9% 0.0% 1.0% 6.0% 0.0%</td> <td>0.0% 0.0% 0.0% 0.0% 0.0% 0.0% 0.0% 0.0%</td> <td>8.3% 11.0% 14.9% 10.4% 14.1% 21.0% 14.8% 9.4% 17.8% 13.5% 4.3% 5.8% 20.2% 5.9%</td> <td>23.5% 9.6% 17.7% 23.0% 5.2% 12.9% 3.5% 18.7% 31.4% 26.7% 23.2% 33.7% 30.9% 29.4%</td> | Yes | 100.0% 100.0% 100.0% 100.0% 100.0% 100.0% 100.0% 100.0% 100.0% 100.0% 100.0% 100.0% | 54.9% 67.5% 44.0% 55.2% 44.9% 56.3% 37.7% 39.0% 54.0% 57.8% 18.8% 37.8% 49.0% 44.2% 43.3% 30.6% 41.2% | 49.2% 47.8% 39.5% 48.3% 42.8% 58.2% 52.2% 37.2% 85.6% 89.4% 73.6% 43.3% 67.4% 66.3% 75.0% 71.3% 64.0% | 9.5% 8.7% 20.5% 21.9% 12.6% 0.0% 28.2% 8.6% 1.1% 13.4% 36.4% 1.7% 14.3% 2.4% 16.2% | 1.3% 0.0% 0.8% 0.0% 2.9% 1.2% 25.5% 0.9% 1.3% 4.3% 0.2% 5.3% 3.5% 1.4% 0.0% | 2.4% 3.2% 9.1% 0.0% 7.3% 0.0% 5.2% 1.9% 0.0% 1.0% 6.0% 0.0% | 0.0% 0.0% 0.0% 0.0% 0.0% 0.0% 0.0% 0.0% | 8.3% 11.0% 14.9% 10.4% 14.1% 21.0% 14.8% 9.4% 17.8% 13.5% 4.3% 5.8% 20.2% 5.9% | 23.5% 9.6% 17.7% 23.0% 5.2% 12.9% 3.5% 18.7% 31.4% 26.7% 23.2% 33.7% 30.9% 29.4% |
| D40130820251 D40130820262 D40130820263 D40130820271 D40130820272 D40130820273 D401308202041 D40130820042 D40130820051 D40130820052 D40130820053 D40130822053 D40130822053 D40130822053 D40130822053 D40130822053 D40130822053 D40130822101 | Yes | 100.0% 100.0% 100.0% 100.0% 100.0% 100.0% 100.0% 100.0% 100.0% 100.0% 100.0% 100.0% | 67.5% 47.0% 46.1% 55.2% 44.9% 56.3% 37.7% 39.0% 54.0% 57.8% 18.8% 37.8% 49.0% 44.2% 43.3% 30.6% 41.2% | 47.8% 39.5% 48.3% 42.8% 58.2% 52.2% 37.2% 85.6% 89.4% 73.6% 43.3% 67.4% 66.3% 75.0% 71.3% 64.0% | 8.7% 10.5% 20.5% 21.9% 12.6% 0.0% 28.2% 8.6% 1.1% 13.4% 36.4% 1.7% 14.3% 2.4% 16.2% | 0.0% 0.8% 0.0% 2.9% 1.2% 25.5% 0.9% 1.3% 4.3% 0.2% 5.3% 3.5% 1.4% 0.0% | 3.2% 9.1% 0.0% 7.3% 0.0% 5.2% 1.9% 0.0% 1.0% 6.0% 0.0% | 0.0% 0.0% 0.0% 0.0% 0.0% 0.0% 0.0% 0.0% | 11.0% 14.9% 10.4% 14.1% 21.0% 14.8% 9.4% 17.8% 13.5% 4.3% 5.8% 20.2% 5.9% | 9.69 17.79 23.09 5.29 12.99 3.59 18.79 31.49 26.79 23.29 33.79 30.99 29.49 |
| 940130820261 940130820262 940130820271 940130820272 940130820273 940130820273 940130820273 940130820273 940130820273 940130820273 940130820273 940130820281 940130820041 940130822042 940130822051 940130822052 940130822053 940130822064 940130822071 940130822072 940130822073 940130822074 940130822075 940130822071 940130822072 940130822082 940130822082 940130822083 940130822091 940130822092 940130822092 940130822092 940130822092 940130822092 940130822092 940130822092 940130822092 940130822102 940130822102 940130822103 940130822103 940130822103 | Yes Yes Yes Yes Yes Yes Yes Yes Yes Yes | 100.0% 100.0% 100.0% 100.0% 100.0% 100.0% 100.0% 100.0% 100.0% 100.0% 100.0% 100.0% | 47.0% 46.1% 55.2% 44.9% 56.3% 37.7% 39.0% 54.0% 57.8% 18.8% 37.8% 49.0% 44.2% 43.3% 30.6% 41.2% | 39.5% 48.3% 42.8% 58.2% 52.2% 37.2% 85.6% 89.4% 73.6% 43.3% 67.4% 66.3% 75.0% 71.3% 64.0% | 10.5% 20.5% 21.9% 12.6% 0.0% 28.2% 8.6% 1.1% 13.4% 36.4% 1.7% 14.3% 2.4% 16.2% | 0.8% 0.0% 2.9% 1.2% 25.5% 0.9% 1.3% 4.3% 0.2% 5.3% 3.5% 1.4% 0.0% | 9.1% 0.0% 7.3% 0.0% 5.2% 1.9% 0.0% 1.0% 6.0% 0.0% | 0.0% 0.0% 0.0% 0.0% 0.0% 0.0% 0.0% 0.0% | 14.9% 10.4% 14.1% 21.0% 14.8% 9.4% 17.8% 13.5% 4.3% 5.8% 20.2% 5.9% | 17.79 23.09 5.29 12.99 3.59 18.79 31.49 26.79 23.29 33.79 30.99 29.49 |
| 040130820262 040130820263 040130820271 040130820272 040130820273 040130820273 040130820273 040130820273 040130820281 04013082041 04013082041 040130820041 040130820042 040130820051 040130820052 040130820053 040130820061 040130820071 040130820072 040130820071 040130820072 040130820071 040130820072 040130820071 040130820072 040130820071 040130820072 040130820071 040130820072 040130820072 040130820071 040130820072 040130820071 040130820072 040130820072 040130820073 040130820074 040130820075 040130820071 040130820072 040130820073 040130820074 04013082101 040130822011 040130822102 040130822103 040130822103 040130822111 040130822112 | Yes | 100.0% 100.0% 100.0% 100.0% 100.0% 100.0% 100.0% 100.0% 100.0% 100.0% 100.0% | 46.1% 55.2% 44.9% 56.3% 37.7% 39.0% 54.0% 57.8% 18.8% 37.8% 49.0% 44.2% 43.3% 30.6% 41.2% | 48.3% 42.8% 58.2% 52.2% 37.2% 85.6% 89.4% 73.6% 43.3% 67.4% 66.3% 75.0% 71.3% 64.0% | 20.5% 21.9% 12.6% 0.0% 28.2% 8.6% 1.1% 13.4% 36.4% 1.7% 14.3% 2.4% 16.2% | 0.0% 2.9% 1.2% 25.5% 0.9% 1.3% 4.3% 0.2% 5.3% 3.5% 1.4% 0.0% | 0.0% 0.7% 7.3% 0.0% 5.2% 1.9% 0.0% 1.0% 6.0% 0.0% | 0.0% 0.0% 0.0% 0.0% 0.0% 0.0% 0.0% 0.0% | 10.4% 14.1% 21.0% 14.8% 9.4% 17.8% 13.5% 4.3% 5.8% 20.2% 5.9% | 23.09 5.29 12.99 3.59 18.79 31.49 26.79 23.29 33.79 30.99 29.49 |
| 940130820263 940130820271 940130820272 940130820273 940130820273 940130820281 940130820282 94013082041 940130822042 940130822053 940130822051 940130822052 940130822053 940130822054 940130822055 940130822056 940130822061 940130822071 940130822072 940130822083 940130822081 940130822082 940130822091 940130822091 940130822092 940130822091 940130822092 940130822091 940130822092 940130822091 940130822091 940130822092 940130822091 940130822091 940130822092 940130822102 940130822102 940130822103 940130822102 | Yes | 100.0% 100.0% 100.0% 100.0% 100.0% 100.0% 100.0% 100.0% 100.0% 100.0% 100.0% | 55.2% 44.9% 56.3% 37.7% 39.0% 54.0% 57.8% 18.8% 37.8% 49.0% 44.2% 43.3% 30.6% 41.2% | 42.8% 58.2% 52.2% 37.2% 85.6% 89.4% 73.6% 43.3% 67.4% 66.3% 75.0% 71.3% 64.0% | 21.9% 12.6% 0.0% 28.2% 8.6% 1.1% 13.4% 36.4% 1.7% 14.3% 2.4% 16.2% | 2.9% 1.2% 25.5% 0.9% 1.3% 4.3% 0.2% 5.3% 3.5% 1.4% 0.0% | 0.7% 7.3% 0.0% 5.2% 1.9% 0.0% 1.0% 6.0% 0.0% | 0.0% 0.0% 0.0% 0.0% 0.0% 0.0% 0.0% 0.0% | 14.1% 21.0% 14.8% 9.4% 17.8% 13.5% 4.3% 5.8% 20.2% 5.9% | 5.29 12.99 3.59 18.79 31.49 26.79 23.29 33.79 30.99 29.49 |
| 040130820271 040130820272 040130820273 040130820273 040130820281 040130820282 04013082041 04013082041 04013082043 04013082043 04013082043 040130820051 040130820052 040130820053 040130820054 040130820055 040130820051 040130820052 040130820053 040130820051 040130820052 040130820053 040130820051 040130820052 040130820052 040130820053 040130820051 040130820052 040130820051 040130820052 040130820052 040130820052 040130820052 0401308220052 0401308220052 0401308220052 0401308220052 0401308220052 0401308220052 0401308220052 0401308220052 0401308220052 0401308220052 0401308220052 040130822102 040130822103 040130822111 040130822112 | Yes Yes Yes Yes Yes Yes Yes Yes Yes Yes | 100.0% 100.0% 100.0% 100.0% 100.0% 100.0% 100.0% 100.0% 100.0% 100.0% | 44.9% 56.3% 37.7% 39.0% 54.0% 57.8% 18.8% 37.8% 49.0% 44.2% 43.3% 30.6% 41.2% | 58.2% 52.2% 37.2% 85.6% 89.4% 73.6% 43.3% 67.4% 66.3% 75.0% 71.3% 64.0% | 12.6% 0.0% 28.2% 8.6% 1.1% 13.4% 36.4% 1.7% 14.3% 2.4% 16.2% | 1.2% 25.5% 0.9% 1.3% 4.3% 0.2% 5.3% 3.5% 1.4% 0.0% | 7.3% 0.0% 5.2% 1.9% 0.0% 1.0% 6.0% 0.0% | 0.0% 0.0% 0.0% 0.0% 0.0% 0.0% 0.0% | 21.0% 14.8% 9.4% 17.8% 13.5% 4.3% 5.8% 20.2% 5.9% | 12.99 3.59 18.79 31.49 26.79 23.29 33.79 30.99 29.49 |
| 940130820272 940130820273 940130820281 940130820282 94013082041 94013082041 94013082041 94013082041 94013082041 94013082041 94013082041 94013082042 940130820051 940130820052 940130820053 940130820054 940130820052 940130820071 940130820072 940130820073 940130820074 940130820075 940130820071 940130820072 940130820073 940130820074 940130820075 940130820075 940130820075 940130820075 940130820075 940130820075 940130822075 940130822075 940130822075 940130822075 940130822075 940130822101 940130822102 940130822103 940130822103 940130822103 940130822103 | Yes Yes Yes Yes Yes Yes Yes Yes Yes Yes | 100.0% 100.0% 100.0% 100.0% 100.0% 100.0% 100.0% 100.0% 100.0% 100.0% | 56.3% 37.7% 39.0% 54.0% 57.8% 18.8% 37.8% 49.0% 44.2% 43.3% 30.6% 41.2% | 52.2% 37.2% 85.6% 89.4% 73.6% 43.3% 67.4% 66.3% 75.0% 71.3% 64.0% | 0.0% 28.2% 8.6% 1.1% 13.4% 36.4% 1.7% 14.3% 2.4% 16.2% | 25.5% 0.9% 1.3% 4.3% 0.2% 5.3% 3.5% 1.4% 0.0% | 0.0% 5.2% 1.9% 0.0% 1.0% 0.0% 6.0% 0.0% | 0.0% 0.0% 0.0% 0.4% 0.0% 0.0% 0.0% | 14.8% 9.4% 17.8% 13.5% 4.3% 5.8% 20.2% 5.9% | 3.59 18.79 31.49 26.79 23.29 33.79 30.99 29.49 |
| 040130820273 040130820281 040130820282 04013082041 04013082042 04013082043 04013082043 04013082043 04013082043 04013082051 04013082052 04013082061 04013082063 04013082061 04013082063 04013082071 04013082072 04013082083 04013082091 04013082092 040130822092 040130822093 040130822091 040130822092 040130822093 040130822093 040130822091 040130822092 040130822093 040130822091 040130822092 040130822093 040130822091 040130822092 040130822092 040130822101 040130822102 040130822103 040130822103 040130822103 | Yes Yes Yes Yes Yes Yes Yes Yes Yes Yes | 100.0% 100.0% 100.0% 100.0% 100.0% 100.0% 100.0% 100.0% 100.0% | 37.7% 39.0% 54.0% 57.8% 18.8% 37.8% 49.0% 44.2% 43.3% 30.6% 41.2% | 37.2% 85.6% 89.4% 73.6% 43.3% 67.4% 66.3% 75.0% 71.3% 64.0% | 28.2% 8.6% 1.1% 13.4% 36.4% 1.7% 14.3% 2.4% 16.2% | 0.9% 1.3% 4.3% 0.2% 5.3% 3.5% 1.4% 0.0% | 5.2% 1.9% 0.0% 1.0% 0.0% 6.0% 0.0% | 0.0% 0.0% 0.4% 0.0% 0.0% 0.0% | 9.4% 17.8% 13.5% 4.3% 5.8% 20.2% 5.9% | 18.7% 31.4% 26.7% 23.2% 33.7% 30.9% 29.4% |
| 040130820281 040130820282 040130822041 040130822042 040130822043 040130822051 040130822053 040130822053 040130822061 040130822062 040130822071 040130822072 040130822081 040130822082 040130822082 040130822081 040130822082 040130822082 040130822083 040130822091 040130822092 040130822092 040130822092 040130822092 040130822092 040130822092 040130822092 040130822101 040130822102 040130822103 040130822103 | Yes Yes Yes Yes Yes Yes Yes Yes Yes Yes | 100.0% 100.0% 100.0% 100.0% 100.0% 100.0% 100.0% 100.0% 100.0% | 39.0% 54.0% 57.8% 18.8% 37.8% 49.0% 44.2% 43.3% 30.6% 41.2% | 85.6% 89.4% 73.6% 43.3% 67.4% 66.3% 75.0% 71.3% 64.0% | 8.6% 1.1% 13.4% 36.4% 1.7% 14.3% 2.4% 16.2% | 1.3% 4.3% 0.2% 5.3% 3.5% 1.4% 0.0% | 1.9% 0.0% 1.0% 0.0% 6.0% 0.0% | 0.0% 0.4% 0.0% 0.0% 0.0% | 17.8% 13.5% 4.3% 5.8% 20.2% 5.9% | 31.4% 26.7% 23.2% 33.7% 30.9% 29.4% |
| 040130820282 040130822041 040130822042 040130822053 040130822051 040130822052 040130822053 040130822054 040130822055 040130822053 040130822054 040130822055 040130822052 040130822071 040130822072 040130822073 040130822074 040130822075 040130822075 040130822071 040130822072 040130822073 040130822074 040130822075 040130822075 040130822075 040130822075 040130822075 040130822075 040130822075 040130822075 040130822075 040130822075 040130822075 040130822075 040130822101 040130822102 040130822103 040130822103 040130822111 040130822111 040130822111 | Yes Yes Yes Yes Yes Yes Yes Yes Yes Yes | 100.0% 100.0% 100.0% 100.0% 100.0% 100.0% 100.0% 100.0% | 54.0% 57.8% 18.8% 37.8% 49.0% 44.2% 43.3% 30.6% 41.2% | 89.4% 73.6% 43.3% 67.4% 66.3% 75.0% 71.3% 64.0% | 1.1% 13.4% 36.4% 1.7% 14.3% 2.4% 16.2% | 4.3% 0.2% 5.3% 3.5% 1.4% 0.0% | 0.0% 1.0% 0.0% 6.0% 0.0% | 0.4% 0.0% 0.0% 0.0% 0.0% | 13.5% 4.3% 5.8% 20.2% 5.9% | 26.7% 23.2% 33.7% 30.9% 29.4% |
| 940130820282 940130822041 940130822042 940130822053 940130822051 940130822052 940130822053 940130822061 940130822062 940130822063 940130822071 940130822072 940130822083 940130822083 940130822091 940130822092 940130822093 940130822093 940130822093 940130822093 940130822093 940130822101 940130822102 940130822103 940130822103 940130822103 | Yes Yes Yes Yes Yes Yes Yes Yes Yes Yes | 100.0% 100.0% 100.0% 100.0% 100.0% 100.0% 100.0% 100.0% | 54.0% 57.8% 18.8% 37.8% 49.0% 44.2% 43.3% 30.6% 41.2% | 89.4% 73.6% 43.3% 67.4% 66.3% 75.0% 71.3% 64.0% | 1.1% 13.4% 36.4% 1.7% 14.3% 2.4% 16.2% | 4.3% 0.2% 5.3% 3.5% 1.4% 0.0% | 0.0% 1.0% 0.0% 6.0% 0.0% | 0.4% 0.0% 0.0% 0.0% 0.0% | 13.5% 4.3% 5.8% 20.2% 5.9% | 26.7% 23.2% 33.7% 30.9% 29.4% |
| 040130822041 040130822042 040130822043 040130822051 040130822052 040130822053 040130822054 040130822055 040130822051 040130822052 040130822053 040130822061 040130822063 040130822071 040130822072 040130822073 040130822081 040130822082 040130822083 040130822091 040130822092 040130822092 040130822092 040130822092 040130822101 040130822102 040130822103 040130822103 040130822103 | Yes Yes Yes Yes Yes Yes Yes Yes Yes | 100.0% 100.0% 100.0% 100.0% 100.0% 100.0% 100.0% 100.0% | 57.8% 18.8% 37.8% 49.0% 44.2% 43.3% 30.6% 41.2% | 73.6% 43.3% 67.4% 66.3% 75.0% 71.3% 64.0% | 13.4% 36.4% 1.7% 14.3% 2.4% 16.2% | 0.2% 5.3% 3.5% 1.4% 0.0% | 1.0% 0.0% 6.0% 0.0% | 0.0% 0.0% 0.0% 0.0% | 4.3% 5.8% 20.2% 5.9% | 23.2% 33.7% 30.9% 29.4% |
| 040130822043 040130822051 040130822052 040130822053 040130822053 040130822053 040130822061 040130822062 040130822063 040130822071 040130822072 040130822081 040130822082 040130822083 040130822091 040130822092 040130822092 040130822093 040130822092 040130822101 040130822102 040130822103 040130822103 040130822111 040130822112 | Yes Yes Yes Yes Yes Yes Yes Yes | 100.0% 100.0% 100.0% 100.0% 100.0% 100.0% 100.0% | 18.8% 37.8% 49.0% 44.2% 43.3% 30.6% 41.2% | 43.3% 67.4% 66.3% 75.0% 71.3% 64.0% | 36.4% 1.7% 14.3% 2.4% 16.2% | 5.3% 3.5% 1.4% 0.0% | 0.0% 6.0% 0.0% | 0.0% 0.0% 0.0% | 5.8% 20.2% 5.9% | 33.7% 30.9% 29.4% |
| 040130822043 040130822051 040130822052 040130822053 040130822053 040130822053 040130822061 040130822062 040130822063 040130822071 040130822072 040130822081 040130822082 040130822083 040130822091 040130822092 040130822092 040130822093 040130822091 040130822092 040130822101 040130822102 040130822103 040130822111 040130822112 | Yes Yes Yes Yes Yes Yes Yes | 100.0% 100.0% 100.0% 100.0% 100.0% 100.0% | 37.8% 49.0% 44.2% 43.3% 30.6% 41.2% | 66.3% 75.0% 71.3% 64.0% | 1.7% 14.3% 2.4% 16.2% | 3.5% 1.4% 0.0% | 6.0% 0.0% | 0.0% 0.0% | 20.2% 5.9% | 30.9% 29.4% |
| 940130822051 940130822052 940130822053 940130822053 940130822053 940130822062 940130822071 940130822072 940130822073 940130822083 940130822091 940130822092 940130822092 940130822092 940130822092 940130822093 940130822093 940130822101 940130822102 940130822103 940130822103 940130822111 940130822111 | Yes Yes Yes Yes Yes Yes | 100.0% 100.0% 100.0% 100.0% 100.0% 100.0% | 49.0% 44.2% 43.3% 30.6% 41.2% | 66.3% 75.0% 71.3% 64.0% | 14.3% 2.4% 16.2% | 1.4% 0.0% | 0.0% | 0.0% | 5.9% | 29.4% |
| 040130822052 040130822053 040130822061 040130822062 040130822071 040130822071 040130822072 040130822072 040130822081 040130822082 040130822083 040130822091 040130822092 040130822092 040130822092 040130822092 040130822092 040130822101 040130822102 040130822103 040130822103 040130822111 040130822112 | Yes Yes Yes Yes Yes | 100.0% 100.0% 100.0% 100.0% 100.0% | 44.2% 43.3% 30.6% 41.2% | 75.0% 71.3% 64.0% | 2.4% 16.2% | 0.0% | | | | |
| 040130822053 040130822061 040130822062 040130822073 040130822071 040130822072 040130822072 040130822081 040130822082 040130822083 040130822091 040130822092 040130822092 040130822092 040130822092 040130822092 040130822093 040130822101 040130822102 040130822103 040130822111 040130822112 | Yes Yes Yes Yes | 100.0% 100.0% 100.0% 100.0% | 43.3% 30.6% 41.2% | 71.3% 64.0% | 16.2% | | | | | 29.79 |
| 040130822061 040130822062 040130822063 040130822071 040130822072 040130822081 040130822082 040130822083 040130822091 040130822092 040130822092 040130822092 040130822092 040130822092 040130822092 040130822101 040130822102 040130822103 040130822111 040130822112 | Yes Yes Yes | 100.0% 100.0% 100.0% | 30.6% 41.2% | 64.0% | | | 0.6% | 0.0% | 18.0% | 17.8% |
| 040130822062 040130822063 040130822071 040130822072 040130822081 040130822082 040130822083 040130822091 040130822092 040130822092 040130822092 040130822101 040130822102 040130822103 040130822103 040130822103 | Yes Yes | 100.0% 100.0% | 41.2% | | 10.7/0 | 0.0% | 2.0% | 0.0% | 8.2% | 40.5% |
| 040130822063 040130822071 040130822072 040130822081 040130822082 040130822083 040130822091 040130822091 040130822092 040130822092 040130822101 040130822102 040130822103 040130822103 040130822111 040130822112 | Yes | 100.0% | | | 13.6% | 0.0% | 0.0% | 0.0% | 8.0% | 37.2% |
| 040130822071 040130822072 040130822081 040130822082 040130822083 040130822091 040130822092 040130822092 040130822101 040130822102 040130822103 040130822103 040130822111 040130822112 | | | -0.070 | 74.1% | 7.6% | 0.0% | 2.7% | 0.2% | 18.5% | 30.2% |
| 940130822072 940130822081 940130822082 940130822083 940130822091 940130822092 940130822092 940130822101 940130822102 940130822103 940130822103 940130822111 940130822112 | 162 | | 71.4% | 78.4% | 0.0% | 0.3% | 0.0% | 0.2% | 20.1% | 8.1% |
| 040130822081 040130822082 040130822093 040130822091 040130822092 040130822092 040130822101 040130822102 040130822103 040130822111 040130822112 | | | 50.8% | | | 0.3% | 3.5% | 0.0% | | |
| 040130822082 040130822083 040130822091 040130822092 040130822101 040130822102 040130822103 040130822103 040130822111 040130822112 | Yes Yes | 100.0% 100.0% | | 61.1% 84.3% | 7.1% 3.1% | 11.0% | | 0.0% | 10.5% 23.7% | 27.2% 9.5% |
| 040130822083 040130822091 040130822092 040130822101 040130822102 040130822103 040130822111 040130822112 | | | 52.4% | | | | 0.4% | | | |
| 040130822091 040130822092 040130822101 040130822102 040130822103 040130822111 040130822112 | Yes | 100.0% | 45.0% | 54.3% | 18.9% | 1.7% | 0.0% | 0.0% | 17.2% | 17.1% |
| 040130822092 040130822101 040130822102 040130822103 040130822111 040130822112 | Yes | 100.0% | 50.8% | 78.3% | 0.0% | 0.0% | 0.0% | 0.0% | 38.4% | 10.8% |
| 040130822101 040130822102 040130822103 040130822111 040130822111 040130822112 | Yes | 100.0% | 60.9% | 77.4% | 11.1% | 0.0% | 0.0% | 0.0% | 23.6% | 4.5% |
| 040130822102 040130822103 040130822111 040130822112 | Yes | 100.0% | 46.3% | 98.7% | 0.0% | 0.0% | 0.0% | 0.0% | 25.5% | 28.3% |
| 040130822103 040130822111 040130822112 | Yes | 100.0% | 63.5% | 70.4% | 2.7% | 2.5% | 0.0% | 0.0% | 15.3% | 16.0% |
| 040130822111 040130822112 | Yes | 100.0% | 36.6% | 42.8% | 43.6% | 0.0% | 0.0% | 0.0% | 0.9% | 18.9% |
| 040130822112 | Yes | 100.0% | 34.6% | 62.2% | 17.2% | 2.1% | 0.0% | 0.0% | 21.0% | 25.1% |
| | Yes | 100.0% | 69.2% | 60.7% | 12.2% | 0.0% | 4.3% | 0.0% | 0.4% | 13.9% |
| 040130822113 | Yes | 100.0% | 30.9% | 70.8% | 9.7% | 1.4% | 1.1% | 0.0% | 13.9% | 43.0% |
| | Yes | 100.0% | 31.4% | 73.6% | 10.3% | 0.0% | 0.6% | 0.0% | 8.7% | 49.0% |
| 040130822114 | Yes | 100.0% | 21.9% | 36.6% | 21.5% | 0.0% | 8.4% | 2.9% | 10.7% | 34.7% |
| 040130822121 | Yes | 100.0% | 45.9% | 69.0% | 1.9% | 0.6% | 3.4% | 0.0% | 38.7% | 9.4% |
| 040130822122 | Yes | 100.0% | 32.8% | 82.8% | 4.8% | 1.7% | 0.9% | 0.0% | 25.7% | 34.2% |
| 040130822131 | Yes | 100.0% | 47.4% | 78.4% | 6.8% | 0.0% | 0.0% | 0.0% | 45.9% | 0.0% |
| 040130822132 | Yes | 100.0% | 51.2% | 65.8% | 4.7% | 0.0% | 0.0% | 0.0% | 23.6% | 20.5% |
| 40130822133 | Yes | 100.0% | 37.6% | 87.2% | 0.0% | 0.0% | 1.3% | 0.0% | 47.9% | 13.2% |
| 40130830001 | Yes | 100.0% | 52.5% | 61.4% | 16.1% | 1.3% | 0.0% | 0.0% | 20.8% | 9.2% |
| 40130830002 | Yes | 100.0% | 37.6% | 98.8% | 0.0% | 0.0% | 0.0% | 0.0% | 16.2% | 46.2% |
| 040130830003 | No | 0.0% | 0.0% | 0.0% | 0.0% | 0.0% | 0.0% | 0.0% | 0.0% | 0.0% |
| 40130830004 | Yes | 100.0% | 41.7% | 80.2% | 0.0% | 5.5% | 0.0% | 0.0% | 4.6% | 48.2% |
| 40130830005 | Yes | 100.0% | 44.0% | 100.0% | 0.0% | 0.0% | 0.0% | 0.0% | 32.0% | 24.0% |
| 40130923051 | No | 100.0% | 81.2% | 11.4% | 1.5% | 6.0% | 3.8% | 0.5% | 1.0% | 6.1% |
| 40130923052 | Yes | 100.0% | 40.3% | 49.2% | 5.8% | 1.4% | 10.6% | 0.0% | 5.7% | 36.3% |
| 40130923061 | No | 100.0% | 63.9% | 11.0% | 13.0% | 0.0% | 6.4% | 0.0% | 0.0% | 16.79 |
| 40130923062 | Yes | 100.0% | 52.1% | 28.2% | 6.2% | 0.0% | 1.6% | 0.0% | 14.8% | 25.39 |
| 40130923062 | Yes | 100.0% | 54.0% | 28.2% | 0.2% | 0.0% | | 0.0% | 14.8% | 16.0% |
| | | | 54.0% 89.1% | | | | 11.5% | | | |
| 40130923064 | No | 100.0% | | 17.3% | 3.3% | 1.5% | 0.7% | 1.6% | 0.0% | 3.79 |
| 40130923071 | V | 100.0% | 57.5% | 28.3% | 30.6% | 4.1% | 3.2% | 0.0% | 0.0% | 4.6% |
| 40130923072 | Yes | 100.0% | 20.0% | 62.6% | 4.1% | 1.3% | 18.9% | 0.0% | 41.9% | 13.8% |
| 40130923073 40130923074 | Yes Yes No | 100.0% | 86.1% | 43.6% 33.5% | 3.1% 7.9% | 1.4% 0.8% | 2.3% 0.0% | 0.0% 0.0% | 1.5% 16.8% | 5.7% 19.0% |

| GEO ID | Minority Above Average %? | Total Population | White | Hispanic or Latino | Black | American Indian | Asian | Native Hawaiian | Other | TwoRaces |
|------------------------------|---------------------------------|---------------------|----------------|-----------------------|---------------|--------------------|----------------|--------------------|----------------|----------------------------|
| 040130923081 | Yes | 100.0% | 64.8% | 35.1% | ыаск 2.9% | 0.0% | Asian 14.2% | Hawalian 0.0% | 5.2% | 1wokaces 12.9% |
| 040130923081 | Yes | 100.0% | 71.4% | 46.2% | 11.4% | 0.0% | 0.5% | 0.0% | 5.9% | 12.9% |
| 040130923082 | Yes | 100.0% | 74.5% | 40.9% | 9.9% | 0.0% | 0.0% | 1.9% | 2.2% | 11.5% |
| 040130923083 | Yes | 100.0% | 57.1% | 58.0% | 1.4% | 0.0% | 11.4% | 0.0% | 3.9% | 26.2% |
| 040130923091 | Yes | 100.0% | 61.6% | 30.4% | 2.7% | 0.8% | 2.0% | 0.0% | 5.1% | 27.8% |
| 040130923092 | Yes | 100.0% | 72.3% | 37.4% | 1.7% | 3.3% | 0.0% | 0.0% | 4.4% | 18.4% |
| 040130923093 | Yes | 100.0% | 50.2% | 26.7% | 1.4% | 0.8% | 22.7% | 0.0% | 1.8% | 23.1% |
| 040130923094 | Yes | 100.0% | 41.2% | 42.7% | 3.3% | 0.0% | 1.5% | 0.0% | 3.2% | 50.8% |
| 040130923111 | Yes | 100.0% | 47.1% | 34.3% | 24.8% | 3.1% | 1.1% | 0.0% | 20.2% | 3.6% |
| 040130923112 | Yes | 100.0% | 42.2% | 46.4% | 19.1% | 11.8% | 0.0% | 0.0% | 15.8% | 11.1% |
| 040130923121 | Yes | 100.0% | 44.1% | 22.8% | 11.6% | 0.0% | 26.4% | 0.0% | 11.0% | 6.9% |
| 040130923122 | No | 100.0% | 74.9% | 19.3% | 6.9% | 2.8% | 0.0% | 0.0% | 11.4% | 4.0% |
| 040130923123 | Yes | 100.0% | 32.9% | 13.7% | 53.4% | 0.0% | 0.0% | 0.0% | 6.8% | 6.9% |
| 040130923124 | No | 100.0% | 50.7% | 15.2% | 7.7% | 0.0% | 37.6% | 0.0% | 0.0% | 4.0% |
| 040130924011 | No | 100.0% | 73.0% | 28.6% | 11.2% | 7.6% | 0.0% | 0.0% | 2.5% | 5.8% |
| 040130924012 | Yes | 100.0% | 59.9% | 40.5% | 12.7% | 0.0% | 0.0% | 0.0% | 3.3% | 24.1% |
| 040130924013 | Yes | 100.0% | 60.1% | 62.6% | 0.4% | 1.0% | 7.5% | 0.0% | 18.8% | 12.1% |
| 040130924021 | No | 100.0% | 68.3% | 31.6% | 0.0% | 0.1% | 8.8% | 0.0% | 11.2% | 11.6% |
| 040130924022 | Yes | 100.0% | 38.3% | 33.0% | 18.1% | 0.0% | 3.5% | 0.0% | 10.8% | 29.2% |
| 040130924023 | Yes | 100.0% | 66.6% | 39.4% | 5.4% | 0.0% | 2.8% | 0.0% | 2.4% | 22.8% |
| 040130925001 | Yes | 100.0% | 57.7% | 23.5% | 7.4% | 2.4% | 14.1% | 0.0% | 2.6% | 15.7% |
| 040130925002 | Yes | 100.0% | 51.2% | 57.7% | 2.7% | 0.0% | 0.0% | 0.0% | 29.8% | 16.4% |
| 040130925003 | Yes | 100.0% | 23.8% | 73.8% | 0.0% | 0.0% | 0.0% | 0.0% | 0.0% | 76.2% |
| 040130925004 | Yes | 100.0% | 58.2% | 63.9% | 0.6% | 0.0% | 0.0% | 0.0% | 7.6% | 33.6% |
| 040130926001 | Yes | 100.0% | 48.9% | 25.1% | 9.9% | 1.2% 1.6% | 0.0% | 0.0% | 0.0% | 40.0% |
| 040130926002 040130926003 | Yes Yes | 100.0% | 34.6% | 71.9% | 1.3% | 9.2% | 0.0% | 0.0% | 4.0% | 58.4% |
| 040130926003 | Yes | 100.0% 100.0% | 50.2% 22.0% | 53.1% 68.5% | 6.0% 12.9% | 3.2% | 4.1% 1.5% | 0.0% | 19.0% 24.6% | 11.6% 35.8% |
| 040130927051 | Yes | 100.0% | 48.3% | 49.9% | 11.1% | 1.5% | 5.3% | 0.0% | 24.0% | 7.1% |
| 040130927081 | Yes | 100.0% | 29.4% | 13.6% | 38.3% | 0.0% | 7.5% | 0.0% | 0.0% | 24.8% |
| 040130927082 | Yes | 100.0% | 60.9% | 34.3% | 9.3% | 1.2% | 4.3% | 0.0% | 12.1% | 12.2% |
| 040130927091 | Yes | 100.0% | 71.8% | 39.9% | 3.6% | 0.2% | 3.2% | 0.0% | 11.1% | 10.2% |
| 040130927092 | Yes | 100.0% | 47.7% | 34.0% | 10.5% | 0.0% | 8.6% | 0.0% | 22.1% | 11.1% |
| 040130927093 | No | 100.0% | 90.6% | 35.0% | 0.0% | 0.0% | 3.4% | 0.0% | 2.2% | 3.8% |
| 040130927101 | Yes | 100.0% | 69.8% | 59.2% | 2.7% | 0.9% | 3.4% | 0.0% | 9.2% | 14.0% |
| 040130927102 | Yes | 100.0% | 66.1% | 49.9% | 0.6% | 0.0% | 1.5% | 0.4% | 3.1% | 28.3% |
| 040130927111 | Yes | 100.0% | 70.4% | 49.5% | 7.0% | 0.0% | 2.9% | 0.0% | 11.5% | 8.1% |
| 040130927112 | Yes | 100.0% | 46.0% | 49.8% | 7.9% | 0.0% | 10.8% | 2.0% | 18.4% | 14.9% |
| 040130927121 | Yes | 100.0% | 30.2% | 42.1% | 32.8% | 2.6% | 4.1% | 0.0% | 10.1% | 20.2% |
| 040130927122 | Yes | 100.0% | 63.0% | 51.2% | 1.4% | 2.5% | 9.4% | 0.0% | 12.8% | 10.9% |
| 040130927131 | Yes | 100.0% | 37.6% | 57.5% | 5.8% | 0.6% | 2.1% | 0.0% | 19.5% | 34.4% |
| 040130927132 | Yes | 100.0% | 35.2% | 77.9% | 8.2% | 0.0% | 1.8% | 0.0% | 27.9% | 26.8% |
| 040130927151 | Yes | 100.0% | 26.7% | 76.6% | 6.3% | 0.0% | 0.0% | 0.0% | 22.5% | 44.4% |
| 040130927152 | Yes | 100.0% | 36.0% | 56.9% | 9.3% | 0.0% | 3.1% | 0.0% | 18.2% | 33.4% |
| 040130927153 | Yes | 100.0% | 41.2% | 74.3% | 1.3% | 1.1% | 0.5% | 0.0% | 25.7% | 30.1% |
| 040130927161 | Yes | 100.0% | 59.4% | 59.1% | 0.0% | 2.2% | 21.5% | 0.0% | 13.0% | 3.9% |
| 040130927162 | Yes | 100.0% | 78.9% | 70.8% | 3.0% | 5.2% | 0.0% | 0.0% | 5.9% | 7.0% |
| 040130927163 | Yes | 100.0% | 73.7% | 59.2% | 6.6% | 3.7% | 0.0% | 0.0% | 0.0% | 16.0% |
| 040130927171 | Yes | 100.0% | 30.8% | 55.0% | 28.9% | 0.0% | 0.0% | 0.0% | 10.0% | 30.3% |
| 040130927172 | Yes | 100.0% | 33.6% | 54.7% | 4.6% | 6.3% | 14.8% | 0.0% | 16.2% | 24.7% |
| 040130927181 | Yes | 100.0% | 53.5% | 60.2% | 0.3% | 17.8% | 0.0% | 0.0% | 15.4% | 13.0% |
| 040130927182 | Yes | 100.0% | 27.4% | 70.9% | 11.9% | 0.1% | 0.0% | 0.0% | 7.4% | 53.2% |
| 040130927191 | Yes | 100.0% | 59.6% | 45.6% | 6.3% | 3.5% | 5.5% | 0.0% | 10.7% | 14.4% |
| 040130927192 | Yes | 100.0% | 61.4% | 55.7% | 9.9% | 0.0% | 0.9% | 0.0% | 9.5% | 18.4% |
| 040130927201 | Yes | 100.0% | 64.7% | 45.4% | 0.0% | 21.4% | 0.0% | 0.0% | 4.2% | 9.7% |
| 040130927202 | Yes | 100.0% | 39.5% | 64.2% | 7.7% | 0.3% | 3.1% | 0.0% | 40.5% | <mark>8.9%</mark> /77 F |
| 040130927203 | No | 100.0% | 84.8% | 33.9% | 2.1% | 0.0% | 0.3% | 0.0% | 5.1% | 7.7% |
| 040130927204 | Yes | 100.0% | 63.1% | 38.0% | 22.5% | 1.0% | 5.6% | 0.0% | 0.0% | 7.8% |
| 040130927211 040130927212 | Yes | 100.0% | 51.5% | 35.1% | 5.5% | 0.0% | 18.6% | 0.0% | 14.6% | 9.8% |
| 040130927212 | Yes | 100.0% | 48.3% | 37.3% | 10.9% | 0.4% | 6.1% 2 1% | 0.0% | 3.2% | 31.1% |
| | Yes | 100.0% | 65.4% | 42.4% | 6.1% | 1.3% | 3.1% | 0.2% | 10.1% | 13.7% |

| GEO ID | Minority Above Average %? | Total Population | White | Hispanic or Latino | Black | American Indian | Asian | Native Hawaiian | Other | TwoRaces |
|------------------------------|---------------------------------|---------------------|----------------|-----------------------|----------------------|---------------------|---------------|--------------------|----------------|----------------------|
| 040130927241 | Yes | 100.0% | 58.1% | 42.0% | 0.7% | 1.3% | Asian 0.0% | 0.0% | 35.2% | 4.7% |
| 040130927242 | No | 100.0% | 64.7% | 24.4% | 3.4% | 1.2% | 0.0% | 0.0% | 6.6% | 24.2% |
| 040130927243 | No | 100.0% | 99.1% | 44.7% | 0.0% | 0.0% | 0.9% | 0.0% | 0.0% | 0.0% |
| 040130928011 | Yes | 100.0% | 34.5% | 90.3% | 0.0% | 0.0% | 0.0% | 0.0% | 12.4% | 53.2% |
| 040130928012 | Yes | 100.0% | 61.7% | 69.7% | 25.6% | 0.0% | 0.0% | 0.0% | 2.3% | 10.3% |
| 040130928013 | Yes | 100.0% | 38.0% | 75.0% | 4.8% | 3.8% | 2.7% | 0.0% | 11.8% | 38.9% |
| 040130928014 | Yes | 100.0% | 20.3% | 57.0% | 2.5% | 12.5% | 0.0% | 0.0% | 7.4% | 57.4% |
| 040130928021 | Yes | 100.0% | 59.5% | 64.0% | 11.0% | 5.3% | 1.3% | 0.0% | 4.7% | 18.2% |
| 040130928022 | Yes | 100.0% | 44.0% | 65.8% | 18.1% | 2.8% | 2.7% | 0.0% | 2.7% | 29.6% |
| 040130928023 | Yes | 100.0% | 34.7% | 43.7% | 0.2% | 0.0% | 0.0% | 0.0% | 13.9% | 51.1% |
| 040130928024 | Yes | 100.0% | 50.1% | 90.9% | 0.0% | 0.0% | 0.0% | 0.0% | 17.1% | 32.8% |
| 040130929001 | Yes | 100.0% | 44.7% | 81.9% | 12.4% | 0.7% | 0.0% | 0.0% | 23.0% | 19.2% |
| 040130929002 | Yes | 100.0% | 45.5% | 73.6% | 4.4% | 0.0% | 1.9% | 0.0% | 24.5% | 23.6% |
| 040130930011 | Yes | 100.0% | 32.9% | 75.7% | 10.4% | 0.0% | 0.0% | 0.0% | 8.0% | 48.8% |
| 040130930012 | Yes | 100.0% | 54.1% | 48.8% | 3.7% | 0.7% | 13.0% | 0.0% | 22.2% | 6.3% |
| 040130930013 | No | 100.0% | 55.6% | 18.7% | 16.9% | 11.1% | 0.0% | 0.0% | 7.5% | 8.9% |
| 040130930021 | Yes | 100.0% | 95.5% | 94.0% | 0.0% | 0.0% | 0.0% | 0.0% | 4.5% | 0.0% |
| 040130930022 | Yes | 100.0% | 39.2% | 63.4% | 11.2% | 0.0% | 0.0% | 0.0% | 13.8% | 35.8% |
| 040130930023 | Yes | 100.0% | 46.1% | 68.7% | 4.7% | 4.4% | 0.0% | 0.0% | 20.1% | 24.7% |
| 040130931011 | Yes | 100.0% | 39.0% | 63.3% | 4.1% | 4.5% | 0.0% | 0.0% | 42.7% | 9.7% |
| 040130931012 | Yes | 100.0% | 65.2% | 78.0% | 2.8% | 0.0% | 3.5% | 0.0% | 12.0% | 16.5% |
| 040130931013 | Yes | 100.0% | 8.5% | 83.5% | 1.9% | 2.8% | 1.3% | 0.0% | 25.0% | 60.5% |
| 040130931014 | Yes | 100.0% | 39.7% | 69.0% | 11.0% | 0.0% | 0.0% | 0.0% | 6.2% | 43.1% |
| 040130931041 | Yes | 100.0% | 25.0% | 40.0% | 31.2% | 1.5% | 2.8% | 0.0% | 2.7% | 36.8% |
| 040130931042 | Yes | 100.0% | 34.9% | 96.7% | 0.0% | 0.0% | 0.0% | 0.0% | 11.6% | 53.4% |
| 040130931043 | Yes | 100.0% | 44.9% | 61.3% | 21.7% | 2.4% | 0.0% | 0.0% | 6.2% | 24.9% |
| 040130931044 | Yes | 100.0% | 27.2% | 45.8% | 39.9% | 0.0% | 0.0% | 0.0% | 19.9% | 13.1% |
| 040130931051 | Yes | 100.0% | 36.9% | 69.9% | 3.4% | 0.0% | 0.0% | 0.0% | 33.8% | 25.9% |
| 040130931052 | Yes | 100.0% | 24.1% | 49.5% | 22.1% | 12.7% | 0.0% | 0.0% | 32.8% | 8.4% |
| 040130931053 | Yes | 100.0% | 45.2% | 62.3% | 9.9% | 0.0% | 0.2% | 0.0% | 4.3% | 40.4% |
| 040130931054 | Yes | 100.0% | 43.7% | 92.1% | 23.1% | 0.0% | 0.0% | 0.0% | 8.2% | 25.0% |
| 040130931061 | Yes | 100.0% | 44.0% | 66.0% | 0.0% | 2.3% | 0.0% | 0.0% | 9.2% | 44.5% |
| 040130931062 | Yes | 100.0% | 59.3% | 87.3% | 2.5% | 1.2% | 0.0% | 0.0% | 16.4% | 20.6% |
| 040130931063 | Yes | 100.0% | 27.2% | 75.3% | 5.1% | 0.0% | 0.0% | 0.0% | 11.3% | 56.5% |
| 040130932001 | No | 100.0% | 53.7% 64.1% | 12.0% 35.9% | 31.7% 0.0% | 1.6% 0.0% | 3.6% | 0.0% 0.0% | 0.0% | 9.4% 23.2% |
| 040130932002 040130932003 | Yes Yes | 100.0% 100.0% | 37.2% | 59.6% | 10.1% | 2.5% | 0.0% 9.0% | 0.0% | 12.7% 27.5% | 13.7% |
| 040130932003 | No | 100.0% | 91.6% | 8.8% | 0.6% | 0.3% | 0.0% | 0.0% | 0.4% | 7.2% |
| 040131032051 | No | 100.0% | 84.3% | 6.6% | 0.0% | 0.5% | 7.2% | 0.0% | 3.0% | 4.9% |
| 040131032052 | | | | | | | | | | |
| 040131032001 | No No | 100.0% | 90.6% 87.5% | 2.8% 19.8% | 0.8% | 0.5% | 1.0% 0.7% | 0.0% | 1.4% 0.0% | 5.8% 11.2% |
| 040131032071 | No | 100.0% | 74.6% | 17.1% | 1.3% | 0.1% | 3.6% | 0.0% | 3.9% | 16.6% |
| 040131032072 | No | 100.0% | 85.0% | 8.7% | 0.0% | 2.3% | 1.8% | 0.0% | 1.5% | 9.4% |
| 040131032081 | No | 100.0% | 94.4% | 1.7% | 0.3% | 0.0% | 5.3% | 0.0% | 0.0% | 0.0% |
| 040131032082 | No | 100.0% | 93.7% | 7.3% | 2.5% | 0.0% | 0.0% | 0.0% | 0.0% | 3.8% |
| 040131032083 | No | 100.0% | 91.0% | 6.0% | 6.0% | 0.0% | 0.0% | 0.0% | 0.0% | 3.1% |
| 040131032091 | No | 100.0% | 94.5% | 0.0% | 0.0% | 0.0% | 5.5% | 0.0% | 0.0% | 0.0% |
| 040131032092 | No | 100.0% | 91.6% | 8.4% | 0.0% | 0.0% | 0.0% | 0.0% | 0.0% | 8.4% |
| 040131032093 | No | 100.0% | 84.4% | 8.9% | 0.0% | 1.6% | 2.4% | 0.0% | 7.6% | 4.0% |
| 040131032094 | No | 100.0% | 89.2% | 6.5% | 1.4% | 0.0% | 0.0% | 0.0% | 0.7% | 8.7% |
| 040131032101 | Yes | 100.0% | 57.7% | 28.2% | 0.0% | 5.0% | 13.3% | 0.0% | 8.3% | 15.7% |
| 040131032102 | No | 100.0% | 67.8% | 14.0% | 6.4% | 0.0% | 5.7% | 0.0% | 2.4% | 17.8% |
| 040131032103 | No | 100.0% | 92.9% | 31.0% | 1.1% | 3.3% | 0.0% | 0.0% | 2.6% | 0.0% |
| 040131032104 | No | 100.0% | 84.1% | 15.3% | 3.5% | 0.0% | 0.0% | 0.0% | 12.5% | 0.0% |
| 040131032105 | No | 100.0% | 74.9% | 8.4% | 11.6% | 0.0% | 2.5% | 0.0% | 3.6% | 7.5% |
| 040131032111 | No | 100.0% | 85.2% | 12.2% | 2.1% | 0.0% | 3.2% | 0.0% | 0.7% | 8.9% |
| 040131032112 | No | 100.0% | 72.8% | 13.2% | 2.0% | 0.0% | 2.7% | 0.0% | 1.3% | 21.2% |
| 040131032113 | No | 100.0% | 83.4% | 13.3% | 1.7% | 0.3% | 1.0% | 0.0% | 1.5% | 12.1% |
| 040131032121 | No | 100.0% | 95.3% | 4.2% | 0.0% | 0.7% | 0.4% | 0.0% | 0.7% | 2.9% |
| 040131032122 | No | 100.0% | 89.7% | 13.0% | 0.0% | 0.0% | 0.5% | 0.0% | 7.5% | 2.2% |
| 040131032123 | No | 100.0% | 79.3% | 13.6% | 0.0% | 0.0% | 0.7% | 0.0% | 0.0% | 20.0% |
| 040131032141 | No | 100.0% | 72.5% | 13.6% | 4.1% | 0.0% | 8.2% | 0.0% | 2.0% | 13.3% |

| | Minority Above Average | Total | | Hispanic or | | American | | Native | | |
|------------------------------|---------------------------|------------------|----------------|---------------|--------------|-------------|----------------|----------|---------------|--------------|
| GEO ID | %? | Population | White | Latino | Black | Indian | Asian | Hawaiian | Other | TwoRaces |
| 040131032142 | No | 100.0% | 86.2% | 7.8% | 1.5% | 0.0% | 1.7% | 0.0% | 0.0% | 10.5% |
| 040131032143 | No | 100.0% | 85.3% | 11.1% | 0.9% | 0.9% | 7.6% | 0.0% | 0.0% | 5.2% |
| 040131032151 | No | 100.0% | 90.9% | 10.6% | 1.9% | 2.3% | 0.0% | 0.0% | 2.1% | 2.9% |
| 040131032152 | No | 100.0% | 74.4% | 16.9% | 0.0% | 0.0% | 3.8% | 0.0% | 13.7% | 8.2% |
| 040131032161 | No | 100.0% | 86.0% | 3.2% | 1.1% | 0.0% | 0.0% | 0.0% | 2.7% | 10.2% |
| 040131032162 | No | 100.0% | 99.4% | 5.2% | 0.6% | 0.0% | 0.0% | 0.0% | 0.0% | 0.0% |
| 040131032163 040131032164 | No | 100.0% | 86.9% | 3.8% | 1.6% | 0.0% | 8.5% | 0.0% | 0.0% | 3.0% |
| 040131032164 | No No | 100.0% 100.0% | 65.0% 69.4% | 29.1% 5.2% | 5.4% 1.9% | 3.5% | 10.8% 12.8% | 0.0% | 13.4% 0.0% | 5.4% |
| 040131032171 | No | 100.0% | 80.6% | 11.9% | 0.0% | 0.0% | 9.6% | 0.0% | 0.0% | 9.8% |
| 040131032172 | No | 100.0% | 76.2% | 11.9% | 0.0% | 0.0% | 9.0% 6.1% | 0.0% | 5.0% | 9.8% |
| 040131032173 | Yes | 100.0% | 46.1% | 13.3% | 3.2% | 0.0% | 39.6% | 0.0% | 6.2% | 4.3% |
| 040131032191 | No | 100.0% | 89.6% | 3.3% | 1.2% | 0.0% | 3.0% | 0.0% | 0.5% | 5.7% |
| 040131032191 | No | 100.0% | 85.0% | 13.7% | 0.0% | 0.0% | 5.2% | 0.0% | 4.2% | 5.6% |
| 040131032192 | No | 100.0% | 84.1% | 13.4% | 0.0% | 0.0% | 9.6% | 0.0% | 0.0% | 6.3% |
| 040131032201 | No | 100.0% | 80.8% | 7.6% | 3.0% | 0.5% | 8.4% | 0.0% | 0.0% | 7.2% |
| 040131032202 | No | 100.0% | 90.9% | 1.8% | 0.0% | 0.0% | 3.5% | 0.0% | 1.3% | 4.3% |
| 040131032203 | No | 100.0% | 54.1% | 13.5% | 8.6% | 0.0% | 20.6% | 0.0% | 4.7% | 12.0% |
| 040131033021 | Yes | 100.0% | 73.9% | <u>68.2%</u> | 0.9% | 0.0% | 0.0% | 0.0% | 13.7% | 11.5% |
| 040131033022 | No | 100.0% | 90.0% | 5.7% | 1.0% | 0.0% | 3.5% | 0.0% | 1.6% | 3.9% |
| 040131033023 | No | 100.0% | 83.6% | 0.0% | 16.4% | 0.0% | 0.0% | 0.0% | 0.0% | 0.0% |
| 040131033024 | Yes | 100.0% | 55.8% | 61.6% | 0.0% | 0.0% | 0.0% | 0.0% | 0.0% | 44.2% |
| 040131033025 | No | 100.0% | 72.7% | 16.7% | 0.0% | 18.3% | 9.0% | 0.0% | 0.0% | 0.0% |
| 040131033031 | No | 100.0% | 73.8% | 26.1% | 0.7% | 7.3% | 8.4% | 0.1% | 4.5% | 5.3% |
| 040131033032 | No | 100.0% | 85.9% | 14.9% | 0.8% | 0.0% | 0.0% | 0.0% | 8.4% | 4.9% |
| 040131033033 | No | 100.0% | 86.8% | 8.5% | 1.9% | 0.0% | 11.3% | 0.0% | 0.0% | 0.0% |
| 040131033041 | Yes | 100.0% | 41.7% | 57.5% | 15.8% | 4.9% | 1.9% | 0.0% | 16.6% | 18.9% |
| 040131033042 | Yes | 100.0% | 40.1% | 67.8% | 3.3% | 0.9% | 0.8% | 0.0% | 40.4% | 14.7% |
| 040131033043 | Yes | 100.0% | 48.9% | 57.2% | 8.6% | 1.4% | 9.0% | 0.0% | 11.8% | 20.4% |
| 040131033051 | Yes | 100.0% | 43.6% | 60.3% | 5.3% | 0.3% | 4.3% | 0.0% | 26.2% | 20.3% |
| 040131033052 | Yes | 100.0% | 34.1% | 83.8% | 0.0% | 0.6% | 0.0% | 0.0% | 14.4% | 50.9% |
| 040131033061 | Yes | 100.0% | 43.4% | 76.1% | 2.5% | 0.0% | 1.4% | 0.0% | 2.0% | 50.8% |
| 040131033062 | Yes | 100.0% | 66.4% | 47.5% | 11.4% | 4.4% | 1.4% | 0.0% | 6.8% | 9.7% |
| 040131034001 | No | 100.0% | 80.4% | 9.9% | 3.4% | 2.9% | 2.4% | 0.0% | 0.0% | 10.9% |
| 040131034002 | No | 100.0% | 82.4% | 26.7% | 0.0% | 0.0% | 0.0% | 0.0% | 1.4% | 16.2% |
| 040131034003 | No | 100.0% | 76.0% | 0.0% | 0.2% | 4.7% | 1.4% | 13.3% | 0.0% | 4.3% |
| 040131034004 | No | 100.0% | 87.7% | 5.0% | 0.1% | 0.0% | 0.0% | 0.0% | 0.0% | 12.1% |
| 040131035011 | No | 100.0% | 66.6% | 24.5% | 3.3% | 12.5% | 2.2% | 0.0% | 7.8% | 7.6% |
| 040131035012 | No | 100.0% | 78.0% | 5.4% | 10.8% | 0.0% | 0.0% | 4.5% | 0.0% | 6.6% |
| 040131035013 | No | 100.0% | 95.0% | 2.1% | 0.1% | 0.1% | 1.1% | 0.0% | 2.5% | 1.1% |
| 040131035021 | Yes | 100.0% | 52.2% | 29.5% | 7.5% | 0.0% | 0.0% | 0.0% | 24.7% | 15.5% |
| 040131035022 | No | 100.0% | 77.6% | 6.6% | 0.0% | 0.0% | 2.2% | 0.0% | 2.8% | 17.4% |
| 040131035023 | No | 100.0% | 78.6% | 35.0% | 0.0% | 0.0% | 0.0% | 0.0% | 4.7% | 16.7% |
| 040131035024 | No | 100.0% | 96.0% | 6.7% | 1.4% | 0.0% | 0.0% | 1.5% | 0.0% | 1.0% |
| 040131035025 | No | 100.0% | 66.8% | 17.5% | 0.0% | 4.6% | 0.0% | 8.3% | 0.0% | 20.2% |
| 040131036041 | Yes | 100.0% | 49.7% | 68.6% | 0.0% | 0.7% | 0.7% | 0.0% | 34.4% | 14.4% |
| 040131036042 040131036043 | No No | 100.0% 100.0% | 81.6% 69.7% | 7.9% | 2.6% 7.2% | 0.0% | 10.1% 14.1% | 0.8% | 3.2% 2.8% | 1.7% 6.2% |
| 040131036051 | No | 100.0% | 77.5% | 3.5% | 0.4% | 0.0% | 8.9% | 0.0% | 0.0% | 13.3% |
| 040131036052 | No | 100.0% | 92.1% | 11.2% | 0.4% | 0.0% | 4.2% | 0.0% | 0.0% | 3.7% |
| 040131036053 | No | 100.0% | 87.9% | 3.3% | 6.6% | 0.0% | 4.2% | 2.0% | 0.0% | 2.0% |
| 040131036054 | No | 100.0% | 85.1% | 2.5% | 10.5% | 0.0% | 0.0% | 0.0% | 0.0% | 4.4% |
| 040131036054 | No | 100.0% | 83.8% | 9.4% | 0.0% | 2.7% | 4.8% | 0.0% | 2.9% | 5.8% |
| 040131036062 | No | 100.0% | 77.3% | 13.4% | 0.0% | 2.1% | 4.8% | 0.0% | 6.2% | 14.1% |
| 040131036063 | No | 100.0% | 87.4% | 8.3% | 2.4% | 0.0% | 3.7% | 0.0% | 0.2% | 5.5% |
| 040131036071 | No | 100.0% | 66.2% | 19.1% | 2.4% | 0.0% | 3.1% | 0.0% | 9.2% | 19.0% |
| 040131036072 | No | 100.0% | 79.3% | 20.3% | 1.1% | 0.6% | 0.7% | 0.0% | 1.3% | 19.0% |
| 040131036072 | No | 100.0% | 82.5% | 6.3% | 1.1% | 0.0% | 11.5% | 0.0% | 0.0% | 4.7% |
| 040131036074 | No | 100.0% | 95.0% | 4.6% | 2.2% | 0.5% | 0.0% | 0.0% | 0.0% | 2.3% |
| 040131030074 | Yes | 100.0% | 53.1% | 4.0% | 7.0% | 0.3% | 24.5% | 0.0% | 5.5% | 2.3% |
| | | 100.0% | 77.8% | 28.6% | 8.8% | 0.0% | 0.7% | 0.0% | 4.0% | 8.7% |
| 040131036082 | No | | | | | | | 1111% | 411% | |

| | Minority | | | | | | | | | |
|------------------------------|---------------|------------------|--------------|---------------|-------------|--------------|-------------|----------|--------------|--------------|
| | Above Average | Total | \A/bita | Hispanic or | Black | American | Acien | Native | Other | TwoDeses |
| GEO ID | %? | Population | White | Latino | Black | Indian | Asian | Hawaiian | Other | TwoRaces |
| 040131036092 | No | 100.0% | 70.2% | 17.3% | 5.9% | 0.9% | 3.6% | 0.0% | 0.0% | 19.3% |
| 040131036093 | No | 100.0% | 54.3% | 15.9% | 29.0% | 0.0% | 3.8% | 0.0% | 2.7% | 10.2% |
| 040131036094 | No | 100.0% | 53.8% | 9.8% | 3.8% | 7.0% | 16.5% | 0.0% | 1.4% | 17.4% |
| 040131036111 | No | 100.0% | 84.5% | 8.0% | 4.8% | 0.3% | 0.0% | 3.1% | 2.9% | 4.4% |
| 040131036112 | No | 100.0% | 83.8% | 18.1% | 0.1% | 1.5% | 1.3% | 0.0% | 5.2% | 8.0% |
| 040131036113 | No | 100.0% | 91.6% | 11.6% 9.4% | 1.9% | 0.4% | 0.0% | 0.0% | 0.0% 6.7% | 6.1% |
| 040131036121 | No | 100.0% | 73.2% | | 9.9% | | | 0.0% | | 5.8% |
| 040131036122 | No | 100.0% | 86.7% | 3.0% | 4.9% | 0.0% | 3.8% | 0.0% | 1.5% | 3.1% |
| 040131036123 | No | 100.0% | 77.7% | 15.8% | 14.8% | 0.0% | 0.0% | 0.0% | 5.0% | 2.5% |
| 040131036124 | No | 100.0% | 59.5% | 1.0% | 29.6% | 0.0% | 8.2% | 0.0% | 1.0% | 1.7% |
| 040131036141 | No | 100.0% | 69.9% | 18.9% | 5.7% | 1.4% | 3.8% | 0.0% | 8.4% | 10.8% |
| 040131036142 | No | 100.0% | 93.5% | 7.8% | 0.0% | 0.0% | 0.0% | 0.0% | 0.0% | 6.5% |
| 040131036151 | No | 100.0% | 88.2% | 35.8% | 10.8% | 0.0% | 0.0% | 0.0% | 0.0% | 1.0% |
| 040131036152 | Yes | 100.0% | 50.2% | 56.5% | 14.0% | 2.1% | 0.8% | 0.0% | 9.4% | 23.5% |
| 040131036153 | Yes | 100.0% | 35.6% | 55.2% | 40.1% | 0.7% | 0.0% | 0.0% | 14.9% | 8.7% |
| 040131037011 | Yes | 100.0% | 71.8% | 48.3% | 1.7% | 1.4% | 1.6% | 0.0% | 23.5% | 0.0% |
| 040131037012 | No | 100.0% | 69.9% | 15.7% | 10.5% | 0.0% | 13.3% | 0.0% | 0.0% | 6.2% |
| 040131037013 | Yes | 100.0% | 48.3% | 48.5% | 3.0% | 24.9% | 0.9% | 0.0% | 6.3% | 16.5% |
| 040131037021 | Yes | 100.0% | 61.8% | 35.4% | 0.0% | 18.4% | 2.1% | 0.0% | 0.0% | 17.7% |
| 040131037022 | No | 100.0% | 79.4% | 13.7% | 3.8% | 0.0% | 4.2% | 0.0% | 1.6% | 11.1% |
| 040131037023 | No | 100.0% | 75.8% | 3.3% | 4.4% | 7.8% | 2.4% | 1.4% | 2.0% | 6.3% |
| 040131039001 | No | 100.0% | 74.4% | 5.6% | 0.0% | 0.0% | 3.1% | 0.0% | 0.0% | 22.4% |
| 040131039002 | Yes | 100.0% | 57.1% | 37.6% | 11.1% | 0.0% | 2.1% | 0.0% | 11.4% | 18.2% |
| 040131039003 | Yes | 100.0% | 60.3% | 33.1% | 0.0% | 1.9% | 2.0% | 0.0% | 22.2% | 13.5% |
| 040131039004 | No | 100.0% | 64.8% | 14.7% | 25.1% | 0.0% | 2.0% | 0.0% | 1.2% | 7.0% |
| 040131040001 | Yes | 100.0% | 70.4% | 36.3% | 8.3% | 0.0% | 0.0% | 0.0% | 3.0% | 18.4% |
| 040131040002 | Yes | 100.0% | 42.0% | 23.2% | 27.0% | 0.0% | 5.6% | 0.0% | 14.1% | 11.3% |
| 040131040003 | Yes | 100.0% | 62.6% | 39.2% | 1.3% | 7.6% | 6.5% | 2.0% | 0.0% | 20.0% |
| 040131040004 | Yes | 100.0% | 72.8% | 41.8% | 2.7% | 0.0% | 2.1% | 0.0% | 14.3% | 8.1% |
| 040131041001 | Yes | 100.0% | 61.9% | 42.3% | 9.6% | 14.4% | 0.0% | 0.0% | 9.3% | 4.7% |
| 040131041002 | No | 100.0% | 62.4% | 21.6% | 1.5% | 0.0% | 20.7% | 0.0% | 8.1% | 7.3% |
| 040131041003 | No | 100.0% | 66.8% | 28.7% | 0.6% | 0.8% | 0.5% | 0.0% | 7.7% | 23.6% |
| 040131041004 | Yes | 100.0% | 46.9% | 45.5% | 2.5% | 1.4% | 2.6% | 0.0% | 1.1% | 45.5% |
| 040131042021 | No | 100.0% | 79.8% | 16.3% | 0.8% | 0.0% | 11.8% | 0.0% | 0.3% | 7.3% |
| 040131042022 | No | 100.0% | 81.3% | 36.8% | 2.1% | 0.0% | 6.5% | 0.0% | 5.2% | 4.9% |
| 040131042023 | No | 100.0% | 81.0% | 25.9% | 5.7% | 1.1% | 0.0% | 0.3% | 10.1% | 1.8% |
| 040131042031 | Yes | 100.0% | 51.9% | 46.7% | 0.0% | 2.9% | 0.0% | 0.0% | 13.3% | 31.9% |
| 040131042032 | Yes | 100.0% | 49.4% | 60.7% | 3.4% | 0.0% | 1.5% | 0.0% | 0.5% | 45.3% |
| 040131042033 | Yes | 100.0% | 54.4% | 37.8% | 1.6% | 0.0% | 0.0% | 0.0% | 44.1% | 0.0% |
| 040131042034 | No | 100.0% | 90.9% | 10.3% | 0.0% | 0.0% | 9.1% | 0.0% | 0.0% | 0.0% |
| 040131042035 | No | 100.0% | 76.7% | 38.7% | 0.6% | 0.0% | 0.0% | 0.0% | 3.7% | |
| 040131042041 | Yes | 100.0% | 66.5% | 40.5% | 3.5% | 0.0% | 0.8% | 0.0% | 0.0% | |
| 040131042042 | No | 100.0% | 88.1% | 21.4% | 0.5% | 0.0% | 0.0% | 0.0% | 11.4% | |
| 040131042051 040131042052 | No | 100.0% | 84.4% | 24.3% | 0.0% | 0.0% | 1.2% | 0.0% | 5.8% | |
| | Yes | 100.0% 100.0% | 50.7% | 33.6% | 15.5% | 0.0% | 1.2% | 1.2% | 4.3% | |
| 040131042053 | Yes | | 50.9% | 57.4% | 0.0% | 4.3% | 0.0% | 0.0% | 10.0% | 34.8% |
| 040131042054 | Yes | 100.0% | 28.9% | 21.6% | 11.1% | 6.8% | 35.3% | 0.0% | 2.2% | 15.8% |
| 040131042061 | Yes | 100.0% | 61.1% | 52.2% | 2.3% | 1.5% | 0.0% | 0.0% | 11.7% | 23.4% |
| 040131042062 | Yes | 100.0% | 56.8% | 55.3% | 4.8% | 21.9% | 1.9% | 0.0% | 3.8% | 10.8% |
| 040131042063 | No | 100.0% | 74.2% | 22.6% | 5.2% | 2.3% | 12.0% | 0.0% | 4.3% | 2.0% |
| 040131042071 | No | 100.0% | 87.6% | 10.1% | 0.7% | 0.0% | 1.4% | 0.0% | 3.6% | |
| 040131042072 | No | 100.0% | 78.0% | 14.7% | 0.2% | 0.0% | 14.6% | 0.0% | 2.7% | |
| 040131042073 | No | 100.0% | 84.3% | 15.1% | 5.0% | 2.5% | 0.0% | 0.0% | 7.6% | 0.6% |
| 040131042121 | No | 100.0% | 84.4% | 13.2% | 7.2% | 0.0% | 3.9% | 0.0% | 4.5% | 0.0% |
| 040131042122 | Yes | 100.0% | 48.0% | 49.7% | 1.2% | 0.0% | 1.2% | 0.0% | 18.9% | |
| 040131042123 | No | 100.0% | 61.0% | 10.4% | 1.3% | 4.7% | 23.0% | 0.0% | 4.1% | |
| 040131042124 | Yes | 100.0% | 62.9% | 35.9% | 0.0% | 0.3% | 0.0% | 0.0% | 3.9% | |
| 040131042141 | No | 100.0% | 87.7% | 17.0% | 0.0% | 0.3% | 2.8% | 0.0% | 5.8% | |
| 040131042142 | No | 100.0% | 80.1% | 15.2% | 0.0% | 1.1% | 0.7% | 0.0% | 2.8% | |
| 040131042151 | No | 100.0% | 75.6% | 8.9% | 0.0% | 0.0% | 0.0% | 0.0% | 8.9% | 15.5% |
| 040131042152 | No | 100.0% | 75.6% | 0.0% | 14.6% | 0.0% | 0.0% | 0.0% | 0.0% | |
| 040131042153 | No | 100.0% | 83.2% | 20.8% | 0.0% | 1.5% | 0.0% | 0.0% | 9.2% | 6.2% |

| GEO ID | Minority Above Average %? | Total Population | White | Hispanic or Latino | Black | American Indian | Asian | Native Hawaiian | Other | TwoRaces |
|------------------------------|---------------------------------|---------------------|-----------------------|-----------------------|---------------------|--------------------|---------------------|---------------------|----------------------|----------------------|
| 040131042154 | No | 100.0% | 64.3% | 1.0% | ыаск 0.9% | 0.0% | Asian 6.0% | nawalian 0.0% | 1.0% | 27.9% |
| 040131042154 | No | 100.0% | 75.7% | 25.8% | 0.9% | 15.7% | 4.3% | 0.0% | 0.9% | 3.4% |
| 040131042155 | No | 100.0% | 63.8% | 23.3% | 5.2% | 14.7% | 0.0% | 0.0% | 11.4% | 5.0% |
| 040131042162 | No | 100.0% | 88.4% | 8.6% | 6.3% | 0.0% | 3.2% | 0.0% | 0.4% | 1.7% |
| 040131042163 | No | 100.0% | 89.5% | 13.9% | 1.9% | 0.0% | 1.4% | 0.0% | 1.7% | 5.5% |
| 040131042171 | Yes | 100.0% | 63.8% | 45.9% | 0.0% | 0.0% | 3.8% | 0.0% | 0.5% | 31.9% |
| 040131042172 | No | 100.0% | 67.1% | 26.8% | 2.3% | 0.1% | 8.4% | 0.0% | 6.4% | 15.7% |
| 040131042173 | No | 100.0% | 91.3% | 14.4% | 0.9% | 3.5% | 1.1% | 0.0% | 1.0% | 2.2% |
| 040131042181 | No | 100.0% | 70.9% | 22.6% | 0.0% | 1.0% | 11.2% | 0.0% | 0.0% | 17.0% |
| 040131042182 | No | 100.0% | 84.2% | 24.6% | 0.1% | 0.2% | 0.0% | 0.0% | 7.7% | 7.7% |
| 040131042183 | Yes | 100.0% | 75.0% | 45.5% | 0.7% | 2.2% | 0.4% | 0.0% | 4.0% | 17.8% |
| 040131042191 | No | 100.0% | 81.4% | 16.6% | 7.2% | 1.6% | 1.3% | 0.4% | 4.2% | 3.9% |
| 040131042192 | No | 100.0% | 84.6% | 24.7% | 2.6% | 0.9% | 0.7% | 0.0% | 1.4% | 9.8% |
| 040131042211 | Yes | 100.0% | <mark>38.7%</mark> | 54.0% | 2.4% | 17.8% | 5.5% | 0.0% | 17.8% | 17.8% |
| 040131042212 | No | 100.0% | 77.6% | 19.4% | 1.0% | 1.4% | 5.0% | 0.0% | 9.4% | 5.6% |
| 040131042213 | No | 100.0% | 88.9% | 13.8% | 2.8% | 0.0% | 4.4% | 0.0% | 0.0% | 3.9% |
| 040131042214 | No | 100.0% | 91.8% | 16.8% | 2.2% | 0.5% | 3.5% | 0.0% | 0.1% | 2.0% |
| 040131042221 | No | 100.0% 100.0% | 67.9% 87.7% | 19.8% 26.1% | 0.0% | 0.0% | 4.8% 2.0% | 0.0% | 5.6% | 21.7% |
| 040131042222 040131042223 | No Yes | 100.0% 100.0% | 87.7% 52.9% | 26.1% 50.5% | 3.2% 0.3% | 0.0% | 2.0% 3.6% | 0.0% 0.0% | 4.1% 10.1% | 3.0% 33.2% |
| 040131042223 | Yes | 100.0% | 49.0% | 31.4% | 13.1% | 0.0% | 5.0% 6.2% | 0.0% | 10.1% | 33.2% |
| 040131042231 | No | 100.0% | 62.8% | 27.5% | 0.4% | 1.9% | 1.2% | 0.0% | 7.4% | 26.3% |
| 040131042231 | No | 100.0% | 70.4% | 19.1% | 0.4% | 0.0% | 1.2% | 0.0% | 16.6% | 11.2% |
| 040131042241 | No | 100.0% | 60.8% | 11.4% | 32.9% | 1.5% | 4.8% | 0.0% | 0.0% | 0.0% |
| 040131042242 | No | 100.0% | 80.7% | 27.8% | 0.0% | 0.1% | 3.6% | 0.0% | 7.7% | 8.0% |
| 040131042243 | Yes | 100.0% | 57.4% | 33.8% | 8.4% | 1.8% | 2.6% | 0.0% | 17.7% | 12.1% |
| 040131042244 | No | 100.0% | 88.3% | 23.6% | 0.0% | 0.0% | 0.2% | 0.0% | 0.0% | 11.5% |
| 040131042251 | No | 100.0% | 82.5% | 20.1% | 1.3% | 0.6% | 0.0% | 0.0% | 0.0% | 15.7% |
| 040131042252 | No | 100.0% | 85.1% | 20.3% | 0.0% | 0.0% | 2.8% | 0.0% | 5.3% | 6.8% |
| 040131042253 | No | 100.0% | 90.1% | 1.6% | 0.0% | 0.0% | 8.3% | 0.0% | 1.6% | 0.0% |
| 040131042261 | No | 100.0% | 76.4% | 17.6% | 14.3% | 0.0% | 0.0% | 0.0% | 1.1% | 8.2% |
| 040131042262 | No | 100.0% | 86.9% | 18.5% | 0.0% | 0.6% | 0.0% | 0.0% | 10.8% | 1.8% |
| 040131042263 | No | 100.0% | 83.0% | 7.2% | 0.0% | 10.0% | 0.0% | 0.0% | 1.9% | 5.1% |
| 040131042264 | No | 100.0% | 87.9% | 30.9% | 0.0% | 0.0% | 0.9% | 0.0% | 0.0% | 11.2% |
| 040131042271 | No | 100.0% | 83.3% | 10.8% | 1.8% | 0.0% | 2.1% | 0.0% | 9.7% | 3.1% |
| 040131042272 | Yes | 100.0% | 53.5% | 48.6% | 3.4% | 0.0% | 1.0% | 1.3% | 7.8% | 33.1% |
| 040131043011 | Yes | 100.0% | 75.4% | 57.7% | 1.6% | 0.0% | 1.2% | 0.5% | 6.9% | 14.3% |
| 040131043012 | No | 100.0% | 85.8% | 23.6% | 0.5% | 1.3% | 1.5% | 0.0% | 1.1% | 9.9% |
| 040131043021 | No | 100.0% | 78.2% | 27.7% | 6.4% | 0.0% | 2.3% | 0.0% | 8.2% | 4.8% |
| 040131043022 040131044011 | Yes | 100.0% 100.0% | 44.7% | 25.6% 63.8% | 17.8% | 13.1% | 1.2% 0.0% | 1.1% 0.0% | 6.6% 2.8% | 15.6% 28.3% |
| 040131044011 | Yes Yes | 100.0% | 51.7% 55.1% | 41.0% | 0.0% 1.4% | 17.1% 9.5% | 0.0% | 0.0% | 2.8% | |
| 040131044012 | No | 100.0% | 85.1% | 8.2% | 14.2% | 0.7% | 0.0% | 0.0% | 0.0% | 0.0% |
| 040131044021 | No | 100.0% | 88.5% | 13.4% | 0.0% | 7.3% | 2.0% | 0.0% | 0.0% | |
| 040131044021 | Yes | 100.0% | 9.9% | 20.2% | 45.0% | 0.0% | 2:0% | 1.4% | 7.0% | |
| 040131045011 | Yes | 100.0% | 60.6% | 56.7% | 5.9% | 6.0% | 0.0% | 0.0% | 15.8% | |
| 040131045012 | Yes | 100.0% | 39.2% | 52.5% | 14.5% | 3.6% | 0.0% | 0.6% | 17.8% | 24.4% |
| 040131045013 | Yes | 100.0% | 45.1% | 48.4% | 6.8% | 2.4% | 3.2% | 0.0% | 3.8% | |
| 040131045021 | Yes | 100.0% | 63.5% | 48.6% | 4.8% | 2.1% | 0.0% | 0.0% | 11.9% | 17.6% |
| 040131045022 | Yes | 100.0% | 48.8% | 51.2% | 6.7% | 10.0% | 0.0% | 0.0% | 17.5% | 17.0% |
| 040131045023 | Yes | 100.0% | 33.1% | 52.0% | 24.6% | 2.6% | 0.9% | 0.0% | 24.7% | 14.0% |
| 040131046001 | No | 100.0% | 62.8% | 11.4% | 15.0% | 10.1% | 2.0% | 0.0% | 0.8% | 9.3% |
| 040131046002 | Yes | 100.0% | 49.7% | 52.2% | 5.2% | 1.6% | 0.7% | 0.0% | 23.9% | 19.0% |
| 040131046003 | Yes | 100.0% | 44.9% | 56.2% | 0.0% | 2.1% | 0.7% | 0.0% | 4.7% | 47.6% |
| 040131047011 | Yes | 100.0% | 63.8% | 64.6% | 6.5% | 3.5% | 0.0% | 0.0% | 22.9% | 3.3% |
| 040131047012 | No | 100.0% | 91.6% | 5.6% | 1.2% | 0.0% | 2.9% | 0.0% | 0.0% | 4.3% |
| 040131047013 | No | 100.0% | 88.4% | 7.8% | 4.0% | 2.6% | 0.0% | 1.2% | 1.9% | 1.9% |
| 040131047021 | Yes | 100.0% | 65.4% | 53.3% | 2.3% | 14.2% | 0.0% | 4.4% | 12.4% | 1.3% |
| 040131047022 | Yes | 100.0% | 45.9% | 52.7% | 0.0% | 1.2% | 0.0% | 3.0% | 14.3% | 35.6% |
| 040131047023 | Yes | 100.0% | <mark>52.8%</mark> | 45.1% | <mark>6.5%</mark> | 8.2% | 0.0% | 0.0% | 14.6% | |
| 040131047024 | No | 100.0% | 81.0% | 6.8% | 6.3% | 0.0% | 0.0% | 0.0% | 0.0% | 12.7% |
| 040131048011 | No | 100.0% | 83.6% | 8.2% | 7.8% | 1.1% | 1.0% | 0.2% | 1.5% | 4.8% |

| | Minority Above Average | Total | | Hispanic or | | American | | Native | | |
|------------------------------|---------------------------|------------|----------------|--------------|-------------|----------|-------|----------|-------|-------------|
| GEO ID | %? | Population | White | Latino | Black | Indian | Asian | Hawaiian | Other | TwoRaces |
| 040131048012 | No | 100.0% | 77.4% | 27.8% | 1.0% | 1.3% | 0.8% | 0.0% | 1.7% | 17.9% |
| 040131048021 | No | 100.0% | 93.2% | 15.6% | 1.4% | 0.0% | 0.1% | 0.0% | 0.0% | 5.3% |
| 040131048022 | No | 100.0% | 71.1% | 12.2% | 5.6% | 1.7% | 1.0% | 0.7% | 15.5% | 4.3% |
| 040131048023 | No | 100.0% | 89.0% | 3.3% | 0.0% | 0.0% | 1.6% | 1.9% | 0.0% | 7.5% |
| 040131048024 | No | 100.0% | 75.2% | 2.3% | 19.7% | 0.0% | 0.0% | 0.0% | 2.3% | 2.9% |
| 040131048025 | No | 100.0% | 62.2% | 14.6% | 0.0% | 10.8% | 3.4% | 0.0% | 5.9% | 17.6% |
| 040131049001 | No | 100.0% | 88.5% | 28.5% | 0.0% | 0.0% | 0.5% | 0.0% | 0.0% | 11.0% |
| 040131049002 | No | 100.0% | 86.9% | 9.7% | 2.5% | 0.0% | 7.3% | 0.0% | 0.0% | 3.2% |
| 040131049003 | No | 100.0% | 96.3% | 3.5% | 1.5% | 0.0% | 0.6% | 0.0% | 0.0% | 1.7% |
| 040131049004 | No | 100.0% | 92.7% | 12.6% | 0.0% | 0.0% | 2.4% | 0.0% | 0.0% | 4.9% |
| 040131050021 | No | 100.0% | 95.9% | 18.3% | 1.2% | 0.0% | 0.0% | 0.0% | 0.0% | 2.9% |
| 040131050022 | No | 100.0% | 92.3% | 9.5% | 0.0% | 0.0% | 0.0% | 0.0% | 1.1% | 6.7% |
| 040131050031 | No | 100.0% | 90.0% | 8.5% | 0.3% | 0.0% | 2.3% | 0.0% | 4.2% | 3.0% |
| 040131050032 | No | 100.0% | 81.4% | 2.0% | 0.0% | 0.4% | 7.1% | 1.7% | 0.0% | 9.2% |
| 040131050041 | No | 100.0% | 80.3% | 7.8% | 0.0% | 0.0% | 9.8% | 0.0% | 3.8% | 6.1% |
| 040131050042 | No | 100.0% | 89.8% | 6.8% | 0.0% | 0.0% | 1.4% | 0.0% | 0.0% | 8.8% |
| 040131050043 | Yes | 100.0% | 60.3% | 35.8% | 0.0% | 0.0% | 3.4% | 0.0% | 0.0% | 36.3% |
| 040131051011 | No | 100.0% | 86.4% | 0.0% | 4.5% | 0.8% | 1.4% | 0.0% | 0.0% | 6.9% |
| 040131051012 | No | 100.0% | 78.7% | 8.1% | 1.4% | 0.0% | 1.4% | 0.0% | 3.5% | 15.1% |
| 040131051013 | No | 100.0% | 92.5% | 4.7% | 0.4% | 1.3% | 0.0% | 0.0% | 1.3% | 4.5% |
| 040131051021 | No | 100.0% | 89.9% | 10.1% | 0.0% | 0.0% | 0.0% | 0.0% | 0.0% | 10.1% |
| 040131051022 | No | 100.0% | 83.8% | 4.2% | 2.3% | 0.0% | 0.3% | 0.0% | 0.0% | 13.6% |
| 040131051023 | No | 100.0% | 73.2% | 4.6% | 0.0% | 1.0% | 12.2% | 2.1% | 3.2% | 8.2% |
| 040131051024 | No | 100.0% | 85.6% | 18.7% | 0.0% | 0.3% | 1.1% | 0.0% | 8.3% | 4.7% |
| 040131051031 | No | 100.0% | 100.0% | 2.8% | 0.0% | 0.0% | 0.0% | 0.0% | 0.0% | 0.0% |
| 040131051032 | No | 100.0% | 97.1% | 5.5% | 0.0% | 0.0% | 2.9% | 0.0% | 0.0% | 0.0% |
| 040131051033 | No | 100.0% | 67.1% | 14.8% | 0.2% | 2.7% | 2.5% | 21.5% | 4.8% | 1.3% |
| 040131052001 | No | 100.0% | 74.9% | 16.2% | 0.0% | 0.0% | 6.8% | 0.0% | 8.7% | 9.6% |
| 040131052002 | No | 100.0% | 92.7% | 16.6% | 2.3% | 0.9% | 0.8% | 0.0% | 3.3% | 0.0% |
| 040131052003 | No | 100.0% | 64.2% | 20.3% | 13.2% | 0.0% | 0.0% | 0.0% | 11.2% | 11.4% |
| 040131052004 | Yes | 100.0% | 43.4% | 46.4% | 16.9% | 18.4% | 0.0% | 1.8% | 8.0% | 11.4% |
| 040131053001 | No | 100.0% | 90.2% | 22.5% | 0.2% | 0.0% | 4.4% | 0.0% | 0.0% | 5.1% |
| 040131053001 | Yes | 100.0% | 50.2% | 62.1% | 0.2% | 0.0% | 4.4% | 0.0% | 12.7% | 33.5% |
| 040131053003 | No | 100.0% | 92.9% | 14.9% | 0.0% | 1.2% | 0.8% | 0.0% | 0.4% | 4.7% |
| 040131054001 | No | 100.0% | 80.8% | 14.2% | 10.3% | 0.0% | 0.0% | 0.0% | 1.0% | 7.9% |
| 040131054002 | No | 100.0% | 66.4% | 27.5% | 5.0% | 0.0% | 0.0% | 0.0% | 12.2% | 16.4% |
| 040131054003 | Yes | 100.0% | 63.5% | 32.1% | 5.8% | 6.3% | 1.5% | 0.0% | 6.1% | 10.4% |
| 040131055011 | Yes | 100.0% | 47.6% | 43.2% | 14.8% | 2.5% | 5.8% | 0.0% | 10.4% | 18.8% |
| 040131055012 | Yes | 100.0% | 54.4% | 36.3% | 8.9% | 2.5% | 3.3% | 0.0% | 12.9% | 18.0% |
| 040131055021 | Yes | 100.0% | 44.8% | 25.5% | 29.4% | 3.0% | 2.4% | 2.8% | 5.9% | 11.7% |
| 040131055022 | Yes | 100.0% | 44.8% 31.4% | 9.8% | 37.1% | 9.8% | 8.0% | 0.0% | 2.1% | 11.6% |
| 040131055031 | Yes | 100.0% | 40.8% | 23.0% | 28.1% | 14.0% | 0.0% | 0.0% | 15.9% | 1.1% |
| 040131055032 | Yes | 100.0% | 46.1% | 35.2% | 17.5% | 4.4% | 0.3% | 0.0% | 7.2% | 24.4% |
| 040131056011 | Yes | 100.0% | 35.6% | 74.5% | 3.0% | 2.9% | 0.0% | 0.0% | 13.6% | 44.9% |
| 040131056012 | No | 100.0% | 72.1% | 32.2% | 0.0% | 0.0% | 8.9% | 0.0% | 4.3% | 14.7% |
| 040131056012 040131056021 | | 100.0% | 62.6% | 32.2% | 2.9% | 0.0% | 0.0% | 0.0% | 4.3% | 7.2% |
| 040131056022 | Yes | | | | | | | | | |
| | Yes | 100.0% | 46.6% | 45.2% | 26.4% | 2.2% | 6.5% | 0.0% | 6.4% | 12.0% |
| 040131056023 | Yes | 100.0% | 41.5% | 27.4% | 30.6% | 0.6% | 0.8% | 0.0% | 15.1% | 11.3% |
| 040131057011 | Yes | 100.0% | 59.3% | 40.5% | 1.5% | 5.8% | 5.6% | 0.0% | 8.7% | 19.1% |
| 040131057012 | Yes | 100.0% | 56.0% | 55.4% | 1.0% | 19.8% | 5.4% | 0.0% | 4.6% | 13.2% |
| 040131057021 | Yes | 100.0% | 62.9% | 47.7% | 2.2% | 3.9% | 3.5% | 0.0% | 9.0% | 18.5% |
| 040131057022 | Yes | 100.0% | 51.6% | 52.6% | 5.1% | 1.6% | 0.0% | 0.0% | 5.0% | 36.6% |
| 040131058001 | Yes | 100.0% | 51.3% | 48.7% | 0.0% | 0.2% | 0.0% | 0.0% | 9.2% | 39.2% |
| 040131058002 | Yes | 100.0% | 28.8% | 59.6% | 0.0% | 0.0% | 14.8% | 0.0% | 27.9% | 28.4% |
| 040131058003 | Yes | 100.0% | 46.1% | 67.5% | 0.0% | 0.0% | 9.6% | 0.9% | 13.5% | 29.9% |
| 040131058004 | Yes | 100.0% | 48.8% | 50.2% | 0.0% | 2.5% | 5.8% | 0.0% | 20.0% | 22.9% |
| 040131059001 | Yes | 100.0% | 61.4% | 54.8% | 7.6% | 0.9% | 0.8% | 0.0% | 11.3% | 18.0% |
| 040131059002 | Yes | 100.0% | 53.6% | 41.0% | 22.0% | 0.0% | 1.3% | 1.1% | 6.8% | 15.2% |
| 040131059003 | Yes | 100.0% | 55.2% | 27.6% | 10.8% | 0.0% | 9.9% | 1.3% | 5.0% | 17.9% |
| 040131060011 | Yes | 100.0% | 42.3% | 55.9% | 9.2% | 8.7% | 0.0% | 0.1% | 15.8% | 23.9% |
| 040131060021 | Yes | 100.0% | 42.7% | 33.6% | 10.3% | 0.7% | 2.8% | 0.0% | 15.1% | 28.4% |
| | | | | | 3.0% | 2.5% | 0.0% | 0.0% | 2.6% | 29.6% |

| | Above Average | Total | | Hispanic or | | American | | Native | | |
|------------------------------|---------------|------------------|--------------------|----------------|--------------|----------|--------------|----------|--------------|--------------------|
| GEO ID | %? | Population | White | Latino | Black | Indian | Asian | Hawaiian | Other | TwoRaces |
| 040131060031 | Yes | 100.0% | 50.8% | 48.5% | 19.2% | 4.3% | 0.0% | 0.0% | 10.5% | 15.3% |
| 040131060032 | Yes | 100.0% | <mark>38.9%</mark> | 46.1% | 4.7% | 15.7% | 0.0% | 0.0% | 5.5% | 35.3% |
| 040131061001 | No | 100.0% | 91.7% | 6.7% | 0.0% | 0.0% | 0.0% | 0.0% | 0.0% | 8.3% |
| 040131061002 | Yes | 100.0% | 50.1% | 31.2% | 0.0% | 0.0% | 11.0% | 1.0% | 1.7% | <mark>36.3%</mark> |
| 040131061003 | No | 100.0% | 67.1% | 26.3% | 6.5% | 0.0% | 5.3% | 0.0% | 0.0% | 21.1% |
| 040131061004 | No | 100.0% | 84.5% | 17.9% | 0.2% | 0.2% | 0.2% | 0.0% | 0.0% | 15.0% |
| 040131061005 | No | 100.0% | 86.4% | 10.3% | 3.0% | 5.3% | 5.3% | 0.0% | 0.0% | 0.0% |
| 040131062001 | No | 100.0% | 90.6% | 10.5% | 1.3% | 0.2% | 1.2% | 0.5% | 0.9% | 5.4% |
| 040131062002 | No | 100.0% | 78.3% | 13.8% | 0.8% | 0.0% | 1.9% | 0.0% | 0.0% | 19.0% |
| 040131063001 | No | 100.0% | 74.3% | 20.7% | 0.8% | 1.8% | 0.0% | 0.0% | 12.2% | 10.9% |
| 040131063002 | No | 100.0% | 94.2% | 2.1% | 0.4% | 0.0% | 3.3% | 0.0% | 1.9% | 0.2% |
| 040131063003 | No | 100.0% | 75.0% | 0.0% | 20.7% | 0.5% | 3.9% | 0.0% | 0.0% | 0.0% |
| 040131063004 | No | 100.0% | 73.0% | 29.5% | 11.8% | 0.0% | 1.4% | 0.0% | 9.2% | 4.5% |
| 040131064001 | No | 100.0% | 92.7% | 6.4% | 1.2% | 1.0% | 1.0% 2.8% | 0.0% | 3.3% 5.7% | 0.8% |
| 040131064002 040131065011 | No No | 100.0% 100.0% | 84.3% 83.1% | 19.4% 19.8% | 1.7% 2.2% | 0.0% | 2.8% 5.6% | 0.0% | 3.1% | 5.6% |
| 040131065011 | No | 100.0% | 73.8% | 19.8% | 6.5% | 0.7% | 5.9% | 0.0% | 7.3% | 5.2% |
| | No | 100.0% | 69.1% | 26.0% | 6.8% | 0.7% | 5.4% | 0.0% | 3.5% | 14.5% |
| 040131065021 040131065022 | No | 100.0% | 81.0% | 15.7% | 0.7% | 0.5% | 12.6% | 0.0% | 0.4% | 5.4% |
| 040131065022 | No | 100.0% | 78.9% | 22.5% | 3.1% | 1.3% | 2.4% | 0.0% | 4.2% | 5.4% 10.1% |
| 040131065023 | No | 100.0% | 87.7% | 22.5% | 2.0% | 0.8% | 0.8% | 0.0% | 4.2% | 3.2% |
| 040131066002 | No | 100.0% | 88.2% | 17.9% | 0.9% | 3.1% | 1.3% | 0.0% | 0.2% | 6.3% |
| 040131060002 040131067011 | Yes | 100.0% | 52.3% | 31.4% | 19.3% | 6.3% | 2.0% | 0.0% | 0.2% | 17.2% |
| 040131067012 | Yes | 100.0% | 38.4% | 38.0% | 27.3% | 4.6% | 0.0% | 0.0% | 5.9% | 23.8% |
| 040131067012 | Yes | 100.0% | 61.1% | 41.5% | 17.8% | 0.0% | 6.9% | 0.0% | 3.6% | 10.6% |
| 040131067021 | No | 100.0% | 73.0% | 20.8% | 9.5% | 3.2% | 0.8% | 0.0% | 4.3% | 9.1% |
| 040131067021 | Yes | 100.0% | 67.9% | 39.0% | 0.0% | 3.5% | 3.4% | 0.0% | 4.3% | 23.0% |
| 040131067032 | No | 100.0% | 86.1% | 9.3% | 4.2% | 2.4% | 1.6% | 0.0% | 0.3% | 5.4% |
| 040131068011 | Yes | 100.0% | 55.5% | 68.1% | 4.6% | 7.0% | 4.5% | 0.0% | 8.9% | 19.4% |
| 040131068012 | Yes | 100.0% | 19.9% | 47.5% | 17.4% | 2.7% | 11.4% | 0.0% | 7.8% | 40.9% |
| 040131068013 | No | 100.0% | 67.7% | 29.2% | 6.5% | 4.8% | 3.1% | 0.0% | 3.8% | 14.1% |
| 040131068021 | Yes | 100.0% | 50.0% | 54.5% | 11.5% | 0.9% | 3.0% | 0.0% | 2.3% | 32.4% |
| 040131068022 | Yes | 100.0% | 50.8% | 53.4% | 9.7% | 0.6% | 4.0% | 0.0% | 6.3% | 28.6% |
| 040131068023 | No | 100.0% | 68.3% | 14.4% | 28.6% | 1.0% | 0.0% | 0.4% | 0.0% | 1.7% |
| 040131069001 | Yes | 100.0% | 59.0% | 62.8% | 0.0% | 0.0% | 5.3% | 0.0% | 29.7% | 6.0% |
| 040131069002 | Yes | 100.0% | 45.9% | 64.8% | 0.0% | 2.6% | 0.0% | 0.0% | 11.4% | 40.1% |
| 040131069003 | Yes | 100.0% | 45.7% | 55.4% | 0.0% | 1.9% | 29.3% | 0.0% | 14.2% | 8.8% |
| 040131069004 | Yes | 100.0% | 70.2% | 56.6% | 0.0% | 2.3% | 8.6% | 0.0% | 0.9% | 18.0% |
| 040131070011 | No | 100.0% | 77.2% | 32.7% | 0.0% | 0.0% | 1.5% | 0.0% | 8.0% | 13.3% |
| 040131070012 | Yes | 100.0% | 38.0% | 74.2% | 6.3% | 12.3% | 0.5% | 0.0% | 16.4% | 26.6% |
| 040131070021 | Yes | 100.0% | 59.7% | 63.2% | 2.9% | 0.0% | 0.0% | 0.0% | 15.0% | 22.4% |
| 040131070022 | Yes | 100.0% | 54.0% | 49.8% | 0.9% | 9.5% | 5.5% | 0.0% | 12.7% | 17.3% |
| 040131071011 | Yes | 100.0% | 51.0% | 84.8% | 2.3% | 0.0% | 0.0% | 0.0% | 13.1% | 33.6% |
| 040131071012 | Yes | 100.0% | 65.6% | 85.6% | 0.0% | 0.2% | 3.9% | 0.0% | 15.8% | 14.5% |
| 040131071021 | Yes | 100.0% | 65.5% | 78.6% | 1.4% | 0.0% | 0.0% | 0.0% | 27.2% | 5.9% |
| 040131071022 | Yes | 100.0% | 25.5% | 62.3% | 3.0% | 7.2% | 19.6% | 0.0% | 23.1% | 21.6% |
| 040131071023 | Yes | 100.0% | <mark>28.1%</mark> | 74.9% | 5.7% | 0.5% | 6.8% | 0.0% | 49.1% | 9.8% |
| 040131072011 | No | 100.0% | 74.3% | 24.9% | 4.2% | 0.6% | 5.0% | 0.6% | 11.6% | 3.8% |
| 040131072012 | Yes | 100.0% | 17.2% | 89.0% | 1.9% | 0.0% | 4.5% | 0.0% | 27.2% | 49.2% |
| 040131072021 | Yes | 100.0% | 27.6% | 70.6% | 8.9% | 1.6% | 2.4% | 0.0% | 30.5% | 29.1% |
| 040131072022 | Yes | 100.0% | 68.2% | 53.6% | 0.0% | 0.0% | 7.7% | 0.0% | 13.5% | 10.5% |
| 040131073001 | Yes | 100.0% | 45.2% | 52.9% | 10.7% | 3.5% | 10.0% | 0.0% | 0.1% | 30.5% |
| 040131073002 | Yes | 100.0% | 42.9% | 78.5% | 5.1% | 3.4% | 0.4% | 0.0% | 23.5% | 24.8% |
| 040131073003 | Yes | 100.0% | 16.8% | 83.7% | 10.6% | 0.0% | 0.0% | 0.0% | 38.6% | 34.1% |
| 040131073004 | Yes | 100.0% | 63.1% | 67.2% | 14.3% | 0.0% | 0.0% | 0.0% | 4.0% | 18.6% |
| 040131074011 | No | 100.0% | 77.9% | 25.0% | 0.0% | 4.4% | 0.0% | 0.0% | 4.1% | 13.7% |
| 040131074012 | No | 100.0% | 71.9% | 29.9% | 1.7% | 0.0% | 0.0% | 1.9% | 3.1% | 21.3% |
| 040131074013 | Yes | 100.0% | 66.5% | 42.4% | 4.7% | 0.0% | 0.0% | 0.0% | 0.0% | 28.9% |
| 040131074021 | Yes | 100.0% | 56.8% | 57.3% | 5.3% | 11.0% | 0.0% | 0.0% | 3.2% | 23.7% |
| 040131074031 | Yes | 100.0% | 58.7% | 62.3% | 27.8% | 0.0% | 4.0% | 0.0% | 0.0% | 9.4% |
| 040131074032 | Yes | 100.0% | 55.9% | 42.8% | 11.8% | 1.3% | 0.7% | 0.0% | 2.2% | 28.0% |

| | Minority Above Average | Total | | Hispanic or | | American | | Native | | |
|------------------------------|---------------------------|-------------------------|-----------------------|-----------------------|---------------------|---------------------------|----------------------|---------------------|---------------------|----------------------|
| GEO ID | %? | Population | White | Latino | Black | Indian | Asian | Hawaiian | Other | TwoRaces |
| 040131075001 | No | 100.0% | 95.3% | 8.5% | 0.0% | 0.0% | 0.0% | 0.0% | 0.0% | 4.7% |
| 040131075002 | No | 100.0% | 87.8% | 9.0% | 2.1% | 1.4% | 4.4% | 0.0% | 0.9% | 3.4% |
| 040131075003 | No | 100.0% | 81.9% | 14.3% | 2.6% | 0.3% | 2.6% | 0.0% | 2.1% | 10.4% |
| 040131076011 | No | 100.0% | 85.2% | 30.5% | 3.9% | 0.0% | 5.9% | 0.0% | 4.9% | 0.0% |
| 040131076012 | No | 100.0% | 85.8% | 24.0% | 2.0% | 2.6% | 1.9% | 0.0% | 4.0% | 3.7% |
| 040131076013 040131076021 | No No | 100.0% 100.0% | 74.4% 87.0% | 15.9% 16.3% | 5.8% 1.5% | 1.4% 0.7% | 4.4% 2.3% | 0.0% | 8.8% 0.0% | 5.3% |
| 040131076021 | No | 100.0% | 72.2% | 31.7% | 2.0% | 2.9% | 0.0% | 0.0% | 9.3% | 13.6% |
| 040131070022 | No | 100.0% | 62.9% | 15.5% | 0.0% | 0.0% | 21.6% | 0.0% | 0.0% | 15.5% |
| 040131077002 | No | 100.0% | 81.5% | 20.5% | 0.0% | 0.0% | 9.7% | 0.0% | 5.0% | 3.8% |
| 040131077003 | No | 100.0% | 72.2% | 12.9% | 11.5% | 6.7% | 2.8% | 0.0% | 4.9% | 2.0% |
| 040131077004 | No | 100.0% | 70.8% | 15.0% | 12.7% | 0.0% | 2.5% | 0.0% | 6.6% | 7.4% |
| 040131077005 | No | 100.0% | 100.0% | 0.0% | 0.0% | 0.0% | 0.0% | 0.0% | 0.0% | 0.0% |
| 040131077006 | No | 100.0% | 100.0% | 12.2% | 0.0% | 0.0% | 0.0% | 0.0% | 0.0% | 0.0% |
| 040131078001 | No | 100.0% | 98.7% | 2.4% | 0.0% | 0.0% | 0.0% | 0.0% | 0.0% | 1.3% |
| 040131078002 | No | 100.0% | 82.2% | 13.5% | 4.5% | 1.5% | 3.3% | 0.0% | 1.3% | 7.2% |
| 040131079001 | No | 100.0% | 85.0% | 3.3% | 0.0% | 0.0% | 11.7% | 0.0% | 0.0% | 3.3% |
| 040131079002 | No | 100.0% | 94.5% | 5.1% | 0.0% | 0.0% | 0.0% | 0.0% | 0.7% | 4.8% |
| 040131079003 | No | 100.0% | 74.5% | 13.9% | 9.2% | 0.0% | 4.4% | 1.3% | 7.7% | 3.0% |
| 040131080001 | No | 100.0% | 92.6% | 5.7% | 0.0% | 0.0% | 1.2% | 0.0% | 0.0% | 6.1% |
| 040131080002 | No | 100.0% | 92.8% | 4.7% | 0.0% | 0.0% | 4.1% | 0.0% | 0.0% | 3.0% |
| 040131081001 | No | 100.0% | 87.6% | 12.3% | 0.0% | 0.0% | 1.3% | 0.0% | 0.4% | 10.7% |
| 040131082001 | No | 100.0% | 86.0% | 8.9% | 3.5% | 0.0% | 3.3% | 0.0% | 3.7% | 3.5% |
| 040131082002 | No | 100.0% | 76.7% | 7.0% | 0.0% | 0.0% | 18.5% | 0.0% | 0.7% | 4.1% |
| 040131082003 | No | 100.0% | 92.3% | 9.8% | 0.0% | 0.0% | 0.7% | 0.0% | 1.0% | 6.1% |
| 040131083011 | Yes | 100.0% | 67.5% | 37.2% | 0.0% | 0.0% | 0.0% | 0.0% | 10.3% | 22.2% |
| 040131083012 | No | 100.0% | 53.0% | 3.1% | 3.5% | 0.0% | 6.2% | 0.0% | 0.0% | 37.4% |
| 040131083013 | No | 100.0% | 66.8% | 19.3% | 8.2% | 0.0% | 12.7% | 0.0% | 3.6% | 8.8% |
| 040131083021 | No | 100.0% | 87.9% | 29.2% | 1.8% | 0.9% | 0.4% | 0.0% | 0.0% | 9.1% |
| 040131083022 | No | 100.0% | 76.1% | 21.3% | 1.6% | 7.7% | 0.6% | 0.0% | 4.4% | 9.5% |
| 040131084001 | No | 100.0% | 54.7% | 3.6% | 11.0% | 16.4% | 17.9% | 0.0% | 0.0% | 0.0% |
| 040131084002 | No | 100.0% | 81.4% | 14.5% | 0.0% | 0.0% | 5.8% | 0.0% | 11.8% | 1.0% |
| 040131084003 040131084004 | Yes No | 100.0% 100.0% | 58.8% 82.4% | 34.1% 12.9% | 0.0% 0.0% | <mark>0.9%</mark> 3.7% | 29.0% 2.1% | 0.0% 0.0% | 3.5% 0.0% | 7.8% 11.8% |
| 040131084004 | Yes | 100.0% | 52.4% | 20.4% | 5.4% | 0.0% | 2.1/8 2.5% | 18.5% | 15.3% | 5.7% |
| 040131085011 | No | 100.0% | 70.2% | 33.1% | 1.1% | 0.3% | 0.8% | 0.0% | 20.6% | 7.0% |
| 040131085012 | Yes | 100.0% | 57.8% | 48.5% | 0.3% | 0.0% | 2.3% | 0.0% | 6.6% | 33.1% |
| 040131085021 | No | 100.0% | 64.9% | 16.1% | 5.9% | 3.0% | 8.5% | 0.0% | 4.4% | 13.3% |
| 040131085022 | No | 100.0% | 69.4% | 20.7% | 0.0% | 0.0% | 15.7% | 0.0% | 3.7% | 11.2% |
| 040131085023 | No | 100.0% | 73.6% | 30.9% | 0.6% | 1.4% | 5.6% | 0.0% | 7.5% | 11.3% |
| 040131085024 | No | 100.0% | 97.4% | 32.1% | 1.3% | 0.0% | 1.3% | 0.0% | 0.0% | 0.0% |
| 040131086011 | Yes | 100.0% | 53.9% | 45.8% | 12.9% | 5.2% | 5.0% | 2.1% | 10.1% | 10.8% |
| 040131086012 | Yes | 100.0% | 64.2% | 37.1% | 13.9% | 6.7% | 1.9% | 0.0% | 3.1% | 10.2% |
| 040131086021 | Yes | 100.0% | 62.0% | 28.3% | 5.2% | 5.8% | 2.2% | 0.0% | 0.9% | 23.8% |
| 040131086022 | Yes | 100.0% | 54.1% | 26.6% | 4.6% | 15.9% | 9.3% | 0.0% | 0.0% | 16.1% |
| 040131086023 | Yes | 100.0% | 62.2% | 27.8% | 15.3% | 5.0% | 5.4% | 0.0% | 4.6% | 7.5% |
| 040131086024 | Yes | 100.0% | 50.6% | 45.3% | 0.0% | 0.0% | 0.9% | 0.0% | 12.4% | 36.1% |
| 040131088021 | Yes | 100.0% | 61.3% | 49.6% | 4.3% | 5.1% | 0.0% | 0.0% | 4.0% | 25.2% |
| 040131088022 | No | 100.0% | 70.0% | 28.8% | 0.6% | 15.6% | 2.0% | 0.0% | 1.4% | 10.4% |
| 040131088023 | No | 100.0% | 87.0% | 5.4% | 0.0% | 0.0% | 0.0% | 0.0% | 4.0% | 9.1% |
| 040131089011 | Yes | 100.0% | 64.9% | 32.4% | 0.0% | 0.0% | 9.2% | 1.3% | 6.9% | 17.6% |
| 040131089012 | No | 100.0% | 80.3% | 43.0% | 4.7% | 0.0% | 0.9% | 0.0% | 3.0% | 11.0% |
| 040131089013 | Yes | 100.0% | 49.5% | 16.3% | 13.9% | 1.7% | 8.9% | 0.0% | 2.6% | 23.3% |
| 040131089021 | Yes | 100.0% | 51.2% | 16.4% | 24.1% | 4.2% | 5.8% | 0.0% | 10.4% | 4.3% |
| 040131089022 | Yes | 100.0% | 57.6% | 40.3% | 2.9% | 2.0% | 10.0% | 1.7% | 7.5% | 18.3% |
| 040131089023 | Yes | 100.0% | 53.5% | 27.8% | 5.8% | 0.5% | 21.1% | 0.0% | 9.9% | 9.2% |
| 040131089024 | Yes | 100.0% | 72.4% | 41.8% | 11.7% | 2.3% | 0.0% | 0.0% | 7.9% | 5.6% |
| 040131090011 | Yes | 100.0% | 31.5% | 60.0% | 16.9% | 4.6% | 2.4% | 0.0% | 17.7% | 26.9% |
| 040131090012 | Yes | 100.0% | 26.8% | 64.9% | 21.8% | 1.5% | 0.4% | 0.0% | 11.8% | 37.6% |
| 040131090021 | Yes | 100.0% | 21.8% | 24.6% | 20.1% | 0.0% | 7.9% | 0.0% | 7.8% | 42.4% |
| 040131090022 040131090023 | Yes | 100.0% | 44.1% | 67.7% | 15.6% | 4.8% | 0.0% | 0.0% | 11.0% | 24.5% |
| | Yes | 100.0% | 34.9% | 21.2% | 14.6% | 0.0% | 13.9% | 0.0% | 9.7% | 26.8% |

| | Minority Above Average | Total | | Hispanic or | | American | | Native | | |
|--------------|---------------------------|------------|--------------|-------------|-------|-------------|-------------|----------|--------------|----------|
| GEO ID | %? | Population | White | Latino | Black | Indian | Asian | Hawaiian | Other | TwoRaces |
| 040131090031 | Yes | 100.0% | 40.5% | 63.3% | 15.3% | 2.1% | 0.0% | 1.2% | 11.9% | 29.0% |
| 040131090032 | Yes | 100.0% | 34.6% | 76.9% | 8.5% | 0.6% | 0.0% | 0.0% | 11.2% | 45.1% |
| 040131090033 | Yes | 100.0% | 53.6% | 88.6% | 3.8% | 2.1% | 0.0% | 0.0% | 19.4% | 21.1% |
| 040131090034 | Yes | 100.0% | 71.1% | 89.4% | 2.5% | 0.0% | 1.2% | 0.0% | 21.1% | 4.1% |
| 040131091011 | Yes | 100.0% | 65.0% | 70.3% | 2.7% | 1.0% | 0.9% | 0.0% | 14.6% | 15.8% |
| 040131091012 | Yes | 100.0% | 28.0% | 86.7% | 4.3% | 0.9% | 3.9% | 0.0% | 9.7% | 53.2% |
| 040131091021 | Yes | 100.0% | 35.0% | 50.3% | 38.2% | 0.0% | 0.0% | 0.0% | 13.0% | 13.8% |
| 040131091022 | Yes | 100.0% | 31.3% | 74.4% | 0.0% | 13.5% | 1.0% | 0.0% | 26.9% | 27.3% |
| 040131091023 | Yes | 100.0% | 39.3% | 77.2% | 6.9% | 1.9% | 2.9% | 0.0% | 27.1% | 21.9% |
| 040131092001 | No | 0.0% | 0.0% | 0.0% | 0.0% | 0.0% | 0.0% | 0.0% | 0.0% | 0.0% |
| 040131092002 | Yes | 100.0% | 28.5% | 53.5% | 6.7% | 10.7% | 0.9% | 0.0% | 27.8% | 25.4% |
| 040131092003 | Yes | 100.0% | 66.8% | 76.8% | 9.4% | 2.9% | 0.0% | 0.0% | 6.5% | 14.3% |
| 040131092004 | Yes | 100.0% | 35.1% | 53.3% | 10.6% | 11.5% | 0.0% | 0.0% | 27.2% | 15.7% |
| 040131093001 | Yes | 100.0% | 24.0% | 95.9% | 0.0% | 0.0% | 0.0% | 0.0% | 74.7% | 1.3% |
| 040131093002 | Yes | 100.0% | 56.1% | 86.7% | 0.0% | 0.0% | 0.0% | 0.0% | 17.8% | 26.0% |
| 040131093003 | Yes | 100.0% | 96.0% | 83.7% | 0.0% | 0.0% | 0.0% | 0.0% | 1.4% | 2.6% |
| 040131094011 | Yes | 100.0% | 31.6% | 86.4% | 6.0% | 0.0% | 0.0% | 0.0% | 48.3% | 14.1% |
| 040131094012 | Yes | 100.0% | 50.8% | 56.3% | 17.2% | 0.0% | 0.0% | 0.0% | 25.6% | 6.3% |
| 040131094013 | Yes | 100.0% | 78.1% | 86.1% | 0.0% | 0.0% | 0.0% | 0.0% | 14.2% | 7.8% |
| 040131094021 | Yes | 100.0% | 51.7% | 79.1% | 0.0% | 0.9% | 0.0% | 0.0% | 32.0% | 15.5% |
| 040131094022 | Yes | 100.0% | 33.2% | 77.1% | 0.0% | 4.1% | 0.2% | 0.0% | 38.6% | 23.9% |
| 040131094023 | Yes | 100.0% | 73.1% | 48.3% | 0.0% | 0.0% | 0.0% | 0.0% | 21.6% | 5.4% |
| 040131095001 | Yes | 100.0% | 39.3% | 69.2% | 4.2% | 6.7% | 0.0% | 0.0% | 16.6% | 33.2% |
| 040131095002 | Yes | 100.0% | 36.3% | 89.9% | 4.7% | 0.0% | 3.9% | 0.0% | 25.6% | 29.5% |
| 040131095003 | Yes | 100.0% | 46.0% | 91.3% | 4.1% | 0.1% | 0.5% | 0.0% | 24.1% | 25.3% |
| 040131096011 | Yes | 100.0% | 53.1% | 85.3% | 4.9% | 0.0% | 2.1% | 0.0% | 15.2% | 24.7% |
| 040131096012 | Yes | 100.0% | 61.6% | 60.9% | 7.6% | 5.4% | 0.0% | 0.0% | 15.8% | 9.7% |
| 040131096013 | Yes | 100.0% | 58.3% | 67.6% | 6.8% | 0.0% | 0.5% | 0.0% | 3.5% | 31.0% |
| 040131096021 | Yes | 100.0% | 50.5% | 88.5% | 2.2% | 0.0% | 0.0% | 0.0% | 24.8% | 22.4% |
| 040131096022 | Yes | 100.0% | 42.1% | 92.7% | 3.2% | 2.6% | 0.5% | 0.0% | 20.6% | 31.0% |
| 040131096023 | Yes | 100.0% | 66.4% | 92.1% | 0.0% | 0.0% | 0.6% | 0.0% | 22.2% | 10.8% |
| 040131096031 | Yes | 100.0% | 62.1% | 85.3% | 1.4% | 0.0% | 0.0% | 0.0% | 28.1% | 8.4% |
| 040131096032 | Yes | 100.0% | 35.1% | 61.6% | 9.8% | 0.0% | 7.7% | 0.0% | 20.1% | 27.2% |
| 040131096033 | Yes | 100.0% | 51.0% | 87.1% | 0.0% | 5.6% | 0.0% | 0.0% | 29.3% | 14.1% |
| 040131096034 | Yes | 100.0% | 66.2% | 76.3% | 13.7% | 0.0% | 0.0% | 0.0% | 19.5% | 0.6% |
| 040131096041 | Yes | 100.0% | 29.7% | 93.8% | 0.0% | 0.0% | 0.0% | 0.0% | 38.4% | 31.9% |
| 040131096042 | Yes | 100.0% | 52.3% | 83.7% | 5.7% | 0.6% | 0.7% | 0.0% | 21.1% | 19.6% |
| 040131097021 | Yes | 100.0% | 33.9% | 83.7% | 0.0% | 3.2% | 0.0% | 0.0% | 26.0% | 37.0% |
| 040131097022 | Yes | 100.0% | 49.1% | 65.6% | 0.5% | 3.0% | 0.0% | 0.0% | 31.6% | 15.8% |
| 040131097023 | Yes | 100.0% | 39.2% | 91.4% | 1.0% | 0.0% | 0.0% | 0.0% | 22.4% | 37.4% |
| 040131097031 | Yes | 100.0% | 45.2% | 89.6% | 5.1% | 2.9% | 0.0% | 0.0% | 21.2% | 25.7% |
| 040131097032 | Yes | 100.0% | 60.5% | 63.3% | 0.2% | 6.8% | 0.0% | 0.0% | 21.1% | 11.3% |
| 040131097041 | Yes | 100.0% | 40.8% | 94.6% | 0.0% | 0.0% | 0.0% | 0.0% | 10.0% | 49.3% |
| 040131097042 | Yes | 100.0% | 44.2% | 80.5% | 0.8% | 3.8% | 0.0% | 0.0% | 42.4% | 8.8% |
| 040131097051 | Yes | 100.0% | 38.2% | 71.9% | 3.7% | 0.0% | 0.0% | 0.0% | 33.6% | 24.5% |
| 040131097052 | Yes | 100.0% | 58.3% | 89.9% | 2.4% | 0.0% | 0.0% | 0.0% | 20.5% | 18.7% |
| 040131097061 | Yes | 100.0% | 24.6% | 94.5% | 0.8% | 0.0% | 0.0% | 0.0% | 53.0% | 21.6% |
| 040131097071 | Yes | 100.0% | 54.9% | 58.2% | 14.6% | 0.0% | 0.0% | 0.0% | 7.4% | 23.1% |
| 040131097072 | Yes | 100.0% | 37.7% | 74.3% | 9.9% | 0.0% | 0.0% | 0.0% | 13.9% | 38.4% |
| 040131097073 | Yes | 100.0% | 48.6% | 63.9% | 21.1% | 0.0% | 0.0% | 0.0% | 24.9% | 5.3% |
| 040131098011 | Yes | 100.0% | 33.5% | 86.2% | 7.2% | 3.1% | 0.0% | 0.0% | 30.6% | 25.6% |
| 040131098012 | Yes | 100.0% | 38.4% | 88.6% | 5.6% | 2.8% | 0.0% | 0.0% | 25.1% | 28.1% |
| 040131098021 | Yes | 100.0% | 46.5% | 75.2% | 0.0% | 1.9% | 8.7% | 0.0% | 35.4% | 7.5% |
| 040131098022 | Yes | 100.0% | 60.5% | 91.0% | 0.0% | 4.1% | 0.0% | 0.0% | 27.0% | 8.3% |
| 040131098023 | Yes | 100.0% | 48.2% | 86.4% | 5.6% | 0.0% | 0.0% | 0.0% | 32.9% | 13.4% |
| 040131099001 | Yes | 100.0% | 60.3% | 88.7% | 3.0% | 0.0% | 0.0% | 0.0% | 32.8% | 3.9% |
| 040131099002 | Yes | 100.0% | 58.6% | 69.5% | 8.0% | 0.0% | 0.0% | 0.0% | 31.7% | 1.6% |
| 040131099003 | Yes | 100.0% | 53.2% | 79.4% | 6.3% | 0.0% | 0.0% | 0.0% | 23.6% | 16.9% |
| 040131099004 | Yes | 100.0% | 73.4% | 97.1% | 0.0% | 0.1% | 0.0% | 0.0% | 4.4% | 22.1% |
| 040131100011 | Yes | 100.0% | 42.2% | 87.0% | 7.8% | 0.0% | 0.0% | 0.0% | 27.3% | 22.7% |
| 040131100012 | Yes | 100.0% | 51.8% | 91.0% | 0.6% | 0.7% | 1.6% | 0.0% | 30.9% | 14.3% |
| 040131100021 | Yes | 100.0% | 61.8% | 96.6% | 0.0% | 2.2% | 0.0% | 0.0% | 15.2% | 20.8% |

| | Minority Above Average | Total |)a/hite | Hispanic or | Black | American | Acien | Native | Other | TwoPerson |
|------------------------------|---------------------------|------------------|-----------------------|----------------------|---------------------|---------------------|----------------------|---------------------|---------------------|----------------------|
| GEO ID | %? | Population | White | Latino | Black | Indian | Asian | Hawaiian | Other | TwoRaces |
| 040131100022 | Yes | 100.0% | 62.1% | 82.3% | 1.9% | 1.2% 6.6% | 0.0% | 0.0% | 24.2% | 10.6% |
| 040131101001 040131101002 | Yes Yes | 100.0% 100.0% | 49.9% 63.6% | 88.3% 89.6% | 0.0% 0.0% | 4.7% | 3.0% 1.1% | 0.0% 0.0% | 24.7% 14.1% | 15.8% 16.4% |
| 040131101002 | Yes | 100.0% | 36.4% | 89.6% | 3.0% | 0.0% | 4.5% | 0.0% | 14.1% | 41.9% |
| 040131101003 | Yes | 100.0% | 59.7% | 90.1% | 2.3% | 2.9% | 4.5% 0.0% | 0.0% | 3.8% | 41.9% 31.3% |
| 040131104001 | Yes | 100.0% | 40.5% | 53.5% | 5.0% | 3.1% | 0.0% | 0.0% | 7.8% | 43.6% |
| 040131104002 | No | 100.0% | 51.1% | 7.4% | 14.9% | 6.8% | 9.1% | 0.0% | 0.0% | 18.0% |
| 040131104003 | Yes | 100.0% | 36.7% | 60.3% | 14.1% | 0.0% | 1.3% | 0.0% | 21.5% | 26.4% |
| 040131104004 | No | 100.0% | 67.3% | 27.7% | 8.6% | 6.3% | 8.1% | 0.0% | 4.5% | 5.1% |
| 040131105011 | No | 100.0% | 60.9% | 21.0% | 5.3% | 8.1% | 10.6% | 0.0% | 6.6% | 8.4% |
| 040131105012 | Yes | 100.0% | 63.8% | 39.5% | 12.3% | 0.4% | 5.9% | 0.0% | 2.1% | 15.5% |
| 040131105013 | No | 100.0% | 91.6% | 34.0% | 3.7% | 0.0% | 0.0% | 0.0% | 0.0% | 4.7% |
| 040131105021 | Yes | 100.0% | 61.3% | 28.2% | 3.5% | 12.7% | 9.8% | 0.0% | 5.9% | 6.9% |
| 040131105022 | Yes | 100.0% | 54.9% | 35.8% | 8.1% | 0.6% | 8.7% | 0.4% | 8.2% | 19.1% |
| 040131106001 | Yes | 100.0% | 64.4% | 58.4% | 0.0% | 0.0% | 6.6% | 0.0% | 16.0% | 13.0% |
| 040131106002 | Yes | 100.0% | 47.0% | 54.2% | 0.6% | 24.8% | 0.0% | 0.0% | 12.9% | 14.6% |
| 040131106003 | No | 100.0% | 93.9% | 2.5% | 1.4% | 0.0% | 4.7% | 0.0% | 0.0% | 0.0% |
| 040131106004 | No | 100.0% | 76.9% | 9.1% 45.6% | 4.3% | 7.2% | 2.7% 11.3% | 0.0% | 1.3% | 7.5% |
| 040131107011 040131107012 | Yes Yes | 100.0% 100.0% | 58.5% 66.9% | 45.6% 65.5% | 1.8% 1.9% | 1.6% 0.4% | 11.3% | 0.0% 0.0% | 8.6% 21.4% | 18.3% 8.3% |
| 040131107012 | Yes | 100.0% | 53.6% | 59.1% | 4.2% | 0.4% | 1.0% | 0.0% | 14.4% | 25.7% |
| 040131107022 | Yes | 100.0% | 64.9% | 59.7% | 0.0% | 0.2% | 0.8% | 0.0% | 13.1% | 21.0% |
| 040131108011 | Yes | 100.0% | 54.3% | 39.0% | 14.6% | 4.5% | 1.3% | 0.0% | 9.4% | 15.8% |
| 040131108012 | Yes | 100.0% | 64.8% | 36.6% | 14.1% | 3.1% | 0.0% | 0.0% | 5.5% | 12.5% |
| 040131108013 | Yes | 100.0% | 68.3% | 67.2% | 1.8% | 0.0% | 0.0% | 0.0% | 17.8% | 12.1% |
| 040131108021 | Yes | 100.0% | 72.9% | 40.5% | 1.4% | 1.8% | 0.0% | 0.0% | 10.0% | 14.0% |
| 040131108022 | No | 100.0% | 65.0% | 18.3% | 13.3% | 0.0% | 0.5% | 0.0% | 5.2% | 16.1% |
| 040131109011 | Yes | 100.0% | 66.9% | 40.0% | 0.0% | 0.0% | 0.0% | 0.0% | 0.0% | 33.1% |
| 040131109012 | Yes | 100.0% | 49.8% | 35.0% | 15.5% | 0.0% | 3.6% | 0.0% | 1.4% | 29.7% |
| 040131109021 | Yes | 100.0% | 59.3% | 53.9% | 6.0% | 1.7% | 0.4% | 1. 2 % | 5.8% | 25.5% |
| 040131109022 | No | 100.0% | 71.9% | 27.1% | 4.7% | 3.0% | 0.4% | 0.0% | 1.7% | 18.2% |
| 040131110001 | No | 100.0% | 80.3% | 26.4% | 10.3% | 0.0% | 0.0% | 0.0% | 5.2% | 4.2% |
| 040131110002 | No | 100.0% | 94.1% | 11.3% | 0.0% | 5.7% | 0.0% | 0.0% | 0.1% | 0.0% |
| 040131110003 | No | 100.0% | 86.4% | 4.4% | 0.0% | 0.0% | 0.0% | 0.0% | 5.0% | 8.6% |
| 040131110004 | No | 100.0% | 90.4% | 10.6% | 0.0% | 0.0% | 1.5% | 0.0% | 2.1% | 6.1% |
| 040131110005 | No | 100.0% | 73.2% | 24.9% | 1.9% | 0.0% | 0.0% | 0.0% | 10.3% | 14.6% |
| 040131111001 | No | 100.0% 100.0% | 94.0% | 3.8% 38.4% | 6.0% | 0.0% | 0.0% | 0.0% | 0.0% | 0.0% |
| 040131111002 040131111003 | Yes No | 100.0% | 60.8% 87.8% | 5.4% | 7.1% 0.4% | 0.7% 0.0% | 3.8% 6.3% | 0.0% 0.0% | 4.0% 0.9% | 23.6% 4.6% |
| 040131111003 | No | 100.0% | 73.6% | 8.2% | 2.4% | 0.0% | 0.3% | 0.0% | 0.9% | 24.0% |
| 040131112012 | No | 100.0% | 52.2% | 10.7% | 24.4% | 8.6% | 1.3% | 0.0% | 9.3% | 4.2% |
| 040131112012 | Yes | 100.0% | 51.0% | 53.8% | 8.6% | 2.7% | 0.0% | 1.0% | 4.1% | 32.5% |
| 040131112014 | No | 100.0% | 84.3% | 28.2% | 0.0% | 4.4% | 0.0% | 0.0% | 3.5% | 7.9% |
| 040131112021 | Yes | 100.0% | 48.9% | 48.2% | 15.3% | 4.4% | 1.2% | 0.0% | 3.0% | 27.1% |
| 040131112031 | Yes | 100.0% | 32.5% | 24.6% | 34.3% | 3.6% | 0.7% | 0.0% | 8.7% | 20.2% |
| 040131112041 | Yes | 100.0% | 43.0% | 35.6% | 18.5% | 0.9% | 1.6% | 0.0% | 4.7% | 31.2% |
| 040131113001 | Yes | 100.0% | 48.7% | 67.3% | 0.0% | 0.0% | 0.0% | 0.0% | 0.0% | 51.3% |
| 040131113002 | Yes | 100.0% | 58.7% | 33.5% | 3.7% | 0.0% | 3.7% | 0.0% | 0.0% | 33.9% |
| 040131113003 | Yes | 100.0% | 45.9% | 59.9% | 9.4% | 1.2% | 1.2% | 0.0% | 12.2% | 30.1% |
| 040131113004 | No | 100.0% | 65.9% | 29.7% | 3.6% | 0.1% | 1.9% | 0.0% | 1.1% | 27.4% |
| 040131113005 | Yes | 100.0% | 65.0% | 44.4% | 11.9% | 5.9% | 0.0% | 0.0% | 8.1% | 9.0% |
| 040131114011 | Yes | 100.0% | 50.0% | 63.8% | 0.0% | 3.0% | 5.9% | 0.0% | 6.0% | 35.1% |
| 040131114012 | Yes | 100.0% | 41.0% | 79.4% | 0.9% | 1.6% | 0.6% | 0.0% | 10.8% | 45.0% |
| 040131114021 | Yes | 100.0% | 60.8% | 52.0% | 8.0% | 2.1% | 0.6% | 0.6% | 5.3% | 22.7% |
| 040131114022 | Yes | 100.0% | 62.9% | 35.8% | 9.6% | 2.4% | 3.1% | 3.0% | 9.3% | 9.6% |
| 040131115011 | Yes | 100.0% | 64.2% | 70.8% | 1.6% | 0.0% | 0.0% | 0.0% | 12.4% | 21.8% |
| 040131115021 | Yes | 100.0% | 48.1% | 63.8% | 10.9% | 2.1% | 7.9% | 0.0% | 15.6% | 15.3% |
| 040131115022 | Yes | 100.0% | 72.3% | 68.1% | 0.0% | 2.8% | 0.8% | 0.0% | 6.4% | 17.7% |
| 040131115023 | Yes | 100.0% | 64.3% | 80.6% | 9.9% | 0.8% | 0.0% | 0.0% | 0.9% | 24.1% |
| 040131115024 | Yes | 100.0% | 49.5% | 79.3% | 0.9% | 2.1% | 0.6% | 0.0% | 30.6% | 16.2% |
| 040131116011 | Yes | 100.0% | 51.3% | | 0.0% | 1.5% | 1.8% | 0.0% | 16.8% | 28.5% |
| 040131116012 | Yes | 100.0% | 46.9% | 72.9% | 0.9% | 3.5% | 0.0% | 0.0% | 2.2% | 46.5% |

| GEO ID | Minority Above Average %? | Total Population | White | Hispanic or Latino | Black | American Indian | Asian | Native Hawaiian | Other | TwoRaces |
|------------------------------|---------------------------------|---------------------|----------------|-----------------------|---------------|--------------------|---------------------|--------------------|--------------|-------------------|
| | | 100.0% | 66.5% | 26.3% | 17.5% | 4.0% | | nawalian 0.0% | 0.0% | 1 WORACES 8.8% |
| 040131116021 040131116022 | No Yes | 100.0% | 44.7% | 20.3% | 17.5% | 4.0% | 3.2% 0.7% | 0.0% | 28.9% | 0.0% |
| 040131116022 | Yes | 100.0% | 44.7% | 86.5% | 3.2% | 4.0% | 0.0% | 0.0% | 14.9% | 29.0% |
| 040131110023 | Yes | 100.0% | 48.5% 67.5% | 53.3% | 2.6% | 4.0% 16.2% | 0.0% | 0.0% | 14.9% | 3.1% |
| 040131117002 | No | 100.0% | 73.4% | 28.2% | 1.0% | 2.3% | 1.5% | 0.0% | 11.4% | 10.3% |
| 040131117002 | Yes | 100.0% | 43.2% | 65.5% | 1.5% | 1.3% | 0.6% | 0.0% | 35.0% | 18.4% |
| 040131117004 | No | 100.0% | 94.6% | 5.4% | 0.0% | 0.0% | 0.4% | 1.0% | 0.0% | 4.1% |
| 040131118001 | Yes | 100.0% | 53.8% | 52.6% | 0.0% | 0.0% | 1.8% | 0.0% | 0.0% | 44.4% |
| 040131118002 | No | 100.0% | 84.7% | 8.1% | 4.8% | 0.0% | 8.8% | 0.0% | 0.0% | 1.8% |
| 040131118003 | No | 100.0% | 88.4% | 9.1% | 0.0% | 0.0% | 3.1% | 0.0% | 1.2% | 7.3% |
| 040131118004 | No | 100.0% | 71.5% | 10.3% | 2.2% | 0.0% | 8.4% | 0.0% | 3.7% | 14.1% |
| 040131119001 | No | 100.0% | 85.3% | 12.4% | 2.7% | 0.0% | 3.1% | 0.0% | 5.1% | 3.8% |
| 040131119002 | No | 100.0% | 90.9% | 12.8% | 0.0% | 0.0% | 0.0% | 0.0% | 2.7% | 6.4% |
| 040131119003 | Yes | 100.0% | 51.0% | 50.9% | 1.3% | 0.4% | 3.2% | 1.0% | 4.9% | 38.1% |
| 040131121001 | Yes | 100.0% | 39.6% | 90.3% | 5.6% | 2.5% | 1.8% | 0.0% | 19.2% | 31.3% |
| 040131121002 | Yes | 100.0% | 41.7% | 85.9% | 5.9% | 2.1% | 0.5% | 0.0% | 37.6% | 12.1% |
| 040131121003 | Yes | 100.0% | 56.2% | 92.2% | 0.0% | 0.0% | 0.0% | 0.0% | 26.7% | 17.1% |
| 040131122011 | Yes | 100.0% | 42.5% | 81.6% | 0.0% | 0.8% | 0.0% | 0.0% | 30.1% | 26.6% |
| 040131122012 | Yes | 100.0% | 44.2% | 90.3% | 0.1% | 0.2% | 0.6% | 3.7% | 27.4% | 23.7% |
| 040131122021 | Yes | 100.0% | 62.8% | 80.4% | 0.0% | 0.0% | 0.0% | 0.0% | 23.6% | 13.6% |
| 040131122022 | Yes | 100.0% | 73.9% | 85.6% | 0.0% | 0.0% | 1.6% | 0.0% | 7.9% | 16.7% |
| 040131122023 | Yes | 100.0% | 49.5% | 64.6% | 10.5% | 1.7% | 2.3% | 0.0% | 11.8% | 24.0% |
| 040131123011 | Yes | 100.0% | 31.9% | 85.3% | 9.8% | 2.8% | 0.0% | 0.0% | 11.6% | 43.9% |
| 040131123012 | Yes | 100.0% | 45.9% | 81.1% | 10.3% | 5.5% | 0.0% | 0.0% | 17.9% | 20.4% |
| 040131123013 | Yes | 100.0% | 26.1% | 92.7% | 7.3% | 0.5% | 0.0% | 0.0% | 26.9% | 39.2% |
| 040131123021 | Yes | 100.0% | 43.2% | 79.6% | 18.4% | 0.0% | 0.0% | 0.0% | 38.4% | 0.0% |
| 040131123022 | Yes | 100.0% | 45.5% | 77.7% | 2.0% | 3.3% | 1.3% | 0.0% | 2.7% | 45.2% |
| 040131123023 040131123024 | Yes Yes | 100.0% 100.0% | 70.8% 60.0% | 63.2% 61.2% | 6.3% 23.7% | 2.1% 0.0% | 0.0% 3.9% | 0.0% | 0.0% 2.3% | 20.8% 10.1% |
| 040131123024 | Yes | 100.0% | 47.9% | 79.3% | 1.1% | 0.0% | 0.0% | 0.0% | 2.3% | 21.5% |
| 040131123023 | Yes | 100.0% | 47.3% | 87.5% | 5.3% | 0.1% | 0.0% | 0.0% | 45.3% | 6.9% |
| 040131124011 | Yes | 100.0% | 25.5% | 90.5% | 3.4% | 10.3% | 0.0% | 0.0% | 37.2% | 23.5% |
| 040131124012 | Yes | 100.0% | 47.8% | 91.7% | 0.0% | 0.0% | 0.0% | 0.0% | 13.6% | 38.6% |
| 040131124021 | Yes | 100.0% | 56.1% | 87.6% | 10.6% | 0.5% | 0.0% | 0.0% | 10.9% | 21.9% |
| 040131124022 | Yes | 100.0% | 55.4% | 93.1% | 4.5% | 0.0% | 0.0% | 0.0% | 7.5% | 32.6% |
| 040131124023 | Yes | 100.0% | 41.5% | 93.1% | 4.1% | 0.4% | 0.0% | 0.0% | 20.1% | 33.9% |
| 040131125021 | Yes | 100.0% | 45.6% | 83.1% | 0.7% | 15.2% | 0.0% | 0.0% | 23.1% | 15.4% |
| 040131125022 | Yes | 100.0% | 40.5% | 94.7% | 0.0% | 0.0% | 0.0% | 0.0% | 34.6% | 24.9% |
| 040131125023 | Yes | 100.0% | 54.7% | 98.1% | 0.0% | 0.0% | 1.7% | 0.0% | 31.0% | 12.5% |
| 040131125041 | Yes | 100.0% | 58.7% | 81.9% | 0.0% | 0.2% | 3.2% | 0.0% | 14.1% | 23.8% |
| 040131125042 | Yes | 100.0% | 47.1% | 82.3% | 6.9% | 0.3% | 1.4% | 0.0% | 33.0% | 11.2% |
| 040131125071 | Yes | 100.0% | 37.5% | 90.5% | 5.8% | 0.0% | 0.0% | 0.0% | 10.1% | 46.6% |
| 040131125072 | Yes | 100.0% | 65.7% | 84.1% | 6.3% | 1.5% | 0.9% | 0.0% | 9.6% | 16.0% |
| 040131125081 | Yes | 100.0% | 39.6% | 90.3% | 0.0% | 2.3% | 0.6% | 0.0% | 30.2% | 27.4% |
| 040131125101 | Yes | 100.0% | 36.1% | 90.0% | 0.0% | 0.0% | 0.0% | 0.0% | 50.6% | 13.3% |
| 040131125102 | Yes | 100.0% | 28.3% | 71.2% | 11.2% | 0.5% | 0.0% | 0.0% | 40.4% | 19.6% |
| 040131125103 | Yes | 100.0% | 30.0% | 86.7% | 16.0% | 0.0% | 0.0% | 0.0% | 15.1% | 38.8% |
| 040131125121 | Yes | 100.0% | 48.0% | 29.8% | 38.0% | 2.3% | 4.1% | 0.0% | 0.0% | 7.7% |
| 040131125122 | Yes | 100.0% | 1.8% | 50.5% | 60.0% | 0.0% | 0.0% | 0.0% | 12.3% | 25.9% |
| 040131125141 | Yes | 100.0% | 29.8% | 61.1% | 20.8% | 5.4% | 0.7% | 0.0% | 12.4% | 31.0% |
| 040131125142 | Yes | 100.0% | 43.4% | 31.6% | 34.6% | 3.3% | 2.7% | 0.0% | 6.6% | 9.5% |
| 040131125151 | Yes | 100.0% | 31.0% | 62.6% | 11.9% | 9.4% | 0.0% | 0.0% | 41.5% | 6.1% |
| 040131125152 | Yes | 100.0% | 36.7% | 63.0% | 15.2% | 0.0% | 2.1% | 0.0% | 40.9% | 5.1% |
| 040131125153 | Yes | 100.0% | 39.8% | 68.3% | 9.5% | 10.6% | 0.0% | 0.0% | 23.2% | 16.9% |
| 040131125161 | No | 0.0% | 0.0% | 0.0% | 0.0% | 0.0% | 0.0% | 0.0% | 0.0% | 0.0% |
| 040131125162 | Yes | 100.0% | 12.4% | 93.7% | 1.2% | 0.0% | 0.6% | 0.0% | 22.7% | 63.1% |
| 040131125163 | Yes | 100.0% | 90.7% | 92.3% | 0.0% | 0.0% | 0.0% | 0.0% | 8.9% | 0.4% |
| 040131125171 | Yes | 100.0% | 64.6% | 74.9% | 5.5% | 4.7% | 0.8% | 0.0% | 6.3% | 18.0% |
| 040131125172 | Yes | 100.0% | 58.3% | 65.9% | 1.2% | 0.0% | 0.0% | 0.0% | 4.1% | 36.4% |
| 040131125173 | Yes | 100.0% | 42.6% | 55.4% | 24.9% | 2.8% | 0.0% | 0.3% | 6.7% | 22.7% |
| 040131125181 | Yes | 100.0% | 44.9% | 69.1% | 2.9% | 20.0% | 1.8% | 0.0% | 16.1% | 14.4% |
| 040131125182 | Yes | 100.0% | 31.7% | 69.0% | 17.4% | 0.3% | 0.0% | 0.0% | 18.2% | 32.5% |

| | Minority Above Average | Total | | Hispanic or | | American | | Native | a | |
|------------------------------|---------------------------|-------------------------|------------------------|-----------------------|---------------------|---------------------|---------------------|---------------------|----------------------|-----------------------|
| GEO ID | %? | Population | White | Latino | Black | Indian | Asian | Hawaiian | Other | TwoRaces |
| 040131125191 | Yes | 100.0% | 43.0% | 96.2% | 0.0% | 0.7% | 0.0% | 0.0% | 45.4% | 11.0% |
| 040131125192 | Yes | 100.0% | 59.4% | 96.6% | 0.9% | 0.0% | 0.0% | 0.0% | 33.4% | 6.2% |
| 040131125201 040131125202 | Yes Yes | 100.0% 100.0% | 56.7% | 88.0% | 0.0% 12.3% | 3.9% 3.0% | 0.0% 0.0% | 0.0% 0.0% | 24.4% 22.3% | 15.0% 25.0% |
| 040131125202 | Yes | 100.0% | 37.4% 31.4% | 67.8% 71.6% | 12.3% | 5.0% 6.4% | 3.3% | 0.0% | 10.4% | 31.5% |
| 040131125211 | Yes | 100.0% | 41.8% | 54.8% | 23.4% | 1.4% | 5.5% 7.6% | 0.0% | 3.1% | 22.6% |
| 040131125221 | Yes | 100.0% | 26.7% | 99.4% | 0.0% | 0.0% | 0.0% | 0.0% | 22.8% | 50.5% |
| 040131125222 | Yes | 100.0% | 78.4% | 78.3% | 0.0% | 0.0% | 0.0% | 0.0% | 5.4% | 16.2% |
| 040131125223 | Yes | 100.0% | 76.6% | 91.7% | 0.0% | 0.0% | 0.0% | 0.0% | 9.0% | 14.3% |
| 040131125231 | Yes | 100.0% | 26.6% | 32.8% | 32.5% | 16.7% | 2.8% | 3.1% | 2.6% | 15.7% |
| 040131125232 | No | 0.0% | 0.0% | 0.0% | 0.0% | 0.0% | 0.0% | 0.0% | 0.0% | 0.0% |
| 040131125233 | Yes | 100.0% | 39.1% | 78.6% | 11.2% | 1.9% | 3.0% | 0.0% | 19.5% | 25.3% |
| 040131125241 | Yes | 100.0% | 28.2% | 44.9% | 15.8% | 1.6% | 1.5% | 1.3% | 22.1% | 29.5% |
| 040131125242 | Yes | 100.0% | 21.7% | 39.4% | 48.3% | 8.2% | 0.0% | 0.0% | 9.6% | 12.2% |
| 040131125243 | No | 100.0% | 100.0% | 0.0% | 0.0% | 0.0% | 0.0% | 0.0% | 0.0% | 0.0% |
| 040131126011 | Yes | 100.0% | 61.4% | 96.2% | 2.6% | 0.0% | 0.0% | 1.7% | 24.3% | 10.0% |
| 040131126012 | Yes | 100.0% | 40.6% | 86.5% | 6.7% | 6.3% | 2.2% | 0.0% | 20.5% | 23.8% |
| 040131126021 | Yes | 100.0% | 32.5% | 99.6% | 0.0% | 3.8% | 0.0% | 0.0% | 30.0% | 33.8% |
| 040131126022 | Yes | 100.0% | 41.4% | 88.8% | 0.0% | 0.7% | 0.0% | 0.0% | 12.5% | 45.5% |
| 040131126023 | Yes | 100.0% | 50.8% | 90.5% | 0.0% | 0.0% | 0.8% | 0.0% | 16.7% | 31.7% |
| 040131126024 | Yes | 100.0% | 61.5% | 98.1% | 0.0% | 0.0% | 0.0% | 0.0% | 16.7% | 21.9% |
| 040131127001 | Yes | 100.0% | 41.7% | 90.3% | 0.0% | 1.1% | 2.1% | 0.4% | 29.4% | 25.4% |
| 040131127002 | Yes | 100.0% | 48.6% | 89.4% | 0.0% | 0.0% | 2.6% | 0.0% | 28.5% | 20.2% |
| 040131127003 | Yes | 100.0% | 41.3% | 91.8% | 0.0% | 7.9% | 0.0% | 0.0% | 12.5% | 38.3% |
| 040131127004 | Yes | 100.0% | 79.6% | 75.1% | 9.5% | 0.0% | 1.8% | 0.0% | 2.1% | 7.1% |
| 040131129001 040131129002 | No Yes | 100.0% | 80.1% 49.4% | 15.9% 50.8% | 1.6% 3.0% | 1.6% 3.8% | 0.8% 4.4% | 0.0% 0.0% | 5.3% 21.2% | 10.5% |
| 040131129002 | No | 100.0% 100.0% | 49.4% 70.7% | 34.2% | 3.0% 6.6% | 3.8% 1.6% | 4.4% 0.0% | 0.0% | 3.5% | 18.2% 17.7% |
| 040131129003 | Yes | 100.0% | 35.5% | 83.3% | 0.0% | 0.5% | 0.0% | 0.0% | 6.2% | 51.5% |
| 040131130001 | No | 100.0% | 51.6% | 13.0% | 4.2% | 30.9% | 3.7% | 0.0% | 2.5% | 7.2% |
| 040131130002 | No | 100.0% | 61.8% | 15.6% | 21.8% | 0.0% | 7.7% | 0.0% | 2.3% | 6.0% |
| 040131131001 | No | 100.0% | 57.0% | 14.0% | 31.3% | 2.9% | 1.1% | 0.0% | 1.3% | 6.4% |
| 040131131002 | No | 100.0% | 75.1% | 17.3% | 4.4% | 2.8% | 8.3% | 0.0% | 1.3% | 8.0% |
| 040131131003 | No | 100.0% | 74.4% | 24.0% | 3.7% | 1.5% | 6.3% | 0.0% | 3.1% | 10.9% |
| 040131132011 | Yes | 100.0% | 42.1% | 64.8% | 8.9% | 0.4% | 7.5% | 0.0% | 8.3% | 32.8% |
| 040131132012 | Yes | 100.0% | 46.6% | 71.9% | 3.8% | 1.4% | 2.1% | 0.0% | 18.5% | 27.6% |
| 040131132021 | Yes | 100.0% | 70.6% | 60.3% | 4.1% | 2.4% | 0.9% | 0.0% | 17.1% | 4.8% |
| 040131132022 | Yes | 100.0% | 36.8% | 73.6% | 5.9% | 4.0% | 0.0% | 0.0% | 9.0% | 44.3% |
| 040131132041 | Yes | 100.0% | 51.0% | 60.2% | 3.1% | 0.0% | 0.8% | 0.0% | 12.0% | 33.1% |
| 040131132042 | Yes | 100.0% | 35.5% | 62.8% | 5.4% | 6.8% | 0.0% | 0.0% | 11.4% | 40.9% |
| 040131132043 | Yes | 100.0% | 47.9% | 28.6% | 9.3% | 0.0% | 20.9% | 0.0% | 0.0% | 22.0% |
| 040131133011 | Yes | 100.0% | 43.5% | 48.3% | 39.4% | 0.5% | 0.2% | 0.0% | 1.1% | 15.4% |
| 040131133012 | Yes | 100.0% | 52.7% | 81.8% | 12.1% | 0.0% | 0.0% | 0.0% | 10.7% | 24.5% |
| 040131133013 | Yes | 100.0% | 81.9% | 51.5% | 5.1% | 0.0% | 0.0% | 0.0% | 2.5% | 10.5% |
| 040131133014 | Yes | 100.0% | 30.5% | 67.5% | 8.2% | 12.0% | 0.0% | 0.0% | 10.6% | 38.7% |
| 040131135021 | Yes | 100.0% | 38.2% | 82.6% | 15.2% | 0.0% | 0.0% | 0.0% | 7.2% | 39.4% |
| 040131135031 | Yes | 100.0% | 53.8% | 86.9% | 2.5% | 3.0% | 0.0% | 0.0% | 6.6% | 34.1% |
| 040131135032 | Yes | 100.0% | 35.7% | 70.8% | 10.1% | 0.6% | 0.0% | 0.0% | 7.5% | 46.1% |
| 040131135033 040131136011 | No Yes | 100.0% 100.0% | 100.0% 73.7% | 36.5% 86.0% | 0.0% 5.9% | 0.0% 0.0% | 0.0% 1.6% | 0.0% 0.0% | 0.0% 8.6% | 0.0% 10.2% |
| 040131136011 | No | 0.0% | 0.0% | 0.0% | 0.0% | 0.0% | 0.0% | 0.0% | 0.0% | 0.0% |
| 040131130012 | Yes | 100.0% | 67.1% | 50.0% | 6.3% | 8.9% | 6.1% | 0.0% | 2.6% | 9.0% |
| 040131136013 | Yes | 100.0% | 25.3% | 73.3% | 19.4% | 4.8% | 0.0% | 0.0% | 17.8% | 32.7% |
| 040131136021 | Yes | 100.0% | 38.6% | 58.7% | 19.4% | 2.8% | 0.0% | 0.0% | 17.8% | 21.2% |
| 040131130022 | Yes | 100.0% | 56.2% | 77.6% | 0.0% | 3.7% | 0.0% | 0.0% | 14.5% | 25.6% |
| 040131137012 | Yes | 100.0% | 34.6% | 17.9% | 41.8% | 0.0% | 0.0% | 0.0% | 0.0% | 23.6% |
| 040131137012 | Yes | 100.0% | 42.6% | 50.2% | 15.0% | 6.0% | 2.7% | 0.0% | 4.1% | 29.5% |
| 040131137014 | Yes | 100.0% | 23.6% | 76.9% | 7.9% | 0.4% | 2.9% | 0.0% | 17.2% | 48.1% |
| 040131137021 | Yes | 100.0% | 23.0% | 78.8% | 1.7% | 0.0% | 0.0% | 0.0% | 2.6% | 73.6% |
| 040131137022 | Yes | 100.0% | 15.0% | 29.1% | 49.1% | 6.6% | 0.9% | 0.0% | 0.9% | 27.7% |
| 040131138001 | No | 0.0% | 0.0% | 0.0% | 0.0% | 0.0% | 0.0% | 0.0% | 0.0% | 0.0% |
| | | | · · · · | | | | | | | |

| GEO ID | Minority Above Average %? | Total Population | White | Hispanic or Latino | Black | American Indian | Asian | Native Hawaiian | Other | TwoRaces |
|------------------------------|---------------------------------|---------------------|----------------|-----------------------|---------------|--------------------|--------------|--------------------|----------------|----------------|
| 040131138003 | No | 100.0% | 100.0% | 0.0% | 0.0% | 0.0% | 0.0% | 0.0% | 0.0% | 0.0% |
| 040131138003 | Yes | 100.0% | 48.2% | 20.7% | 32.2% | 0.0% | 8.1% | 0.0% | 10.0% | 1.3% |
| 040131138005 | Yes | 100.0% | 41.0% | 47.5% | 9.6% | 0.0% | 0.0% | 0.0% | 1.1% | 48.3% |
| 040131138006 | No | 0.0% | 0.0% | 0.0% | 0.0% | 0.0% | 0.0% | 0.0% | 0.0% | 0.0% |
| 040131138007 | Yes | 100.0% | 64.3% | 80.5% | 1.4% | 0.0% | 0.4% | 0.0% | 2.1% | 31.9% |
| 040131139001 | Yes | 100.0% | 17.7% | 27.4% | 28.3% | 29.2% | 0.0% | 0.0% | 0.0% | 24.8% |
| 040131139002 | Yes | 100.0% | 33.4% | 68.9% | 25.1% | 9.2% | 0.0% | 0.0% | 7.2% | 25.1% |
| 040131140001 | Yes | 100.0% | 59.9% | 76.2% | 12.0% | 0.0% | 0.0% | 0.0% | 8.3% | 19.8% |
| 040131140002 | Yes | 100.0% | 100.0% | 100.0% | 0.0% | 0.0% | 0.0% | 0.0% | 0.0% | 0.0% |
| 040131140003 | No | 100.0% | 79.5% | 9.1% | 7.6% | 0.0% | 8.1% | 0.0% | 0.0% | 4.8% |
| 040131140004 | No | 100.0% | 78.1% | 25.1% | 0.0% | 0.0% | 9.3% | 0.0% | 7.2% | 5.4% |
| 040131141001 | No | 100.0% | 71.5% | 20.9% | 13.5% | 4.3% | 1.1% | 0.0% | 1.2% | 8.4% |
| 040131142001 | Yes | 100.0% | 32.7% | 56.9% | 18.2% | 9.0% | 0.0% | 0.0% | 15.0% | 25.1% |
| 040131143011 | Yes | 100.0% | 41.9% | 51.5% | 3.7% | 6.0% | 0.0% | 0.0% | 1.6% | 46.8% |
| 040131143021 | Yes | 100.0% | 29.7% | 82.5% | 11.0% | 0.8% | 0.0% | 0.0% | 17.1% | 41.4% |
| 040131143022 | Yes | 100.0% | 26.3% | 47.6% | 43.0% | 3.3% | 1.9% | 0.0% | 1.7% | 23.9% |
| 040131144011 040131144021 | Yes | 100.0% | 29.3% | 91.1% | 2.5% | 8.3% 1.5% | 0.0% | 0.5% | 37.2% | 22.1% |
| | Yes | 100.0% | 59.1% 46.9% | 88.2% | 1.8% | 2.4% | 0.7% 2.5% | 0.0% | 17.6% | 19.3% |
| 040131144022 040131145001 | Yes Yes | 100.0% 100.0% | 46.9% 38.1% | 82.0% 91.1% | 14.0% 0.0% | 6.2% | 2.5% 0.7% | 0.0% 0.0% | 18.3% 35.1% | 15.7% 20.0% |
| 040131145001 | Yes | 100.0% | 65.8% | 94.3% | 0.0% | 0.2% | 0.0% | 0.0% | 16.5% | 17.7% |
| 040131145003 | Yes | 100.0% | 45.0% | 83.6% | 1.0% | 2.8% | 3.0% | 0.0% | 27.3% | 20.9% |
| 040131146001 | Yes | 100.0% | 48.5% | 88.3% | 2.3% | 0.6% | 0.0% | 0.0% | 11.7% | 36.9% |
| 040131147041 | Yes | 100.0% | 50.5% | 74.1% | 3.3% | 5.4% | 0.0% | 0.0% | 25.1% | 15.8% |
| 040131147051 | Yes | 100.0% | 41.4% | 26.3% | 24.6% | 10.3% | 0.4% | 0.0% | 13.6% | 9.8% |
| 040131148001 | Yes | 100.0% | 49.8% | 81.0% | 4.1% | 5.9% | 1.2% | 0.0% | 9.1% | 29.9% |
| 040131148002 | Yes | 100.0% | 38.4% | 85.6% | 7.2% | 0.0% | 0.0% | 0.0% | 13.8% | 40.5% |
| 040131148003 | Yes | 100.0% | 41.2% | 62.3% | 5.6% | 4.4% | 0.0% | 0.0% | 14.6% | 34.1% |
| 040131149001 | Yes | 100.0% | 45.5% | 60.9% | 16.6% | 4.3% | 7.6% | 0.0% | 15.8% | 10.2% |
| 040131149002 | Yes | 100.0% | 43.8% | 70.1% | 0.0% | 9.5% | 0.0% | 0.0% | 7.5% | 39.2% |
| 040131149003 | Yes | 100.0% | 49.5% | 66.8% | 23.8% | 0.0% | 0.0% | 0.0% | 3.5% | 23.3% |
| 040131152001 | No | 0.0% | 0.0% | 0.0% | 0.0% | 0.0% | 0.0% | 0.0% | 0.0% | 0.0% |
| 040131152002 | Yes | 100.0% | 45.4% | 53.2% | 6.5% | 2.5% | 7.9% | 9.8% | 9.6% | 18.3% |
| 040131152003 | Yes | 100.0% | 47.5% | 77.4% | 5.1% | 6.1% | 0.0% | 0.0% | 4.6% | 36.8% |
| 040131153001 | Yes | 100.0% | 49.2% | 65.8% | 31.0% | 1.6% | 0.3% | 0.0% | 1.2% | 16.7% |
| 040131153002 | Yes | 100.0% | 34.8% | 63.9% | 12.8% | 5.7% | 0.0% | 0.0% | 18.8% | 28.0% |
| 040131154001 | Yes | 100.0% | 38.9% | 63.1% | 24.6% | 0.0% | 0.0% | 0.0% | 12.8% | 23.7% |
| 040131154002 | Yes | 100.0% | 32.1% | 90.7% | 0.0% | 0.0% | 0.0% | 0.0% | 18.3% | 49.5% |
| 040131155001 | Yes | 100.0% | 58.2% | 91.4% | 0.0% | 0.8% | 0.0% | 0.7% | 26.8% | 13.5% |
| 040131155002 | Yes | 100.0% | 50.6% | 88.6% | 1.0% | 0.0% | 0.0% | 0.0% | 24.7% | 23.7% |
| 040131156001 | Yes | 100.0% | 14.7% | 37.6% | 55.3% | 7.0% | 1.3% | 0.0% | 4.5% | 17.3% |
| 040131156002 040131157001 | Yes Yes | 100.0% 100.0% | 30.0% 31.2% | 80.4% 90.7% | 13.2% 0.0% | 5.1% 1.8% | 0.0% 0.0% | 0.8% 0.0% | 13.0% 36.5% | 37.8% 30.4% |
| 040131157001 | Yes | 100.0% | 32.4% | 59.1% | 23.6% | 0.0% | 0.0% | 0.0% | 20.0% | 23.3% |
| 040131157002 | Yes | 100.0% | 9.7% | 82.0% | 9.9% | 4.8% | 0.0% | 0.0% | 31.4% | 44.2% |
| 040131157004 | Yes | 100.0% | 49.1% | 87.1% | 0.0% | 0.0% | 0.0% | 0.0% | 23.0% | 27.9% |
| 040131158011 | Yes | 100.0% | 44.1% | | 11.8% | 9.0% | 2.1% | 0.0% | 8.7% | 24.5% |
| 040131158012 | Yes | 100.0% | 31.4% | 81.0% | 16.3% | 0.0% | 0.0% | 0.0% | 23.5% | 28.8% |
| 040131158021 | Yes | 100.0% | 24.4% | 85.7% | 3.6% | 1.3% | 0.0% | 0.0% | 18.0% | 52.8% |
| 040131158022 | Yes | 100.0% | 45.9% | 81.0% | 10.6% | 2.0% | 0.0% | 0.0% | 9.0% | 32.5% |
| 040131159001 | Yes | 100.0% | 40.7% | 69.2% | 15.0% | 1.2% | 0.9% | 0.0% | 9.6% | 32.6% |
| 040131159002 | Yes | 100.0% | 54.4% | 84.0% | 0.1% | 0.8% | 0.5% | 0.0% | 41.1% | 3.1% |
| 040131159003 | Yes | 100.0% | 41.0% | 66.7% | 18.7% | 10.1% | 2.5% | 0.0% | 4.2% | 23.5% |
| 040131160001 | Yes | 100.0% | 26.3% | 43.3% | 56.3% | 0.3% | 0.0% | 0.0% | 2.2% | 14.9% |
| 040131160002 | Yes | 100.0% | 25.2% | 54.5% | 31.9% | 8.1% | 0.0% | 0.0% | 20.3% | 14.5% |
| 040131160003 | Yes | 100.0% | 55.7% | 23.1% | 3.6% | 3.6% | 16.9% | 0.0% | 6.6% | 13.7% |
| 040131160004 | Yes | 100.0% | 36.2% | 50.5% | 23.0% | 2.0% | 3.3% | 0.0% | 24.4% | 11. 2 % |
| 040131161001 | Yes | 100.0% | 23.9% | 45.9% | 43.5% | 4.8% | 0.0% | 0.0% | 16.7% | 11.1% |
| 040131161002 | Yes | 100.0% | 48.2% | 51.9% | 29.3% | 0.0% | 8.7% | 0.0% | 0.6% | 13.3% |
| 040131161003 | Yes | 100.0% | 44.8% | 54.8% | 31.0% | 0.0% | 3.5% | 0.0% | 20.8% | 0.0% |
| 040131162021 | Yes | 100.0% | 52.4% | 80.6% | 5.5% | 1.8% | 0.0% | 0.0% | 9.9% | 30.5% |
| 040131162022 | Yes | 100.0% | 43.7% | 73.3% | 8.5% | 4.2% | 6.4% | 0.0% | 18.8% | 18.4% |

| GEO ID | Minority Above Average %? | Total | White | Hispanic or Latino | Black | American Indian | Asian | Native Hawaiian | Other | TwoPacoc |
|------------------------------|---------------------------------|-------------------------|-----------------------|-----------------------|----------------------|---------------------|---------------------|---------------------|---------------|-----------------------|
| 040131162023 | Yes | Population 100.0% | 39.9% | 74.8% | ыаск 2.5% | 1.0% | Asian 0.3% | | 11.1% | TwoRaces 45.2% |
| 040131102023 | Yes | 100.0% | 18.5% | 64.3% | 19.6% | 2.4% | 0.3% | 0.0% | 47.5% | 12.0% |
| 040131162024 | Yes | 100.0% | 54.6% | 75.5% | 5.5% | 0.0% | 2.2% | 0.0% | 10.8% | 26.9% |
| 040131162032 | Yes | 100.0% | 28.8% | 16.4% | 34.6% | 1.6% | 6.6% | 17.7% | 1.8% | 8.8% |
| 040131162033 | Yes | 100.0% | 35.4% | 48.1% | 7.9% | 0.0% | 11.5% | 1.9% | 6.0% | 37.3% |
| 040131162041 | Yes | 100.0% | 30.9% | 79.5% | 2.5% | 0.9% | 1.7% | 0.0% | 6.2% | 57.8% |
| 040131162042 | Yes | 100.0% | 34.2% | 73.4% | 1.7% | 2.8% | 0.0% | 0.0% | 28.8% | 32.4% |
| 040131162043 | Yes | 100.0% | 58.0% | 47.6% | 14.0% | 1.4% | 0.0% | 0.0% | 19.9% | 6.7% |
| 040131162051 | Yes | 100.0% | 58.4% | 50.6% | 5.8% | 0.0% | 2.8% | 0.0% | 12.4% | 20.6% |
| 040131162052 | Yes | 100.0% | 46.8% | 60.8% | 14.6% | 1.0% | 1.0% | 0.0% | 17.3% | 19.2% |
| 040131162053 | Yes | 100.0% | 32.3% | 48.2% | 28.5% | 1.1% | 4.5% | 0.3% | 12.9% | 20.5% |
| 040131163001 | Yes | 100.0% | 42.2% | 62.1% | 11.5% | 2.7% | 5.4% | 0.0% | 2.2% | 36.0% |
| 040131163002 | Yes | 100.0% | 26.8% | 58.3% | 37.7% | 0.0% | 0.9% | 0.0% | 7.3% | 27.4% |
| 040131163003 | Yes | 100.0% | 52.4% | 47.8% | 30.2% | 6.7% | 1.7% | 0.0% | 5.8% | 3.3% |
| 040131164001 | Yes | 100.0% | 35.9% | 85.2% | 4.1% | 0.0% | 0.0% | 0.0% | 10.5% | 49.5% |
| 040131164002 | Yes | 100.0% | 44.4% | 78.3% | 1.8% | 1.8% | 0.0% | 0.0% | 8.1% | 43.8% |
| 040131164003 | Yes | 100.0% | 39.9% | 60.0% | 21.8% | 0.8% | 1.6% | 0.9% | 8.5% | 26.4% |
| 040131164004 | Yes | 100.0% | 33.8% | 72.1% | 7.0% | 6.2% | 0.0% | 0.0% | 18.3% | 34.6% |
| 040131165001 | Yes | 100.0% | 73.4% | 98.8% | 0.0% | 2.8% | 1.2% | 0.0% | 6.5% | 16.1% |
| 040131165002 | Yes | 100.0% | 41.9% | 73.1% | 5.3% | 0.0% | 0.0% | 0.0% | 7.5% | 45.4% |
| 040131165003 | Yes | 100.0% | 28.8% | 76.8% | 11.4% | 2.6% | 0.0% | 0.0% | 35.4% | 21.7% |
| 040131166051 | Yes | 100.0% | 18.7% | 23.7% | 30.4% | 0.0% | 2.8% | 0.0% | 19.7% | 28.4% |
| 040131166052 | Yes | 100.0% | 33.7% | 59.2% | 3.7% | 2.8% | 15.6% | 0.0% | 20.6% | 23.7% |
| 040131166053 | Yes | 100.0% | 41.3% | 39.8% | 26.9% | 0.0% | 11.4% | 0.0% | 18.8% | 1.5% |
| 040131166054 | Yes | 100.0% | 24.1% | 59.7% | 16.6% | 0.0% 0.0% | 0.0% | 0.0% | 34.5% | 24.8% |
| 040131166061 040131166062 | Yes Yes | 100.0% 100.0% | 47.0% 35.1% | 72.3% 36.8% | 3.4% 33.4% | 0.0% | 1.8% 9.3% | 0.0% 0.0% | 42.2% 9.1% | 5.6% 12.2% |
| 040131166062 | Yes | 100.0% | 20.5% | 43.9% | 33.3% | 0.9% | 9.3% 14.3% | 0.0% | 17.3% | 14.6% |
| 040131166071 | Yes | 100.0% | 40.9% | 60.5% | 16.0% | 1.0% | 3.4% | 0.0% | 26.4% | 12.3% |
| 040131166072 | Yes | 100.0% | 28.8% | 50.0% | 41.1% | 0.0% | 3.8% | 0.0% | 11.7% | 14.7% |
| 040131166101 | Yes | 100.0% | 31.0% | 49.8% | 22.8% | 1.1% | 1.4% | 0.0% | 36.0% | 7.6% |
| 040131166102 | Yes | 100.0% | 53.6% | 50.6% | 11.6% | 7.8% | 4.0% | 2.8% | 6.9% | 13.3% |
| 040131166103 | Yes | 100.0% | 35.4% | 39.2% | 17.2% | 4.3% | 18.9% | 0.0% | 0.0% | 24.2% |
| 040131166111 | Yes | 100.0% | 43.5% | 42.8% | 19.9% | 0.0% | 3.8% | 4.0% | 9.1% | 19.7% |
| 040131166112 | Yes | 100.0% | 51.8% | 41.0% | 9.7% | 1.6% | 7.3% | 2.4% | 17.5% | 9.6% |
| 040131166121 | Yes | 100.0% | 21.5% | 38.6% | 38.5% | 0.9% | 6.5% | 0.0% | 14.0% | 18.5% |
| 040131166122 | Yes | 100.0% | 53.4% | 35.5% | 6.7% | 0.0% | 11.5% | 0.0% | 4.4% | 24.0% |
| 040131166123 | Yes | 100.0% | 40.6% | 53.0% | 18.3% | 0.9% | 0.0% | 0.0% | 27.5% | 12.7% |
| 040131166141 | Yes | 100.0% | 30.7% | 60.1% | 18.8% | 0.0% | 7.0% | 0.0% | 33.9% | 9.6% |
| 040131166151 | Yes | 100.0% | 38.2% | 88.6% | 1.3% | 0.0% | 0.0% | 0.0% | 25.0% | 35.5% |
| 040131166152 | Yes | 100.0% | 44.8% | 52.0% | 34.7% | 0.0% | 0.0% | 0.0% | 0.0% | 20.4% |
| 040131166161 | Yes | 100.0% | 44.9% | 55.4% | 15.1% | 0.0% | 0.3% | 0.0% | 16.1% | 23.6% |
| 040131166162 | Yes | 100.0% | 34.8% | 38.9% | 45.1% | 2.0% | 0.7% | 0.0% | 8.5% | 8.9% |
| 040131166171 | Yes | 100.0% | 44.3% | 37.7% | 12.9% | 0.2% | 8.4% | 0.0% | 10.6% | 23.6% |
| 040131166172 | Yes | 100.0% | 59.8% | 62.8% | 2.4% | 11.5% | 0.0% | 0.0% | 6.8% | 19.4% |
| 040131166181 | Yes | 100.0% | 34.1% | 51.4% | 16.3% | 3.1% | 3.3% | 0.0% | 21.5% | 21.7% |
| 040131166182 | Yes | 100.0% | 40.3% | 50.8% | 19.6% | 0.0% | 0.0% | 0.0% | 12.2% | 27.9% |
| 040131166191 | Yes | 100.0% | 53.0% | 35.4% | 27.3% | 0.8% | 4.5% | 0.0% | 13.6% | 0.7% |
| 040131166192 | Yes | 100.0% | 45.2% | 49.2% | 19.5% | 0.0% | 6.7% | 0.0% | 22.2% | 6.3% |
| 040131166201 | Yes | 100.0% | 64.4% | 47.2% | 0.0% | 0.0% | 0.0% | 0.0% | 9.3% | 26.2% |
| 040131166202 | Yes | 100.0% | 62.2% | 33.2% | 22.1% | 0.0% | 1.0% | 0.0% | 0.7% | 13.9% |
| 040131166203 | Yes | 100.0% | 37.0% | 58.5% | 15.2% | 0.0% | 0.8% | 0.0% | 18.6% | 28.4% |
| 040131166204 | Yes | 100.0% | 32.3% | 42.4% | 28.2% | 0.0% | 0.0% | 0.0% | 33.3% | 6.2% |
| 040131166205 | Yes | 100.0% | 43.9% | 41.7% | 12.6% | 1.7% | 0.7% | 0.0% | 21.2% | 19.9% |
| 040131166211 | Yes | 100.0% | 46.6% | 49.8% | 10.1% | 0.0% | 5.4% | 0.0% | 25.3% | 12.6% |
| 040131166212 | Yes | 100.0% | 37.9% | 33.3% | 27.9% | 0.5% | 4.7% | 0.0% | 20.5% | 8.5% |
| 040131167031 040131167032 | Yes | 100.0% | 60.7% | 32.7% | 9.8% 17.4% | 0.0% 1.5% | 0.7% | 0.0% | 4.6% 13.8% | 24.2% |
| | Yes | 100.0% | 46.3% | 65.7% | 17.4% | 1.5% | 0.5% | 0.0% | | 20.6% |
| 040131167033 | Yes | 100.0% 100.0% | 42.3% 81.8% | 51.9% | 17.6% 0.0% | 2.4% 0.0% | 5.8% 0.0% | 0.0% 0.0% | 4.0% | 28.0% 16.1% |
| 040131167071 040131167072 | No No | 100.0% | 81.8% | 21.4% 9.2% | 2.5% | 0.0% | 2.9% | 0.0% | 2.1% 3.2% | 7.7% |
| 04013110/0/2 | INU | 100.0% | 05.1% | 9.270 | 2.3% | 0.076 | 2.9% | 0.070 | 5.2% | 1.170 |

| | Minority Above Average | Total | | Hispanic or | | American | | Native | | |
|------------------------------|---------------------------|------------------|----------------|----------------------|---------------------|-------------|-----------------------|-------------|----------------------|--------------|
| GEO ID | %? | Population | White | Latino | Black | Indian | Asian | Hawaiian | Other | TwoRaces |
| 040131167082 | No | 100.0% | 61.6% | 13.0% | 5.4% | 22.7% | 4.4% | 0.0% | 4.7% | 1.1% |
| 040131167083 | No | 100.0% | 73.3% | 21.6% | 13.0% | 9.8% | 2.0% | 0.0% | 0.0% | 1.8% |
| 040131167084 | No | 100.0% | 92.9% | 9.6% | 1.7% | 0.0% | 1.2% | 0.0% | 0.2% | 4.0% |
| 040131167091 | Yes | 100.0% | 51.9% | 30.5% | 11.2% | 0.0% | 10.8% | 2.0% | 16.1% | 8.1% |
| 040131167092 | Yes | 100.0% | 66.7% | 38.1% 1.7% | 0.2% | 0.0% | 2.3% | 0.0% | 15.2% 0.3% | 15.7% |
| 040131167101 040131167102 | No No | 100.0% 100.0% | 86.8% 81.8% | 1.7% | 0.4% | 4.1% | 0.2% 6.3% | 0.0% | 0.3% | 8.2% 1.1% |
| 040131167103 | No | 100.0% | 89.9% | 4.1% | 2.0% | 0.0% | 3.6% | 0.0% | 4.0% | 0.5% |
| 040131167103 | No | 100.0% | 73.2% | 22.2% | 3.9% | 2.0% | 2.5% | 0.0% | 4.0% | 4.4% |
| 040131167112 | Yes | 100.0% | 51.4% | 24.7% | 11.5% | 6.3% | 6.9% | 0.0% | 14.0% | 4.4% |
| 040131167121 | Yes | 100.0% | 57.1% | 25.4% | 4.3% | 2.0% | 11.3% | 0.0% | 6.0% | 19.2% |
| 040131167122 | No | 100.0% | 63.3% | 3.3% | 4.2% | 17.4% | 3.1% | 0.0% | 0.1% | 11.9% |
| 040131167123 | No | 100.0% | 59.6% | 20.4% | 10.3% | 0.0% | 13.7% | 0.0% | 3.3% | 13.1% |
| 040131167131 | No | 100.0% | 64.6% | 5.8% | 6.3% | 0.0% | 6.3% | 1.3% | 0.0% | 21.4% |
| 040131167132 | No | 100.0% | 95.4% | 1.5% | 0.0% | 0.0% | 2.0% | 0.0% | 0.0% | 2.7% |
| 040131167133 | No | 100.0% | 62.4% | 19.3% | 16.6% | 0.0% | 0.0% | 0.0% | 4.3% | 16.6% |
| 040131167134 | No | 100.0% | 79.8% | 16.7% | 0.0% | 0.0% | 7.1% | 0.0% | 0.8% | 12.3% |
| 040131167135 | No | 100.0% | 72.5% | 9.1% | 0.0% | 0.0% | 0.9% | 0.0% | 25.8% | 0.8% |
| 040131167141 | No | 100.0% | 63.9% | 12.7% | 8.0% | 0.7% | 11.9% | 0.0% | 7.5% | 8.0% |
| 040131167142 | No | 100.0% | 79.3% | 14.3% | 0.0% | 0.5% | 13.4% | 0.0% | 1.0% | 5.9% |
| 040131167151 | No | 100.0% | 79.0% | 11.6% | 5.9% | 4.6% | 5.7% | 0.0% | 1.5% | 3.3% |
| 040131167152 | No | 100.0% | 79.2% | 11.2% | 6.7% | 0.0% | 3.9% | 0.6% | 7.3% | 2.2% |
| 040131167171 | Yes | 100.0% | 38.2% | 23.0% | 28.7% | 5.5% | 11.0% | 0.0% | 2.0% | 14.5% |
| 040131167172 | Yes | 100.0% | 66.5% | 39.0% | 4.1% | 9.7% | 5.1% | 0.0% | 0.5% | 14.1% |
| 040131167181 | No | 100.0% | 71.7% | 24.4% | 8.5% | 2.0% | 6.8% | 0.0% | 4.2% | 6.8% |
| 040131167182 | Yes | 100.0% | 58.2% | 24.5% | 17.7% | 1.0% | 0.0% | 0.0% | 7.8% | 15.2% |
| 040131167191 | No | 100.0% | 70.5% | 15.3% | 11.7% | 11.8% | 1.5% | 0.0% | 0.0% | 4.4% |
| 040131167192 | Yes | 100.0% | 45.2% | 22.3% | 9.0% | 6.1% | 11.0% | 0.0% | 12.3% | 16.5% |
| 040131167193 | No | 100.0% | 86.9% | 5.6% | 0.0% | 1.7% | 8.2% | 0.0% | 2.5% | 0.7% |
| 040131167194 | No | 100.0% | 73.1% | 14.8% | 2.0% | 1.5% | 6.6% | 0.0% | 2.1% | 14.6% |
| 040131167201 | No | 100.0% | 63.5% | 26.2% | 2.8% | 0.0% | 4.3% | 0.0% | 20.2% | 9.3% |
| 040131167202 | Yes | 100.0% | 46.7% | 17.2% | 32.9% | 4.6% | 0.0% | 0.0% | 4.9% | 11.0% |
| 040131167203 | No | 100.0% | 62.7% | 19.2% | 8.2% | 1.6% | 4.1% | 2.4% | 8.1% | 13.0% |
| 040131167211 | No | 100.0% | 74.4% | 8.9% | 0.0% | 0.0% | 2.8% | 0.0% | 8.3% | 14.5% |
| 040131167212 | No | 100.0% | 82.8% | 18.1% | 0.0% | 1.5% | 3.2% | 0.0% | 2.1% | 10.4% |
| 040131167251 | No | 100.0% | 97.6% | 1.2% | 0.0% | 0.0% | 1.1% | 0.0% | 0.0% | 1.3% |
| 040131167252 | No | 100.0% | 70.9% | 15.1% | 0.9% | 2.3% | 6.0% | 0.0% | 2.0% | 18.0% |
| 040131167253 | No | 100.0% | 83.6% | 6.5% | 0.0% | 0.0% | 13.0% | 0.0% | 0.0% | 3.3% |
| 040131167254 | Yes | 100.0% | 43.4% | 43.8% | 10.4% | 0.0% | 10.2% | 0.0% | 16.9% | 19.1% |
| 040131167271 | No | 100.0% | 76.7% | 12.0% | 5.0% | 0.0% | 14.7% | 0.0% | 1.2% | 2.5% |
| 040131167272 | No | 100.0% | 81.8% | 19.5% | 0.9% | 0.0% | 2.6% | 0.0% | 1.9% | 12.8% |
| 040131167273 | No | 100.0% | 71.7% | 11.0% | 11.6% | 0.0% | 8.9% | 0.0% | 4.2% | 3.6% |
| 040131167281 | Yes | 100.0% | 54.8% | 31.1% | 1.9% 2 7% | 0.0% | 10.7% 47.5% | 0.7% | 2.5% | 29.4% |
| 040131167282 040131167283 | No | 100.0% 100.0% | 41.6% 87.7% | 5.4% 2.2% | 3.7% 3.1% | 0.0% | 47.5% | 0.0% | 2.5% 0.0% | 4.8% |
| 040131167283 | No No | 100.0% | 87.7% | 7.0% | 0.0% | 0.0% | 8.1% | 0.0% | 0.6% | 4.5% 7.8% |
| 040131167292 | No | 100.0% | 83.5% | 14.6% | 3.2% | 0.0% | 4.1% | 0.0% | 0.0% | 11.3% |
| 040131167293 | No | 100.0% | 86.4% | 14.0% | 2.0% | 0.0% | 2.2% | 0.0% | 0.8% | 8.6% |
| 040131167301 | No | 100.0% | 62.1% | 15.8% | 7.5% | 0.1% | 12.7% | 0.0% | 6.3% | 11.3% |
| 040131167311 | No | 100.0% | 64.7% | 17.7% | 2.1% | 0.1% | 15.4% | 0.0% | 4.4% | 12.6% |
| 040131167312 | Yes | 100.0% | 58.7% | 34.2% | 2.1% | 0.0% | 13.4% | 2.3% | 6.3% | 21.1% |
| 040131167321 | Yes | 100.0% | 46.2% | 67.5% | 11.4% | 13.0% | 0.0% | 0.0% | 11.4% | 18.0% |
| 040131167322 | Yes | 100.0% | 41.3% | 77.9% | 5.5% | 0.1% | 0.7% | 0.0% | 38.9% | 13.5% |
| 040131167323 | No | 100.0% | 58.3% | 16.4% | 27.5% | 0.0% | 6.0% | 0.0% | 0.0% | 8.2% |
| 040131167331 | No | 100.0% | 100.0% | 0.0% | 0.0% | 0.0% | 0.0% | 0.0% | 0.0% | 0.0% |
| 040131167341 | Yes | 100.0% | 48.1% | 69.0% | 14.3% | 0.0% | 0.1% | 0.0% | 27.0% | 10.6% |
| 040131167351 | Yes | 100.0% | 58.0% | 53.2% | 20.8% | 0.0% | 0.0% | 0.0% | 12.6% | 8.6% |
| 040131167352 | Yes | 100.0% | 26.9% | 66.7% | 10.3% | 16.5% | 0.0% | 0.0% | 32.5% | 13.9% |
| 040131167361 | Yes | 100.0% | 64.2% | 69.6% | 0.6% | 0.0% | 0.0% | 0.0% | 12.4% | 22.8% |
| 040131167362 | Yes | 100.0% | 27.7% | 47.0% | 14.3% | 13.0% | 7.1% | 0.0% | 22.9% | 15.0% |
| 040131167371 | No | 100.0% | 67.0% | 30.2% | 13.1% | 0.0% | 3.6% | 0.0% | 11.7% | 4.7% |
| | Yes | 100.0% | 34.9% | 42.4% | 25.3% | 0.0% | 4.8% | 0.0% | 17.8% | 17.2% |

| GEO ID 040131167381 0 040131167382 0 040131167383 0 040131168001 0 040131168002 0 040131168003 0 040131168004 0 040131168004 0 040131170001 0 040131170002 0 040131170003 0 040131170004 0 040131170005 0 040131170007 0 040131170008 0 040131172009 0 040131172001 0 040131172001 0 040131172001 0 040131172001 0 040131172001 0 040131172001 0 040131172001 0 040131172001 0 040131172001 0 040131172001 0 040131172001 0 040131172001 0 040131173001 0 04013117 | %? No No No No No Yes Yes Yes No Yes No Yes No Yes No Yes No Yes No Yes Yes Yes Yes Yes No No </th <th>Population 100.0% 100.0% 100.0% 0.0% 0.0% 100.0% 100.0% 100.0% 100.0% 100.0% 100.0% 100.0% 100.0% 100.0% 100.0% 100.0% 100.0% 100.0% 100.0% 100.0% 100.0% 100.0% 100.0% 100.0%</th> <th>White 76.1% 76.2% 42.0% 0.0% 41.5% 72.7% 42.4% 85.0% 35.6% 41.4% 63.9% 38.8% 0.0% 16.7% 54.8% 25.7% 7.5% 90.8%</th> <th>Latino 11.2% 17.3% 51.4% 0.0% 0.0% 57.9% 89.0% 86.4% 41.9% 41.9% 47.1% 49.5% 23.6% 37.1% 0.0% 100.0% 93.2% 94.0%</th> <th>Black 9.7% 1.5% 20.9% 0.0% 1.6% 0.0% 1.5% 5.8% 26.4% 25.2% 5.0% 19.2% 0.0% 0.0% 0.0%</th> <th>Indian 0.6% 0.0% 11.5% 0.0% 4.1% 0.0% 1.3% 0.0% 1.3% 0.0% 0.0% 0.0% 0.0% 0.0% 0.0% 0.0% 0.0% 0.0% 0.0% 0.0% 0.0% 0.0% 0.0% 0.0% 0.0%</th> <th>Asian 6.6% 13.9% 6.0% 0.0% 0.0% 0.0% 0.0% 4.2% 6.7% 3.7% 3.7% 0.0% 0.0% 0.0% 0.0%</th> <th>Hawaiian 0.0% 0.0% 0.0% 0.0% 0.0% 0.0% 0.0% 0.0% 0.0% 0.0% 0.0% 0.0% 0.0% 0.0% 0.0%</th> <th>Other 3.4% 3.3% 4.3% 0.0% 0.0% 7.9% 15.5% 9.8% 2.9% 4.9% 5.4% 7.9% 7.5% 0.0% 28.6% 15.2%</th> <th>TwoRaces 3.8% 5.1% 15.3% 0.0% 0.0% 44.5% 11.8% 43.8% 6.3% 27.1% 10.5% 30.8% 0.0% 54.8% 26.2% 61.0%</th> | Population 100.0% 100.0% 100.0% 0.0% 0.0% 100.0% 100.0% 100.0% 100.0% 100.0% 100.0% 100.0% 100.0% 100.0% 100.0% 100.0% 100.0% 100.0% 100.0% 100.0% 100.0% 100.0% 100.0% 100.0% | White 76.1% 76.2% 42.0% 0.0% 41.5% 72.7% 42.4% 85.0% 35.6% 41.4% 63.9% 38.8% 0.0% 16.7% 54.8% 25.7% 7.5% 90.8% | Latino 11.2% 17.3% 51.4% 0.0% 0.0% 57.9% 89.0% 86.4% 41.9% 41.9% 47.1% 49.5% 23.6% 37.1% 0.0% 100.0% 93.2% 94.0% | Black 9.7% 1.5% 20.9% 0.0% 1.6% 0.0% 1.5% 5.8% 26.4% 25.2% 5.0% 19.2% 0.0% 0.0% 0.0% | Indian 0.6% 0.0% 11.5% 0.0% 4.1% 0.0% 1.3% 0.0% 1.3% 0.0% 0.0% 0.0% 0.0% 0.0% 0.0% 0.0% 0.0% 0.0% 0.0% 0.0% 0.0% 0.0% 0.0% 0.0% 0.0% | Asian 6.6% 13.9% 6.0% 0.0% 0.0% 0.0% 0.0% 4.2% 6.7% 3.7% 3.7% 0.0% 0.0% 0.0% 0.0% | Hawaiian 0.0% 0.0% 0.0% 0.0% 0.0% 0.0% 0.0% 0.0% 0.0% 0.0% 0.0% 0.0% 0.0% 0.0% 0.0% | Other 3.4% 3.3% 4.3% 0.0% 0.0% 7.9% 15.5% 9.8% 2.9% 4.9% 5.4% 7.9% 7.5% 0.0% 28.6% 15.2% | TwoRaces 3.8% 5.1% 15.3% 0.0% 0.0% 44.5% 11.8% 43.8% 6.3% 27.1% 10.5% 30.8% 0.0% 54.8% 26.2% 61.0% |
|------------------------------------------------------------------------------------------------------------------------------------------------------------------------------------------------------------------------------------------------------------------------------------------------------------------------------------------------------------------------------------------------------------------------------------------------------------------------------------------------------------------------------------------------------------------------------------------------------------------------------------------------------------------------------------------------------------------------------------------------------------------------------------------------------------------------------------------------------------------------------------------------------------------------------------------------------------------------------------------------------------------------|------------------------------------------------------------------------------------------------------------------------------------------------------------------------------------------------------------------------------------------------------------------------------------------------------------------------------------------------------------------------------------------------------------------------------------------------------------------------------------------------------------------------------------------------------------------------------------------------------------------------------------------------------------------------------------------------------------------------------------------------------------------------------------------------------------------------------------------------------------------------------------------------------------------------------------------------------------------------------------------------------------------------------------------------------------------------------------------------------------------------------------------------------------------------------------------------------------------------------------------------------------------------------------------------------------------------------------------------------------------------------------------------------------------------------------------------------------------------------------------------------------------------------------------------------------------------------------------------------------------------------------------------------------------------------------------------------------------------------------------------------------------------------------------------------------------------------------------------------------------------------------------------------------------------------------------------------------------------------------------------------------------------------------------------------------------------------------------------------------------------------------------------------------------------------------------------------------------------------------------------------------------------------------------------------------------------------------------------------------------------------------------------------------------------------------------------------------------------------------------------------------------------------------------------------------------------------------------------------------------------------------------------------------------------------------------------------------------------------------------------------------|--------------------------------------------------------------------------------------------------------------------------------------------------------------------------------------------------------------------------------------------------------------------------------------------------------------------------------------------------------------------------------------------------------------------------------------------------------|----------------------------------------------------------------------------------------------------------------------------------------------------------------------|-----------------------------------------------------------------------------------------------------------------------------------------------------------------------------------------------------------------------|-----------------------------------------------------------------------------------------------------------------------------------|------------------------------------------------------------------------------------------------------------------------------------------------------------------------------------------------------------------------------------------------------------------------------------------------------------------------------------------------------------------------------------------------|--------------------------------------------------------------------------------------------------------------------------------------------------------------------------------------------------|-------------------------------------------------------------------------------------------------------------------------------------------------------------------------------------------------------------------------------------------|------------------------------------------------------------------------------------------------------------------------------------------|----------------------------------------------------------------------------------------------------------------------------------------------------|
| 040131167382 040131168001 040131168003 040131168004 040131168004 040131168004 040131168004 040131168004 040131168004 040131169001 040131170002 040131170002 040131170002 040131170003 040131172004 040131172005 040131172007 040131172008 040131173001 040131173002 040131173001 040131173002 040131173001 040131173001 040131173002 040131173001 040131173002 040131173001 040131173002 04013117301 04013117301 040132168071 040132168072 | No Yes No Yes Yes Yes Yes No | 100.0% 100.0% 0.0% 100.0% 100.0% 100.0% 100.0% 100.0% 100.0% 100.0% 100.0% 100.0% 100.0% 100.0% 100.0% 100.0% | 76.2% 42.0% 0.0% 41.5% 72.7% 42.4% 85.0% 35.6% 41.4% 63.9% 38.8% 0.0% 16.7% 54.8% 25.7% 7.5% 90.8% | 17.3% 51.4% 0.0% 0.0% 57.9% 89.0% 86.4% 41.9% 47.1% 49.5% 23.6% 37.1% 0.0% 100.0% 93.2% 94.0% 49.8% | 1.5% 20.9% 0.0% 1.6% 0.0% 1.5% 5.8% 26.4% 25.2% 5.0% 19.2% 0.0% 0.0% 0.0% | 0.0% 11.5% 0.0% 4.1% 0.0% 1.3% 0.0% 1.8% 2.3% 9.0% 0.0% 0.0% 0.0% 3.7% | 13.9% 6.0% 0.0% 0.0% 1.1% 0.0% 4.2% 6.7% 3.7% 3.7% 0.0% 0.0% 0.0% | 0.0% 0.0% 0.0% 0.4% 0.0% 0.0% 0.0% 0.0% | 3.3% 4.3% 0.0% 7.9% 15.5% 9.8% 2.9% 4.9% 5.4% 7.9% 7.5% 0.0% 28.6% 15.2% | 5.1% 15.3% 0.0% 0.0% 44.5% 11.8% 43.8% 6.3% 27.1% 10.5% 30.8% 0.0% 54.8% 26.2% |
| 040131167383 040131168001 040131168003 040131168003 040131168004 040131169001 040131169001 040131170002 040131170002 040131170002 040131170003 040131170003 040131170003 040131170003 040131170002 040131172002 040131172003 040131172002 040131172003 040131172003 040131173001 040131173001 040131173002 040131173002 040131173003 040131173002 040131173004 040131173001 040131173005 040131173002 040131173006 040131173002 040132168061 040132168071 040132168071 040132168072 | Yes No Yes Yes Yes No | 100.0% 0.0% 0.0% 100.0% 100.0% 100.0% 100.0% 100.0% 100.0% 100.0% 100.0% 100.0% 100.0% 100.0% 100.0% 100.0% 100.0% | 42.0% 0.0% 41.5% 72.7% 42.4% 85.0% 35.6% 41.4% 63.9% 38.8% 0.0% 16.7% 54.8% 25.7% 7.5% 90.8% | 51.4% 0.0% 0.0% 57.9% 89.0% 86.4% 41.9% 47.1% 49.5% 23.6% 37.1% 0.0% 100.0% 93.2% 94.0% 49.8% | 20.9% 0.0% 1.6% 0.0% 1.5% 5.8% 26.4% 25.2% 5.0% 19.2% 0.0% 0.0% 0.0% | 11.5% 0.0% 4.1% 0.0% 1.3% 0.0% 1.8% 2.3% 9.0% 0.0% 0.0% 0.0% 0.0% 0.0% 0.0% 0.0% 0.0% 0.0% 0.0% 0.0% 0.0% 0.0% 0.0% 0.0% | 6.0% 0.0% 0.0% 0.0% 1.1% 0.0% 4.2% 6.7% 3.7% 3.7% 0.0% 0.0% 0.0% | 0.0% 0.0% 0.4% 0.0% 0.0% 0.0% 1.6% 0.0% 0.0% 0.0% 0.0% | 4.3% 0.0% 7.9% 15.5% 9.8% 2.9% 4.9% 5.4% 7.9% 7.5% 0.0% 28.6% 15.2% | 15.3% 0.0% 0.0% 44.5% 43.8% 6.3% 27.1% 17.4% 10.5% 30.8% 0.0% 54.8% 26.2% |
| 040131168001 040131168002 040131168003 0 040131168004 0 040131169001 0 040131170002 0 040131170002 0 040131170003 0 040131170003 0 040131170003 0 040131170003 0 040131172003 0 040131172003 0 040131172003 0 040131173001 0 040131173002 0 040131173003 0 040131173004 0 040131173005 0 040131173006 0 040132168061 0 040132168071 0 040132168072 0 | No No Yes Yes Yes No Yes No Yes No Yes No Yes No Yes No Yes Yes Yes No | 0.0% 0.0% 100.0% 100.0% 100.0% 100.0% 100.0% 100.0% 100.0% 100.0% 100.0% 100.0% 100.0% 100.0% 100.0% 100.0% 100.0% | 0.0% 0.0% 41.5% 72.7% 42.4% 85.0% 35.6% 41.4% 63.9% 38.8% 0.0% 16.7% 54.8% 25.7% 7.5% 90.8% | 0.0% 0.0% 57.9% 89.0% 41.9% 47.1% 49.5% 23.6% 37.1% 0.0% 100.0% 93.2% 94.0% | 0.0% 0.0% 1.6% 0.0% 5.8% 26.4% 25.2% 5.0% 19.2% 0.0% 0.0% 0.0% | 0.0% 0.0% 4.1% 0.0% 1.3% 0.0% 2.3% 9.0% 0.0% 0.0% 0.0% 3.7% | 0.0% 0.0% 0.0% 1.1% 0.0% 4.2% 6.7% 3.7% 3.7% 0.0% 0.0% | 0.0% 0.4% 0.0% 0.0% 0.0% 1.6% 0.0% 0.0% 0.0% | 0.0% 0.0% 7.9% 9.8% 2.9% 4.9% 5.4% 7.9% 7.5% 0.0% 28.6% 15.2% | 0.0% 0.0% 44.5% 43.8% 6.3% 27.1% 17.4% 10.5% 30.8% 0.0% 54.8% 26.2% |
| 040131168003 9 040131168004 9 040131170001 9 040131170002 9 040131170003 9 040131170003 9 040131170003 9 040131171001 9 040131171002 9 040131172003 9 040131172003 9 040131173001 9 040131173002 9 040131173002 9 040131173002 9 040132168061 9 040132168071 9 040132168072 9 | Yes Yes No Yes Yes No Yes No Yes Yes Yes Yes No No No No No No No | 100.0% 100.0% 100.0% 100.0% 100.0% 100.0% 100.0% 100.0% 100.0% 100.0% 100.0% 100.0% 100.0% 100.0% 100.0% | 41.5% 72.7% 42.4% 85.0% 35.6% 41.4% 63.9% 38.8% 0.0% 16.7% 54.8% 25.7% 7.5% 90.8% | 57.9% 89.0% 86.4% 41.9% 47.1% 49.5% 23.6% 37.1% 0.0% 100.0% 93.2% 94.0% 49.8% | 1.6% 0.0% 1.5% 5.8% 26.4% 25.2% 5.0% 19.2% 0.0% 0.0% 0.0% 0.0% | 4.1% 0.0% 1.3% 0.0% 1.8% 2.3% 9.0% 0.0% 0.0% 0.0% 3.7% | 0.0% 0.0% 1.1% 0.0% 6.7% 3.7% 3.7% 0.0% 0.0% 0.0% | 0.4% 0.0% 0.0% 0.0% 1.6% 0.0% 0.0% 0.0% 0.0% | 7.9% 15.5% 9.8% 2.9% 4.9% 5.4% 7.9% 7.5% 0.0% 28.6% 15.2% | 44.5% 11.8% 43.8% 6.3% 27.1% 17.4% 10.5% 30.8% 0.0% 54.8% 26.2% |
| 040131168004 9 040131170001 9 040131170002 9 040131170003 9 040131170003 9 040131170003 9 040131170003 9 040131171001 9 040131172002 9 040131172003 9 040131172004 9 040131173001 9 040131173002 9 040131173002 9 040132168061 9 040132168071 9 040132168072 9 | Yes No Yes No Yes No Yes No Yes Yes Yes Yes Yes Yes Yes No | 100.0% 100.0% 100.0% 100.0% 100.0% 100.0% 100.0% 100.0% 100.0% 100.0% 100.0% 100.0% 100.0% 100.0% 100.0% 100.0% 100.0% 100.0% 100.0% 100.0% 100.0% | 72.7% 42.4% 85.0% 35.6% 41.4% 63.9% 38.8% 0.0% 16.7% 54.8% 25.7% 7.5% 90.8% | 89.0% 86.4% 41.9% 47.1% 49.5% 23.6% 37.1% 0.0% 100.0% 93.2% 94.0% 49.8% | 0.0% 1.5% 5.8% 26.4% 25.2% 5.0% 19.2% 0.0% 0.0% 0.0% 0.0% | 0.0% 1.3% 0.0% 1.8% 2.3% 9.0% 0.0% 0.0% 0.0% 3.7% | 0.0% 1.1% 0.0% 4.2% 6.7% 3.7% 3.7% 0.0% 0.0% | 0.0% 0.0% 0.0% 1.6% 0.0% 0.0% 0.0% 0.0% | 15.5% 9.8% 2.9% 4.9% 5.4% 7.9% 7.5% 0.0% 28.6% 15.2% | 11.8% 43.8% 6.3% 27.1% 17.4% 10.5% 30.8% 0.0% 54.8% 26.2% |
| 040131169001 9 040131170002 9 040131170003 9 040131170003 9 040131170003 9 040131171001 9 040131172001 9 040131172002 9 040131172003 9 040131172004 9 040131172005 9 040131173001 9 040131173002 9 040132168061 9 040132168071 9 040132168072 9 | Yes No Yes No Yes No Yes Yes Yes Yes Yes Yes Yes No | 100.0% 100.0% 100.0% 100.0% 100.0% 100.0% 100.0% 100.0% 100.0% 100.0% 100.0% 100.0% 100.0% 100.0% 100.0% 100.0% 100.0% 100.0% 100.0% | 42.4% 85.0% 35.6% 41.4% 63.9% 38.8% 0.0% 16.7% 54.8% 25.7% 7.5% 90.8% | 86.4% 41.9% 47.1% 23.6% 37.1% 0.0% 100.0% 93.2% 94.0% 49.8% | 1.5% 5.8% 26.4% 25.2% 5.0% 19.2% 0.0% 0.0% 0.0% 0.0% | 1.3% 0.0% 1.8% 2.3% 9.0% 0.0% 0.0% 0.0% 3.7% | 1.1% 0.0% 4.2% 6.7% 3.7% 3.7% 0.0% 0.0% | 0.0% 0.0% 1.6% 0.0% 0.0% 0.0% 0.0% | 9.8% 2.9% 4.9% 5.4% 7.9% 7.5% 0.0% 28.6% 15.2% | 43.8% 6.3% 27.1% 17.4% 10.5% 30.8% 0.0% 54.8% 26.2% |
| 040131170001 040131170002 040131170003 0 040131171001 0 040131171002 0 040131172001 0 040131172002 0 040131172003 0 040131172003 0 040131172003 0 040131173001 0 040131173002 0 040131173003 0 040131173004 0 040132168061 0 040132168071 0 040132168072 0 | No Yes No Yes No Yes Yes Yes Yes Yes No | 100.0% 100.0% 100.0% 100.0% 100.0% 100.0% 100.0% 100.0% 100.0% 100.0% 100.0% 100.0% 100.0% | 85.0% 35.6% 41.4% 63.9% 38.8% 0.0% 16.7% 54.8% 25.7% 7.5% 90.8% | 41.9% 47.1% 49.5% 23.6% 37.1% 0.0% 100.0% 93.2% 94.0% 49.8% | 5.8% 26.4% 25.2% 5.0% 19.2% 0.0% 0.0% 0.0% | 0.0% 1.8% 2.3% 9.0% 0.0% 0.0% 0.0% 3.7% | 0.0% 4.2% 6.7% 3.7% 0.0% 0.0% 0.0% | 0.0% 0.0% 1.6% 0.0% 0.0% 0.0% 0.0% | 2.9% 4.9% 5.4% 7.9% 7.5% 0.0% 28.6% 15.2% | 6.3% 27.1% 17.4% 10.5% 30.8% 0.0% 54.8% 26.2% |
| 040131170002 9 040131171001 9 040131171002 9 040131172001 9 040131172002 9 040131172003 9 040131172004 9 040131172005 9 040131172001 9 040131173001 9 040131173002 9 040132168061 9 040132168071 9 040132168072 9 | Yes No Yes No Yes Yes Yes Yes No No No No No No | 100.0% 100.0% 100.0% 0.0% 100.0% 100.0% 100.0% 100.0% 100.0% 100.0% 100.0% 100.0% 100.0% 100.0% 100.0% | 35.6% 41.4% 63.9% 38.8% 0.0% 16.7% 54.8% 25.7% 7.5% 90.8% | 47.1% 49.5% 23.6% 37.1% 0.0% 100.0% 93.2% 94.0% 49.8% | 26.4% 25.2% 5.0% 19.2% 0.0% 0.0% 0.0% 0.0% | 1.8% 2.3% 9.0% 0.0% 0.0% 0.0% 3.7% | 4.2% 6.7% 3.7% 3.7% 0.0% 0.0% 0.0% | 0.0% 1.6% 0.0% 0.0% 0.0% 0.0% | 4.9% 5.4% 7.9% 7.5% 0.0% 28.6% 15.2% | 27.1% 17.4% 10.5% 30.8% 0.0% 54.8% 26.2% |
| 040131170003 9 040131171001 9 040131172001 9 040131172002 9 040131172003 9 040131172003 9 040131172003 9 040131172003 9 040131173001 9 040131173002 9 040132168061 9 040132168071 9 040132168072 9 | Yes No Yes Yes Yes Yes Yes No No No No No No | 100.0% 100.0% 0.0% 100.0% 100.0% 100.0% 100.0% 100.0% 100.0% 100.0% 100.0% 100.0% 100.0% | 41.4% 63.9% 38.8% 0.0% 16.7% 54.8% 25.7% 7.5% 90.8% | 49.5% 23.6% 37.1% 0.0% 100.0% 93.2% 94.0% 49.8% | 25.2% 5.0% 19.2% 0.0% 0.0% 0.0% | 2.3% 9.0% 0.0% 0.0% 0.0% 3.7% | 6.7% 3.7% 3.7% 0.0% 0.0% 0.0% | 1.6% 0.0% 0.0% 0.0% 0.0% | 5.4% 7.9% 7.5% 0.0% 28.6% 15.2% | 17.4% 10.5% 30.8% 0.0% 54.8% 26.2% |
| 040131171001 9 040131172002 9 040131172003 9 040131172003 9 040131172003 9 040131172003 9 040131172003 9 040131173001 9 040131173002 9 040132168061 9 040132168071 9 040132168072 9 | No Yes No Yes Yes Yes No No No No No No | 100.0% 100.0% 0.0% 100.0% 100.0% 100.0% 100.0% 100.0% 100.0% 100.0% | 63.9% 38.8% 0.0% 16.7% 54.8% 25.7% 7.5% 90.8% | 23.6% 37.1% 0.0% 100.0% 93.2% 94.0% 49.8% | 5.0% 19.2% 0.0% 0.0% 0.0% | 9.0% 0.0% 0.0% 0.0% 3.7% | 3.7% 3.7% 0.0% 0.0% 0.0% | 0.0% 0.0% 0.0% 0.0% | 7.9% 7.5% 0.0% 28.6% 15.2% | 10.5% 30.8% 0.0% 54.8% 26.2% |
| 040131171002 0 040131172001 0 040131172002 0 040131172003 0 040131172004 0 040131173001 0 040131173002 0 040131173001 0 040131173002 0 040132168061 0 040132168071 0 040132168072 0 | Yes No Yes Yes Yes No No No No No No | 100.0% 0.0% 100.0% 100.0% 100.0% 100.0% 100.0% 100.0% | 38.8% 0.0% 16.7% 54.8% 25.7% 7.5% 90.8% | 37.1% 0.0% 100.0% 93.2% 94.0% 49.8% | 19.2% 0.0% 0.0% 0.0% 0.0% | 0.0% 0.0% 0.0% 3.7% | 3.7% 0.0% 0.0% 0.0% | 0.0% 0.0% 0.0% 0.0% | 7.5% 0.0% 28.6% 15.2% | 30.8% 0.0% 54.8% 26.2% |
| 040131172001 9 040131172002 9 040131172003 9 040131173001 9 040131173002 9 040131173002 9 040131173002 9 040132168061 9 040132168071 9 040132168072 9 | No Yes Yes Yes No No No No No No No | 0.0% 100.0% 100.0% 100.0% 100.0% 100.0% | 0.0% 16.7% 54.8% 25.7% 7.5% 90.8% | 0.0% 100.0% 93.2% 94.0% 49.8% | 0.0% 0.0% 0.0% 0.0% | 0.0% 0.0% 3.7% | 0.0% 0.0% 0.0% | 0.0% 0.0% 0.0% | 0.0% 28.6% 15.2% | 0.0% 54.8% 26.2% |
| 040131172002 0 040131172003 0 040131173001 0 040131173002 0 040131168061 0 040132168062 0 040132168071 0 040132168072 0 | Yes Yes Yes No No No No No No | 100.0% 100.0% 100.0% 100.0% 100.0% 100.0% | 16.7% 54.8% 25.7% 7.5% 90.8% | 100.0% 93.2% 94.0% 49.8% | 0.0% 0.0% 0.0% | 0.0% 3.7% | 0.0% 0.0% | 0.0% 0.0% | 28.6% 15.2% | 54.8% 26.2% |
| 040131172003 040131173001 040131173002 040131173002 040132168061 040132168071 040132168071 040132168072 | Yes Yes No No No No No No | 100.0% 100.0% 100.0% 100.0% 100.0% | 54.8% 25.7% 7.5% 90.8% | 93.2% 94.0% 49.8% | 0.0% 0.0% | 3.7% | 0.0% | 0.0% | 15.2% | 26.2% |
| 040131173001 040131173002 040132168061 040132168062 040132168071 040132168071 | Yes Yes No No No No No | 100.0% 100.0% 100.0% 100.0% 100.0% | 25.7% 7.5% 90.8% | 94.0% 49.8% | 0.0% | | | | | |
| 040131173002 040132168061 040132168062 040132168071 040132168071 040132168072 | Yes No No No No No | 100.0% 100.0% 100.0% 100.0% | 7.5% 90.8% | 49.8% | | | 0.00/ | | | h1.11% |
| 040132168061 040132168062 040132168071 040132168072 | No No No No | 100.0% 100.0% 100.0% | 90.8% | | 12 20/ | 2.8% | 0.0% 0.0% | 0.0% 0.0% | 13.3% 6.3% | 40.1% |
| 040132168062 040132168071 040132168072 | No No No No | 100.0% 100.0% | | 10 20/ | 43.3% 0.0% | 0.0% | 3.7% | 0.0% | 0.5% | 40.1% 5.0% |
| 040132168071 040132168072 | No No No | 100.0% | 04.070 | 10.2% 1.3% | 3.5% | 0.0% | 6.6% | 0.0% | 0.0% | 5.2% |
| 040132168072 | No No | | 95.5% | 4.5% | 0.0% | 0.0% | 0.0% | 0.0% | 0.0% | 3.6% |
| | No | 10010% | 90.6% | 0.0% | 0.0% | 0.0% | 1.7% | 4.3% | 0.0% | 3.4% |
| 040132168073 | | 100.0% | 89.3% | 11.7% | 0.8% | 0.0% | 0.9% | 0.0% | 0.4% | 8.6% |
| 040132168091 | No | 100.0% | 90.0% | 3.3% | 0.0% | 1.2% | 2.7% | 0.0% | 0.0% | 6.1% |
| 040132168092 | No | 100.0% | 71.0% | 2.2% | 0.0% | 0.0% | 22.7% | 0.0% | 6.3% | 0.0% |
| 040132168093 | No | 100.0% | 82.1% | 8.1% | 0.9% | 0.0% | 10.7% | 0.0% | 2.9% | 3.3% |
| 040132168101 | No | 100.0% | 80.7% | 4.9% | 6.0% | 0.0% | 5.9% | 2.0% | 1.6% | 3.9% |
| 040132168131 | No | 100.0% | 76.5% | 7.7% | 0.0% | 0.0% | 9.4% | 0.8% | 4.3% | 8.9% |
| 040132168132 | No | 100.0% | 93.8% | 6.2% | 0.0% | 0.0% | 0.0% | 0.0% | 0.0% | 6.2% |
| 040132168133 | No | 100.0% | 98.0% | 4.4% | 0.0% | 0.0% | 2.0% | 0.0% | 0.0% | 0.0% |
| 040132168134 | No | 100.0% | 94.9% | 3.6% | 0.0% | 0.0% | 0.0% | 0.0% | 0.0% | 5.1% |
| 040132168161 | No | 100.0% | 94.1% | 2.3% | 0.1% | 0.0% | 3.2% | 0.0% | 1.7% | 0.9% |
| 040132168162 | No | 100.0% | 79.4% | 9.3% | 4.6% | 0.0% | 8.3% | 0.0% | 0.6% | 7.1% |
| 040132168163 | No | 100.0% | 85.7% | 12.8% | 0.0% | 1.5% | 5.4% | 0.0% | 6.2% | 1.3% |
| 040132168191 | No | 100.0% | 93.3% | 5.2% | 0.0% | 0.0% | 1.8% | 0.0% | 0.6% | 4.3% |
| 040132168192 | No | 100.0% | 89.2% | 4.5% | 0.3% | 0.1% | 1.1% | 0.0% | 0.0% | 9.4% |
| 040132168193 | No | 100.0% | 73.4% | 1.8% | 21.0% | 0.0% | 3.4% | 0.0% | 0.0% | 2.3% |
| 040132168201 | No | 100.0% | 98.3% | 1.8% | 0.0% | 0.0% | 0.6% | 0.8% | 0.0% | 0.3% |
| 040132168202 | No | 100.0% | 89.0% | 6.1% | 1.8% | 1.8% | 2.5% | 0.0% | 1.9% | 3.0% |
| 040132168203 | No | 100.0% | 89.2% | 8.5% | 0.0% | 0.0% | 0.6% 0.9% | 0.0% | 1.5% | 8.7% |
| 040132168211 040132168212 | No No | 100.0% 100.0% | 97.9% 96.1% | 0.0% | 0.0% | 0.0% | 2.3% | 0.0% | 0.0% | 1.2% |
| 040132168212 | No | 100.0% | 89.0% | 0.1% | 0.0% | 0.0% | 2.3% | 0.0% | 0.0% | 8.0% |
| 040132168213 | No | 100.0% | 97.8% | 2.2% | 0.0% | 0.0% | 0.0% | 0.0% | 2.2% | 0.0% |
| 040132168221 | No | 100.0% | 81.8% | 5.8% | 1.0% | 0.0% | 8.4% | 0.0% | 1.6% | 7.2% |
| 040132168222 | No | 100.0% | 96.1% | 4.0% | 0.0% | 0.0% | 3.3% | 0.0% | 0.0% | 0.6% |
| 040132168223 | No | 100.0% | 94.6% | 1.7% | 0.0% | 0.0% | 4.3% | 0.0% | 0.0% | 1.1% |
| 040132168261 | No | 100.0% | 92.6% | 7.0% | 1.3% | 0.0% | 0.1% | 0.1% | 1.5% | 4.4% |
| 040132168262 | No | 100.0% | 80.4% | 0.6% | 0.0% | 0.0% | 12.7% | 0.0% | 0.0% | 6.9% |
| 040132168263 | No | 100.0% | 94.7% | 4.6% | 0.0% | 0.0% | 4.1% | 1.2% | 0.0% | 0.0% |
| 040132168264 | No | 100.0% | 100.0% | 6.7% | 0.0% | 0.0% | 0.0% | 0.0% | 0.0% | 0.0% |
| 040132168291 | No | 100.0% | 89.4% | 3.6% | 7.1% | 0.0% | 0.0% | 0.0% | 0.0% | 3.5% |
| 040132168292 | No | 100.0% | 86.9% | 10.6% | 8.8% | 0.0% | 3.0% | 0.0% | 0.0% | 1.4% |
| 040132168293 | No | 100.0% | 97.2% | 9.7% | 0.0% | 0.0% | 1.5% | 0.0% | 0.0% | 1.3% |
| 040132168294 | No | 100.0% | 97.6% | 0.0% | 2.4% | 0.0% | 0.0% | 0.0% | 0.0% | 0.0% |
| 040132168301 | No | 100.0% | 66.9% | 25.2% | 0.0% | 0.8% | 9.1% | 0.0% | 5.7% | 17.5% |
| 040132168302 | No | 100.0% | 94.0% | 7.7% | 0.8% | 0.1% | 1.0% | 0.0% | 1.0% | 3.2% |
| 040132168311 | No | 100.0% | 94.0% | 12.6% | 0.5% | 0.0% | 0.9% | 2.5% | 0.0% | 2.2% |
| 040132168312 | No | 100.0% | 91.2% | 1.2% | 0.0% | 0.7% | 4.5% | 0.0% | 0.7% | 3.0% |
| 040132168321 | No | 100.0% | 96.7% | 0.0% | 1.4% | 0.4% | 0.6% | 0.0% | 0.0% | 0.9% |
| 040132168322 040132168331 | No No | 100.0% 100.0% | 97.0% 77.5% | 0.0% | 0.0% 4.3% | 0.0% | 1.6% 13.3% | 0.0% | 0.0% | 1.4% 3.7% |

| | Minority Above Average | Total | 14/1-14 | Hispanic or | Dii | American | A cier | Native | Othe | T.u D |
|------------------------------|---------------------------|------------------|----------------|----------------------|-------|---------------------|---------------------|----------|--------------|---------------|
| GEO ID | %? | Population | White | Latino | Black | Indian | Asian | Hawaiian | Other | TwoRaces |
| 040132168332 | No No | 100.0% 100.0% | 94.4% | 0.0% | 0.0% | 0.0% | 5.6% | 0.0% | 0.0% 5.2% | 0.0% |
| 040132168333 040132168341 | Yes | 100.0% | 85.5% 61.7% | 7.3% 28.2% | 0.0% | 0.0% 0.0% | 9.3% 1.7% | 0.0% | 5.2% | 0.0% 35.7% |
| 040132168341 | No | 100.0% | 67.0% | 3.9% | 27.2% | 0.1% | 1.0% | 0.0% | 0.0% | 4.8% |
| 040132168351 | No | 100.0% | 85.0% | 5.9% | 1.4% | 2.3% | 2.2% | 0.0% | 0.0% | 9.1% |
| 040132168351 | No | 100.0% | 88.8% | 6.7% | 0.0% | 0.2% | 3.4% | 2.7% | 0.0% | 4.9% |
| 040132168361 | No | 100.0% | 83.2% | 7.0% | 0.9% | 0.0% | 5.1% | 0.0% | 1.5% | 9.3% |
| 040132168362 | No | 100.0% | 91.5% | 12.3% | 1.8% | 0.0% | 0.6% | 0.0% | 0.5% | 5.6% |
| 040132168371 | No | 100.0% | 80.3% | 10.3% | 1.8% | 0.0% | 9.3% | 0.0% | 0.0% | 8.6% |
| 040132168372 | No | 100.0% | 74.8% | 5.1% | 8.4% | 0.6% | 6.3% | 0.0% | 5.0% | 5.0% |
| 040132168373 | No | 100.0% | 70.4% | 8.2% | 11.3% | 2.4% | 5.8% | 0.0% | 0.8% | 9.4% |
| 040132168381 | No | 100.0% | 63.1% | 12.4% | 1.1% | 0.0% | 23.3% | 0.0% | 0.0% | 12.4% |
| 040132168382 | No | 100.0% | 64.1% | 5.2% | 0.0% | 0.0% | 28.3% | 0.0% | 0.0% | 7.6% |
| 040132168383 | No | 100.0% | 95.3% | 1.7% | 0.5% | 0.2% | 0.0% | 0.0% | 0.1% | 3.9% |
| 040132168391 | No | 100.0% | 89.1% | 3.2% | 0.0% | 0.1% | 4.1% | 0.0% | 1.7% | 5.1% |
| 040132168392 | No | 100.0% | 78.3% | 9.6% | 3.9% | 0.0% | 7.9% | 0.0% | 1.0% | 8.9% |
| 040132168393 | No | 100.0% | 86.2% | 7.2% | 0.0% | 0.0% | 4.4% | 0.0% | 2.5% | 6.9% |
| 040132168401 | No | 100.0% | 84.6% | 17.7% | 2.8% | 0.0% | 3.4% | 0.0% | 0.2% | 8.9% |
| 040132168402 | No | 100.0% | 95.9% | 2.1% | 1.5% | 0.0% | 0.0% | 0.0% | 0.2% | 2.4% |
| 040132168403 | No | 100.0% | 88.1% | 3.0% | 9.6% | 0.0% | 0.0% | 0.0% | 0.0% | 2.3% |
| 040132168411 | No | 100.0% | 88.2% | 9.8% | 0.0% | 0.0% | 4.6% | 0.0% | 2.5% | 4.6% |
| 040132168412 | No | 100.0% | 86.0% | 14.6% | 0.0% | 0.4% | 3.9% | 0.6% | 1.7% | 7.4% |
| 040132168421 | No | 100.0% | 89.6% | 2.3% | 0.0% | 0.0% | 6.8% | 0.0% | 1.7% | 1.8% |
| 040132168422 | No | 100.0% | 80.1% | 9.3% | 0.0% | 0.0% | 7.8% | 0.0% | 0.4% | 11.8% |
| 040132168431 | No | 100.0% | 90.1% | 0.0% | 0.0% | 0.0% | 9.9% | 0.0% | 0.0% | 0.0% |
| 040132168432 | No | 100.0% | 98.3% | 0.0% | 0.0% | 1.7% | 0.0% | 0.0% | 0.0% | 0.0% |
| 040132168433 | No | 100.0% | 98.6% | 5.2% | 0.0% | 0.0% | 0.5% | 0.0% | 0.4% | 0.5% |
| 040132168441 | No | 100.0% | 84.7% | 5.7% | 0.0% | 0.0% | 11.6% | 0.0% | 0.0% | 3.7% |
| 040132168442 | No | 100.0% 100.0% | 84.2% 76.9% | 11.8% 22.5% | 4.1% | 0.0% | 2.5% 1.5% | 0.0% | 4.7% 9.2% | 4.4% |
| 040132168451 040132168452 | No No | 100.0% | 80.4% | 13.0% | 3.3% | 0.0% | 3.8% | 0.0% | 9.2% | 11.4% |
| 040132168432 | No | 100.0% | 86.0% | 2.3% | 0.3% | 0.0% | 5.8% 6.6% | 0.0% | 0.0% | 7.1% |
| 040132168491 | No | 100.0% | 79.3% | 5.1% | 4.6% | 2.7% | 7.4% | 0.0% | 0.0% | 5.9% |
| 040132168493 | No | 100.0% | 63.8% | 3.4% | 7.8% | 0.0% | 21.8% | 0.0% | 4.5% | 2.1% |
| 040132168494 | No | 100.0% | 86.7% | 12.1% | 0.0% | 0.0% | 0.0% | 0.0% | 1.8% | 11.5% |
| 040132168495 | No | 100.0% | 96.7% | 0.0% | 0.0% | 0.0% | 2.7% | 0.0% | 0.0% | 0.6% |
| 040132168501 | No | 100.0% | 81.2% | 2.9% | 2.8% | 0.0% | 11.2% | 0.0% | 2.9% | 1.9% |
| 040132168502 | No | 100.0% | 80.8% | 17.7% | 10.1% | 0.0% | 0.0% | 0.0% | 2.7% | 6.4% |
| 040132168503 | No | 100.0% | 71.1% | 23.9% | 1.1% | 0.0% | 2.7% | 0.0% | 15.5% | 9.6% |
| 040132168511 | No | 100.0% | 88.0% | 1.0% | 0.0% | 0.0% | 4.9% | 0.0% | 0.0% | 7.2% |
| 040132168512 | No | 100.0% | 86.3% | 2.2% | 0.0% | 2.3% | 1.3% | 0.0% | 1.6% | 8.5% |
| 040132168513 | No | 100.0% | 95.3% | 4.0% | 0.0% | 0.0% | 0.0% | 0.6% | 0.0% | 4.0% |
| 040132168514 | No | 100.0% | 97.2% | 1.5% | 0.0% | 0.0% | 2.8% | 0.0% | 0.0% | 0.0% |
| 040132168521 | No | 100.0% | 87.1% | 6.7% | 11.2% | 0.0% | 0.0% | 0.0% | 1.1% | 0.7% |
| 040132168522 | No | 100.0% | 93.4% | 10.0% | 0.0% | 0.0% | 3.3% | 0.0% | 0.0% | 3.2% |
| 040132168523 | No | 100.0% | 71.6% | 9.6% | 8.1% | 0.0% | 10.9% | 2.2% | 4.8% | 2.4% |
| 040132168531 | No | 100.0% | 82.4% | 12.5% | 1.0% | 0.2% | 13.2% | 0.0% | 0.0% | 3.2% |
| 040132168532 | No | 100.0% | 81.4% | 14.7% | 0.0% | 9.2% | 2.6% | 0.0% | 2.7% | 4.0% |
| 040132168533 | No | 100.0% | 65.9% | 14.3% | 0.6% | 0.0% | 28.2% | 0.0% | 0.6% | 4.7% |
| 040132168534 | No | 100.0% | 73.7% | 25.8% | 6.4% | 0.0% | 15.4% | 0.0% | 0.0% | 4.4% |
| 040132168541 | No | 100.0% | 89.0% | 7.6% | 4.7% | 0.0% | 1.3% | 0.0% | 2.9% | 2.1% |
| 040132168542 | No | 100.0% | 86.1% | 11.5% | 0.9% | 1.4% | 4.0% | 0.0% | 6.5% | 1.2% |
| 040132168551 | No | 100.0% | 96.4% | 0.0% | 0.0% | 0.0% | 2.7% | 0.0% | 0.9% | 0.0% |
| 040132168552 | No | 100.0% | 71.8% | 8.8% | 0.0% | 0.0% | 19.1% | 0.0% | 0.0% | 9.1% |
| 040132168561 | No | 100.0% | 94.9% | 0.1% | 1.7% | 0.0% | 0.0% | 0.0% | 0.0% | 3.4% |
| 040132168562 | No | 100.0% | 95.8% | 0.0% | 0.0% | 0.0% | 0.9% | 0.0% | 0.0% | 3.3% |
| 040132168571 | No | 100.0% | 89.3% | 0.7% | 0.1% | 0.0% | 6.7% | 0.0% | 0.7% | 3.2% |
| 040132168572 | No | 100.0% | 94.0% | 4.4% | 4.7% | 0.0% | 0.0% | 0.0% | 0.0% | 1.3% |
| 040132168573 | No | 100.0% | 90.9% | 6.1% | 3.3% | 0.0% | 5.7% | 0.0% | 0.0% | 0.0% |
| 040132168581 | No | 0.0% | 0.0% | 0.0% | 0.0% | 0.0% | 0.0% | 0.0% | 0.0% | 0.0% |
| 040132168591 | No No | 100.0% 100.0% | 70.3% 89.2% | 20.4% 3.6% | 0.0% | 0.0% | 7.0% | 0.0% | 4.4% 1.3% | 18.3% |

| 050 15 | Minority Above Average | Total | 14/1 ** | Hispanic or | DL | American | A | Native | 01 | T |
|--------------|---------------------------|------------|---------|-------------|-------|--------------|----------|----------|-------|----------|
| GEO ID | %? | Population | White | Latino | Black | Indian | Asian | Hawaiian | Other | TwoRaces |
| 040132168593 | No | 100.0% | 66.5% | 11.0% | 0.0% | 0.0% | 28.9% | 0.0% | 0.8% | 3.8% |
| 040132168601 | No | 100.0% | 72.5% | 7.2% | 4.8% | 0.0% | 14.9% | 0.0% | 0.0% | 7.8% |
| 040132168602 | No | 100.0% | 76.3% | 9.5% | 1.7% | 0.0% | 12.3% | 0.0% | 0.0% | 9.7% |
| 040132168611 | No | 100.0% | 87.9% | 5.5% | 3.7% | 0.0% | 5.6% | 0.0% | 0.0% | 2.8% |
| 040132168612 | No | 100.0% | 80.2% | 7.0% | 0.9% | 0.0% | 5.5% | 0.0% | 2.0% | 11.3% |
| 040132168613 | No | 100.0% | 89.3% | 5.7% | 0.0% | 0.0% | 2.5% | 0.0% | 0.3% | 7.9% |
| 040132169011 | No | 100.0% | 85.9% | 6.6% | 5.2% | 2.9% | 1.1% | 0.0% | 1.1% | 3.9% |
| 040132169012 | No | 100.0% | 82.7% | 4.7% | 0.0% | 9.3% | 4.1% | 0.0% | 0.3% | 3.6% |
| 040132169013 | No | 100.0% | 100.0% | 5.4% | 0.0% | 0.0% | 0.0% | 0.0% | 0.0% | 0.0% |
| 040132169021 | No | 100.0% | 83.8% | 13.6% | 4.2% | 2.8% | 0.5% | 0.0% | 0.7% | 8.0% |
| 040132169022 | No | 100.0% | 89.4% | 7.3% | 1.9% | 0.5% | 0.2% | 0.0% | 2.0% | 6.1% |
| 040132170011 | No | 100.0% | 98.3% | 0.0% | 0.0% | 0.0% | 1.7% | 0.0% | 0.0% | 0.0% |
| 040132170012 | No | 100.0% | 93.2% | 7.9% | 0.0% | 0.0% | 0.0% | 0.0% | 0.0% | 6.8% |
| 040132170013 | No | 100.0% | 90.7% | 1.4% | 0.0% | 0.0% | 3.1% | 2.3% | 1.8% | 2.0% |
| 040132170014 | No | 100.0% | 90.8% | 9.2% | 0.0% | 0.0% | 0.0% | 0.0% | 4.5% | 4.7% |
| 040132170015 | No | 100.0% | 86.8% | 3.9% | 0.2% | 0.0% | 0.0% | 0.0% | 0.0% | 13.0% |
| 040132170016 | No | 100.0% | 51.4% | 15.9% | 5.5% | 0.0% | 27.2% | 0.0% | 15.9% | 0.0% |
| 040132170021 | No | 100.0% | 78.1% | 5.5% | 5.4% | 0.2% | 4.4% | 3.7% | 3.0% | 5.1% |
| 040132170022 | No | 100.0% | 77.1% | 13.9% | 1.3% | 0.0% | 5.2% | 0.9% | 0.0% | 15.6% |
| 040132170023 | No | 100.0% | 88.4% | 5.8% | 0.0% | 0.0% | 5.8% | 0.0% | 3.0% | 2.8% |
| 040132170024 | No | 100.0% | 93.6% | 15.1% | 0.0% | 0.0% | 2.6% | 0.0% | 0.0% | 3.7% |
| 040132171011 | No | 100.0% | 90.0% | 1.1% | 0.0% | 0.0% | 1.1% | 0.0% | 5.4% | 3.5% |
| 040132171012 | No | 100.0% | 71.8% | 21.9% | 5.3% | 1.1% | 0.0% | 0.0% | 1.6% | 20.1% |
| 040132171013 | No | 100.0% | 63.6% | 23.4% | 1.3% | 0.0% | 3.3% | 0.0% | 0.0% | 31.7% |
| 040132171021 | No | 100.0% | 91.9% | 12.1% | 0.0% | 0.0% | 0.6% | 0.0% | 1.7% | 5.8% |
| 040132171022 | No | 100.0% | 82.0% | 15.2% | 2.7% | 0.7% | 0.6% | 0.0% | 2.3% | 11.7% |
| 040132172011 | No | 100.0% | 91.4% | 3.1% | 2.9% | 0.0% | 3.1% | 0.0% | 0.9% | 1.7% |
| 040132172012 | No | 100.0% | 91.0% | 3.4% | 1.1% | 0.0% | 4.0% | 0.0% | 1.6% | 2.4% |
| 040132172031 | No | 100.0% | 78.9% | 15.1% | 0.0% | 3.7% | 4.3% | 0.0% | 0.0% | 13.2% |
| 040132172032 | No | 100.0% | 91.5% | 27.5% | 0.0% | 0.0% | 1.8% | 0.0% | 2.1% | 4.6% |
| 040132172033 | No | 100.0% | 88.7% | 9.4% | 3.3% | 0.0% | 0.7% | 3.5% | 0.0% | 3.8% |
| 040132172034 | No | 100.0% | 80.9% | 13.9% | 1.3% | 6.3% | 5.0% | 0.0% | 0.0% | 6.6% |
| 040132172041 | No | 100.0% | 71.8% | 23.8% | 1.6% | 6.4% | 3.2% | 0.0% | 10.7% | 6.3% |
| 040132172042 | No | 100.0% | 80.8% | 27.1% | 3.0% | 0.0% | 0.0% | 0.0% | 2.9% | 13.4% |
| 040132172043 | No | 100.0% | 93.4% | 5.7% | 1.4% | 0.0% | 0.0% | 0.0% | 0.0% | 5.2% |
| 040132173001 | No | 100.0% | 95.4% | 0.0% | 0.0% | 0.0% | 1.9% | 1.5% | 0.0% | 1.2% |
| 040132173002 | No | 100.0% | 95.1% | 4.9% | 0.0% | 0.0% | 0.0% | 0.0% | 0.0% | 4.9% |
| 040132173003 | No | 100.0% | 84.3% | 13.3% | 0.0% | 0.0% | 1.3% | 4.6% | 1.8% | 8.0% |
| 040132173004 | No | 100.0% | 82.2% | 10.0% | 0.0% | 0.0% | 9.6% | 0.0% | 1.5% | 6.6% |
| 040132174001 | No | 100.0% | 96.8% | 5.6% | 0.0% | 0.0% | 1.7% | 0.0% | 0.0% | 1.5% |
| 040132174002 | No | 100.0% | 86.5% | 11.9% | 0.0% | 1.4% | 0.0% | 0.0% | 10.3% | 1.7% |
| 040132174003 | No | 100.0% | 95.0% | 3.1% | 0.0% | 4.4% | 0.0% | 0.0% | 0.0% | 0.6% |
| 040132174004 | No | 100.0% | 79.8% | 10.6% | 0.7% | 0.0% | 5.4% | 0.0% | 2.4% | 11.6% |
| 040132175011 | No | 100.0% | 78.5% | 17.1% | 2.8% | 0.0% | 0.0% | 0.0% | 3.9% | 14.8% |
| 040132175012 | Yes | 100.0% | 40.2% | 52.2% | 2.5% | 0.0% | 1.1% | 0.0% | 10.5% | 45.7% |
| 040132175013 | Yes | 100.0% | 42.2% | 62.9% | 1.3% | 0.7% | 2.7% | 0.0% | 36.4% | 16.7% |
| 040132175021 | No | 100.0% | 83.7% | 10.9% | 9.0% | 1.6% | 2.7% | 0.0% | 0.0% | 3.0% |
| 040132175022 | No | 100.0% | 72.7% | 7.6% | 3.0% | 0.0% | 1.1% | 2.0% | 4.9% | 16.3% |
| 040132175023 | No | 100.0% | 80.8% | 14.8% | 0.0% | 0.7% | 4.6% | 0.0% | 4.0% | 9.9% |
| 040132176001 | No | 100.0% | 86.5% | 5.2% | 0.0% | 0.0% | 5.7% | 0.0% | 0.5% | 7.3% |
| 040132176002 | No | 100.0% | 75.9% | 18.8% | 0.0% | 0.0% | 6.8% | 0.0% | 12.8% | 4.5% |
| 040132176003 | No | 100.0% | 89.7% | 39.6% | 1.4% | 0.1% | 7.3% | 0.0% | 0.0% | 1.5% |
| 040132170003 | No | 100.0% | 72.8% | 21.8% | 1.4% | 0.1% | 0.6% | 0.0% | 0.0% | 25.3% |
| 040132177001 | No | 100.0% | 88.2% | 17.9% | 0.0% | 0.0% | 0.0% | 0.0% | 0.0% | 11.8% |
| 040132177002 | No | 100.0% | 91.4% | 4.0% | 0.0% | 0.0% | 3.7% | 0.0% | 4.0% | 0.0% |
| 040132177003 | No | 100.0% | 80.3% | 35.9% | 0.0% | 0.0% | 7.0% | 1.9% | 7.5% | 3.3% |
| 040132178001 | No | 100.0% | 71.5% | 16.3% | 4.8% | 0.0% | 5.4% | 0.0% | 2.0% | 16.3% |
| 040132178002 | No | 100.0% | 86.8% | 8.9% | 4.8% | 4.7% | 0.7% | 0.0% | 0.5% | 7.4% |
| 040132178003 | | | 86.9% | 5.7% | 0.0% | 4.7% 0.0% | 5.8% | 0.0% | 0.5% | 5.4% |
| | No | 100.0% | | | | | | | | |
| 040132179001 | No | 100.0% | 82.5% | 8.2% | 2.1% | 0.0% | 4.9% | 0.2% | 1.2% | 9.0% |
| 040132179002 | No | 100.0% | 81.0% | 11.8% | 0.0% | 0.0% | 2.0% | 0.0% | 0.0% | 17.1% |

| | Minority Above Average | Total | | Hispanic or | | American | | Native | | |
|------------------------------|---------------------------|------------------|-----------------------|----------------|---------------------|--------------|---------------------|----------|----------------|----------------------|
| GEO ID | %? | Population | White | Latino | Black | Indian | Asian | Hawaiian | Other | TwoRaces |
| 040132180001 | No | 100.0% | 78.2% | 9.6% | 0.8% | 11.4% | 0.0% | 0.0% | 9.6% | 0.0% |
| 040132180002 | No | 100.0% | 79.4% | 33.1% | 0.0% | 4.8% | 0.0% | 0.0% | 1.9% | 13.8% |
| 040132180003 | No | 100.0% | 90.2% | 7.2% | 1.5% | 5.0% | 3.0% | 0.0% | 0.0% | 0.3% |
| 040132180004 | No | 100.0% | 57.2% | 21.1% | 13.1% | 3.1% | 4.8% | 0.0% | 3.4% | 18.4% |
| 040132181001 | No | 100.0% | 81.6% | 18.4% | 0.0% | 0.0% | 2.3% | 0.8% | 1.1% | 14.2% |
| 040132181002 | No | 100.0% | 72.3% | 22.9% | 1.6% | 0.0% | 3.3% | 0.0% | 6.5% | 16.4% |
| 040132182001 | No | 100.0% | 88.0% | 27.6% | 5.6% | 0.0% | 2.4% | 0.0% | 0.0% | 3.9% |
| 040132182002 | No | 100.0% | 89.6% | 19.6% | 0.0% | 0.0% | 1.8% | 0.0% | 0.0% | 8.7% |
| 040132182003 | Yes | 100.0% | 73.8% | 48.1% | 6.5% | 2.5% | 0.0% | 0.0% | 0.0% | 17.2% |
| 040132182004 | No | 100.0% | 58.1% | 16.5% | 7.7% | 8.2% | 10.3% | 0.0% | 1.3% | 14.4% |
| 040132183001 | No | 100.0% | 85.2% | 8.1% | 0.0% | 1.0% | 6.4% | 0.0% | 0.0% | 7.4% |
| 040132183002 | No | 100.0% | 84.8% | 13.1% | 2.8% | 0.8% | 0.0% | 0.0% | 5.2% | 6.4% |
| 040132183003 | No | 100.0% | 90.2% | 20.0% | 2.7% | 0.0% | 0.0% | 0.0% | 0.0% | 7.1% |
| 040133184001 | Yes | 100.0% | 54.1% | 48.0% | 9.9% | 5.0% | 1.8% | 3.7% | 8.4% | 16.9% |
| 040133184002 | Yes | 100.0% | 46.1% | 17.4% | 0.0% | 0.0% | 21.7% | 0.0% | 4.8% | 27.5% |
| 040133184003 | Yes | 100.0% | 32.6% | 61.7% | 0.0% | 8.4% | 0.0% | 0.0% | 5.5% | 53.5% |
| 040133184004 | Yes | 100.0% | 56.2% | 50.1% | 0.0% | 3.5% | 0.0% | 0.0% | 21.2% | 19.1% |
| 040133184005 | No | 100.0% | 72.3% | 0.0% | 19.8% | 0.0% | 0.0% | 0.0% | 0.0% | 7.9% |
| 040133184006 | No | 100.0% | 84.7% | 0.0% | 0.0% | 0.0% | 15.3% | 0.0% | 0.0% | 0.0% |
| 040133185011 | No | 100.0% | 62.8% | 22.3% | 0.6% | 0.0% | 14.0% | 0.0% | 14.2% | 8.3% |
| 040133185012 | No | 100.0% | 73.0% | 24.8% | 14.2% | 3.3% | 0.0% | 0.0% | 5.1% | 4.4% |
| 040133185013 | No | 100.0% | 93.3% | 4.9% | 0.0% | 0.0% | 1.0% | 0.0% | 0.0% | 5.7% |
| 040133187001 | No | 100.0% | 65.3% | 24.8% | 10.0% | 8.6% | 6.1% | 0.0% | 6.1% | 4.0% |
| 040133187002 | No | 100.0% | 69.4% | 10.5% | 3.6% | 0.5% | 22.6% | 0.4% | 0.5% | 3.0% |
| 040133188001 | No | 100.0% | 64.4% | 12.3% | 15.2% | 3.6% | 9.8% | 0.0% | 2.5% | 4.4% |
| 040133188002 | No | 100.0% | 62.6% | 18.9% | 10.6% | 9.7% | 3.3% | 0.0% | 2.8% | 11.0% |
| 040133188003 | Yes | 100.0% | 37.8% | 7.7% | 28.8% | 2.5% | 8.4% | 0.0% | 0.5% | 22.1% |
| 040133188004 | Yes | 100.0% | 57.5% | 30.6% | 3.4% | 0.0% | 12.3% | 4.6% | 12.1% | 10.1% |
| 040133189001 | No | 100.0% | 63.1% | 26.1% | 5.0% | 1.6% | 16.4% | 0.0% | 0.9% | 13.1% |
| 040133189002 | No | 100.0% | 79.4% | 13.8% | 4.3% | 1.0% | 3.0% | 4.7% | 0.1% | 7.5% |
| 040133189003 | No | 100.0% | 75.0% | 13.1% | 0.0% | 0.3% | 4.1% | 0.0% | 0.0% | 20.7% |
| 040133189004 | No | 100.0% | 71.5% | 11.5% | 10.0% | 2.7% | 1.1% | 0.0% | 2.5% | 12.3% |
| 040133190011 | No | 100.0% | 73.5% | 19.3% | 4.8% | 1.2% | 8.4% | 0.0% | 9.6% | 2.5% |
| 040133190021 | No | 100.0% | 72.6% | 18.3% | 1.7% | 0.9% | 9.2% | 0.0% | 11.3% | 4.2% |
| 040133190022 | No | 100.0% | 80.2% | 17.3% | 7.0% | 0.0% | 3.4% | 0.0% | 1.8% | 7.7% |
| 040133191011 | Yes | 100.0% | 43.2% | 33.7% | 18.3% | 0.1% | 15.3% | 0.0% | 20.6% | 2.6% |
| 040133191012 | No | 100.0% | 58.4% | 14.0% | 1.1% | 1.4% | 27.9% | 0.0% | 6.9% | 4.2% |
| 040133191013 | No | 100.0% | 79.3% | 39.2% | 6.0% | 0.0% | 4.1% | 0.0% | 0.0% | 10.6% |
| 040133191031 | Yes | 100.0% | 43.4% | 16.9% | 4.4% | 0.7% | 47.2% | 0.0% | 1.3% | 2.9% |
| 040133191032 | No | 100.0% | 72.7% | 25.8% | 1.5% | 0.9% | 0.0% | 0.0% | 25.0% | 0.0% |
| 040133191033 | Yes | 100.0% | 44.8% | 25.9% | 6.9% | 4.2% | 21.8% | 0.0% | 16.3% | 6.0% |
| 040133191041 | No | 100.0% | 59.2% | 5.4% | 0.6% | 0.2% | 30.1% | 0.0% | 3.0% | 6.9% |
| 040133191042 | Yes | 100.0% | 37.3% | 33.2% | 8.3% | 5.4% | 19.9% | 0.0% | 7.9% | 21.1% |
| 040133191043 | Yes | 100.0% | 51.5% | 65.1% | 0.0% | 0.0% | 0.0% | 0.0% | 25.6% | 22.9% |
| 040133191044 | Yes | 100.0% | 24.0% | 14.0% | 0.0% | 22.7% | 45.8% | 0.0% | 0.0% | 7.6% |
| 040133192011 040133192012 | Yes | 100.0% | 59.5% | 57.3% | 0.0% | 5.4% | 6.0% | 0.0% | 25.4% | 3.6% |
| | Yes | 100.0% 100.0% | 30.3% 32.5% | 50.4% 30.6% | 2.4% 36.8% | 0.0% 0.6% | 19.7% 2.2% | 0.0% | 20.2% 15.5% | 27.4% 12.3% |
| 040133192013 040133192014 | Yes Yes | 100.0% | 49.5% | 19.3% | 30.8% 1.9% | 12.5% | 15.1% | 0.0% | 15.6% | 5.4% |
| 040133192014 | Yes | 100.0% | 49.3% 50.5% | 21.6% | 8.3% | 12.5% | 13.1% | 0.0% | 2.3% | 19.7% |
| 040133192021 | | 100.0% | 47.2% | 21.8% | 2.2% | 10.9% | 9.5% | 0.0% | | 25.8% |
| 040133192022 | Yes | 100.0% | 73.0% | 48.4% | 4.4% | 0.0% | 9.3% 0.2% | 0.0% | 4.4% 10.1% | 12.3% |
| | Yes | | | | | 0.2% | 21.5% | | | |
| 040133193002 040133194011 | No | 100.0% 100.0% | 67.3% 90.7% | 26.6% 24.2% | 0.0% | 0.2% | 0.0% | 0.0% | 5.4% 4.0% | 5.7% 3.3% |
| 040133194011 | No No | 100.0% | 90.7% | 9.3% | 2.0% | 0.0% | 4.8% | 0.0% | 4.0% | 4.3% |
| 040133194012 040133194013 | Yes | 100.0% | 80.4% 37.7% | 9.3% | 5.0% | 0.0% | 4.8% | 0.0% | 5.5% 0.0% | 4.3% |
| 040133194013 | No | 100.0% | 59.4% | 11.1% | 47.1% 15.8% | 0.0% | 4.9% | 0.0% | 9.0% | 12.9% |
| 040133194014 | No | 100.0% | 59.4% 71.7% | 11.1% | 6.8% | 4.1% | 4.9% | 0.0% | 9.0% | 6.9% |
| 040133194015 | NO | 100.0% | 71.7% | 19.5% | 4.7% | 4.1% | 10.5% | 0.0% | 2.2% | 6.9% |
| | | 100.0% | 75.4% 81.7% | 16.9% | 4.7% | 0.0% | 3.9% | 0.0% | 3.7% | |
| 040133194022 040133194031 | No Yes | 100.0% | 81.7% 31.3% | 19.5% 37.0% | 4.2% 1.8% | 0.0% 6.4% | 3.9% 6.5% | 0.0% | 3.7% 19.9% | 6.6% 34.1% |
| 040133194031 | | 100.0% | | 8.6% | 1.8% | 0.0% | 6.5% 7.4% | 0.0% | 19.9% 1.3% | 34.1% 5.9% |
| 040133194032 | No | 100.0% | 84.3% | 0.0% | 1.270 | 0.0% | 1.4% | 0.0% | 1.5% | 5.9% |

| GEO ID | Minority Above Average %? | Total Population | White | Hispanic or Latino | Black | American Indian | Asian | Native Hawaiian | Other | TwoRaces |
|------------------------------|---------------------------------|-----------------------|-----------------------|-----------------------|---------------------|---------------------|---------------------|--------------------|----------------------|-------------------|
| 040133194033 | No | 100.0% | 75.2% | 8.8% | ыаск 4.5% | 7.0% | Asian 10.9% | nawalian 0.0% | 2.5% | 1 WORACES 0.0% |
| 040133194033 | No | 100.0% | 69.8% | 27.6% | 4.5% | 3.5% | 0.0% | 0.0% | 3.8% | 21.5% |
| 040133194041 | No | 100.0% | 76.4% | 14.3% | 2.7% | 1.4% | 4.9% | 0.0% | 2.8% | 11.8% |
| 040133194042 | No | 100.0% | 82.7% | 13.6% | 0.6% | 0.4% | 3.9% | 0.0% | 6.3% | 6.1% |
| 040133195001 | No | 100.0% | 81.9% | 7.5% | 2.6% | 1.2% | 4.9% | 0.0% | 4.0% | 5.5% |
| 040133195002 | No | 100.0% | 78.3% | 15.7% | 4.1% | 1.5% | 1.5% | 3.0% | 0.0% | 11.7% |
| 040133195003 | Yes | 100.0% | 73.8% | 42.1% | 0.0% | 0.0% | 15.6% | 0.0% | 10.6% | 0.0% |
| 040133195004 | Yes | 100.0% | 62.7% | 28.9% | 7.2% | 2.6% | 3.0% | 1.8% | 2.2% | 20.3% |
| 040133196001 | No | 100.0% | 79.3% | 14.6% | 0.0% | 9.2% | 5.6% | 0.0% | 1.5% | 4.3% |
| 040133196002 | No | 100.0% | 72.0% | 19.7% | 9.9% | 0.0% | 2.2% | 0.0% | 8.1% | 7.9% |
| 040133196003 | No | 100.0% | 77.0% | 32.1% | 0.0% | 1.0% | 3.5% | 0.0% | 1.9% | 16.6% |
| 040133196004 | No | 100.0% | 70.5% | 23.9% | 7.2% | 0.0% | 9.1% | 0.0% | 5.4% | 7.7% |
| 040133197051 | Yes | 100.0% | 52.6% | 24.9% | 18.4% | 10.4% | 3.9% | 0.0% | 8.7% | 6.1% |
| 040133197052 | No | 100.0% | 66.0% | 28.1% | 0.5% | 1.9% | 3.4% | 4.7% | 7.4% | 16.0% |
| 040133197053 | Yes | 100.0% | 40.2% | 54.4% | 0.0% | 1.1% | 0.4% | 0.0% | 22.3% | 36.0% |
| 040133197061 | Yes | 100.0% | 53.3% | 84.5% | 2.6% | 2.2% | 1.2% | 0.0% | 33.8% | 6.9% |
| 040133197062 | Yes | 100.0% | 64.5% | 32.2% | 0.6% | 4.1% | 24.7% | 0.0% | 1.9% | 4.2% |
| 040133197063 | Yes | 100.0% | 49.1% | 37.3% | 13.8% | 1.0% | 2.3% | 4.3% | 16.5% | 13.1% |
| 040133197071 | No | 0.0% | 0.0% | 0.0% | 0.0% | 0.0% | 0.0% | 0.0% | 0.0% | 0.0% |
| 040133197081 | No | 100.0% | 74.4% | 20.3% | 10.0% | 1.8% | 3.0% | 1.9% | 7.1% | 1.9% |
| 040133197082 | No | 100.0% | 80.3% | 15.3% | 6.2% | 0.6% | 0.0% | 0.0% | 1.7% | 11.2% |
| 040133197083 | Yes | 100.0% | 58.5% | 38.4% | 17.2% | 0.0% 0.0% | 1.5% | 3.2% | 2.7% | 17.0% |
| 040133197091 040133197101 | No | 0.0% 100.0% | 0.0% | 0.0% 29.1% | 0.0% 5.1% | 0.0% 7.1% | 0.0% 5.4% | 0.0% 1.2% | 0.0% 10.9% | 0.0% |
| 040133197101 | Yes Yes | 100.0% | 51.8% 46.7% | 56.0% | 5.1% 10.7% | 22.8% | 5.4% 2.8% | 0.0% | 10.9% | 18.5% 15.5% |
| 040133198011 | Yes | 100.0% | 46.7% | 50.2% | 0.0% | 0.0% | 2.8% 3.5% | 0.0% | 50.2% | 13.5% |
| 040133198012 | No | 100.0% | 43.1% 57.0% | 18.2% | 10.3% | 8.9% | 15.1% | 0.0% | 0.0% | 8.6% |
| 040133198013 | No | 100.0% | 83.1% | 23.1% | 5.5% | 1.3% | 0.0% | 0.0% | 4.6% | 5.5% |
| 040133198022 | Yes | 100.0% | 34.7% | 28.3% | 40.0% | 0.0% | 4.0% | 0.0% | 14.4% | 6.8% |
| 040133198023 | No | 100.0% | 72.6% | 11.5% | 0.0% | 0.0% | 12.9% | 0.0% | 3.4% | 11.2% |
| 040133199021 | No | 100.0% | 71.8% | 20.7% | 0.2% | 0.0% | 15.4% | 0.0% | 2.6% | 10.1% |
| 040133199022 | Yes | 100.0% | 57.3% | 25.3% | 19.5% | 0.0% | 1.5% | 0.0% | 7.7% | 13.9% |
| 040133199031 | No | 100.0% | 76.3% | 24.8% | 0.0% | 0.0% | 7.4% | 0.0% | 7.5% | 8.9% |
| 040133199032 | No | 100.0% | 68.8% | 7.7% | 9.9% | 0.0% | 14.4% | 0.0% | 0.7% | 6.1% |
| 040133199033 | No | 100.0% | 69.5% | 30.7% | 6.9% | 0.0% | 0.0% | 0.0% | 7.1% | 16.5% |
| 040133199034 | No | 100.0% | 94.6% | 2.3% | 0.0% | 1.4% | 2.8% | 0.0% | 0.0% | 1.2% |
| 040133199041 | No | 100.0% | 72.0% | 22.4% | 3.0% | 0.3% | 1.4% | 1.0% | 5.9% | 16.4% |
| 040133199042 | No | 100.0% | 73.6% | 17.2% | 6.1% | 0.4% | 2.6% | 0.0% | 11.4% | 5.9% |
| 040133199043 | No | 100.0% | 72.9% | 13.9% | 1.1% | 1.9% | 7.7% | 0.0% | 4.8% | 11.6% |
| 040133199051 | No | 100.0% | 93.0% | 7.3% | 0.0% | 0.0% | 0.4% | 0.0% | 2.5% | 4.1% |
| 040133199052 | No | 100.0% | 77.9% | 31.1% | 2.6% | 0.0% | 3.8% | 0.0% | 4.6% | 11.0% |
| 040133199053 | Yes | 100.0% | <mark>68.5%</mark> | 39.0% | 0.0% | 0.0% | 0.0% | 0.0% | 16.1% | 15.4% |
| 040133199054 | No | 100.0% | 84.3% | 10.9% | 0.0% | 0.0% | 7.2% | 0.0% | 0.0% | 8.5% |
| 040133199061 | No | 100.0% | 70.7% | 11.1% | 10.7% | 10.1% | 1.5% | 0.0% | 1.0% | 6.0% |
| 040133199062 | No | 100.0% | 70.3% | 12.6% | 0.9% | 0.0% | 18.8% | 0.0% | 3.1% | 6.9% |
| 040133199071 | No | 100.0% | 87.9% | 13.1% | 2.9% | 0.0% | 0.0% | 2.3% | 1.2% | 5.7% |
| 040133199072 | No | 100.0% | 67.2% | 23.1% | 2.3% | 3.4% | 4.2% | 0.5% | 6.7% | 15.6% |
| 040133199081 | Yes | 100.0% | 49.8% | | 12.9% | 0.8% | 6.0% | 0.0% | 10.4% | 20.1% |
| 040133199091 | No | 100.0% 100.0% | 82.9% 76.6% | 15.7% 6.1% | 0.9% | 0.3% | 1.4% 18.2% | 0.0% | 5.4% 0.0% | 9.1% |
| 040133199101 040133199102 | No | | 56.2% | 6.1% 16.1% | 2.0% 7.7% | 0.5% | 23.8% | 0.0% | 3.3% | 2.6% 8.9% |
| 040133199102 | No No | 100.0% 100.0% | 73.0% | 15.8% | 1.3% | 0.0% | 11.3% | 0.0% | 5.5% | 8.9% |
| 040133199103 040133200011 | Yes | 100.0% | 43.7% | 26.4% | 1.3% | 2.9% | 11.3% | 0.0% | 5.5% | 14.2% |
| 040133200011 | Yes | 100.0% | 17.4% | | 14.4% | 0.0% | 44.8% | 1.1% | 0.0% | 22.3% |
| 040133200013 | Yes | 100.0% | 42.3% | 53.0% | 20.5% | 16.3% | 2.6% | 0.0% | 6.3% | 12.1% |
| 040133200013 | Yes | 100.0% | 24.1% | 29.8% | 5.3% | 3.3% | 25.2% | 9.6% | 7.4% | 25.1% |
| 040133200015 | Yes | 100.0% | 24.1% | 34.4% | 29.0% | 9.1% | 3.5% | 0.0% | 20.4% | 16.5% |
| 040133200021 | Yes | 100.0% | 48.2% | 90.3% | 1.1% | 3.8% | 3.8% | 0.0% | 25.8% | 17.3% |
| 040133200022 | Yes | 100.0% | 27.6% | 88.1% | 0.0% | 39.8% | 0.0% | 0.0% | 18.9% | 13.7% |
| 040133200022 | Yes | 100.0% | 19.5% | 43.3% | 0.0% | 61.9% | 0.0% | 1.0% | 9.9% | 7.7% |
| 040133200023 | Yes | 100.0% | 30.1% | 73.0% | 3.7% | 35.9% | 0.0% | 0.0% | 13.4% | 16.9% |
| 040133200071 | No | 100.0% | 52.2% | | 0.0% | 0.0% | 16.7% | 0.0% | 3.0% | 28.1% |
| | | | 2 = . = / 0 | | 2.270 | | /0 | | 2.270 | /0 |

| | Minority Above Average | Total | | Hispanic or | | American | | Native | | |
|--------------|---------------------------|------------|--------------------|-------------|--------------|----------|-------------|---------------|-------|----------|
| GEO ID | %? | Population | White | Latino | Black | Indian | Asian | Hawaiian | Other | TwoRaces |
| 040133200072 | Yes | 100.0% | 30.1% | 24.1% | 19.1% | 0.0% | 19.5% | 3.9% | 9.8% | 17.7% |
| 040133200073 | Yes | 100.0% | <mark>66.0%</mark> | 38.0% | 16.8% | 0.4% | 4.4% | 0.0% | 6.1% | 6.3% |
| 040133200074 | No | 100.0% | 71.6% | 9.7% | 6.3% | 11.2% | 3.5% | 0.0% | 3.3% | 4.2% |
| 040133201001 | No | 100.0% | 65.5% | 17.0% | 0.6% | 6.4% | 10.1% | 0.0% | 3.5% | 13.9% |
| 040133201002 | No | 100.0% | 62.9% | 20.5% | 10.1% | 0.0% | 4.8% | 0.0% | 3.3% | 18.9% |
| 040134201041 | No | 100.0% | 89.0% | 4.6% | 0.2% | 0.1% | 0.5% | 0.0% | 1.7% | 8.5% |
| 040134201042 | No | 100.0% | 90.6% | 9.4% | 0.0% | 0.0% | 0.0% | 0.0% | 3.8% | 5.5% |
| 040134201043 | No | 100.0% | 97.1% | 0.0% | 0.0% | 0.0% | 2.2% | 0.0% | 0.0% | 0.6% |
| 040134201051 | No | 100.0% | 94.1% | 9.8% | 0.0% | 0.0% | 1.4% | 0.0% | 0.2% | 4.3% |
| 040134201052 | No | 100.0% | 79.7% | 11.7% | 0.0% | 0.0% | 4.2% | 0.0% | 2.4% | 13.8% |
| 040134201053 | No | 100.0% | 95.4% | 19.7% | 1.1% | 0.0% | 0.0% | 0.0% | 0.0% | 3.5% |
| 040134201054 | No | 100.0% | 95.1% | 2.2% | 1.1% | 2.4% | 0.0% | 0.0% | 0.0% | 1.4% |
| 040134201071 | No | 100.0% | 76.2% | 5.6% | 2.1% | 0.0% | 19.8% | 0.0% | 0.0% | 1.9% |
| 040134201072 | No | 100.0% | 95.9% | 13.6% | 0.3% | 0.0% | 2.7% | 0.0% | 0.2% | 0.8% |
| 040134201073 | No | 100.0% | 94.7% | 3.5% | 0.0% | 0.0% | 1.2% | 0.0% | 0.6% | 3.5% |
| 040134201081 | No | 100.0% | 87.6% | 9.8% | 0.3% | 0.5% | 2.3% | 0.0% | 0.8% | 8.5% |
| 040134201091 | No | 100.0% | 89.4% | 5.2% | 0.0% | 0.0% | 4.3% | 0.0% | 1.7% | 4.6% |
| 040134201092 | No | 100.0% | 94.3% | 8.2% | 0.0% | 0.0% | 0.0% | 0.0% | 4.5% | 1.2% |
| 040134201093 | No | 100.0% | 84.9% | 12.9% | 4.0% | 0.0% | 4.6% | 0.0% | 0.3% | 6.2% |
| 040134201101 | No | 100.0% | 89.8% | 5.8% | 2.5% | 1.9% | 1.7% | 1.0% | 0.0% | 3.1% |
| 040134201102 | No | 100.0% | 79.4% | 16.9% | 0.0% | 0.6% | 2.6% | 0.0% | 1.8% | 15.7% |
| 040134201111 | No | 100.0% | 86.9% | 18.0% | 0.0% | 0.0% | 1.3% | 0.0% | 0.7% | 11.0% |
| 040134201112 | No | 100.0% | 100.0% | 20.1% | 0.0% | 0.0% | 0.0% | 0.0% | 0.0% | 0.0% |
| 040134201113 | Yes | 100.0% | 70.6% | 51.4% | 0.0% | 0.0% | 0.0% | 0.0% | 17.9% | 11.5% |
| 040134201121 | No | 100.0% | 86.9% | 14.9% | 0.0% | 0.0% | 0.0% | 0.0% | 5.2% | 7.9% |
| 040134201122 | No | 100.0% | 87.3% | 11.3% | 0.8% | 0.0% | 2.6% | 0.0% | 2.8% | 6.6% |
| 040134201131 | No | 100.0% | 88.3% | 14.2% | 3.0% | 0.7% | 0.0% | 0.0% | 3.0% | 5.0% |
| 040134201132 | No | 100.0% | 74.4% | 37.2% | 13.6% | 0.0% | 0.0% | 0.0% | 0.0% | 12.0% |
| 040134201141 | Yes | 100.0% | 57.9% | 43.3% | 0.5% | 1.0% | 1.7% | 0.0% | 18.1% | 20.8% |
| 040134201142 | No | 100.0% | 92.6% | 33.9% | 0.0% | 1.7% | 0.0% | 0.0% | 3.5% | 2.1% |
| 040134201143 | No | 100.0% | 83.3% | 16.7% | 0.0% | 0.0% | 0.0% | 0.0% | 16.7% | 0.0% |
| 040134201144 | No | 100.0% | 84.2% | 23.0% | 0.0% | 0.0% | 0.0% | 0.0% | 15.8% | 0.0% |
| 040134201144 | No | 100.0% | 78.6% | 25.6% | 4.1% | 0.9% | 5.2% | 0.0% | 8.8% | 2.5% |
| 040134201152 | No | 100.0% | 78.0% | 23.0% | 4.1% | 1.0% | 0.9% | 0.0% | 7.0% | 1.9% |
| 040134201152 | No | 100.0% | 97.5% | 3.3% | 0.0% | 0.0% | 0.9% | 0.0% | 0.0% | 2.5% |
| | | | 97.5% | 3.9% | 0.0% | | 0.0% | 0.0% | 2.0% | |
| 040134201161 | No | 100.0% | | | | 0.0% | | | | 0.4% |
| 040134201162 | No | 100.0% | 78.1% | 14.0% | 0.0% | 2.2% | 4.2% | 0.0% | 14.9% | 0.5% |
| 040134201163 | No | 100.0% | 90.1% | 13.3% | 2.1% | 0.0% | 0.0% | 0.0% | 2.6% | 5.2% |
| 040134202021 | No | 100.0% | 91.7% | 8.2% | 5.0% | 0.1% | 1.3% | 0.0% | 0.0% | 1.8% |
| 040134202022 | No | 100.0% | 77.4% | 16.7% | 7.1% | 0.0% | 0.9% | 0.0% | 0.0% | 14.5% |
| 040134202023 | No | 100.0% | 76.8% | 16.9% | 0.0% | 11.6% | 0.7% | 0.0% | 0.0% | 10.8% |
| 040134202061 | No | 100.0% | 82.1% | 15.7% | 1.6% | 0.0% | 2.7% | 0.0% | 6.4% | 7.3% |
| 040134202062 | No | 100.0% | 95.9% | 0.0% | 4.1% | 0.0% | 0.0% | 0.0% | 0.0% | 0.0% |
| 040134202063 | No | 100.0% | 92.7% | 6.0% | 0.0% | 0.1% | 0.0% | 0.0% | 0.4% | 6.8% |
| 040134202071 | No | 100.0% | 95.1% | 4.2% | 1.4% | 0.0% | 2.7% | 0.0% | 0.8% | 0.0% |
| 040134202072 | No | 100.0% | 87.4% | 10.2% | 0.0% | 0.0% | 1.8% | 0.0% | 0.0% | 10.8% |
| 040134202081 | No | 100.0% | 69.8% | 28.8% | 0.0% | 0.0% | 4.6% | 0.0% | 1.7% | 23.8% |
| 040134202082 | No | 100.0% | 85.8% | 18.6% | 4.1% | 0.1% | 2.4% | 0.0% | 0.4% | 7.2% |
| 040134202083 | No | 100.0% | 66.9% | 17.8% | 12.3% | 0.3% | 0.6% | 0.0% | 2.8% | 17.0% |
| 040134202091 | No | 100.0% | 86.4% | 13.2% | 3.8% | 0.0% | 0.0% | 0.0% | 0.0% | 9.8% |
| 040134202092 | No | 100.0% | 93.7% | 6.9% | 2.1% | 0.0% | 1.5% | 0.0% | 0.0% | 2.8% |
| 040134202093 | No | 100.0% | 85.6% | 12.4% | 5.3% | 0.0% | 0.0% | 0.0% | 0.0% | 9.1% |
| 040134202101 | No | 100.0% | 95.8% | 4.7% | 0.0% | 0.7% | 0.0% | 0.0% | 1.3% | 2.1% |
| 040134202102 | No | 100.0% | 90.0% | 7.9% | 0.0% | 0.0% | 0.4% | 0.0% | 7.5% | 2.0% |
| 040134202103 | No | 100.0% | 80.3% | 16.5% | 0.4% | 0.0% | 0.0% | 0.0% | 3.4% | 15.9% |
| 040134202104 | Yes | 100.0% | 50.6% | 18.2% | 5.3% | 4.1% | 12.3% | 1 2.5% | 0.5% | 14.5% |
| 040134202111 | No | 100.0% | 87.2% | 12.7% | 3.3% | 0.5% | 1.9% | 0.0% | 1.5% | 5.5% |
| 040134202112 | No | 100.0% | 77.8% | 14.7% | 0.0% | 2.5% | 8.9% | 0.0% | 2.3% | 8.5% |
| 040134202121 | No | 100.0% | 64.3% | 26.0% | 3.0% | 0.0% | 3.9% | 0.0% | 21.6% | 7.1% |
| 040134202122 | No | 100.0% | 88.4% | 5.0% | 1.2% | 0.0% | 2.3% | 0.0% | 1.1% | 7.0% |
| 040134202131 | No | 100.0% | 96.1% | 2.9% | 0.0% | 0.0% | 1.3% | 0.3% | 0.4% | 1.9% |
| 040134202141 | No | 100.0% | 70.8% | 6.0% | 1.8% | 0.1% | 18.3% | 0.0% | 0.0% | 9.0% |

| | Minority Above Average | Total | hard to a | Hispanic or | | American | | Native | | |
|------------------------------|---------------------------|------------------|----------------|----------------|--------------|--------------|---------------------|----------|----------------------|---------------|
| GEO ID | %? | Population | White | Latino | Black | Indian | Asian | Hawaiian | Other | TwoRaces |
| 040134202142 | No | 100.0% | 72.7% | 18.7% | 15.9% | 0.0% | 0.0% | 0.0% | 7.4% | 4.0% |
| 040134202143 | No | 100.0% 100.0% | 77.6% | 25.8% 33.0% | 3.4% | 0.0% 0.0% | 0.0% 0.0% | 0.0% | 0.0% 11.6% | 19.0% |
| 040134202144 | Yes | | 60.5% | 25.8% | 0.0% | | | | | 27.9% |
| 040134202151 040134202161 | No No | 100.0% 100.0% | 71.5% 90.5% | 12.6% | 3.2% 1.1% | 0.4% | 2.4% 0.9% | 0.0% | 5.6% 0.0% | 16.9% 7.5% |
| 040134202161 | No | 100.0% | 76.8% | 24.6% | 5.6% | 0.0% | 0.9% | 0.0% | 0.0% | 17.6% |
| 040134202162 | No | 100.0% | 92.4% | 7.1% | 1.1% | 2.4% | 0.0% | 0.0% | 1.0% | 3.2% |
| 040134202103 | No | 100.0% | 82.7% | 8.2% | 0.0% | 0.1% | 11.0% | 0.0% | 0.4% | 5.8% |
| 040134203021 | No | 100.0% | 89.5% | 2.0% | 0.0% | 6.1% | 3.7% | 0.0% | 0.4% | 0.8% |
| 040134203022 | No | 100.0% | 65.6% | 2.0% | 2.6% | 9.7% | 3.1% | 0.0% | 4.0% | 14.9% |
| 040134203022 | No | 100.0% | 92.5% | 6.0% | 0.6% | 0.0% | 1.1% | 2.2% | 2.7% | 14.5% |
| 040134203023 | No | 100.0% | 66.9% | 29.0% | 0.0% | 0.0% | 1.1% | 0.0% | 9.5% | 22.5% |
| 040134203032 | No | 100.0% | 87.1% | 14.7% | 0.0% | 0.3% | 1.1% | 0.0% | 4.6% | 6.3% |
| 040134203032 | No | 100.0% | 89.8% | 3.2% | 0.3% | 0.0% | 3.6% | 0.0% | 4.0% | 6.3% |
| 040134204011 | Yes | 100.0% | 65.9% | 46.4% | 5.5% | 2.9% | 0.0% | 0.0% | 20.5% | 5.2% |
| 040134204012 | Yes | 100.0% | 59.0% | 44.9% | 5.7% | 7.2% | 2.2% | 0.0% | 3.4% | 22.5% |
| 040134204013 | Yes | 100.0% | 45.7% | 60.6% | 1.8% | 6.1% | 0.0% | 0.0% | 44.3% | 2.1% |
| 040134204021 | No | 100.0% | 97.4% | 26.0% | 0.0% | 0.1% | 1.0% | 0.0% | 1.4% | 0.0% |
| 040134204022 | No | 100.0% | 81.9% | 3.4% | 4.8% | 3.4% | 3.3% | 0.0% | 0.0% | 6.5% |
| 040134204023 | No | 100.0% | 100.0% | 5.5% | 0.0% | 0.0% | 0.0% | 0.0% | 0.0% | 0.0% |
| 040134204024 | No | 100.0% | 77.9% | 8.1% | 0.5% | 0.0% | 2.3% | 0.0% | 0.0% | 19.3% |
| 040134205031 | Yes | 100.0% | 24.9% | 57.1% | 15.8% | 12.6% | 1.4% | 0.0% | 0.6% | 44.8% |
| 040134205032 | Yes | 100.0% | 66.9% | 36.7% | 15.3% | 2.4% | 1.4% | 0.0% | 11.5% | 2.4% |
| 040134205041 | No | 100.0% | 76.8% | 27.0% | 10.4% | 4.3% | 0.0% | 2.3% | 4.7% | 1.5% |
| 040134205042 | No | 100.0% | 71.8% | 28.0% | 0.4% | 0.6% | 13.0% | 0.0% | 2.5% | 11.8% |
| 040134205051 | Yes | 100.0% | 42.9% | 49.9% | 2.3% | 12.7% | 0.0% | 0.0% | 3.6% | 38.6% |
| 040134205052 | Yes | 100.0% | 70.7% | 51.7% | 0.1% | 16.1% | 0.0% | 0.0% | 6.6% | 6.5% |
| 040134205061 | Yes | 100.0% | 53.9% | 31.1% | 8.6% | 0.9% | 2.5% | 0.0% | 12.7% | 21.4% |
| 040134205062 | Yes | 100.0% | 46.1% | 30.6% | 22.3% | 1.3% | 9.7% | 0.0% | 15.3% | 5.3% |
| 040134206021 | No | 100.0% | 81.4% | 38.5% | 0.0% | 0.0% | 0.0% | 0.0% | 1.0% | 17.7% |
| 040134206022 | No | 100.0% | 87.0% | 16.5% | 1.2% | 0.7% | 0.0% | 0.0% | 7.3% | 3.8% |
| 040134206023 | No | 100.0% | 71.4% | 15.7% | 10.0% | 1.4% | 2.0% | 1.7% | 4.7% | 8.8% |
| 040134206031 | No | 100.0% | 69.4% | 4.8% | 15.1% | 1.9% | 0.0% | 0.0% | 0.0% | 13.6% |
| 040134206032 | No | 100.0% | 67.1% | 6.7% | 0.0% | 22.5% | 0.0% | 0.0% | 1.7% | 8.7% |
| 040134206041 | No | 100.0% | 90.2% | 7.3% | 1.6% | 3.1% | 1.0% | 0.0% | 1.5% | 2.6% |
| 040134206042 | No | 100.0% | 84.3% | 19.2% | 0.1% | 1.8% | 0.7% | 0.0% | 2.2% | 10.9% |
| 040134207041 | No | 100.0% | 84.3% | 19.0% | 6.1% | 0.5% | 0.0% | 0.0% | 2.6% | 6.5% |
| 040134207042 | No | 100.0% | 84.9% | 16.1% | 3.7% | 0.0% | 2.3% | 0.0% | 3.4% | 5.6% |
| 040134207043 | No | 100.0% | 79.1% | 12.0% | 1.0% | 1.1% | 0.0% | 0.0% | 6.7% | 12.1% |
| 040134207051 | No | 100.0% | 82.9% | 19.3% | 0.0% | 0.0% | 5.7% | 0.0% | 6.2% | 5.2% |
| 040134207052 | No | 100.0% | 89.8% | 3.5% | 0.0% | 0.0% | 6.2% | 0.0% | 1.4% | 2.6% |
| 040134207061 | No | 100.0% | 71.5% | 18.9% | 0.9% | 0.0% | 1.5% | 2.0% | 9.5% | 14.5% |
| 040134207062 | No | 100.0% | 75.8% | 19.7% | 0.0% | 0.0% | 3.8% | 0.0% | 12.6% | 7.8% |
| 040134207063 | No | 100.0% | 79.7% | 12.5% | 4.0% | 0.0% | 3.2% | 0.0% | 0.0% | 13.1% |
| 040134207071 | No | 100.0% | 99.0% | 0.0% | 0.0% | 0.0% | 0.0% | 0.0% | 0.0% | 1.0% |
| 040134207072 | Yes | 100.0% | 69.3% | 36.3% | 5.3% | 0.0% | 0.0% | 0.0% | 4.2% | 21.2% |
| 040134207081 | No | 100.0% | 100.0% | 0.0% | 0.0% | 0.0% | 0.0% | 0.0% | 0.0% | 0.0% |
| 040134207082 | No | 100.0% | 100.0% | 0.0% | 0.0% | 0.0% | 0.0% | 0.0% | 0.0% | 0.0% |
| 040134207083 | No | 100.0% | 81.7% | 17.0% | 5.1% | 0.8% | 0.0% | 0.0% | 1.7% | 10.7% |
| 040134207091 | No | 100.0% | 73.8% | 21.3% | 10.6% | 2.1% | 0.8% | 0.0% | 2.7% | 10.0% |
| 040134207092 | No | 100.0% | 99.1% | 1.3% | 0.0% | 0.0% | 0.9% | 0.0% | 0.0% | 0.0% |
| 040134207093 | No | 100.0% | 89.1% | 4.5% | 1.4% | 0.0% | 0.0% | 0.0% | 3.0% | 6.5% |
| 040134207101 | No | 100.0% | 86.3% | 11.2% | 1.0% | 2.9% | 2.9% | 0.0% | 0.8% | 6.1% |
| 040134207102 | Yes | 100.0% | 67.3% | 32.4% | 8.5% | 1.9% | 1.5% | 0.0% | 17.7% | 3.1% |
| 040134207103 | No | 100.0% | 77.2% | 41.3% | 4.2% | 3.4% | 0.8% | 0.0% | 0.6% | 13.9% |
| 040134208001 | No | 100.0% | 74.9% | 26.2% | 5.5% | 0.0% | 0.0% | 0.0% | 11.7% | 7.9% |
| 040134208002 | No | 100.0% | 74.9% | 28.1% | 10.1% | 0.0% | 0.0% | 0.0% | 5.4% | 9.6% |
| 040134208003 | Yes | 100.0% | 48.2% | 36.9% | 5.9% | 11.7% | 7.8% | 0.0% | 2.2% | 24.2% |
| 040134208004 | No | 100.0% | 92.0% | 7.0% | 2.1% | 0.7% | 0.0% | 0.0% | 0.0% | 5.1% |
| 040134209011 | Yes | 100.0% | 66.1% | 33.0% | 12.6% | 2.2% | 1.8% | 5.4% | 0.5% | 11.6% |
| 040134209012 | Yes | 100.0% | 59.9% | 27.6% | 10.1% | 11.3% | 1.1% | 0.0% | 5.5% | 12.1% |
| 040134209021 | No | 100.0% | 80.7% | 23.2% | 0.3% | 1.0% | 0.3% | 0.0% | 5.5% | 12.2% |

| GEO ID | Minority Above Average %? | Total Population | White | Hispanic or Latino | Black | American Indian | Asian | Native Hawaiian | Other | TwoRaces |
|------------------------------|---------------------------------|---------------------|-----------------------|-----------------------|---------------------|--------------------|---------------------|---------------------|----------------------|-----------------------|
| 040134209022 | No | 100.0% | 87.8% | 29.3% | 2.1% | 0.7% | 0.0% | 1.1% | 6.1% | 2.1% |
| 040134205022 | No | 100.0% | 82.8% | 31.6% | 1.3% | 1.1% | 0.5% | 0.0% | 8.5% | 5.7% |
| 040134210011 040134210012 | Yes | 100.0% | 56.3% | 29.4% | 8.1% | 12.4% | 2.4% | 0.0% | 5.6% | 15.2% |
| 040134210021 | Yes | 100.0% | 39.7% | 60.1% | 14.4% | 0.8% | 1.1% | 0.0% | 21.2% | 22.9% |
| 040134210022 | No | 100.0% | 82.1% | 23.8% | 8.7% | 0.0% | 0.0% | 0.0% | 0.4% | 8.9% |
| 040134211011 | Yes | 100.0% | 28.9% | <u>68.0%</u> | 3.7% | 2.1% | 0.8% | 0.0% | 23.0% | 41.5% |
| 040134211012 | Yes | 100.0% | 75.1% | 45.3% | 0.8% | 0.0% | 2.3% | 0.0% | 1.4% | 20.5% |
| 040134211013 | Yes | 100.0% | 59.4% | 37.5% | 0.0% | 2.9% | 2.4% | 0.0% | 23.8% | 11.5% |
| 040134211021 | No | 100.0% | 75.1% | 18.5% | 0.6% | 0.6% | 0.0% | 0.0% | 16.0% | 7.7% |
| 040134211022 | Yes | 100.0% | 57.0% | 25.5% | 9.4% | 10.2% | 0.0% | 0.0% | 18.2% | 5.2% |
| 040134211023 | Yes | 100.0% | 41.8% | 48.7% | 4.5% | 4.0% | 0.0% | 0.0% | 4.3% | 45.4% |
| 040134211024 | No | 100.0% | 56.7% | 10.0% | 29.8% | 2.7% | 0.0% | 0.0% | 0.0% | 10.8% |
| 040134211025 | No | 100.0% | 75.0% | 12.7% | 12.5% | 0.0% | 0.0% | 0.0% | 8.3% | 4.2% |
| 040134212011 | No | 100.0% | 73.2% | 19.2% | 8.4% | 0.6% | 6.5% | 2.3% | 7.6% | 1.4% |
| 040134212012 | Yes | 100.0% | 62.2% | 35.5% | 5.3% | 4.2% | 0.0% | 3.9% | 10.8% | 13.7% |
| 040134212013 | No | 100.0% | 75.1% | 33.9% | 6.0% | 0.0% | 6.8% | 0.0% | 0.0% | 12.1% |
| 040134212021 | No | 100.0% | 71.0% | 33.8% | 1.5% | 0.0% | 3.2% | 0.0% | 14.5% | 9.8% |
| 040134212022 | Yes | 100.0% | 55.5% | 31.3% | 0.0% | 10.5% | 7.3% | 0.0% | 15.5% | 11.3% |
| 040134212023 | Yes | 100.0% | 59.7% | 28.2% | 0.1% | 7.9% | 2.5% | 0.0% | 18.6% | 11.2% |
| 040134213021 | Yes | 100.0% | 65.3% | 64.7% | 2.5% | 2.8% | 1.9% | 0.0% | 5.4% | 22 .1% |
| 040134213022 | Yes | 100.0% | 5.9% | 36.0% | 57.3% | 0.0% | 0.0% | 1.9% | 13.3% | 21.6% |
| 040134213023 | Yes | 100.0% | 7.1% | 4.5% | 24.6% | 0.0% | 0.0% | 0.0% | 4.5% | 63.9% |
| 040134213024 | Yes | 100.0% | 45.0% | 26.6% | 33.4% | 0.0% | 9.2% | 1 .2 % | 5.1% | 6.2% |
| 040134213025 | Yes | 100.0% | 61.8% | 51.2% | 8.5% | 0.3% | 6.4% | 0.0% | 10.5% | 12.5% |
| 040134213031 | Yes | 100.0% | 52.4% | 43.2% | 2.7% | 6.2% | 5.3% | 0.9% | 13.6% | 18.9% |
| 040134213032 | Yes | 100.0% | 61.7% | 40.8% | 2.4% | 2.9% | 1.4% | 0.0% | 9.4% | 22.1% |
| 040134213033 | Yes | 100.0% | 44.0% | 46.7% | 7.9% | 3.5% | 2.8% | 3.2% | 32.3% | 6.2% |
| 040134213041 | Yes | 100.0% | 48.3% | 15.5% | 17.8% | 7.1% | 5.1% | 0.0% | 7.8% | 13.9% |
| 040134213042 | Yes | 100.0% | 47.8% | 32.3% | 6.7% | 6.3% | 0.6% | 0.5% | 5.5% | 32.5% |
| 040134214001 | No | 100.0% | 73.7% | 21.0% | 0.0% | 2.0% | 16.7% | 0.0% | 2.9% | 4.6% |
| 040134214002 | Yes | 100.0% | 57.6% | 38.6% | 2.2% | 23.0% | 0.0% | 0.0% | 8.6% | 8.6% |
| 040134214003 | No | 100.0% | 92.0% | 18.9% | 7.1% | 0.3% | 0.0% | 0.3% | 0.0% | 0.3% |
| 040134214004 | Yes | 100.0% | 66.2% | 34.7% | 2.9% | 0.0% | 0.0% | 0.0% | 22.1% | 8.7% |
| 040134215011 | Yes | 100.0% | 61.0% | 51.5% | 0.0% | 0.0% | 0.0% | 0.0% | 36.4% | 2.6% |
| 040134215012 | Yes | 100.0% | 63.9% | 54.6% | 2.3% | 0.0% | 0.0% | 0.0% | 25.4% | 8.3% |
| 040134215013 | Yes | 100.0% | 61.3% | 52.7% | 7.8% | 5.1% | 0.0% | 0.0% | 13.7% | 12.2% |
| 040134215021 | Yes | 100.0% | 57.9% | 52.7% | 3.1% | 0.0% | 0.0% | 0.0% | 17.4% | 21.6% |
| 040134215022 | Yes | 100.0% | 60.2% | 58.2% | 4.8% | 3.2% | 9.2% | 0.0% | 7.4% | 15.3% |
| 040134216011 | Yes | 100.0% | 60.1% | 46.7% | 7.2% | 2.1% | 2.2% | 0.0% | 13.8% | 14.6% |
| 040134216012 | Yes | 100.0% | 67.2% | 44.4% | 0.2% | 0.0% | 0.0% | 0.0% | 8.1% | 24.6% |
| 040134216021 | Yes | 100.0% | 56.3% | 68.8% | 1.8% | 6.2% | 0.7% | 0.0% | 19.1% | 16.0% |
| 040134216022 | Yes | 100.0% | 74.7% | 46.1% | 0.0% | 0.0% | 0.0% | 0.0% | 0.6% | 24.7% |
| 040134216023 040134217011 | Yes | 100.0% 100.0% | 40.8% 46.7% | 70.8% 16.5% | 12.0% 18.6% | 2.3% 6.0% | 4.7% 0.0% | 0.0% | 4.0% | 36.2% 26.7% |
| | Yes | | | | | | | 0.0% | 1.9% | |
| 040134217012 040134217013 | No | 100.0% 100.0% | 79.3% 64.7% | 15.1% 71.9% | 5.6% 1.6% | 0.0% 0.0% | 2.3% 0.0% | 0.0% 0.0% | 0.6% 0.0% | 12.2% 33.7% |
| 040134217013 | Yes No | | 64.7% 83.3% | 13.2% | 2.8% | 0.0% | 0.0% | | 10.9% | |
| 040134217021 040134217022 | No Yes | 100.0% 100.0% | 83.3% 87.6% | 13.2% 64.4% | 2.8% | 0.0% | 0.0% | 0.0% 0.0% | 10.9% 2.3% | 3.0% 9.5% |
| 040134217022 | No | 100.0% | 74.7% | 23.4% | 6.7% | 0.8% | 0.0% | 0.0% | 2.3% 1.6% | 16.2% |
| 040134217023 040134218011 | Yes | 100.0% | 74.7% 46.8% | 23.4% | 0.7% 0.6% | 0.8% | 0.0% | 0.0% | 1.6% 38.7% | 16.2% 11.9% |
| 040134218011 | Yes | 100.0% | 40.8% 65.0% | 56.6% | 4.0% | 0.3% | 0.8% | 0.0% | 21.3% | 8.9% |
| 040134218012 | Yes | 100.0% | 23.7% | 63.9% | 22.0% | 1.6% | 0.8% | 0.0% | 21.3% | 28.0% |
| 040134218021 | Yes | 100.0% | 53.3% | 47.9% | 22.0% | 6.4% | 1.1% | 0.0% | 13.3% | 28.0% |
| 040134218022 | Yes | 100.0% | 66.5% | 56.1% | 0.0% | 0.0% | 0.0% | 0.0% | 20.8% | 12.7% |
| 040134218023 | Yes | 100.0% | 69.4% | 51.9% | 1.9% | 1.1% | 0.0% | 0.4% | 20.8% 16.4% | 9.8% |
| 040134219012 | Yes | 100.0% | 50.1% | 55.4% | 6.2% | 0.4% | 0.5% | 0.0% | 16.9% | 25.8% |
| 040134219012 | Yes | 100.0% | 63.3% | 57.0% | 5.0% | 0.4% | 0.0% | 0.0% | 2.7% | 29.1% |
| 040134219022 | Yes | 100.0% | 52.0% | 79.3% | 1.3% | 8.3% | 0.0% | 0.0% | 2.7% | 16.1% |
| 040134219022 | Yes | 100.0% | 47.9% | 73.7% | 1.3% | 0.9% | 0.0% | 0.0% | 22.3% | 26.5% |
| - 10137213023 | | | | | | | | | | |
| 040134219024 | Ves | 100.0% | <u>AA</u> 7% | XX X% | 2 5% | 1.7% | 0.0% | 0.0% | 14 8% | 5h X% |
| 040134219024 040134220011 | Yes Yes | 100.0% 100.0% | 44.7% 37.7% | 88.8% 84.3% | 2.5% 2.5% | 1.2% 1.2% | 0.0% 0.1% | 0.0% 0.0% | 14.8% 23.5% | 36.8% 35.0% |

| | Minority Above Average | Total | | Hispanic or | | American | | Native | | |
|--------------|---------------------------|------------|--------------------|--------------|-------|----------|--------------|-------------|--------------------|--------------|
| GEO ID | %? | Population | White | Latino | Black | Indian | Asian | Hawaiian | Other | TwoRaces |
| 040134220021 | Yes | 100.0% | 78.6% | 66.6% | 0.0% | 0.7% | 0.0% | 0.0% | 17.7% | 3.1% |
| 040134220022 | Yes | 100.0% | 70.8% | 84.0% | 0.0% | 0.0% | 0.0% | 0.0% | 0.0% | 29.2% |
| 040134220023 | Yes | 100.0% | 64.4% | 66.5% | 4.6% | 0.6% | 1.9% | 0.0% | 13.6% | 14.9% |
| 040134221021 | Yes | 100.0% | 34.3% | 68.8% | 2.9% | 0.0% | 0.0% | 0.0% | 57.8% | 5.0% |
| 040134221022 | Yes | 100.0% | 70.9% | 70.5% | 0.4% | 1.4% | 0.7% | 0.0% | 18.5% | 8.1% |
| 040134221023 | No | 100.0% | 67.8% | 30.2% | 2.8% | 0.3% | 4.1% | 0.0% | 8.0% | 17.0% |
| 040134221031 | Yes | 100.0% | 44.7% | 28.9% | 23.4% | 7.0% | 1.2% | 1.5% | 9.0% | 13.1% |
| 040134221032 | No | 100.0% | 66.8% | 23.4% | 11.3% | 2.8% | 0.0% | 0.0% | 9.1% | 10.1% |
| 040134221033 | Yes | 100.0% | 58.7% | 50.7% | 1.3% | 7.9% | 0.0% | 0.0% | 24.4% | 7.7% |
| 040134221041 | Yes | 100.0% | 27.0% | 33.6% | 12.4% | 21.0% | 5.9% | 0.0% | 28.0% | 5.6% |
| 040134221042 | Yes | 100.0% | 64.1% | 45.0% | 21.6% | 0.0% | 0.0% | 0.0% | 9.6% | 4.7% |
| 040134221043 | Yes | 100.0% | 69.6% | 45.9% | 0.0% | 0.0% | 0.0% | 0.0% | 20.9% | 9.5% |
| 040134221044 | No | 100.0% | 99.8% | 16.9% | 0.0% | 0.2% | 0.0% | 0.0% | 0.0% | 0.0% |
| 040134221045 | No | 100.0% | 71.3% | 34.6% | 9.3% | 0.0% | 4.8% | 1.1% | 0.0% | 13.5% |
| 040134221051 | Yes | 100.0% | 65.7% | 68.1% | 7.9% | 0.0% | 1.4% | 0.0% | 13.9% | 11.1% |
| 040134221052 | Yes | 100.0% | 68.0% | 35.4% | 7.9% | 4.6% | 2.6% | 0.0% | 9.2% | 7.8% |
| 040134221061 | Yes | 100.0% | 42.4% | 29.8% | 27.2% | 8.7% | 3.3% | 0.3% | 9.7% | 8.4% |
| 040134221062 | Yes | 100.0% | 50.3% | 43.8% | 7.2% | 5.8% | 0.8% | 0.0% | 9.1% | 26.8% |
| 040134221063 | Yes | 100.0% | 62.3% | 57.1% | 17.5% | 10.9% | 0.0% | 1.1% | 5.5% | 2.6% |
| 040134221071 | Yes | 100.0% | 60.3% | 33.8% | 7.9% | 12.8% | 1.3% | 0.7% | 7.5% | 9.5% |
| 040134221072 | Yes | 100.0% | 55.3% | 60.6% | 14.6% | 5.6% | 0.0% | 0.8% | 16.8% | 6.8% |
| 040134222031 | Yes | 100.0% | 66.4% | 35.1% | 8.3% | 3.3% | 4.4% | 0.0% | 11.3% | 6.3% |
| 040134222032 | Yes | 100.0% | 50.7% | 42.3% | 6.9% | 0.0% | 0.0% | 0.0% | 24.4% | 18.0% |
| 040134222033 | Yes | 100.0% | 61.2% | 29.7% | 9.8% | 3.3% | 1.8% | 0.0% | 8.4% | 15.5% |
| 040134222091 | Yes | 100.0% | 60.3% | 29.1% | 2.0% | 0.1% | 1.1% | 0.0% | 0.0% | 36.5% |
| 040134222092 | Yes | 100.0% | 60.5% | 26.5% | 8.3% | 3.4% | 2.0% | 0.0% | 9.8% | 16.0% |
| 040134222093 | No | 100.0% | 90.9% | 23.6% | 0.0% | 0.0% | 0.0% | 0.0% | 5.3% | 3.8% |
| 040134222094 | Yes | 100.0% | 53.7% | 26.6% | 19.9% | 3.6% | 2.2% | 0.0% | 0.0% | 20.6% |
| 040134222095 | Yes | 100.0% | <mark>49.3%</mark> | 40.1% | 27.7% | 0.0% | 3.3% | 0.0% | <mark>11.7%</mark> | 8.0% |
| 040134222101 | No | 100.0% | 85.7% | 11.8% | 3.0% | 2.7% | 2.5% | 0.0% | 1.8% | 4.3% |
| 040134222102 | No | 100.0% | 77.5% | 31.7% | 0.6% | 0.4% | 2.3% | 0.0% | 0.5% | 18.6% |
| 040134222103 | No | 100.0% | 64.8% | 28.1% | 0.0% | 0.0% | 6.3% | 0.0% | 13.5% | 15.4% |
| 040134222111 | No | 100.0% | 88.7% | 13.9% | 0.0% | 0.0% | 2.6% | 0.0% | 0.0% | 8.7% |
| 040134222112 | No | 100.0% | 84.0% | 11.9% | 0.0% | 0.0% | 5.8% | 0.0% | 3.0% | 7.2% |
| 040134222121 | No | 100.0% | 85.2% | 15.3% | 0.6% | 2.4% | 6.8% | 0.0% | 1.8% | 3.2% |
| 040134222122 | No | 100.0% | 76.1% | 15.3% | 1.2% | 4.2% | 4.9% | 0.0% | 2.6% | 11.0% |
| 040134222123 | No | 100.0% | 82.7% | 6.3% | 2.0% | 4.6% | 2.8% | 0.0% | 0.0% | 7.9% |
| 040134222131 | Yes | 100.0% | 59.6% | 30.2% | 1.8% | 13.0% | 3.9% | 0.0% | 8.1% | 13.7% |
| 040134222132 | No | 100.0% | 80.2% | 14.1% | 0.0% | 2.3% | 1.9% | 0.0% | 9.0% | 6.5% |
| 040134222151 | Yes | 100.0% | 51.5% | 29.4% | 16.3% | 5.5% | 4.6% | 0.0% | 9.6% | 12.5% |
| 040134222161 | No | 100.0% | 77.7% | 18.2% | 0.1% | 0.0% | 4.2% | 0.0% | 12.1% | 5.9% |
| 040134222162 | No | 100.0% | 71.6% | 18.9% | 2.7% | 2.3% | 0.0% | 0.0% | 3.2% | 20.2% |
| 040134222163 | No | 100.0% | 67.0% | 19.9% | 14.1% | 6.6% | 8.2% | 0.0% | 0.8% | 3.4% |
| 040134222164 | Yes | 100.0% | 54.8% | 33.8% | 5.0% | 7.9% | 1.2% | 0.0% | 0.6% | 30.5% |
| 040134222171 | No | 100.0% | 71.5% | 35.5% | 6.6% | 0.8% | 2.0% | 0.0% | 8.3% | 10.8% |
| 040134222172 | No | 100.0% | 64.6% | 24.8% | 1.1% | 11.0% | 1.8% | 0.0% | 3.6% | 18.0% |
| 040134222181 | Yes | 100.0% | 52.5% | 20.6% | 5.7% | 3.2% | 12.6% | 0.0% | 7.0% | 19.0% |
| 040134222182 | No | 100.0% | 83.3% | 24.6% | 3.4% | 0.0% | 1.7% | 0.0% | 5.0% | 6.6% |
| 040134222191 | Yes | 100.0% | 47.8% | 22.1% | 0.0% | 27.2% | 10.0% | 0.0% | 6.8% | 8.2% |
| 040134222192 | No | 100.0% | 80.0% | 10.3% | 0.0% | 1.4% | 14.9% | 0.0% | 2.0% | 1.7% |
| 040134222193 | No | 100.0% | 88.5% | 12.9% | 5.3% | 0.0% | 2.0% | 0.0% | 0.0% | 4.1% |
| 040134222201 | No | 100.0% | 85.0% | 3.1% | 2.3% | 0.5% | 7.0% | 0.0% | 2.1% | 3.1% |
| 040134222202 | No | 100.0% | 88.1% | 14.5% | 1.6% | 0.0% | 6.5% | 0.0% | 1.6% | 2.1% |
| 040134222211 | No | 100.0% | 80.5% | 16.8% | 1.0% | 1.5% | 1.9% | 0.0% | 1.5% | 13.6% |
| 040134222212 | No | 100.0% | 74.9% | 33.7% | 0.0% | 1.6% | 1.9% | 0.0% | 8.2% | 13.3% |
| 040134222213 | Yes | 100.0% | 58.6% | 25.3% | 5.1% | 0.6% | 2.4% | 0.1% | 1.3% | 31.8% |
| 040134222221 | Yes | 100.0% | 62.5% | 30.7% | 1.9% | 2.2% | 6.2% | 0.0% | 7.3% | 19.9% |
| 040134222222 | No | 100.0% | 65.0% | 22.4% | 2.8% | 8.1% | 6.4% | 0.0% | 0.0% | 17.8% |
| 040134222231 | Yes | 100.0% | 59.6% | 26.8% | 10.4% | 0.7% | 6.6% | 3.0% | 5.1% | 14.6% |
| 040134222232 | No | 100.0% | 67.8% | 21.6% | 8.0% | 3.0% | 1.1% | 0.0% | 4.9% | 15.2% |
| 040134222241 | No | 0.0% | 0.0% | 0.0% | 0.0% | 0.0% | 0.0% | 0.0% | 0.0% | 0.0% |
| 040134222251 | No | 0.0% | 0.0% | 0.0% | 0.0% | 0.0% | 0.0% | 0.0% | 0.0% | 0.0% |

| | Minority Above Average | Total | | Hispanic or | | American | | Native | | |
|------------------------------|---------------------------|------------------|----------------|----------------|---------------|-------------|---------------------|----------|---------------|----------|
| GEO ID | %? | Population | White | Latino | Black | Indian | Asian | Hawaiian | Other | TwoRaces |
| 040134222261 | No | 0.0% | 0.0% | 0.0% | 0.0% | 0.0% | 0.0% | 0.0% | 0.0% | 0.0% |
| 040134222271 | No | 100.0% | 78.6% | 24.4% | 1.6% | 0.1% | 1.0% | 0.0% | 7.0% | 11.7% |
| 040134223011 | Yes | 100.0% | 25.8% | 80.6% | 0.0% | 0.0% | 3.2% | 0.0% | 26.9% | 44.1% |
| 040134223012 | No | 100.0% | 55.8% | 20.6% | 1.0% | 6.9% | 8.9% | 0.0% | 12.5% | 14.9% |
| 040134223013 | Yes | 100.0% | 37.9% | 77.5% | 12.1% | 0.8% | 0.0% | 0.0% | 15.4% | 33.8% |
| 040134223014 | Yes | 100.0% | 60.4% | 62.9% | 0.0% | 0.7% | 0.0% | 0.0% | 1.0% | 37.9% |
| 040134223015 | Yes | 100.0% | 57.9% | 70.0% | 1.8% | 0.0% | 0.0% | 3.4% | 11.1% | 25.7% |
| 040134223021 | Yes | 100.0% | 54.1% | 27.9% | 7.6% | 3.6% | 5.9% | 0.0% | 6.3% | 22.5% |
| 040134223022 | No | 100.0% | 78.0% | 24.4% | 3.7% | 3.3% | 1.2% | 0.0% | 8.4% | 5.5% |
| 040134223023 | No | 100.0% | 71.3% | 32.6% | 0.0% | 0.0% | 4.7% | 0.0% | 10.0% | 14.0% |
| 040134223041 | No | 100.0% | 66.1% | 12.3% | 10.3% | 0.9% | 3.2% | 0.0% | 2.1% | 17.4% |
| 040134223042 | Yes | 100.0% | 64.1% | 36.0% | 2.6% | 13.4% | 2.0% | 0.0% | 5.7% | 12.3% |
| 040134223051 | No | 100.0% | 80.9% | 6.0% | 0.0% | 0.0% | 2.8% | 0.0% | 0.0% | 16.3% |
| 040134223052 | No | 100.0% | 57.1% | 18.5% | 13.8% | 1.2% | 8.4% | 0.0% | 0.0% | 19.5% |
| 040134223053 | No | 100.0% | 87.6% | 15.6% | 2.0% | 0.0% | 7.7% | 0.0% | 0.0% | 2.7% |
| 040134223054 | No | 100.0% | 91.3% | 5.1% | 0.0% | 0.0% | 1.1% | 0.0% | 0.0% | 7.6% |
| 040134223071 | No | 100.0% | 87.3% | 8.1% | 0.0% | 0.0% | 0.3% | 0.0% | 5.8% | 6.6% |
| 040134223072 | No | 100.0% | 67.2% | 5.1% | 0.0% | 0.0% | 26.1% | 0.0% | 6.7% | 0.0% |
| 040134223073 | No | 100.0% | 70.7% | 18.8% | 6.4% | 2.1% | 8.7% | 0.0% | 0.7% | 11.4% |
| 040134223074 | Yes | 100.0% | 46.2% | 45.5% | 10.1% | 2.9% | 5.6% | 0.0% | 9.0% | 26.1% |
| 040134223081 | Yes | 100.0% | 43.7% | 45.8% | 14.6% | 2.6% | 0.0% | 0.3% | 2.6% | 36.2% |
| 040134223082 | No | 100.0% | 80.5% | 15.6% | 0.0% | 0.0% | 12.2% | 0.0% | 0.0% | 7.3% |
| 040134223083 | No | 100.0% | 76.7% | 16.2% | 0.8% | 0.0% | 9.3% | 0.0% | 2.9% | 10.3% |
| 040134223091 | No | 100.0% | 83.7% | 8.3% | 0.0% | 0.0% | 10.7% | 0.0% | 0.0% | 5.6% |
| 040134223092 | No | 100.0% | 64.0% | 10.7% | 0.0% | 0.0% | 31.2% | 0.0% | 0.6% | 4.2% |
| 040134223093 | No | 100.0% | 56.0% | 13.2% | 25.0% | 0.0% | 9.5% | 0.0% | 0.0% | 9.5% |
| 040134224011 | No | 100.0% | 73.6% 60.9% | 30.2% | 3.2% | 2.5% | 0.5% 0.0% | 0.0% | 2.7% | 17.4% |
| 040134224012 040134224013 | Yes | 100.0% 100.0% | 52.5% | 43.2% 36.4% | 26.0% 5.4% | 0.0% | | 0.0% | 0.0% 30.5% | 13.2% |
| 040134224013 | Yes No | 100.0% | 72.6% | 24.9% | 5.7% | 1.5% | 5.2% 0.8% | 0.0% | 12.3% | 6.3% |
| 040134224021 | No | 100.0% | 93.0% | 7.4% | 5.7% | 0.0% | 0.8% | 0.0% | 0.0% | 4.2% |
| 040134224022 | No | 100.0% | 95.0% 89.8% | 54.7% | 0.0% | 0.6% | 0.0% | 0.0% | 5.3% | 4.2% |
| 040134224023 | No | 100.0% | 76.6% | 14.2% | 0.0% | 0.0% | 11.9% | 0.0% | 5.1% | 6.5% |
| 040134224031 | No | 100.0% | 62.7% | 25.2% | 7.4% | 6.7% | 7.0% | 0.0% | 11.4% | 4.8% |
| 040134224033 | No | 100.0% | 82.7% | 20.0% | 0.0% | 0.0% | 0.0% | 0.0% | 7.6% | 9.7% |
| 040134224041 | No | 100.0% | 77.5% | 17.8% | 4.7% | 1.3% | 4.7% | 0.0% | 0.8% | 11.0% |
| 040134224042 | No | 100.0% | 80.0% | 16.9% | 1.4% | 0.7% | 7.6% | 0.0% | 2.2% | 8.0% |
| 040134225011 | No | 100.0% | 78.1% | 17.1% | 6.4% | 0.3% | 0.6% | 0.0% | 9.9% | 4.7% |
| 040134225012 | No | 100.0% | 89.9% | 23.1% | 4.1% | 1.6% | 0.7% | 0.5% | 0.0% | 3.2% |
| 040134225013 | No | 100.0% | 94.5% | 1.7% | 0.0% | 0.0% | 3.8% | 0.0% | 1.7% | 0.0% |
| 040134225014 | No | 100.0% | 72.6% | 37.3% | 0.9% | 1.9% | 0.5% | 0.0% | 10.0% | 14.1% |
| 040134225021 | No | 100.0% | 79.3% | 26.9% | 1.3% | 0.0% | 1.6% | 0.0% | 10.3% | 7.5% |
| 040134225022 | Yes | 100.0% | 64.9% | 35.1% | 0.0% | 0.0% | 0.0% | 0.0% | 3.8% | 31.3% |
| 040134225023 | No | 100.0% | 73.5% | 29.3% | 9.4% | 0.0% | 0.0% | 0.0% | 8.0% | 9.0% |
| 040134225024 | No | 100.0% | 71.8% | 16.8% | 6.6% | 8.1% | 1.0% | 0.0% | 3.8% | 8.6% |
| 040134225031 | No | 100.0% | 79.4% | 22.5% | 1.2% | 0.0% | 0.0% | 0.0% | 15.3% | 4.2% |
| 040134225032 | No | 100.0% | 81.6% | 42.8% | 3.5% | 0.0% | 0.0% | 0.0% | 9.5% | 5.3% |
| 040134225033 | Yes | 100.0% | 71.4% | 44.3% | 0.0% | 2.0% | 0.0% | 0.0% | 6.8% | 19.7% |
| 040134225034 | No | 100.0% | 92.5% | 7.1% | 2.5% | 0.0% | 2.0% | 0.0% | 0.0% | 3.1% |
| 040134225041 | No | 100.0% | 78.0% | 28.3% | 2.7% | 0.0% | 0.1% | 0.0% | 8.3% | 10.9% |
| 040134225042 | No | 100.0% | 74.1% | 22.0% | 0.0% | 13.9% | 0.7% | 0.0% | 2.0% | 9.3% |
| 040134225043 | No | 100.0% | 64.8% | 18.1% | 6.3% | 12.3% | 0.0% | 0.0% | 4.6% | 12.2% |
| 040134225061 | No | 100.0% | 79.0% | 29.8% | 1.3% | 0.3% | 4.1% | 0.0% | 6.1% | 9.1% |
| 040134225062 | No | 100.0% | 71.0% | 9.2% | 19.6% | 0.0% | 7.0% | 0.0% | 2.5% | 0.0% |
| 040134225063 | No | 100.0% | 79.1% | 21.7% | 0.0% | 0.0% | 0.0% | 0.0% | 0.0% | 20.9% |
| 040134225064 | No | 100.0% | 77.6% | 18.4% | 3.1% | 0.0% | 3.2% | 0.0% | 1.7% | 14.4% |
| 040134225071 | No | 100.0% | 75.4% | 21.5% | 3.8% | 3.8% | 1.9% | 0.0% | 4.1% | 11.0% |
| 040134225072 | No | 100.0% | 76.5% | 12.2% | 0.7% | 2.1% | 1.3% | 0.0% | 2.9% | 16.5% |
| 040134225073 | No | 100.0% | 80.9% | 10.1% | 7.3% | 0.0% | 1.7% | 0.0% | 0.0% | 10.1% |
| 040134225081 | No | 100.0% | 85.8% | 8.8% | 0.0% | 0.0% | 7.1% | 0.7% | 0.0% | 6.4% |
| 040134225082 | No | 100.0% | 85.7% | 13.7% | 3.3% | 2.5% | 3.1% | 0.0% | 3.9% | 1.4% |
| 040134225091 | No | 100.0% | 70.6% | 18.2% | 1.2% | 0.0% | 10.2% | 0.0% | 3.7% | 14.3% |

| | Minority Above Average | Total | | Hispanic or | | American | | Native | | |
|------------------------------|---------------------------|------------------|----------------|----------------|---------------|----------|--------------|----------|----------------------|----------------|
| GEO ID | %? | Population | White | Latino | Black | Indian | Asian | Hawaiian | Other | TwoRaces |
| 040134225092 | No | 100.0% | 96.5% | 27.1% | 0.0% | 1.7% | 0.0% | 0.0% | 0.0% | 1.8% |
| 040134225093 | No | 100.0% | 79.0% | 17.9% | 0.0% | 0.0% | 3.3% | 0.0% | 7.8% | 10.0% |
| 040134225101 | No | 100.0% | 84.6% | 7.7% | 0.0% | 0.0% | 6.5% | 0.0% | 7.3% | 1.5% |
| 040134225102 | No | 100.0% | 95.5% | 0.0% | 0.0% | 0.0% | 4.5% | 0.0% | 0.0% | 0.0% |
| 040134225103 | No | 100.0% | 85.7% | 30.5% | 6.1% | 0.0% | 2.5% | 0.0% | 0.8% | 4.8% |
| 040134225111 | No | 100.0% | 83.6% | 24.4% | 0.5% | 0.0% | 5.5% | 0.0% | 9.3% | 1.1% |
| 040134225112 | No | 100.0% | 81.4% | 18.7% | 1.1% | 0.0% | 4.9% | 0.0% | 3.1% | 9.6% |
| 040134225121 | No | 100.0% | 90.2% | 3.9% | 0.0% | 0.0% | 3.6% | 0.0% | 1.7% | 4.5% |
| 040134225122 | No | 100.0% | 71.6% | 23.5% | 1.5% | 6.6% | 2.2% | 0.0% | 12.3% | 5.8% |
| 040134225123 | No | 100.0% | 56.3% | 7.7% | 29.5% | 0.4% | 1.6% | 0.0% | 3.0% | 9.2% |
| 040134225131 | No | 100.0% | 95.6% | 3.3% | 3.2% | 0.0% | 0.0% | 0.0% | 1.3% | 0.0% |
| 040134225132 | No | 100.0% | 77.1% | 21.6% | 0.2% | 2.0% | 0.5% | 0.0% | 2.1% | 18.1% |
| 040134225133 | No | 100.0% | 72.0% | 25.1% | 4.1% | 0.1% | 0.0% | 0.0% | 0.0% | 23.8% |
| 040134225141 | No | 100.0% | 75.3% | 38.9% | 1.4% | 0.0% | 3.7% | 0.0% | 2.3% | 17.3% |
| 040134225142 | No | 100.0% | 67.6% | 26.4% | 5.1% | 0.6% | 4.5% | 0.3% | 7.6% | 14.3% |
| 040134226071 | No | 100.0% | 83.0% | 16.1% | 0.6% | 12.9% | 0.0% | 0.0% | 1.7% | 1.8% |
| 040134226072 | No | 100.0% | 79.4% | 0.0% | 14.5% | 3.6% | 0.0% | 0.0% | 0.0% | 2.5% |
| 040134226073 | No | 100.0% | 89.9% | 2.8% | 8.8% | 0.0% | 0.0% | 0.0% | 0.0% | 1.3% |
| 040134226091 | No | 100.0% | 71.9% | 15.7% | 3.3% | 3.7% | 10.8% | 0.7% | 1.4% | 8.2% |
| 040134226092 | No | 100.0% | 75.9% | 30.4% | 1.0% | 0.0% | 0.9% | 0.0% | 2.3% | 20.0% |
| 040134226101 | No | 100.0% | 98.2% | 2.6% | 0.0% | 0.0% | 0.0% | 0.0% | 0.0% | 1.8% |
| 040134226102 | No | 100.0% | 94.0% | 6.2% | 0.1% | 0.0% | 0.0% | 0.0% | 0.8% | 5.0% |
| 040134226151 | No | 100.0% | 80.2% | 24.2% | 2.3% | 5.2% | 4.0% | 0.0% | 2.5% | 5.7% |
| 040134226152 | Yes | 100.0% | 61.1% | 41.8% | 0.3% | 1.9% | 0.4% | 0.5% | 31.2% | 4.6% |
| 040134226153 | No | 100.0% | 79.6% | 9.5% | 1.4% | 0.0% | 6.8% | 0.0% | 7.2% | 5.0% |
| 040134226154 | Yes | 100.0% | 56.4% | 24.4% | 17.4% | 9.3% | 2.3% | 0.0% | 3.0% | 11.7% |
| 040134226171 | No | 100.0% | 83.9% | 30.9% | 0.0% | 0.0% | 0.0% | 0.0% | 2.6% | 13.5% |
| 040134226172 | No | 100.0% | 86.0% | 3.8% | 0.0% | 0.0% | 5.3% | 0.0% | 0.0% | 8.7% |
| 040134226173 | No | 100.0% | 65.5% | 18.2% | 3.3% | 4.0% | 0.0% | 1.6% | 17.4% | 8.2% |
| 040134226174 | No | 100.0% | 82.5% | 15.2% | 0.0% | 0.0% | 3.6% | 0.0% | 3.9% | 10.1% |
| 040134226181 | No | 100.0% | 99.3% | 0.7% | 0.0% | 0.0% | 0.0% | 0.0% | 0.0% | 0.7% |
| 040134226182 | No | 100.0% | 96.0% | 2.7% | 0.6% | 0.0% | 2.7% | 0.0% | 0.0% | 0.7% |
| 040134226201 | No | 100.0% | 83.4% | 14.8% | 0.0% | 2.1% | 5.7% | 0.0% | 1.8% | 7.0% |
| 040134226202 | No | 100.0% | 89.5% | 18.4% | 0.3% | 0.0% | 1.1% | 0.0% | 0.5% | 8.6% |
| 040134226211 | No | 100.0% | 64.6% | 15.3% | 2.2% | 0.0% | 3.6% | 0.0% | 0.6% | 29.0% |
| 040134226212 | No | 100.0% | 69.4% | 20.2% | 0.7% | 7.4% | 0.5% | 0.0% | 17.9% | 4.1% |
| 040134226213 | No | 100.0% | 77.9% | 21.5% | 1.1% | 0.0% | 3.0% | 0.0% | 6.2% | 11.7% |
| 040134226221 | No | 100.0% | 81.6% | 21.8% | 2.1% | 1.2% | 4.5% | 0.0% | 1.2% | 9.5% |
| 040134226222 | No | 100.0% | 78.8% | 17.1% | 5.1% | 1.2% | 2.2% | 0.0% | 3.1% | 9.6% |
| 040134226223 | No | 100.0% 100.0% | 95.6% | 0.0% | 0.0% | 0.0% | 0.0% | 1.6% | 0.0% | 2.8% |
| 040134226231 | No | | 85.1% | 13.1% 29.3% | 0.0% | 0.0% | 8.6% 3.7% | 0.0% | 2.2% | 4.1% |
| 040134226232 | No | 100.0% | 72.4% | | 0.0% | | | 0.0% | 0.4% | 23.5% |
| 040134226233 040134226241 | No No | 100.0% 100.0% | 67.0% 91.9% | 16.2% 5.2% | 12.4% 0.0% | 0.5% | 3.3% 1.9% | 0.0% | 6.6% 2.6% | 10.2% 3.6% |
| 040134226241 | | 100.0% | 91.9% | 4.1% | 0.0% | 0.0% | 0.0% | 0.0% | 0.0% | |
| 040134226242 | No No | 100.0% | 92.9% 85.9% | 29.2% | 3.0% | 2.2% | 0.0% | 0.0% | 7.4% | 5.4% |
| 040134226252 | No | 100.0% | 91.7% | 10.4% | 3.5% | 0.0% | 0.4% | 0.0% | 0.1% | 4.7% |
| 040134220252 040134226253 | Yes | 100.0% | 38.6% | 76.8% | 0.0% | 1.6% | 0.0% | 0.0% | 10.1% | 4.7% |
| 040134226261 | No | 100.0% | 94.1% | 3.3% | 1.1% | 0.5% | 0.0% | 0.0% | 1.2% | 3.0% |
| 040134226262 | No | 100.0% | 93.0% | 0.0% | 0.0% | 0.0% | 4.2% | 0.0% | 0.0% | 2.8% |
| 040134226271 | No | 100.0% | 73.6% | 28.5% | 7.3% | 0.0% | 0.0% | 0.0% | 3.0% | 16.1% |
| 040134226272 | No | 100.0% | 73.0% | 18.3% | 3.0% | 0.0% | 0.0% | 0.0% | 17.1% | 8.7% |
| 040134226272 | No | 100.0% | 73.9% | 27.8% | 0.0% | 0.0% | 0.0% | 0.0% | 21.3% | 4.8% |
| 040134226273 | No | 100.0% | 89.2% | 9.4% | 0.0% | 0.0% | 6.6% | 0.0% | 0.0% | 4.8% |
| 040134226281 | No | 100.0% | 62.0% | 9.4% | 2.4% | 5.7% | 0.0% | 0.0% | 3.6% | 26.4% |
| 040134226282 | No | 100.0% | 60.6% | 11.9% | 2.4% | 1.3% | 0.0% | 0.0% | 4.3% | 9.8% |
| 040134226283 | No | 100.0% | 82.8% | 12.2% | 0.0% | 1.5% | 0.0% | 0.0% | 4.5% | 9.8% |
| 040134226291 | No | 100.0% | 67.6% | 26.9% | 5.3% | 0.0% | 1.9% | 0.0% | 4.6% | 10.7% |
| 040134226292 040134226301 | Yes | 100.0% 100.0% | 67.6% 64.7% | 26.9% 37.2% | 5.3% 0.8% | 0.0% | 1.9% | 0.0% | 10.5% 8.7% | 14.7% 23.5% |
| 040134226301 | No | 100.0% | 84.8% | 37.2% | 0.8% | 2.6% | 6.2% | 0.0% | 8.7% 3.0% | 3.5% |
| 040134226302 | No | 100.0% | 84.8% 81.1% | 19.2% | 0.0% | 1.3% | 0.7% | 0.0% | 0.7% | 3.5% |
| VHU104//03/ | INU | 100.0% | 01.1% | 19.2% | 0.0% | 1.3% | U.1% | 0.0% | 0.7% | 10.2% |

| | Minority | T | | | | | | | | |
|---------------|---------------------|---------------------|--------|-----------------------|-------|--------------------|-------|--------------------|-------|----------|
| GEO ID | Above Average %? | Total Population | White | Hispanic or Latino | Black | American Indian | Asian | Native Hawaiian | Other | TwoRaces |
| 040134226323 | Yes | 100.0% | 67.5% | 33.3% | 0.0% | 0.6% | 4.2% | | 0.0% | 27.7% |
| 040134226331 | No | 100.0% | 55.7% | 17.0% | 8.0% | 0.0% | 16.7% | 0.0% | 0.0% | 19.7% |
| 040134226332 | No | 100.0% | 62.3% | 23.4% | 3.5% | 0.0% | 8.6% | 0.0% | 14.8% | 10.8% |
| 040134226341 | No | 100.0% | 77.3% | 30.7% | 0.5% | 2.7% | 0.8% | 0.0% | 5.3% | 13.5% |
| 040134226341 | Yes | 100.0% | 77.0% | 43.8% | 1.7% | 0.0% | 0.5% | 0.0% | 15.6% | 10.2% |
| 040134226361 | Yes | 100.0% | 62.5% | 27.5% | 16.7% | 0.0% | 5.1% | 0.0% | 5.7% | 9.9% |
| 040134226362 | No | 100.0% | 70.8% | 35.6% | 2.0% | 0.0% | 0.0% | 0.0% | 22.9% | 4.3% |
| 040134226363 | No | 100.0% | 64.8% | 19.8% | 4.0% | 0.0% | 0.0% | 0.0% | 15.8% | 15.4% |
| 040134226371 | No | 100.0% | 89.1% | 19.0% | 0.0% | 0.3% | 0.0% | 0.0% | 3.0% | 7.6% |
| 040134226372 | No | 100.0% | 75.9% | 22.2% | 2.6% | 0.0% | 2.6% | 0.0% | 5.1% | 13.9% |
| 040134226381 | No | 100.0% | 73.5% | 28.2% | 3.8% | 1.6% | 2.6% | 0.0% | 13.9% | 5.4% |
| 040134226382 | No | 100.0% | 71.9% | 10.7% | 13.3% | 0.0% | 2.0% | 0.0% | 13.5% | 11.2% |
| 040134226391 | No | 100.0% | 99.4% | 0.8% | 0.0% | 0.6% | 0.0% | 0.0% | 0.0% | 0.0% |
| 040134226391 | No | 100.0% | 100.0% | 0.8% | 0.0% | 0.0% | 0.0% | 0.0% | 0.0% | 0.0% |
| 040134226393 | No | 100.0% | 100.0% | 0.0% | 0.0% | 0.0% | 0.0% | 0.0% | 0.0% | 0.0% |
| 040134226401 | No | 100.0% | 77.6% | 28.7% | 0.0% | 0.0% | 3.7% | 0.0% | 0.0% | 17.7% |
| 040134226402 | No | 100.0% | 89.9% | 25.8% | 1.5% | 2.0% | 0.0% | 0.0% | 0.0% | 6.5% |
| 040134226403 | No | 100.0% | 95.0% | 5.5% | 0.0% | 0.0% | 0.0% | 0.0% | 0.0% | 5.0% |
| 040134226404 | No | 100.0% | 67.0% | 10.4% | 17.1% | 0.0% | 0.0% | 0.0% | 0.8% | 14.2% |
| 040134226421 | No | 100.0% | 80.7% | 23.2% | 0.5% | 1.8% | 0.5% | 0.0% | 10.4% | 6.3% |
| 040134226422 | No | 100.0% | 93.4% | 26.3% | 3.3% | 0.0% | 0.4% | 0.0% | 0.0% | 3.3% |
| 040134226423 | No | 100.0% | 89.0% | 20.5% | 3.5% | 0.0% | 0.0% | 0.0% | 0.0% | 7.5% |
| 040134226431 | No | 100.0% | 85.3% | 15.8% | 1.6% | 0.0% | 1.5% | 0.0% | 2.1% | 9.4% |
| 040134226432 | No | 100.0% | 70.7% | 23.0% | 7.6% | 0.0% | 3.5% | 0.0% | 0.0% | 17.8% |
| 040134226433 | No | 100.0% | 69.0% | 23.0% | 1.1% | 0.4% | 1.9% | 0.0% | 3.5% | 24.5% |
| 040134226433 | No | 100.0% | 81.4% | 17.4% | 0.0% | 0.0% | 0.0% | 0.0% | 18.6% | 0.0% |
| 040134226471 | No | 100.0% | 55.1% | 17.4% | 7.5% | 0.8% | 10.1% | 0.0% | 18.0% | 25.3% |
| 040134226472 | No | 100.0% | 74.6% | 15.9% | 8.5% | 0.8% | 1.9% | 0.0% | 1.1% | 13.9% |
| 040134226481 | No | 100.0% | 74.0% | 31.1% | 20.9% | 0.0% | 2.3% | 0.0% | 1.1% | 4.9% |
| 040134226482 | No | 100.0% | 70.3% | 12.4% | 6.3% | 0.0% | 8.5% | 0.0% | 1.0% | 13.9% |
| 040134226483 | No | 100.0% | 78.4% | 17.1% | 7.2% | 0.0% | 0.7% | 0.0% | 4.0% | 9.8% |
| 040134226491 | No | 100.0% | 85.8% | 16.0% | 1.8% | 0.0% | 1.7% | 0.0% | 4.0% | 10.1% |
| 040134226492 | No | 100.0% | 87.9% | 17.1% | 0.0% | 0.0% | 0.0% | 0.0% | 4.6% | 7.5% |
| 040134226493 | No | 100.0% | 66.5% | 21.4% | 7.5% | 0.0% | 3.2% | 0.0% | 2.0% | 20.8% |
| 040134226501 | No | 100.0% | 82.7% | 11.7% | 0.0% | 5.5% | 5.1% | 0.0% | 0.0% | 6.6% |
| 040134226511 | No | 100.0% | 87.4% | 9.0% | 1.7% | 0.0% | 2.8% | 0.0% | 1.8% | 6.2% |
| 040134226512 | No | 100.0% | 64.8% | 17.9% | 1.7% | 0.0% | 23.7% | 0.0% | 3.3% | 6.5% |
| 040134226513 | No | 100.0% | 80.4% | 6.4% | 0.0% | 0.0% | 5.6% | 1.5% | 0.7% | 11.7% |
| 040134226521 | No | 100.0% | 96.4% | 0.8% | 1.0% | 0.0% | 1.2% | 0.0% | 0.0% | 1.4% |
| 040134226522 | No | 100.0% | 96.8% | 11.5% | 0.0% | 0.0% | 0.0% | 0.0% | 0.0% | 3.2% |
| 040134226531 | No | 100.0% | 89.1% | 20.4% | 0.0% | 0.0% | 1.3% | 0.0% | 3.5% | 5.7% |
| 040134226532 | No | 100.0% | 76.5% | 38.8% | 0.0% | 0.2% | 0.7% | 0.0% | 15.0% | 7.6% |
| 040134226541 | No | 100.0% | 75.6% | 24.3% | 7.3% | 0.0% | 3.5% | 0.0% | 7.1% | 6.5% |
| 040134226542 | No | 100.0% | 97.7% | 10.1% | 0.0% | 0.0% | 0.0% | 0.0% | 0.0% | 2.3% |
| 040134226543 | Yes | 100.0% | 69.7% | 36.7% | 1.9% | 0.0% | 0.0% | 0.0% | 28.4% | 0.0% |
| 040134226551 | No | 100.0% | 81.9% | 18.6% | 2.1% | 0.0% | 0.0% | 0.0% | 3.9% | 12.1% |
| 040134226552 | No | 100.0% | 90.6% | 12.6% | 0.2% | 3.9% | 0.0% | 0.0% | 0.0% | 5.3% |
| 040134226561 | No | 100.0% | 86.7% | 9.3% | 0.0% | 0.0% | 3.8% | 0.0% | 0.5% | 9.0% |
| 040134226562 | No | 100.0% | 83.9% | 15.0% | 0.0% | 0.0% | 4.3% | 0.0% | 0.0% | 11.8% |
| 040134226563 | No | 100.0% | 83.7% | 9.5% | 6.4% | 0.0% | 0.0% | 0.0% | 3.6% | 6.3% |
| 040134226571 | No | 100.0% | 84.5% | 7.5% | 0.0% | 0.0% | 0.4% | 0.0% | 0.8% | 14.3% |
| 040134226572 | No | 100.0% | 89.7% | 12.9% | 0.0% | 4.3% | 0.0% | 0.0% | 0.0% | 5.9% |
| 040134226573 | No | 100.0% | 73.4% | 34.6% | 4.2% | 4.4% | 1.1% | 0.0% | 0.0% | 16.9% |
| 040134226581 | No | 100.0% | 51.8% | 6.7% | 11.6% | 0.0% | 17.6% | 1.7% | 0.0% | 16.9% |
| 040134226582 | No | 100.0% | 86.8% | 16.6% | 3.4% | 0.0% | 0.0% | 0.0% | 4.1% | 5.7% |
| 040134226591 | No | 100.0% | 73.5% | 27.9% | 0.0% | 0.6% | 0.7% | 0.0% | 18.8% | 6.4% |
| 040134226601 | No | 100.0% | 73.5% | 19.9% | 7.6% | 0.6% | 2.8% | 0.0% | 2.7% | 13.9% |
| 040134226602 | No | 100.0% | 75.9% | 13.9% | 13.5% | 1.2% | 1.7% | 0.0% | 0.6% | 7.1% |
| 040134220002 | No | 0.0% | 0.0% | 0.0% | 0.0% | 0.0% | 0.0% | 0.0% | 0.0% | 0.0% |
| 040135228011 | No | 100.0% | 79.6% | 9.4% | 2.7% | 2.1% | 10.2% | 0.0% | 4.3% | 0.0% |
| 040135228021 | No | 100.0% | 79.0% | 28.3% | 2.7% | 3.1% | 0.0% | 0.0% | 4.5% | 1.1% |
| U-TUIJJZZJUII | INU | 100.0% | 13.0% | 20.370 | 2.1% | 3.170 | 0.0% | 0.070 | 5.5% | 10.2% |

| | Minority Above Average | Total | | Hispanic or | | American | | Native | | |
|------------------------------|---------------------------|------------------|----------------|-----------------------|---------------|--------------|----------------|----------|---------------|----------------------|
| GEO ID | %? | Population | White | Latino | Black | Indian | Asian | Hawaiian | Other | TwoRaces |
| 040135229013 | No | 100.0% | 57.3% | 19.3% | 0.0% | 5.8% | 22.5% | 0.0% | 4.4% | 10.1% |
| 040135229031 | Yes | 100.0% | 50.6% | 58.0% | 10.7% | 0.0% | 0.7% | 0.0% | 9.6% | 28.3% |
| 040135229032 | Yes | 100.0% | 12.8% | 91.3% | 0.0% | 4.1% | 0.0% | 0.0% | 25.6% | 57.5% |
| 040135229033 | Yes | 100.0% | 52.2% | 71.0% | 12.1% | 6.5% | 0.0% | 0.0% | 13.6% | 15.6% |
| 040135229041 | Yes | 100.0% | 58.8% | 75.7% | 4.0% | 2.6% | 3.6% | 0.0% | 15.1% | 16.0% |
| 040135229042 | Yes | 100.0% | 44.6% | 31.6% | 14.5% | 0.0% | 14.1% | 0.0% | 13.0% | 13.8% |
| 040135229043 | Yes | 100.0% | 59.7% | 84.5% | 1.3% | 0.0% | 0.0% | 0.0% | 15.8% | 23.2% |
| 040135230021 | Yes | 100.0% | 74.1% | 56.6% | 3.2% | 1.1% | 0.0% | 0.0% | 12.0% | 9.5% |
| 040135230022 | Yes | 100.0% | 40.8% | 53.8% | 15.5% | 0.0% | 7.3% | 0.0% | 21.8% | 14.6% |
| 040135230023 | Yes | 100.0% | 69.4% | 42.0% | 0.0% | 1.1% | 8.3% | 0.0% | 6.9% | 14.4% |
| 040135230024 | Yes | 100.0% | 53.7% | 58.6% | 0.0% | 0.0% | 3.1% | 0.0% | 28.0% | 15.2% |
| 040135230051 | No | 100.0% | 67.9% | 23.8% | 4.5% | 3.5% | 3.4% | 0.0% | 4.5% | 16.2% |
| 040135230052 | No | 100.0% | 83.9% | 8.2% | 0.4% | 0.0% | 3.5% 2.9% | 0.0% | 1.6% | 10.6% |
| 040135230053 | No | 100.0% | 83.6% | 25.2% 39.8% | 1.0% | 1.2% 9.2% | 2.9% | 0.0% | 5.7% | 5.6% |
| 040135230061 | Yes | 100.0% | 74.4% | | 5.6% | | | 0.0% | 1.9% | 9.1% |
| 040135230062 | Yes | 100.0% | 51.1% | 19.3% | 0.0% | 0.1% | 20.7% | 0.0% | 3.8% | 24.2% |
| 040135230063 | Yes | 100.0% | 44.2% | 48.8% 26.0% | 0.0% | 7.9% 0.0% | 13.7% 16.3% | 0.0% | 11.9% 0.7% | 22.4% |
| 040135230064 | Yes | 100.0% | 43.9% | 26.0% | 10.9% | | 0.9% | 0.0% | | 28.2% |
| 040135230071 | No | 100.0% | 76.6% | | 3.7% | 0.0% | | 0.0% | 5.3% | 13.5% |
| 040135230072 040135230081 | No | 100.0% 100.0% | 58.0% 71.9% | 20.8% 19.8% | 2.3% 22.4% | 0.0% | 18.1% 0.9% | 0.0% | 5.7% 0.0% | 16.0% 4.6% |
| 040135230081 | No No | 100.0% | 86.0% | 33.2% | 22.4% | 0.2% | 5.6% | 0.0% | 1.9% | 4.0% |
| 040135230082 040135231021 | Yes | 100.0% | 47.8% | 45.8% | 2.5% | 0.0% | 6.3% | 0.0% | 1.9% 6.6% | 4.1% 17.2% |
| 040135231021 | No | 100.0% | 63.1% | 3.9% | 16.1% | 2.4% | 8.9% | 0.0% | 0.0% | 9.5% |
| 040135231022 | No | 100.0% | 73.7% | 23.9% | 7.9% | 0.6% | 7.8% | 0.0% | 5.1% | 9.5% |
| 040135231023 | Yes | 100.0% | 55.8% | 60.6% | 7.9% | 0.0% | 1.0% | 0.0% | 2.3% | 4.8% |
| 040135231024 | No | 100.0% | 52.5% | 4.8% | 32.7% | 0.7% | 4.5% | 0.0% | 1.8% | 7.7% |
| 040135231031 | No | 100.0% | 50.7% | 13.7% | 3.4% | 3.5% | 4.3% | 0.0% | 12.4% | 12.8% |
| 040135231032 | Yes | 100.0% | 34.7% | 26.3% | 3.4% | 22.9% | 17.3% | 0.0% | 15.4% | 12.8% |
| 040135231034 | Yes | 100.0% | 66.4% | 36.9% | 3.4% | 0.2% | 0.0% | 0.0% | 1.7% | 28.4% |
| 040135231041 | Yes | 100.0% | 48.1% | 17.3% | 16.8% | 1.9% | 6.6% | 5.6% | 7.6% | 13.4% |
| 040135231042 | Yes | 100.0% | 56.9% | 61.3% | 0.4% | 3.6% | 0.0% | 0.0% | 31.8% | 7.3% |
| 040135231043 | Yes | 100.0% | 61.3% | 60.1% | 17.9% | 0.0% | 2.7% | 0.0% | 16.8% | 1.3% |
| 040135231044 | Yes | 100.0% | 40.4% | 42.9% | 0.0% | 6.9% | 24.0% | 0.0% | 8.0% | 20.7% |
| 040136100011 | No | 100.0% | 85.3% | 2.6% | 2.5% | 0.0% | 0.3% | 0.0% | 0.0% | 11.9% |
| 040136100021 | No | 100.0% | 89.2% | 0.0% | 0.0% | 0.0% | 10.8% | 0.0% | 0.0% | 0.0% |
| 040136100022 | No | 100.0% | 79.1% | 19.4% | 7.3% | 6.0% | 2.5% | 0.4% | 3.5% | 1.2% |
| 040136100023 | No | 100.0% | 88.1% | 20.1% | 0.0% | 2.3% | 3.5% | 0.0% | 0.0% | 6.1% |
| 040136100024 | No | 100.0% | 83.3% | 5.6% | 0.0% | 0.0% | 5.7% | 0.0% | 3.9% | 7.1% |
| 040136101001 | No | 100.0% | 73.5% | 20.7% | 0.0% | 0.0% | 8.1% | 0.0% | 10.1% | 8.2% |
| 040136102011 | No | 100.0% | 96.7% | 1.5% | 1.0% | 0.0% | 0.4% | 0.0% | 1.1% | 0.8% |
| 040136102012 | No | 100.0% | 91.5% | 8.7% | 0.0% | 0.0% | 0.0% | 0.0% | 3.7% | 4.8% |
| 040136102021 | No | 100.0% | 51.8% | 6.5% | 15.6% | 0.0% | 0.0% | 0.0% | 0.0% | 32.6% |
| 040136102022 | No | 100.0% | 92.1% | 11.1% | 0.0% | 0.0% | 5.1% | 0.0% | 2.8% | 0.0% |
| 040136102023 | No | 100.0% | 94.4% | 2.3% | 2.4% | 0.0% | 0.0% | 0.0% | 0.0% | 3.2% |
| 040136103011 | No | 100.0% | 81.7% | 1.8% | 0.0% | 0.0% | 14.8% | 0.0% | 0.0% | 3.5% |
| 040136103012 | No | 100.0% | 93.1% | 27.3% | 1.3% | 0.0% | 2.0% | 0.0% | 0.7% | 2.9% |
| 040136103021 | No | 100.0% | 92.7% | 4.0% | 3.4% | 0.0% | 0.0% | 0.0% | 0.9% | 3.0% |
| 040136103022 | No | 100.0% | 89.8% | 17.2% | 0.0% | 0.0% | 1.0% | 0.0% | 0.5% | 8.6% |
| 040136104001 | No | 100.0% | 75.2% | 18.4% | 0.0% | 2.5% | 0.4% | 0.0% | 13.6% | 8.3% |
| 040136104002 | No | 100.0% | 93.7% | 16.0% | 1.9% | 1.6% | 0.0% | 0.0% | 1.8% | 1.1% |
| 040136104003 | No | 100.0% | 83.0% | 5.7% | 6.5% | 0.0% | 2.7% | 0.0% | 0.0% | 7.8% |
| 040136104004 | No | 100.0% | 83.7% | 2.6% | 0.0% | 1.7% | 2.3% | 0.0% | 1.3% | 10.9% |
| 040136105001 | No | 100.0% | 100.0% | 15.0% | 0.0% | 0.0% | 0.0% | 0.0% | 0.0% | 0.0% |
| 040136105002 | No | 100.0% | 77.9% | 13.1% | 0.0% | 0.0% | 15.3% | 0.0% | 0.9% | 6.0% |
| 040136105003 | No | 100.0% | 91.4% | 6.9% | 0.0% | 0.0% | 1.3% | 0.0% | 1.8% | 5.5% |
| 040136105004 | No | 100.0% | 95.1% | 5.0% | 0.0% | 0.0% | 2.7% | 0.0% | 0.0% | 2.2% |
| 040136106001 | No | 100.0% | 100.0% | 0.0% | 0.0% | 0.0% | 0.0% | 0.0% | 0.0% | 0.0% |
| 040136106002 | No | 100.0% | 69.1% | 24.1% | 7.0% | 0.0% | 0.0% | 0.0% | 0.0% | 23.9% |
| 040136106003 | No | 100.0% | 75.4% | 9.1% | 0.0% | 1.5% | 8.7% | 0.0% | 6.4% | 8.1% |
| 040136106004 | No | 100.0% | 90.0% | 33.1% | 0.0% | 0.0% | 2.3% | 0.0% | 1.1% | 6.6% |
| 040136107001 | No | 100.0% | 95.1% | 3.7% | 0.0% | 0.0% | 0.2% | 0.0% | 4.3% | 0.5% |

| | Minority Above Average | Total | 14/h :+ - | Hispanic or | Disala | American | A sing | Native | Other | Turn Davies |
|------------------------------|---------------------------|------------------|-----------------------|----------------------|---------------|---------------------|----------------------|---------------------|-------------|---------------|
| GEO ID | %? | Population | White | Latino | Black | Indian | Asian | Hawaiian | Other | TwoRaces |
| 040136107002 | No No | 100.0% 100.0% | 53.9% 90.2% | 14.9% 4.1% | 20.6% 2.7% | 0.0% | 0.0% | 0.0% | 7.7% | 17.8% |
| 040136107003 040136107004 | No | 100.0% | 90.2% | 16.3% | 1.9% | 0.0% | 0.0% | 0.0% | 2.8% | 1.8% |
| 040136107004 | No | 100.0% | 95.5% 81.4% | 10.3% | 5.9% | 0.0% | 2.5% | 0.0% | 2.8% | 7.5% |
| 040136108001 | No | 0.0% | 0.0% | 0.0% | 0.0% | 0.0% | 0.0% | 0.0% | 0.0% | 0.0% |
| 040136108002 | No | 100.0% | 78.5% | 5.5% | 4.8% | 0.1% | 14.0% | 0.0% | 0.0% | 2.2% |
| 040136109011 | No | 100.0% | 80.4% | 13.2% | 4.8% | 3.3% | 5.2% | 0.0% | 0.4% | 10.3% |
| 040136109011 040136109012 | Yes | 100.0% | 41.6% | 9.6% | 7.8% | 0.0% | 1.6% | 0.0% | 0.0% | 48.1% |
| 040136109013 | No | 100.0% | 76.2% | 30.9% | 0.0% | 0.0% | 2.3% | 0.0% | 5.8% | 15.8% |
| 040136109021 | No | 100.0% | 82.9% | 2.4% | 0.0% | 4.2% | 11.3% | 0.0% | 0.0% | 1.5% |
| 040136109022 | No | 100.0% | 69.1% | 21.9% | 0.0% | 0.0% | 18.8% | 0.0% | 2.4% | 9.7% |
| 040136109031 | No | 100.0% | 66.2% | 6.0% | 3.2% | 0.5% | 24.8% | 0.0% | 0.5% | 4.9% |
| 040136110001 | No | 100.0% | 78.2% | 11.5% | 2.0% | 0.9% | 8.4% | 0.0% | 2.7% | 7.8% |
| 040136111001 | No | 100.0% | 84.4% | 15.3% | 0.6% | 0.0% | 0.0% | 0.0% | 0.3% | 14.6% |
| 040136111002 | No | 100.0% | 83.1% | 1.9% | 6.5% | 0.0% | 8.6% | 0.0% | 0.6% | 1.2% |
| 040136112001 | No | 100.0% | 66.4% | 14.0% | 6.0% | 0.0% | 15.6% | 0.0% | 2.7% | 9.4% |
| 040136112002 | No | 100.0% | 88.3% | 9.6% | 0.0% | 0.9% | 1.4% | 0.0% | 7.8% | 1.5% |
| 040136112003 | No | 100.0% | 73.7% | 17.2% | 1.0% | 0.7% | 12.0% | 0.0% | 7.4% | 5.3% |
| 040136112004 | No | 100.0% | 93.1% | 2.3% | 0.0% | 0.0% | 4.5% | 0.0% | 2.3% | 0.0% |
| 040136113001 | No | 0.0% | 0.0% | 0.0% | 0.0% | 0.0% | 0.0% | 0.0% | 0.0% | 0.0% |
| 040136113002 | No | 0.0% | 0.0% | 0.0% | 0.0% | 0.0% | 0.0% | 0.0% | 0.0% | 0.0% |
| 040136113003 | No | 100.0% | 77.8% | 14.4% | 3.0% | 0.0% | 0.0% | 0.2% | 3.4% | 15.6% |
| 040136113004 | No | 100.0% | 87.4% | 4.9% | 3.5% | 0.8% | 2.7% | 0.9% | 0.0% | 4.7% |
| 040136113005 | No | 100.0% | 72.5% | 10.9% | 1.9% | 0.0% | 15.3% | 0.0% | 3.0% | 7.2% |
| 040136113006 | No | 100.0% | 94.3% | 20.9% | 0.0% | 0.0% | 4.0% | 0.0% | 0.0% | 1.7% |
| 040136114001 | No | 100.0% | 94.1% | 0.9% | 1.0% | 0.0% | 1.9% | 0.0% | 0.0% | 3.0% |
| 040136114002 | No | 100.0% | 87.7% | 5.4% | 1.8% | 0.0% | 0.8% | 1.6% | 0.0% | 8.1% |
| 040136114003 | No | 100.0% | 89.9% | 0.9% | 2.4% | 0.0% | 6.7% | 0.0% | 0.9% | 0.0% |
| 040136115001 | No | 100.0% | 74.2% | 13.4% | 0.0% | 4.3% | 14.0% | 1.8% | 1.2% | 4.5% |
| 040136115002 | No | 100.0% | 66.4% | 5.8% | 0.0% | 0.0% | 28.0% | 0.0% | 0.0% | 5.6% |
| 040136115003 | No | 100.0% | 80.1% | 7.6% | 0.0% | 3.4% | 10.2% | 1.0% | 0.0% | 5.3% |
| 040136115004 | No | 100.0% | 78.8% | 23.1% | 1.7% | 0.5% | 4.6% | 0.0% | 8.7% | 5.6% |
| 040136116001 | No | 100.0% | 82.3% | 13.2% | 0.0% | 1.3% | 5.6% | 0.0% | 6.4% | 4.4% |
| 040136116002 | No | 100.0% | 63.9% | 27.4% | 0.0% | 1.6% | 9.9% | 0.0% | 7.9% | 16.6% |
| 040136117001 | No | 100.0% | 73.5% | 7.5% | 1.9% | 0.0% | 14.3% | 0.0% | 2.8% | 7.5% |
| 040136117002 | No | 100.0% | 95.0% | 3.9% | 0.0% | 0.0% | 3.7% | 0.0% | 0.0% | 1.4% |
| 040136117003 | No | 100.0% | 78.2% | 1.7% | 3.7% | 1.2% | 3.3% | 0.0% | 0.0% | 13.6% |
| 040136117004 | No | 100.0% | 97.9% | 1.7% | 0.0% | 0.8% | 0.0% | 0.0% | 0.0% | 1.3% |
| 040136118001 | No | 100.0% | 81.1% | 10.4% | 1.1% | 0.0% | 1.4% | 0.0% | 9.1% | 7.3% |
| 040136118002 | No | 100.0% | 70.4% | 23.7% | 0.0% | 0.0% | 6.0% | 0.0% | 23.7% | 0.0% |
| 040136118003 | No | 100.0% | 88.4% | 10.3% | 0.0% | 1.3% | 0.0% | 0.0% | 8.3% | 2.0% |
| 040136118004 | No | 100.0% | 75.5% | 11.4% | 6.4% | 0.0% | 0.0% | 0.0% | 8.5% | 9.6% |
| 040136119001 | No | 100.0% | 60.8% | 18.7% | 1.4% | 1.2% | 19.5% | 0.0% | 4.7% | 12.3% |
| 040136119002 | No | 100.0% | 74.7% | 15.1% | 14.7% | 0.0% | 1.0% | 0.0% | 0.0% | 9.6% |
| 040136120001 | No | 100.0% | 80.7% | 8.4% | 1.9% | 0.0% | 4.4% | 0.0% | 0.6% | 12.3% |
| 040136120002 | No | 100.0% | 85.3% | 5.7% | 3.4% | 0.0% | 0.0% | 0.0% | 5.1% | 6.3% |
| 040136120003 | No | 100.0% | 61.8% | 8.8% | 7.0% | 0.0% | 20.4% | 0.0% | 3.4% | 7.4% |
| 040136122001 | No | 100.0% | 76.3% | 8.6% | 5.3% | 0.0% | 14.0% | 0.0% | 0.0% | 4.3% |
| 040136122002 | No | 100.0% | 80.4% | 17.9% | 1.8% | 0.0% | 6.2% | 0.0% | 4.0% | 7.5% |
| 040136123011 | No | 100.0% | 52.5% | 14.8% | 0.0% | 0.0% | 32.7% | 0.0% | 14.4% | 0.4% |
| 040136123012 | No | 100.0% | 61.0% | 15.2% | 6.5% | 0.0% | 21.4% | 0.0% | 0.9% | 10.2% |
| 040136123021 | Yes | 100.0% | 49.9% 87.5% | 21.5% 3.9% | 0.0% | 0.0% 0.0% | 39.7% 1.9% | 0.0% 0.0% | 3.8% | 6.6% |
| 040136123022 040136123023 | No No | 100.0% 100.0% | 87.5% 80.1% | 3.9% | 0.0% 12.6% | 0.0% | 5.8% | 0.0% | 0.0% | 10.7% 1.5% |
| 040136123023 | NO | 100.0% | 80.1% 92.7% | 18.4% | 0.4% | 0.0% | 0.0% | 0.0% | 0.1% | 1.5% |
| 040136124011 | No | 100.0% | 92.7% 89.6% | 9.7% | 0.4% | 0.0% | 1.8% | 0.0% | 4.2% | 4.3% |
| 040136124012 | No | 100.0% | 79.8% | 13.6% | 0.0% | 0.0% | 1.8% | 0.0% | 4.2% | 4.3% |
| 040136124021 | No | 100.0% | 79.8% 55.6% | 13.6% | 0.0% | 0.0% | 0.0% | 0.0% | 0.7% | 4.3% |
| 040136124022 | No | 100.0% | 93.5% | 2.7% | 0.0% | 0.0% | 4.0% | 0.0% | 0.0% | 44.4% |
| 040136125001 | No | 100.0% | 93.5% 89.2% | 4.9% | 2.5% | 0.0% | 4.0% | 0.0% | 0.8% | 6.2% |
| 040136125002 | No | 100.0% | 97.5% | 7.3% | 2.5% | 0.0% | 0.9% | 0.0% | 0.0% | 0.2% |
| 040136126001 | No | 100.0% | 78.5% | 15.5% | 0.0% | 0.0% | 2.5% | 0.0% | 0.0% | 17.2% |

| | Minority Above Average | Total | hart to a | Hispanic or | Di sui | American | | Native | 011 | |
|------------------------------|---------------------------|------------------|----------------|---------------|--------------|----------|----------------|--------------|-------------------|----------|
| GEO ID | %? | Population | White | Latino | Black | Indian | Asian | Hawaiian | Other 0.0% | TwoRaces |
| 040136126002 | No No | 100.0% 100.0% | 82.9% 86.6% | 12.3% 8.5% | 0.9% 3.2% | 0.0% | 2.3% 3.1% | 1.0% 0.0% | 0.0% | 12.8% |
| 040136127001 040136127002 | No | 100.0% | 84.1% | 4.5% | 0.0% | 0.0% | 6.0% | 0.0% | 0.0% | 9.4% |
| 040136127002 | No | 100.0% | 85.5% | 4.5% | 1.6% | 0.0% | 2.2% | 0.0% | 3.1% | 6.5% |
| 040136128001 | No | 100.0% | 85.5% | 6.3% | 0.7% | 0.8% | 2.2% | 0.3% | 0.9% | 6.5% |
| 040136129001 | No | 100.0% | 87.5% | 16.8% | 0.7% | 0.3% | 0.0% | 0.0% | 4.3% | 7.8% |
| 040136129002 | No | 100.0% | 93.9% | 4.1% | 0.4% | 0.0% | 3.2% | 0.0% | 4.3% | 1.7% |
| 040136130001 | No | 100.0% | 90.7% | 3.9% | 0.2% | 0.0% | 5.7% | 0.0% | 0.6% | 3.0% |
| 040136130002 | No | 100.0% | 86.6% | 1.6% | 1.0% | 0.0% | 9.7% | 0.0% | 0.8% | 2.7% |
| 040136130003 | No | 100.0% | 86.5% | 0.0% | 0.0% | 0.0% | 0.0% | 0.0% | 13.5% | 0.0% |
| 040136131001 | No | 100.0% | 85.9% | 4.8% | 0.0% | 0.0% | 8.9% | 0.0% | 3.4% | 1.1% |
| | No | | 88.7% | 6.6% | 0.0% | | | 0.0% | | |
| 040136131003 | No | 100.0% 100.0% | 88.7% | | | 0.0% | 10.5% 10.7% | 0.0% | 0.0% | 0.8% |
| 040136132001 | No | 100.0% | 96.0% | 2.0% | 0.0% | 0.0% | 0.0% | 0.0% | 0.0% | 5.6% |
| 040136132002 | No | 100.0% | 99.5% | 3.1% | 0.0% | 0.0% | 0.0% | 0.0% | 4.0% | 0.0% |
| 040136132003 | No | 100.0% | 84.9% | 2.3% | 7.0% | 0.0% | 8.1% | 0.0% | 0.0% | 0.0% |
| 040136133001 040136133002 | No | 100.0% | 98.8% | 37.7% | 0.0% | 0.0% | 0.0% | 0.0% | 0.0% | 1.2% |
| | | | | | | 0.0% | 2.2% | 0.0% | | |
| 040136133003 | No | 100.0% 100.0% | 82.9% | 1.1% 11.9% | 0.0% | 0.0% | 0.7% | | 0.0% | 14.9% |
| 040136133004 | No | | 93.2% | | 0.9% | | 0.7% | 0.0% | 0.0% | 5.1% |
| 040136133005 | No | 100.0% | 91.3% 85.5% | 0.0% | 0.0% | 0.0% | 0.6% | 0.0% | 0.0% | 6.8% |
| 040136134001 | No | 100.0% | | | 7.2% | | | 0.0% | 0.0% | 6.8% |
| 040136134002 | No | 100.0% | 83.6% | 9.1% | 0.0% | 2.3% | 6.4% | 0.0% | 2.2% | 5.5% |
| 040136135001 | No | 100.0% | 77.7% | 1.1% | 3.6% | 2.4% | 0.0% | 0.0% | 1.5% | 14.8% |
| 040136135002 | No | 100.0% | 72.6% | 0.0% | 6.2% | 0.0% | 2.8% | 12.3% | 0.0% | 6.1% |
| 040136135003 | No | 100.0% | 87.9% | 9.1% | 0.0% | 1.0% | 1.2% | 0.0% | 0.0% | 9.9% |
| 040136136011 | No | 100.0% | 72.3% | 26.3% | 0.0% | 0.0% | 13.8% | 0.0% | 12.2% | 1.6% |
| 040136136012 | No | 100.0% | 80.7% | 11.1% | 5.5% | 0.0% | 1.3% | 0.0% | 1.8% | 10.7% |
| 040136136013 | No | 100.0% | 82.5% | 4.2% | 3.6% | 0.4% | 6.3% | 0.0% | 1.0% | 6.3% |
| 040136136021 | No | 100.0% | 60.1% | 14.4% | 0.0% | 0.0% | 26.8% | 0.0% | 1.3% | 11.8% |
| 040136136022 | No | 100.0% | 74.2% | 9.1% | 0.0% | 0.0% | 14.3% | 0.0% | 0.0% | 11.5% |
| 040136137001 | No | 100.0% | 92.6% | 9.4% | 1.4% | 0.0% | 2.8% | 0.0% | 0.0% | 3.2% |
| 040136137002 | No | 100.0% | 85.6% | 19.8% | 0.4% | 0.0% | 1.3% | 0.0% | 5.5% | 7.1% |
| 040136137003 | No | 100.0% | 74.5% | 16.5% | 0.0% | 0.0% | 12.4% | 0.5% | 0.7% | 12.0% |
| 040136138001 | No | 100.0% | 83.5% | 6.5% | 0.0% | 0.0% | 5.7% | 0.0% | 4.1% | 6.7% |
| 040136138002 | No | 100.0% | 87.5% | 10.1% | 1.7% | 0.5% | 1.8% | 0.0% | 0.4% | 8.2% |
| 040136139001 | No | 100.0% | 74.0% | 15.7% | 1.8% | 0.0% | 7.2% | 0.0% | 5.1% | 12.0% |
| 040136139002 | No | 100.0% | 74.2% | 1.7% | 8.7% | 0.0% | 7.0% | 0.0% | 0.0% | 10.1% |
| 040136139003 | No | 100.0% | 56.6% | 19.9% | 0.4% | 0.0% | 16.8% | 0.0% | 2.2% | 24.0% |
| 040136140001 | No | 100.0% | 89.8% | 12.6% | 2.5% | 0.0% | 0.0% | 0.0% | 0.6% | 7.1% |
| 040136140002 | No | 100.0% | 85.8% | 8.9% | 3.1% | 1.5% | 4.3% | 0.0% | 1.1% | 4.2% |
| 040136140003 | No | 100.0% | 84.4% | 12.5% | 1.9% | 0.0% | 3.9% | 0.0% | 0.9% | 9.0% |
| 040136141001 | No | 100.0% | 53.1% | 17.8% | 3.0% | 0.0% | 20.9% | 0.0% | 1.1% | 21.8% |
| 040136141002 | No | 100.0% | 76.1% | 7.4% | 2.2% | 0.1% | 16.0% | 0.0% | 2.1% | 3.5% |
| 040136141003 | No | 100.0% | 76.6% | 13.0% | 3.4% | 2.6% | 0.0% | 0.0% | 10.8% | 6.7% |
| 040136141004 | No | 100.0% | 68.1% | 16.8% | 0.0% | 0.0% | 9.8% | 0.0% | 1.0% | 21.1% |
| 040136142001 | No | 100.0% | 74.2% | 7.0% | 17.2% | 0.0% | 2.8% | 0.0% | 0.0% | 5.7% |
| 040136142002 | No | 100.0% | 87.6% | 6.2% | 0.0% | 2.2% | 6.4% | 0.0% | 0.6% | 3.3% |
| 040136142003 | No | 100.0% | 89.6% | 14.7% | 1.8% | 2.8% | 0.2% | 0.0% | 0.0% | 5.6% |
| 040136143001 | No | 100.0% | 81.4% | 1.0% | 1.0% | 0.0% | 6.2% | 0.0% | 0.0% | 11.4% |
| 040136143002 | No | 100.0% | 90.2% | 4.2% | 0.0% | 0.9% | 7.4% | 0.0% | 0.8% | 0.7% |
| 040136143003 | No | 100.0% | 94.0% | 0.0% | 0.0% | 6.0% | 0.0% | 0.0% | 0.0% | 0.0% |
| 040136144001 | No | 100.0% | 87.5% | 21.7% | 1.3% | 0.0% | 2.1% | 0.0% | 0.0% | 9.1% |
| 040136144002 | No | 100.0% | 64.9% | 20.0% | 6.8% | 0.0% | 0.0% | 0.0% | 4.0% | 24.3% |
| 040136144003 | No | 100.0% | 70.0% | 26.1% | 3.8% | 0.0% | 0.0% | 0.0% | 1.9% | 24.3% |
| 040136145001 | No | 100.0% | 81.0% | 37.4% | 3.2% | 1.5% | 1.4% | 0.0% | 5.5% | 7.4% |
| 040136145002 | No | 100.0% | 81.6% | 5.7% | 3.6% | 0.0% | 0.7% | 0.0% | 2.7% | 11.4% |
| 040136145003 | Yes | 100.0% | 95.6% | 91.4% | 0.0% | 0.0% | 0.0% | 0.0% | 0.0% | 4.4% |
| 040136145004 | Yes | 100.0% | 66.6% | 40.6% | 0.0% | 3.4% | 2.0% | 0.0% | 2.2% | 25.8% |
| 040136146011 | No | 100.0% | 82.5% | 28.0% | 12.9% | 0.0% | 0.0% | 0.0% | 0.0% | 4.6% |
| 040136146012 | No | 100.0% | 88.4% | 10.4% | 0.0% | 0.0% | 3.2% | 0.0% | 5.1% | 3.3% |
| 040136146013 | No | 100.0% | 66.0% | 19.5% | 3.2% | 2.9% | 2.6% | 0.0% | 14.5% | 10.9% |

| 010.15 | Minority Above Average | Total | 14/1.11 | Hispanic or | | American | | Native | 0.1 | |
|------------------------------|---------------------------|------------------|--------------------|---------------|---------------|----------|--------------------|----------|--------------|----------------|
| GEO ID | %? | Population | White | Latino | Black | Indian | Asian | Hawaiian | Other | TwoRaces |
| 040136146022 | No | 100.0% | 88.0% | 24.0% | 0.0% | 1.9% | 0.7% | 0.0% | 0.0% | 9.3% |
| 040136146023 | No No | 100.0% | 67.7% 79.2% | 9.0% 17.5% | 12.3% 2.3% | 0.0% | 5.0% 0.0% | 0.0% | 1.9% 1.5% | 13.0% 17.0% |
| 040136147001 040136147002 | Yes | 100.0% 100.0% | 79.2% 58.5% | 35.2% | 2.3% | 0.0% | 0.0% | 0.0% | 1.5% | 17.0% |
| 040136147002 | No | 100.0% | 75.2% | 18.6% | 0.0% | 5.5% | 8.0% | 0.0% | | |
| 040136148001 | No | 100.0% | 75.2% | 21.2% | 0.0% | 0.0% | 0.0% | 0.0% | 3.1% 5.0% | 8.2% |
| 040136148002 | No | 100.0% | 82.2% | 15.4% | 0.1% | 0.0% | 2.6% | 0.0% | 2.7% | 11.9% |
| 040136148003 | No | 100.0% | 82.2% | 2.0% | 1.2% | 1.4% | 6.7% | 0.0% | 1.3% | 7.9% |
| 040136149002 | No | 100.0% | 65.6% | 15.6% | 1.2% | 4.2% | 10.8% | 0.0% | 2.2% | 16.1% |
| 040136149003 | No | 100.0% | 66.7% | 17.6% | 14.6% | 0.9% | 8.5% | 0.0% | 9.4% | 0.0% |
| 040136150011 | No | 100.0% | 77.3% | 0.0% | 3.9% | 0.0% | 9.5% | 0.0% | 0.0% | 9.3% |
| 040136150012 | No | 100.0% | 64.8% | 0.0% | 0.0% | 0.0% | 27.5% | 0.0% | 0.0% | 7.7% |
| 040136150013 | No | 100.0% | 72.1% | 3.8% | 0.0% | 0.0% | 14.6% | 0.0% | 5.5% | 7.8% |
| 040136150021 | No | 100.0% | 100.0% | 3.2% | 0.0% | 0.0% | 0.0% | 0.0% | 0.0% | 0.0% |
| 040136150022 | No | 100.0% | 89.2% | 13.4% | 0.0% | 0.0% | 7.8% | 0.0% | 0.2% | 2.7% |
| 040136150023 | No | 100.0% | 75.9% | 16.1% | 9.9% | 0.6% | 5.5% | 0.0% | 0.0% | 8.0% |
| 040136151001 | No | 100.0% | 53.9% | 7.8% | 6.2% | 0.0% | 12.8% | 0.0% | 2.9% | 24.2% |
| 040136151002 | No | 100.0% | 79.8% | 5.6% | 0.0% | 0.0% | 15.1% | 0.0% | 0.0% | 5.1% |
| 040136152011 | No | 100.0% | 83.9% | 0.0% | 16.1% | 0.0% | 0.0% | 0.0% | 0.0% | 0.0% |
| 040136152012 | No | 100.0% | 66.4% | 7.7% | 12.1% | 0.0% | 12.8% | 0.0% | 2.4% | 6.3% |
| 040136152021 | No | 100.0% | 75.7% | 9.9% | 0.0% | 0.0% | 12.2% | 0.0% | 0.0% | 12.2% |
| 040136152022 | No | 100.0% | 100.0% | 0.0% | 0.0% | 0.0% | 0.0% | 0.0% | 0.0% | 0.0% |
| 040136152023 | No | 100.0% | 86.5% | 6.0% | 0.0% | 0.0% | 6.2% | 0.0% | 1.8% | 5.6% |
| 040136153001 | No | 100.0% | 90.4% | 18.9% | 0.0% | 1.0% | 0.0% | 0.8% | 6.3% | 1.6% |
| 040136154001 | No | 100.0% | 95.1% | 1.0% | 0.0% | 0.0% | 0.0% | 0.0% | 0.0% | 4.9% |
| 040136154002 | No | 100.0% | 97.9% | 2.4% | 0.0% | 0.0% | 0.0% | 0.0% | 0.0% | 2.1% |
| 040136155001 | No | 100.0% | 96.4% | 2.4% | 0.0% | 0.0% | 2.3% | 0.0% | 0.0% | 1.3% |
| 040136155002 | No | 100.0% | 95.2% | 1.1% | 2.3% | 0.0% | 1.3% | 0.0% | 0.0% | 1.1% |
| 040136156001 | No | 100.0% | 92.0% | 5.3% | 5.4% | 0.0% | 0.0% | 0.0% | 0.0% | 2.6% |
| 040136156002 | No | 100.0% | 88.0% | 10.6% | 0.0% | 0.1% | 5.4% | 0.0% | 4.7% | 1.7% |
| 040136156003 | No | 100.0% | 97.6% | 0.0% | 0.0% | 0.0% | 0.0% | 2.4% | 0.0% | 0.0% |
| 040136157001 | No | 100.0% | 89.4% | 5.2% | 2.0% | 1.0% | 2.8% | 0.0% | 1.1% | 3.7% |
| 040136157002 | No | 100.0% | 83.3% | 3.0% | 2.5% | 0.0% | 1.1% | 0.0% | 0.0% | 13.1% |
| 040136158001 | No | 100.0% | 74.8% | 28.3% | 4.2% | 0.0% | 1.8% | 0.0% | 7.5% | 11.6% |
| 040136158002 | No | 100.0% | 87.4% | 9.9% | 5.4% | 0.3% | 5.0% | 0.0% | 0.2% | 1.7% |
| 040136158003 | No | 100.0% | 71.8% | 7.4% | 0.8% | 1.3% | 11.4% | 0.0% | 6.0% | 8.7% |
| 040136159001 | No | 100.0% | 81.5% | 10.9% | 13.3% | 0.3% | 0.5% | 0.0% | 2.3% | 2.1% |
| 040136159002 | No | 100.0% | 63.3% | 13.2% | 1.3% | 0.0% | 11.6% | 0.0% | 4.2% | 19.6% |
| 040136159003 | No | 100.0% | 78.5% | 10.9% | 6.3% | 0.0% | 7.4% | 0.0% | 0.5% | 7.2% |
| 040136160001 | No | 100.0% | 76.4% | 15.0% | 0.0% | 0.0% | 8.0% | 0.0% | 3.1% | 12.5% |
| 040136160002 | No | 100.0% | 78.5% | 17.8% | 1.1% | 1.5% | 5.4% | 3.6% | 6.1% | 3.8% |
| 040136161001 | Yes | 100.0% | <mark>63.0%</mark> | 29.1% | 2.3% | 0.7% | 3.3% | 0.0% | 6.1% | 24.5% |
| 040136161002 | No | 100.0% | 84.9% | 10.7% | 1.2% | 0.0% | 3.5% | 0.0% | 0.0% | 10.4% |
| 040136161003 | No | 100.0% | 82.1% | 11.1% | 1.0% | 0.0% | 9.7% | 0.0% | 1.0% | 6.3% |
| 040136162001 | No | 100.0% | 82.6% | 19.2% | 0.3% | 4.7% | 3.3% | 0.0% | 1.7% | 7.5% |
| 040136162002 | No | 100.0% | 87.7% | 10.0% | 2.0% | 1.0% | 0.0% | 0.0% | 2.3% | 7.0% |
| 040136163001 | No | 100.0% | 86.4% | 12.7% | 2.8% | 0.3% | 1.4% | 0.0% | 5.0% | 4.1% |
| 040136164001 | No | 100.0% | 81.8% | 10.8% | 1.4% | 0.9% | 5.2% | 0.0% | 1.4% | 9.4% |
| 040136164002 | No | 100.0% | 74.2% | 27.8% | 0.0% | 1.5% | 0.0% | 0.0% | 2.0% | 22.3% |
| 040136164003 | Yes | 100.0% | <mark>8.7%</mark> | 1.8% | 0.0% | 4.5% | <mark>79.1%</mark> | 0.0% | 0.0% | 7.7% |
| 040136164004 | No | 100.0% | 89.9% | 16.1% | 3.1% | 0.0% | 0.0% | 0.0% | 0.5% | 6.5% |
| 040136164005 | No | 100.0% | 56.5% | 0.0% | 0.0% | 0.0% | 43.5% | 0.0% | 0.0% | 0.0% |
| 040136165001 | No | 100.0% | 87.1% | 13.8% | 1.2% | 0.1% | 0.0% | 0.0% | 1.3% | 10.2% |
| 040136165002 | No | 100.0% | 76.6% | 30.2% | 4.9% | 2.9% | 5.6% | 0.0% | 8.0% | 1.9% |
| 040136165003 | No | 100.0% | 85.9% | 31.0% | 2.1% | 0.0% | 0.1% | 0.0% | 4.9% | 7.1% |
| 040136166001 | No | 100.0% | 84.8% | 42.0% | 1.9% | 0.0% | 0.0% | 0.0% | 0.8% | 12.5% |
| 040136166002 | No | 100.0% | 69.7% | 26.9% | 0.0% | 2.6% | 2.7% | 0.0% | 13.2% | 11.8% |
| 040136166003 | No | 100.0% | 92.7% | 19.5% | 0.0% | 0.2% | 2.4% | 0.0% | 0.0% | 4.7% |
| 040136166004 | No | 100.0% | 69.0% | 27.0% | 4.1% | 0.2% | 0.0% | 0.0% | 9.4% | 17.3% |
| 040136167001 | No | 100.0% | 75.5% | 22.0% | 2.4% | 0.3% | 0.8% | 0.0% | 6.9% | 14.1% |
| 040136167002 | No | 100.0% | 83.9% | 4.1% | 0.0% | 4.7% | 2.3% | 0.0% | 0.0% | 9.0% |

| | Minority Above Average | Total | | Hispanic or | | American | | Native | | |
|------------------------------|---------------------------|------------------|----------------|----------------|--------------|--------------|--------------|----------|---------------|----------------|
| GEO ID | %? | Population | White | Latino | Black | Indian | Asian | Hawaiian | Other | TwoRaces |
| 040136168001 | No | 100.0% | 78.6% | 33.9% | 0.0% | 0.0% | 2.9% | 0.0% | 0.0% | 18.5% |
| 040136168002 | No | 100.0% | 88.4% | 2.0% | 0.0% | 0.0% | 3.2% | 0.0% | 2.0% | 6.4% |
| 040136168003 | Yes | 100.0% | 48.2% | 48.8% | 5.4% | 0.0% | 0.0% | 0.0% | 3.2% | 43.3% |
| 040136168004 | No | 100.0% | 69.7% | 15.8% | 0.7% | 1.0% | 17.8% | 0.0% | 0.0% | 10.8% |
| 040136169001 | No | 100.0% | 94.3% | 2.2% | 0.0% | 0.0% | 3.5% | 0.0% | 1.7% | 0.5% |
| 040136169002 040136169003 | No No | 100.0% 100.0% | 85.3% 71.8% | 10.7% 15.1% | 1.1% 3.6% | 0.0% | 5.1% 7.4% | 0.0% | 1.9% 14.4% | 6.6% 2.8% |
| 040136170011 | No | 0.0% | 0.0% | 0.0% | 0.0% | 0.0% | 0.0% | 0.0% | 0.0% | 0.0% |
| 040130170011 040136170021 | Yes | 100.0% | 50.8% | 44.4% | 0.0% | 0.0% | 2.5% | 0.0% | 0.0% | 0.0% |
| 040136170022 | No | 100.0% | 78.8% | 38.0% | 0.0% | 0.0% | 0.0% | 0.0% | 18.3% | 2.9% |
| 040136170023 | No | 100.0% | 68.4% | 22.3% | 0.0% | 5.8% | 17.1% | 0.0% | 7.4% | 1.3% |
| 040136170024 | No | 100.0% | 81.9% | 25.4% | 0.0% | 3.5% | 0.0% | 0.0% | 8.8% | 5.8% |
| 040136170025 | No | 100.0% | 92.1% | 0.0% | 0.0% | 0.0% | 2.1% | 0.0% | 0.0% | 5.8% |
| 040136171001 | No | 100.0% | 87.0% | 14.1% | 2.5% | 0.0% | 3.0% | 0.0% | 2.4% | 5.1% |
| 040136171002 | No | 100.0% | 82.3% | 4.9% | 1.8% | 0.6% | 5.4% | 0.0% | 1.3% | 8.6% |
| 040136172001 | No | 100.0% | 77.9% | 7.3% | 2.6% | 0.0% | 4.1% | 0.0% | 0.0% | 15.4% |
| 040136172002 | No | 100.0% | 66.7% | 6.4% | 0.9% | 0.0% | 18.7% | 7.4% | 3.5% | 2.8% |
| 040136173001 | No | 100.0% | 72.4% | 6.4% | 0.0% | 0.0% | 18.5% | 0.0% | 3.6% | 5.5% |
| 040136173002 | No | 100.0% | 84.9% | 11.1% | 0.0% | 0.0% | 7.1% | 0.0% | 0.1% | 7.8% |
| 040136173003 | No | 100.0% | 87.9% | 7.4% | 1.3% | 0.0% | 0.0% | 0.0% | 0.0% | 10.8% |
| 040136174001 | No | 100.0% | 97.6% | 1.4% | 0.0% | 0.0% | 0.0% | 0.0% | 0.0% | 2.4% |
| 040136174002 | No | 100.0% | 93.8% | 10.8% | 1.1% | 0.0% | 0.0% | 0.0% | 2.8% | 2.4% |
| 040136174003 | No | 100.0% | 76.1% | 22.5% | 12.3% | 2.4% | 0.0% | 0.0% | 4.0% | 5.1% |
| 040136174004 | No | 100.0% | 95.3% | 4.0% | 0.0% | 0.0% | 3.4% | 0.0% | 0.0% | 1.3% |
| 040136174005 | No | 100.0% | 91.9% | 4.8% | 1.3% | 0.4% | 1.3% | 0.0% | 0.0% | 5.1% |
| 040136175001 | No | 100.0% | 90.9% | 0.0% | 0.0% | 2.5% | 0.0% | 0.0% | 0.0% | 6.6% |
| 040136175002 | No | 100.0% | 91.0% | 4.0% | 0.0% | 0.0% | 1.0% | 3.5% | 3.1% | 1.4% |
| 040136175003 | No No | 100.0% | 97.2% | 0.0% | 2.8% 9.7% | 0.0% | 0.0% 4.5% | 0.0% | 0.0% | 0.0% |
| 040136175004 040136176001 | No | 100.0% 100.0% | 66.3% 61.0% | 23.6% 10.6% | 9.7% | 0.0% | 4.5% | 0.0% | 0.7% 7.6% | 18.9% 17.4% |
| 040136176002 | No | 100.0% | 83.8% | 9.4% | 2.9% | 0.0% | 0.0% | 0.0% | 0.0% | 17.4% |
| 040136176003 | No | 100.0% | 84.0% | 39.9% | 0.0% | 0.1% | 4.5% | 0.0% | 0.0% | 11.5% |
| 040136176004 | No | 100.0% | 78.1% | 16.3% | 1.9% | 0.0% | 3.7% | 0.0% | 0.0% | 16.3% |
| 040136177001 | No | 100.0% | 89.5% | 36.3% | 1.1% | 0.0% | 0.0% | 0.0% | 5.7% | 3.6% |
| 040136177002 | No | 100.0% | 74.4% | 36.8% | 0.0% | 0.0% | 15.4% | 0.0% | 0.0% | 10.2% |
| 040136177003 | Yes | 100.0% | 61.5% | 32.0% | 6.0% | 3.1% | 10.6% | 0.0% | 2.2% | 16.7% |
| 040136178001 | No | 100.0% | 72.9% | 10.3% | 4.5% | 1.0% | 14.8% | 0.0% | 0.0% | 6.7% |
| 040136178002 | No | 100.0% | 81.7% | 10.8% | 0.7% | 0.7% | 6.0% | 0.0% | 4.9% | 6.0% |
| 040136179001 | No | 100.0% | 84.5% | 14.4% | 0.0% | 0.0% | 6.6% | 0.0% | 1.8% | 7.0% |
| 040136179002 | No | 100.0% | 85.8% | 3.2% | 0.0% | 0.0% | 6.3% | 0.0% | 0.0% | 7.9% |
| 040136179003 | No | 100.0% | 76.6% | 21.0% | 1.8% | 15.8% | 1.1% | 0.0% | 4.1% | 0.6% |
| 040136180001 | No | 100.0% | 70.6% | 6.7% | 1.7% | 0.0% | 11.1% | 0.0% | 3.5% | 13.1% |
| 040136180002 | No | 100.0% | 83.1% | 15.4% | 3.0% | 0.0% | 0.0% | 0.0% | 1.5% | 12.4% |
| 040136180003 | No | 100.0% | 89.1% | 14.0% | 0.0% | 0.0% | 6.4% | 0.0% | 0.0% | 4.6% |
| 040136181001 | No | 100.0% | 88.5% | 18.4% | 0.6% | 0.0% | 0.0% | 0.0% | 5.5% | 5.4% |
| 040136181002 | No | 100.0% | 60.8% | 16.2% | 1.3% | 0.0% | 4.4% | 0.0% | 9.8% | 23.7% |
| 040136181003 | No | 100.0% | 85.2% | 8.8% | 7.5% | 0.0% | 0.0% | 0.0% | 0.0% | 7.3% |
| 040136182001 | No | 100.0% | 82.1% | 16.0% 21.8% | 0.7% | 2.1% 6.5% | 0.4% | 0.0% | 5.8% | 8.9% |
| 040136182002 040136183001 | No | 100.0% | 77.6% | | 0.9% | | | 0.0% | 1.7% | 13.4% |
| 040136183001 | No No | 100.0% | 90.6% 68.2% | 12.3% 16.9% | 0.2% | 0.8% | 0.0% | 0.0% | 0.0% | 8.4% 18.6% |
| 040130183002 040136184001 | Yes | 100.0% | 58.7% | 38.1% | 8.8% | 0.0% | 4.0% | 0.0% | 0.2% | 29.3% |
| 040136184002 | Yes | 100.0% | 66.8% | 36.8% | 1.5% | 3.5% | 5.1% | 0.0% | 6.4% | 16.7% |
| 040136184002 | No | 100.0% | 80.0% | 14.2% | 4.1% | 0.1% | 0.8% | 0.0% | 1.3% | 13.8% |
| 040136185001 | Yes | 100.0% | 49.8% | 29.4% | 4.1% | 14.8% | 1.1% | 0.0% | 8.8% | 5.4% |
| 040136185002 | No | 100.0% | 83.0% | 28.3% | 10.4% | 0.0% | 0.0% | 0.0% | 2.8% | 3.8% |
| 040136186001 | Yes | 100.0% | 53.1% | 33.9% | 6.1% | 0.0% | 5.9% | 0.0% | 14.2% | 20.7% |
| 040136186002 | Yes | 100.0% | 72.2% | 42.4% | 1.6% | 3.5% | 1.0% | 0.0% | 7.5% | 14.2% |
| 040136186003 | No | 100.0% | 78.5% | 25.3% | 0.2% | 0.3% | 0.6% | 0.0% | 11.8% | 8.6% |
| 040136187001 | Yes | 100.0% | 80.8% | 47.2% | 1.7% | 1.0% | 3.5% | 0.0% | 12.1% | 0.8% |
| 040136187002 | Yes | 100.0% | 66.0% | 43.9% | 1.8% | 0.7% | 1.9% | 0.0% | 5.0% | 24.8% |
| 040136188001 | Yes | 100.0% | 71.2% | 46.8% | 9.8% | 0.0% | 0.0% | 0.0% | 15.0% | 4.0% |

| | Minority Above Average | Total | | Hispanic or | | American | | Native | | |
|--------------|---------------------------|------------|--------------------|-------------|-------------------|----------|-------|----------|-------|--------------|
| GEO ID | %? | Population | White | Latino | Black | Indian | Asian | Hawaiian | Other | TwoRaces |
| 040136188002 | Yes | 100.0% | 57.7% | 46.3% | 12.4% | 0.0% | 0.0% | 1.1% | 12.8% | 16.0% |
| 040136188003 | Yes | 100.0% | 66.4% | 41.1% | 11.1% | 0.0% | 0.0% | 0.0% | 3.1% | 19.5% |
| 040136188004 | Yes | 100.0% | 57.0% | 38.0% | 17.5% | 0.0% | 0.0% | 0.0% | 23.3% | 2.2% |
| 040136189001 | No | 100.0% | 80.2% | 14.3% | 1.7% | 0.0% | 0.0% | 0.0% | 10.4% | 7.7% |
| 040136189002 | Yes | 100.0% | 56.0% | 50.5% | 0.0% | 0.0% | 0.3% | 0.0% | 5.0% | 38.6% |
| 040136189003 | No | 100.0% | 83.4% | 36.7% | 0.0% | 0.0% | 0.0% | 0.0% | 0.0% | 16.6% |
| 040136189004 | No | 100.0% | 88.7% | 2.5% | 8.8% | 0.0% | 0.0% | 0.0% | 2.5% | 0.0% |
| 040136189005 | No | 100.0% | 66.0% | 5.7% | 19.3% | 0.0% | 8.4% | 0.0% | 0.0% | 6.2% |
| 040136190001 | No | 100.0% | 70.4% | 15.6% | 2.3% | 0.0% | 0.0% | 0.0% | 13.6% | 13.7% |
| 040136190002 | No | 100.0% | 88.0% | 9.2% | 6.2% | 0.0% | 3.4% | 0.0% | 0.0% | 2.5% |
| 040136190003 | Yes | 100.0% | 57.4% | 39.0% | 11.3% | 25.0% | 2.4% | 0.0% | 2.5% | 1.4% |
| 040136191001 | Yes | 100.0% | 43.8% | 25.4% | 38.0% | 0.5% | 0.0% | 0.0% | 12.3% | 5.4% |
| 040136191002 | No | 100.0% | 72.0% | 9.5% | 13.2% | 8.1% | 1.5% | 0.0% | 2.5% | 2.7% |
| 040136192001 | No | 100.0% | 71.8% | 31.9% | 8.5% | 8.3% | 0.0% | 0.0% | 3.1% | 8.3% |
| 040136192002 | No | 100.0% | 60.0% | 17.1% | 10.6% | 3.7% | 10.9% | 0.0% | 5.7% | 9.1% |
| 040136192003 | No | 100.0% | 84.5% | 16.8% | 1.7% | 0.0% | 0.0% | 0.0% | 8.0% | 5.8% |
| 040136193001 | No | 100.0% | 77.0% | 12.4% | 8.2% | 0.2% | 0.8% | 0.0% | 0.8% | 13.1% |
| 040136193002 | Yes | 100.0% | 79.2% | 65.6% | 0.0% | 0.0% | 0.4% | 0.0% | 14.3% | 6.1% |
| 040136193003 | Yes | 100.0% | 61.8% | 38.4% | 6.6% | 3.4% | 7.2% | 0.0% | 12.5% | 8.6% |
| 040136194001 | No | 100.0% | 66.4% | 30.9% | 6.0% | 3.4% | 4.4% | 0.0% | 7.7% | 12.0% |
| 040136194002 | Yes | 100.0% | <mark>68.8%</mark> | 36.0% | 5.1% | 0.0% | 2.3% | 0.0% | 14.2% | 9.5% |
| 040136194003 | No | 100.0% | 58.6% | 21.5% | 12.2% | 5.6% | 1.7% | 0.0% | 7.6% | 14.4% |
| 040136195001 | No | 100.0% | 85.4% | 13.7% | 0.0% | 0.0% | 0.0% | 0.0% | 0.0% | 14.6% |
| 040136195002 | No | 100.0% | 70.4% | 27.7% | 2.9% | 0.0% | 0.9% | 0.0% | 0.0% | 25.9% |
| 040136195003 | Yes | 100.0% | 48.5% | 45.3% | 1.3% | 0.0% | 2.6% | 0.0% | 12.2% | 35.5% |
| 040136196011 | No | 0.0% | 0.0% | 0.0% | 0.0% | 0.0% | 0.0% | 0.0% | 0.0% | 0.0% |
| 040136196021 | No | 100.0% | 74.2% | 22.1% | 0.9% | 0.1% | 2.4% | 0.0% | 6.6% | 15.7% |
| 040136197001 | No | 100.0% | 85.5% | 4.0% | 0.0% | 0.0% | 4.5% | 0.0% | 0.1% | 9.9% |
| 040136197002 | No | 100.0% | 65.5% | 21.4% | 6.3% | 0.0% | 8.9% | 2.8% | 0.0% | 16.5% |
| 040136197003 | No | 100.0% | 88.6% | 42.9% | 7.4% | 0.0% | 0.0% | 1.2% | 0.8% | 2.0% |
| 040136198001 | No | 100.0% | 69.6% | 8.5% | 7.1% | 0.0% | 14.1% | 0.0% | 0.8% | 8.4% |
| 040136198002 | No | 100.0% | 54.4% | 4.3% | 4.7% | 3.9% | 24.2% | 0.0% | 0.0% | 12.7% |
| 040136198003 | No | 100.0% | 77.7% | 29.1% | 4.1% | 0.0% | 5.4% | 0.0% | 1.7% | 11.2% |
| 040136199001 | No | 100.0% | 67.5% | 19.8% | 0.0% | 0.0% | 10.2% | 0.0% | 0.0% | 22.2% |
| 040136199002 | Yes | 100.0% | 25.7% | 0.8% | 0.0% | 0.0% | 73.5% | 0.0% | 0.8% | 0.0% |
| 040136199003 | No | 100.0% | 87.2% | 6.0% | 0.0% | 0.0% | 9.5% | 0.0% | 1.9% | 1.3% |
| 040136199004 | Yes | 100.0% | 49.3% | 14.6% | 0.0% | 0.0% | 36.1% | 0.0% | 3.8% | 10.7% |
| 040137233041 | Yes | 100.0% | 49.9% | 51.1% | 3.0% | 0.0% | 0.0% | 0.0% | 43.2% | 3.9% |
| 040137233042 | No | 100.0% | 70.7% | 30.0% | 0.0% | 0.9% | 0.0% | 0.0% | 15.5% | 12.9% |
| 040137233043 | No | 100.0% | 89.0% | 1.3% | 1.6% | 1.3% | 0.6% | 0.0% | 0.0% | 7.5% |
| 040137233044 | Yes | 100.0% | 64.8% | 69.5% | 0.0% | 0.6% | 0.0% | 0.0% | 28.3% | 6.3% |
| 040137233051 | Yes | 100.0% | 54.2% | 63.3% | 1.2% | 4.4% | 0.0% | 0.0% | 23.8% | 16.4% |
| 040137233052 | Yes | 100.0% | 30.7% | 57.1% | 6.0% | 15.7% | 0.0% | 0.0% | 22.9% | 24.8% |
| 040137233061 | Yes | 100.0% | 57.4% | 38.4% | 14.0% | 6.6% | 1.5% | 0.4% | 13.2% | 6.9% |
| 040137233071 | No | 100.0% | 72.4% | 22.8% | 3.5% | 0.9% | 5.1% | 0.0% | 10.7% | 7.3% |
| 040137233091 | No | 100.0% | 93.4% | 19.1% | 0.0% | 0.0% | 0.0% | 0.0% | 0.7% | 5.9% |
| 040137233092 | No | 100.0% | 93.5% | 13.5% | 2.7% | 0.0% | 0.0% | 0.0% | 2.1% | 1.7% |
| 040137233093 | No | 100.0% | 100.0% | 0.0% | 0.0% | 0.0% | 0.0% | 0.0% | 0.0% | 0.0% |
| 040137233101 | No | 100.0% | 79.4% | 19.3% | 1.3% | 0.8% | 2.7% | 0.0% | 5.1% | 10.8% |
| 040137233111 | No | 100.0% | 88.7% | 25.1% | 4.3% | 0.0% | 2.4% | 0.0% | 0.8% | 3.8% |
| 040137233112 | No | 100.0% | 73.4% | 18.3% | 3.5% | 5.8% | 0.0% | 0.0% | 6.3% | 11.0% |
| 040138100001 | No | 100.0% | 69.6% | 15.7% | 6.7% | 2.5% | 7.4% | 0.0% | 5.8% | 8.1% |
| 040138101001 | No | 100.0% | 92.7% | 2.1% | 0.0% | 0.3% | 3.9% | 0.0% | 0.0% | 3.1% |
| 040138101002 | No | 100.0% | 86.1% | 6.1% | 0.7% | 0.0% | 6.5% | 0.0% | 0.0% | 6.8% |
| 040138101003 | No | 100.0% | 82.9% | 13.2% | 3.7% | 0.0% | 5.2% | 0.0% | 4.6% | 3.6% |
| 040138101004 | No | 100.0% | 82.4% | 6.8% | 0.5% | 0.7% | 11.1% | 0.0% | 2.9% | 2.4% |
| 040138102001 | No | 100.0% | 60.8% | 17.7% | 9.4% | 2.0% | 11.8% | 0.0% | 4.6% | 11.4% |
| 040138102002 | No | 100.0% | 74.9% | 13.6% | 4.2% | 0.7% | 10.7% | 0.0% | 3.9% | 5.7% |
| 040138103001 | No | 100.0% | 51.9% | 16.2% | 6.7% | 0.5% | 20.8% | 0.0% | 2.4% | 17.8% |
| 040138103002 | Yes | 100.0% | 55.4% | 22.9% | <mark>4.9%</mark> | 1.4% | 23.7% | 0.0% | 1.1% | 13.5% |
| 040138103003 | No | 100.0% | 72.2% | 14.2% | 0.0% | 3.1% | 8.8% | 0.0% | 4.1% | 11.7% |
| 040138103004 | Yes | 100.0% | 41.2% | 13.1% | 13.6% | 5.0% | 17.5% | 6.3% | 2.4% | 14.0% |

| | Minority Above Average | Total | 14/L 14 | Hispanic or | DL | American | • | Native | 01 | T |
|----------------------------------------------|---------------------------|------------------|----------------|---------------|---------------|----------|---------------|----------|--------------------|----------|
| GEO ID | %? | Population | White | Latino | Black | Indian | Asian | Hawaiian | Other | TwoRaces |
| 040138104001 | No | 100.0% | 54.2% | 8.2% | 0.0% | 0.0% | 39.3% | 0.0% | 0.0% | 6.5% |
| 040138104002 | No | 100.0% | 46.0% | 0.0% | 18.4% | 0.0% | 11.8% | 0.0% | 6.7% | 17.2% |
| 040138104003 | No | 100.0% | 72.6% | 33.7% | 2.2% | 0.0% | 8.7% | 0.0% | 0.9% | 15.7% |
| 040138104004 | No | 100.0% | 69.5% | 11.3% | 3.4% | 0.0% | 14.5% | 0.0% | 0.6% | 12.0% |
| 040138105001 | No | 100.0% | 51.1% | 12.0% | 2.5% | 0.0% | 26.1% | 0.0% | 2.6% | 17.8% |
| 040138105002 | No | 100.0% | 80.3% | 23.7% | 4.2% | 0.0% | 11.4% | 0.0% | 0.8% | 3.3% |
| 040138105003 | No | 100.0% | 82.3% | 11.7% | 0.5% | 0.9% | 10.7% | 0.0% | 1.0% | 4.6% |
| 040138106001 | No | 100.0% | 77.5% | 13.4% | 0.0% | 0.0% | 5.1% | 0.0% | 6.3% | 11.1% |
| 040138106002 | No | 100.0% | 89.9% | 25.9% | 0.6% | 0.1% | 3.2% | 0.0% | 6.1% | 0.1% |
| 040138106003 | No | 100.0% | 52.2% | 16.7% | 3.8% | 0.0% | 16.2% | 2.1% | 1.9% | 23.8% |
| 040138106004 | No | 100.0% | 56.7% | 12.0% | 12.9% | 5.9% | 23.6% | 0.0% | 1.0% | 0.0% |
| 040138107001 | No | 100.0% | 72.9% | 7.8% | 16.7% | 0.0% | 6.2% | 0.0% | 1.0% | 3.2% |
| 040138107002 | Yes | 100.0% | 50.8% | 15.8% | 1.9% | 13.7% | 12.0% | 0.0% | 0.0% | 21.5% |
| 040138107003 | Yes | 100.0% | 57.0% | 25.2% | 0.0% | 0.0% | 13.1% | 0.0% | 3.7% | 26.1% |
| 040138107004 | Yes | 100.0% | 32.1% | 13.1% | 10.2% | 41.7% | 0.0% | 0.0% | 5.6% | 10.5% |
| 040138107005 | No | 100.0% | 89.2% | 28.2% | 0.4% | 0.0% | 0.1% | 0.0% | 4.2% | 6.1% |
| 040138108001 | Yes | 100.0% | 46.5% | 25.0% | 6.6% | 0.2% | 26.0% | 0.0% | 1.5% | 19.2% |
| 040138108002 | No | 100.0% | 61.4% | 10.6% | 0.0% | 9.1% | 16.3% | 0.0% | 0.7% | 12.5% |
| 040138109001 | No | 100.0% | 89.0% | 17.9% | 0.0% | 2.5% | 0.0% | 0.0% | 0.6% | 8.0% |
| 040138109002 | No | 100.0% | 64.0% | 20.6% | 0.6% | 2.9% | 11.3% | 0.0% | 5.4% | 15.9% |
| 040138109003 | Yes | 100.0% | 54.7% | 26.0% | 14.1% | 0.0% | 8.0% | 0.0% | <mark>21.1%</mark> | 2.0% |
| 040138109004 | No | 100.0% | 91.2% | 14.7% | 0.9% | 0.0% | 0.7% | 0.0% | 0.0% | 7.1% |
| 040138110001 | No | 100.0% | 88.1% | 9.5% | 0.0% | 0.0% | 8.4% | 0.0% | 3.5% | 0.0% |
| 040138110002 | No | 100.0% | 68.6% | 26.8% | 2.5% | 1.8% | 3.4% | 0.0% | 7.7% | 16.1% |
| 040138111001 | No | 100.0% | 67.7% | 10.6% | 10.1% | 0.0% | 9.2% | 0.0% | 0.8% | 12.2% |
| 040138111002 | No | 100.0% | 54.2% | 10.4% | 1.3% | 0.0% | 21.2% | 0.0% | 4.3% | 19.1% |
| 040138112001 | Yes | 100.0% | 44.5% | 28.9% | 17.3% | 4.2% | 13.9% | 0.0% | 15.0% | 5.1% |
| 040138112002 | Yes | 100.0% | 50.3% | 20.3% | 8.1% | 0.3% | 17.0% | 0.0% | 3.1% | 21.2% |
| 040138113001 | No | 100.0% | 78.5% | 24.1% | 2.3% | 4.7% | 3.6% | 0.0% | 3.8% | 7.1% |
| 040138113002 | No | 100.0% | 87.1% | 11.3% | 1.2% | 0.9% | 6.0% | 0.0% | 2.2% | 2.6% |
| 040138114001 | No | 100.0% | 94.9% | 2.9% | 0.0% | 0.0% | 2.2% | 0.0% | 0.0% | 2.9% |
| 040138114002 | No | 100.0% | 63.1% | 14.2% | 0.8% | 3.5% | 11.3% | 0.0% | 6.3% | 15.0% |
| 040138114003 | No | 100.0% | 73.5% | 32.7% | 16.3% | 1.8% | 2.9% | 0.0% | 0.7% | 4.7% |
| 040138114004 | No | 100.0% | 73.0% | 10.9% | 1.5% | 0.0% | 17.0% | 0.0% | 0.0% | 8.4% |
| 040138115001 | No | 100.0% | 67.0% | 15.4% | 2.5% | 0.0% | 21.5% | 0.0% | 3.8% | 5.2% |
| 040138116001 | No | 100.0% | 68.7% | 12.9% | 8.6% | 0.0% | 10.4% | 0.0% | 0.7% | 11.6% |
| 040138116002 | No | 100.0% | 83.7% | 14.6% | 3.7% | 1.3% | 4.8% | 0.0% | 1.6% | 5.0% |
| 040138116003 | No | 100.0% | 84.7% | 25.9% | 2.7% | 0.0% | 1.9% | 0.0% | 10.7% | 0.0% |
| 040138117001 | No | 100.0% | 73.0% | 14.4% | 2.9% | 0.0% | 8.4% | 0.0% | 10.0% | 5.6% |
| 040138117002 | Yes | 100.0% | 51.8% | 25.7% | 14.5% | 9.8% | 0.8% | 0.0% | 16.5% | 6.6% |
| 040138117003 | No | 100.0% | 76.4% | 25.2% | 0.1% | 1.3% | 0.7% | 0.0% | 9.1% | 12.5% |
| 040138118001 | No | 100.0% | 64.2% | 5.7% | 1.8% | 0.0% | 29.0% | 0.0% | 0.4% | 4.6% |
| 040138119001 | Yes | 100.0% | 66.0% | 35.0% | 4.0% | 1.4% | 7.5% | 2.1% | 0.0% | 18.9% |
| 040138119002 | No | 100.0% | 61.0% | 11.1% | 0.0% | 0.0% | 14.9% | 0.0% | 1.0% | 23.1% |
| 040138119003 | No | 100.0% | 84.6% | 11.6% | 0.0% | 0.0% | 1.9% | 0.0% | 0.0% | 13.5% |
| 040138119004 | No | 100.0% | 46.3% | 6.5% | 34.8% | 0.0% | 6.6% | 0.0% | 0.0% | 12.3% |
| 040138120001 | No | 100.0% | 68.8% | 19.6% | 0.6% | 2.2% | 5.9% | 0.0% | 14.8% | 7.7% |
| 040138120002 | No | 100.0% | 54.6% | 18.2% | 12.7% | 13.1% | 4.9% | 0.0% | 4.5% | 10.2% |
| 040138120003 | Yes | 100.0% | 59.9% | 58.5% | 0.0% | 1.2% | 7.1% | 1.2% | 19.8% | 10.8% |
| 040138121001 | Yes | 100.0% | 52.9% | 30.7% | 6.5% | 2.3% | 12.5% | 0.0% | 12.6% | 13.2% |
| 040138121002 | No | 100.0% | 60.7% | 12.6% | 5.5% | 0.0% | 18.2% | 0.0% | 0.9% | 14.6% |
| 040138121003 | No | 100.0% | 62.1% | 11.3% | 5.9% | 6.8% | 10.2% | 0.0% | 2.6% | 12.6% |
| 040138121005 | Yes | 100.0% | 44.2% | 33.2% | 3.3% | 0.0% | 31.0% | 0.0% | 5.1% | 12.0% |
| 040138122001 | No | 100.0% | 67.1% | 10.3% | 13.5% | 0.0% | 12.3% | 0.2% | 0.0% | 6.8% |
| 040138122002 | No | 100.0% | 66.6% | 10.3% | 0.0% | 0.0% | 12.3% | 0.2% | 1.7% | 15.7% |
| 040138122003 | No | 100.0% | 77.2% | 22.3% | 0.0% | 0.1% | 15.0% | 0.0% | 0.0% | 7.9% |
| | | | | 3.6% | | 0.0% | 15.0% | | | |
| 040138122005 | No | 100.0% | 73.6% | | 4.9% | | | 0.0% | 3.6% | 5.9% |
| 040138123001 | No | 100.0% | 61.5% | 16.9% | 1.3% | 0.6% | 31.0% | 0.0% | 2.2% | 3.4% |
| THUR DOT THUR - | No | 100.0% | 60.5% | 5.6% | 10.3% | 0.0% | 16.0% | 0.0% | 2.1% | 11.1% |
| 040138123002 | | | | | | | | | | |
| 040138123002 040138123003 040138124001 | No No | 100.0% 100.0% | 67.6% 75.7% | 27.6% 7.0% | 0.0% 21.7% | 0.0% | 27.2% 2.6% | 0.0% | 0.0% 0.0% | 5.2% |

| | Minority Above Average | Total | | Hispanic or | | American | | Native | | |
|------------------------------|---------------------------|-------------------------|----------------|----------------|----------------------|---------------------|----------------------|---------------------|--------------|--------------|
| GEO ID | %? | Population | White | Latino | Black | Indian | Asian | Hawaiian | Other | TwoRaces |
| 040138124003 | Yes | 100.0% | 46.2% | 11.3% | 3.5% | 0.0% | 35.6% | 0.0% | 0.0% | 14.7% |
| 040138124004 | No | 100.0% | 78.8% | 20.6% | 3.7% | 0.0% | 6.4% | 0.0% | 0.4% | 10.6% |
| 040138124005 | No | 0.0% | 0.0% | 0.0% | 0.0% | 0.0% | 0.0% | 0.0% | 0.0% | 0.0% |
| 040138124006 | No | 100.0% | 62.9% | 25.7% | 15.8% 6.0% | 2.4% | 0.0% | 0.0% | 10.6% | 8.3% |
| 040138125001 | Yes No | 100.0% 100.0% | 52.9% | 23.6% | | 0.5% 0.0% | 11.9% 4.4% | 0.0% 0.0% | 5.3% | 23.3% |
| 040138126001 040138126002 | NO | 100.0% | 82.5% 61.2% | 19.4% 17.0% | 1.3% 0.0% | 0.0% | 4.4% | 0.0% | 3.3% 1.1% | 8.5% |
| 040138126002 | No | 100.0% | 68.9% | 5.4% | 13.6% | 0.0% | 5.6% | 0.0% | 1.1% | 10.1% |
| 040138120003 | No | 100.0% | 73.7% | 1.6% | 2.5% | 0.2% | 22.5% | 0.0% | 1.0% | 0.3% |
| 040138127001 | No | 100.0% | 52.7% | 13.7% | 5.2% | 0.9% | 24.4% | 0.0% | 5.5% | 11.3% |
| 040138127003 | No | 100.0% | 54.8% | 15.7% | 0.0% | 0.0% | 32.7% | 0.0% | 0.0% | 12.5% |
| 040138127004 | No | 100.0% | 67.6% | 17.3% | 9.9% | 0.0% | 12.2% | 0.0% | 7.5% | 2.8% |
| 040138128011 | Yes | 100.0% | 49.6% | 20.3% | 0.9% | 0.0% | 42.9% | 0.0% | 4.0% | 2.5% |
| 040138128012 | No | 100.0% | 58.5% | 12.3% | 11.5% | 0.0% | 24.3% | 0.0% | 1.1% | 4.5% |
| 040138128021 | No | 100.0% | 52.8% | 7.3% | 3.4% | 0.0% | 26.9% | 0.0% | 0.0% | 16.9% |
| 040138128022 | No | 100.0% | 53.8% | 14.0% | 10.3% | 0.6% | 18.9% | 0.0% | 2.7% | 13.7% |
| 040138128023 | No | 100.0% | 63.0% | 20.5% | 6.7% | 1.3% | 16.8% | 1.6% | 6.0% | 4.7% |
| 040138129001 | No | 100.0% | 53.0% | 9.7% | 0.0% | 0.0% | 38.3% | 0.0% | 3.8% | 5.0% |
| 040138129002 | No | 100.0% | 71.4% | 10.7% | 6.2% | 0.0% | 12.8% | 0.0% | 4.3% | 5.3% |
| 040138130001 | No | 100.0% | 89.1% | 3.4% | 0.4% | 0.2% | 3.3% | 0.0% | 1.2% | 5.7% |
| 040138130002 | Yes | 100.0% | 41.2% | 12.2% | 22.6% | 1.0% | 20.7% | 0.0% | 0.0% | 14.5% |
| 040138130003 | Yes | 100.0% | 31.2% | 3.2% | 0.8% | 1.8% | 65.0% | 0.0% | 0.0% | 1.2% |
| 040138130004 | No | 100.0% | 44.6% | 4.1% | 10.1% | 0.0% | 32.0% | 0.0% | 1.3% | 12.0% |
| 040138131001 | No | 100.0% | 63.7% | 6.6% | 0.8% | 0.0% | 28.4% | 0.0% | 0.0% | 7.2% |
| 040138131002 | No | 100.0% | 62.6% | 9.7% | 3.0% | 4.6% | 16.1% | 0.3% | 0.6% | 12.8% |
| 040138132001 | No | 100.0% | 59.1% | 12.6% | 1.7% | 2.5% | 28.9% | 0.0% | 5.3% | 2.6% |
| 040138132002 | No | 100.0% | 68.9% | 8.7% | 2.8% | 0.0% | 20.7% | 0.0% | 3.2% | 4.4% |
| 040138133001 | No | 100.0% | 71.0% | 12.9% | 1.9% | 0.0% | 9.4% | 0.0% | 6.2% | 11.4% |
| 040138133002 | No | 100.0% | 70.7% | 13.4% | 1.2% | 0.5% | 8.7% | 2.6% | 0.9% | 15.4% |
| 040138133003 | No | 100.0% | 69.5% | 6.8% | 0.0% | 0.1% | 22.7% | 0.0% | 0.0% | 7.8% |
| 040138134001 | No | 100.0% | 77.3% | 13.8% | 0.0% | 3.7% | 7.8% | 0.0% | 0.0% | 11.2% |
| 040138134002 | Yes | 100.0% | 81.0% | 55.5% | 0.0% | 0.0% | 0.0% | 0.0% | 11.7% | 7.3% |
| 040138134003 | No | 100.0% | 75.1% | 15.5% | 2.6% | 0.0% | 7.5% | 0.0% | 0.0% | 14.9% |
| 040138134004 | No | 100.0% | 63.8% | 13.2% | 5.1% | 0.0% | 17.5% | 0.0% | 0.0% | 13.7% |
| 040138135001 | No | 100.0% | 80.7% | 13.3% | 0.0% | 0.0% | 16.0% | 0.0% | 0.0% | 3.4% |
| 040138135002 | No | 100.0% | 78.6% | 13.1% | 0.0% | 0.0% | 10.8% | 0.0% | 3.1% | 7.6% |
| 040138135003 | No | 100.0% | 68.4% | 6.0% | 0.0% | 0.0% | 21.9% | 0.0% | 0.2% | 9.5% |
| 040138136001 | No | 100.0% | 68.5% | 11.2% | 1.1% | 0.4% | 9.6% | 0.3% | 0.6% | 19.4% |
| 040138136002 | No | 100.0% | 82.0% | 10.1% | 1.5% | 0.0% | 10.3% | 0.0% | 0.0% | 6.2% |
| 040138136003 | No | 100.0% | 89.2% | 6.6% | 0.0% | 0.0% | 5.1% | 0.0% | 1.8% | 4.0% |
| 040138137001 | No | 100.0% | 97.3% | 0.9% | 0.9% | 0.0% | 0.8% | 0.0% | 0.9% | 0.0% |
| 040138137002 | No | 100.0% | 93.8% | 3.0% | 0.6% | 0.0% | 2.1% 0.0% | 0.0% | 0.7% | 2.7% |
| 040138138001 | No | 100.0% | 96.1% | 1.5% | 0.0% | 0.0% | 2.3% | 0.0% | 0.0% | 3.9% |
| 040138138002 | No | 100.0% | 94.9% | 0.0% | 1.1% | 0.0% | | 0.0% | 0.0% | 1.7% |
| 040138138003 040138139001 | No No | 100.0% 100.0% | 97.9% 70.7% | 1.4% 22.5% | 0.0% 5.9% | 0.0% | 0.0% | 0.0% | 1.4% 5.7% | 0.7% 7.3% |
| 040138139001 | No | 100.0% | 70.7% | 22.3% | 2.1% | 0.4% | 3.0% | 0.0% | 1.5% | 20.8% |
| 040138139002 | No | 100.0% | 72.3% | 14.6% | 7.4% | 0.4% | 5.6% | 0.0% | 0.0% | 8.7% |
| 040138140001 | No | 100.0% | 83.6% | 5.2% | 12.1% | 0.0% | 0.8% | 0.0% | 1.4% | 2.0% |
| 040138140002 | No | 100.0% | 85.7% | 1.9% | 0.0% | 0.0% | 2.1% | 0.0% | 0.0% | 12.2% |
| 040138140002 | No | 100.0% | 88.2% | 1.9% | 4.4% | 0.0% | 3.9% | 0.0% | 0.0% | 3.5% |
| 040138141001 | No | 100.0% | 64.2% | 22.0% | 13.3% | 0.0% | 2.5% | 0.0% | 10.5% | 9.5% |
| 040138141002 | No | 100.0% | 62.9% | 10.2% | 14.1% | 0.0% | 7.8% | 0.0% | 2.3% | 12.9% |
| 040138141003 | No | 100.0% | 75.2% | 14.8% | 2.8% | 0.7% | 3.9% | 0.9% | 9.2% | 7.3% |
| 040138142001 | No | 100.0% | 64.0% | 11.7% | 8.3% | 0.0% | 15.8% | 0.0% | 0.0% | 11.9% |
| 040138142002 | No | 100.0% | 68.4% | 13.7% | 1.7% | 0.0% | 13.6% | 0.0% | 2.7% | 13.5% |
| 040138143001 | No | 100.0% | 90.5% | 27.8% | 1.2% | 0.0% | 3.6% | 0.0% | 0.0% | 4.7% |
| 040138143002 | No | 100.0% | 78.0% | 11.6% | 0.0% | 0.0% | 15.2% | 0.0% | 1.7% | 5.2% |
| 040138143003 | No | 100.0% | 66.6% | 24.4% | 4.1% | 0.0% | 5.8% | 0.0% | 21.4% | 2.2% |
| 040138144001 | No | 100.0% | 82.9% | 19.5% | 1.2% | 0.6% | 9.0% | 0.0% | 0.9% | 5.5% |
| 040138144002 | No | 100.0% | 80.9% | 27.0% | 0.4% | 0.0% | 3.0% | 0.0% | 1.4% | 14.3% |
| 040138145001 | Yes | 100.0% | 70.4% | 40.0% | 2.7% | 0.1% | 3.7% | 0.0% | 16.8% | |

| | Minority Above Average | Total | | Hispanic or | | American | | Native | | |
|--------------|---------------------------|------------|-------|-------------|-------|----------|-------|----------|-------|----------|
| GEO ID | %? | Population | White | Latino | Black | Indian | Asian | Hawaiian | Other | TwoRaces |
| 040138145002 | No | 100.0% | 74.8% | 14.9% | 0.0% | 2.7% | 3.9% | 0.0% | 1.5% | 17.1% |
| 040138145003 | No | 100.0% | 89.8% | 25.0% | 0.8% | 1.7% | 2.6% | 0.0% | 0.0% | 5.1% |
| 040138145004 | No | 100.0% | 70.2% | 4.3% | 7.5% | 0.0% | 8.2% | 0.0% | 4.3% | 9.8% |
| 040138146001 | No | 100.0% | 84.4% | 32.7% | 0.0% | 0.0% | 0.0% | 0.2% | 2.1% | 13.4% |
| 040138146002 | No | 100.0% | 65.3% | 14.4% | 10.7% | 3.9% | 5.0% | 0.0% | 0.0% | 15.1% |
| 040138146003 | No | 100.0% | 79.2% | 21.1% | 0.0% | 0.0% | 0.5% | 0.0% | 15.4% | 5.0% |
| 040138147001 | No | 100.0% | 76.7% | 12.4% | 3.2% | 0.0% | 9.3% | 0.4% | 3.5% | 6.9% |
| 040138147002 | No | 100.0% | 79.1% | 17.3% | 1.3% | 0.0% | 6.8% | 0.0% | 6.4% | 6.5% |
| 040138148011 | No | 100.0% | 84.5% | 11.7% | 2.4% | 0.8% | 2.9% | 0.0% | 4.0% | 5.5% |
| 040138148012 | No | 100.0% | 77.9% | 19.0% | 0.0% | 0.7% | 0.9% | 0.0% | 0.0% | 20.5% |
| 040138148021 | No | 100.0% | 71.9% | 17.7% | 20.1% | 0.0% | 0.6% | 0.0% | 2.5% | 4.9% |
| 040138148022 | Yes | 100.0% | 62.3% | 34.1% | 9.0% | 0.0% | 10.8% | 0.0% | 5.1% | 12.7% |
| 040138148023 | No | 100.0% | 86.6% | 5.8% | 3.0% | 0.0% | 2.7% | 0.0% | 1.9% | 5.8% |
| 040138149001 | No | 100.0% | 70.0% | 17.5% | 7.4% | 0.0% | 10.0% | 0.0% | 1.7% | 10.9% |
| 040138149002 | No | 100.0% | 85.8% | 32.8% | 0.5% | 0.7% | 0.0% | 0.0% | 2.8% | 10.2% |
| 040138150001 | No | 100.0% | 75.6% | 33.1% | 0.7% | 0.0% | 3.3% | 0.0% | 0.0% | 20.5% |
| 040138150002 | No | 100.0% | 86.8% | 5.9% | 0.0% | 0.0% | 3.0% | 0.0% | 2.3% | 7.9% |
| 040138150003 | No | 100.0% | 71.3% | 18.9% | 0.0% | 0.0% | 0.0% | 0.0% | 3.1% | 25.6% |
| 040138151001 | No | 100.0% | 54.8% | 16.7% | 2.7% | 0.4% | 27.9% | 0.5% | 1.5% | 12.3% |
| 040138151002 | No | 100.0% | 84.5% | 5.2% | 1.2% | 0.0% | 5.7% | 2.5% | 2.1% | 3.9% |
| 040138151003 | No | 100.0% | 71.1% | 23.1% | 4.5% | 0.0% | 4.6% | 0.0% | 1.9% | 17.9% |
| 040138152011 | No | 100.0% | 65.1% | 19.6% | 7.0% | 0.0% | 7.2% | 0.0% | 6.6% | 14.1% |
| 040138152012 | Yes | 100.0% | 73.0% | 45.0% | 8.5% | 0.0% | 4.1% | 0.0% | 3.9% | 10.5% |
| 040138152021 | No | 100.0% | 87.9% | 26.8% | 1.0% | 0.5% | 3.2% | 0.0% | 2.8% | 4.6% |
| 040138152022 | Yes | 100.0% | 52.2% | 22.7% | 5.3% | 0.0% | 2.7% | 0.0% | 0.0% | 39.8% |
| 040138152031 | No | 100.0% | 67.9% | 20.7% | 5.7% | 0.0% | 10.6% | 0.0% | 3.2% | 12.7% |
| 040138152032 | No | 100.0% | 67.7% | 7.9% | 14.3% | 0.4% | 2.4% | 0.0% | 2.4% | 12.9% |
| 040138153001 | No | 100.0% | 87.6% | 12.4% | 4.5% | 0.0% | 1.8% | 0.0% | 1.0% | 5.3% |
| 040138153002 | No | 100.0% | 71.0% | 8.8% | 1.9% | 0.0% | 7.2% | 0.0% | 8.9% | 11.0% |
| 040138154011 | No | 100.0% | 78.0% | 12.9% | 11.6% | 0.0% | 0.0% | 0.0% | 1.8% | 8.6% |
| 040138154012 | No | 100.0% | 76.9% | 0.0% | 4.6% | 0.0% | 12.1% | 0.0% | 0.0% | 6.3% |
| 040138154013 | No | 100.0% | 91.0% | 5.0% | 0.0% | 0.0% | 0.0% | 0.0% | 0.0% | 9.0% |
| 040138154021 | Yes | 100.0% | 70.9% | 39.0% | 11.0% | 0.0% | 3.8% | 0.0% | 9.4% | 4.9% |
| 040138154022 | No | 100.0% | 77.4% | 16.8% | 5.1% | 0.0% | 2.8% | 0.0% | 2.2% | 12.5% |
| 040138154023 | No | 100.0% | 85.8% | 5.6% | 0.4% | 0.0% | 6.1% | 0.0% | 4.4% | 3.5% |
| 040138155011 | No | 100.0% | 71.0% | 25.0% | 3.8% | 0.0% | 7.6% | 0.0% | 6.3% | 11.2% |
| 040138155012 | No | 100.0% | 86.0% | 2.2% | 0.0% | 5.7% | 3.0% | 0.0% | 0.0% | 5.3% |
| 040138155021 | No | 100.0% | 68.9% | 17.6% | 20.5% | 0.0% | 4.6% | 0.0% | 2.5% | 3.5% |
| 040138155022 | No | 100.0% | 69.4% | 28.2% | 0.0% | 22.0% | 0.8% | 0.0% | 1.6% | 6.2% |
| 040138156011 | No | 100.0% | 73.6% | 13.7% | 0.0% | 0.0% | 11.7% | 0.9% | 8.1% | 5.7% |
| 040138156021 | No | 100.0% | 70.5% | 15.0% | 1.2% | 3.2% | 16.3% | 0.0% | 0.0% | 8.9% |
| 040138156022 | No | 100.0% | 87.1% | 13.4% | 0.0% | 1.4% | 3.3% | 0.0% | 4.3% | 4.0% |
| 040138156023 | No | 100.0% | 78.6% | 17.4% | 2.9% | 1.6% | 1.9% | 0.0% | 2.7% | 12.2% |
| 040138156024 | No | 100.0% | 71.7% | 3.3% | 14.7% | 0.0% | 6.0% | 0.0% | 1.5% | 6.0% |
| 040138157001 | No | 100.0% | 71.3% | 19.2% | 2.6% | 0.0% | 10.0% | 0.0% | 7.8% | 8.3% |
| 040138157002 | Yes | 100.0% | 64.1% | 30.2% | 1.3% | 0.0% | 4.1% | 0.5% | 9.4% | 20.5% |
| 040138158001 | No | 100.0% | 70.9% | 15.2% | 6.7% | 0.0% | 1.9% | 0.0% | 5.2% | 15.3% |
| 040138158002 | No | 100.0% | 70.6% | 22.2% | 7.1% | 0.0% | 3.6% | 0.0% | 9.2% | 9.5% |
| 040138158003 | No | 100.0% | 68.4% | 20.0% | 3.7% | 0.0% | 4.9% | 0.0% | 2.0% | 21.0% |
| 040138159011 | Yes | 100.0% | 45.1% | 12.5% | 18.2% | 0.0% | 30.9% | 0.0% | 0.0% | 5.8% |
| 040138159012 | No | 100.0% | 84.1% | 3.9% | 4.8% | 0.0% | 3.7% | 0.0% | 0.7% | 6.8% |
| 040138159013 | Yes | 100.0% | 44.3% | 11.4% | 0.0% | 0.6% | 43.2% | 1.3% | 6.4% | 4.2% |
| 040138159021 | No | 100.0% | 76.4% | 10.1% | 1.2% | 0.0% | 16.1% | 0.0% | 1.2% | 5.0% |
| 040138159021 | No | 100.0% | 91.6% | 0.3% | 0.0% | 0.0% | 8.4% | 0.0% | 0.0% | 0.0% |
| 040138159022 | No | 100.0% | 92.4% | 7.3% | 0.0% | 2.8% | 0.0% | 0.0% | 0.0% | 4.6% |
| 040138159023 | No | 100.0% | 86.2% | 10.9% | 3.5% | 0.0% | 0.0% | 0.0% | 0.2% | 9.6% |
| 040138160011 | No | 100.0% | 80.2% | 28.9% | 3.5% | 1.3% | 0.2% | 0.0% | 0.4% | 9.6% |
| 040138160012 | | 100.0% | | 19.4% | | 0.0% | 29.2% | | 0.0% | |
| | No | | 63.4% | | 1.3% | | | 0.0% | | 6.0% |
| 040138160022 | No | 100.0% | 89.4% | 9.8% | 0.0% | 0.0% | 4.1% | 0.0% | 0.0% | 6.5% |
| 040138160023 | No | 100.0% | 87.8% | 15.1% | 1.9% | 0.0% | 2.2% | 0.0% | 0.0% | 8.0% |
| 040138160031 | No | 100.0% | 92.0% | 3.5% | 1.1% | 4.3% | 2.5% | 0.0% | 0.1% | 0.0% |
| 040138160032 | Yes | 100.0% | 36.5% | 4.7% | 0.0% | 0.8% | 57.2% | 0.0% | 1.2% | 4.3% |

| | Minority | | | | | | | | | |
|------------------------------|---------------|------------------|-----------------------|---------------|---------------------|---------------------|---------------------|---------------------|----------------------|-----------------------|
| | Above Average | Total | | Hispanic or | | American | | Native | C .1 | |
| GEO ID | %? | Population | White | Latino | Black | Indian | Asian | Hawaiian | Other | TwoRaces |
| 040138160041 | No | 100.0% | 75.1% | 19.4% | 6.3% | 1.7% | 8.1% | 0.0% | 0.7% | 8.2% |
| 040138160042 | No | 100.0% | 79.2% | 19.9% | 1.6% | 0.5% | 5.2% | 0.0% | 3.0% | 10.6% |
| 040138160051 | No | 100.0% | 49.4% | 0.0% | 40.7% | 0.0% | 9.8% | 0.0% | 0.0% | 0.0% |
| 040138160052 | No | 100.0% 100.0% | 79.2% | 3.6% 37.9% | 4.4% | 0.0% 0.0% | 3.6% 0.0% | 0.0% 0.0% | 2.0% | 10.8% |
| 040138160053 040138161001 | Yes No | 100.0% | 72.6% 74.8% | 4.8% | 0.0% 6.8% | 2.2% | 0.9% | 0.0% | 17.1% 0.7% | 10.3% 14.6% |
| 040138161001 | No | 100.0% | 74.8% | 4.8% | 2.1% | 0.0% | 4.9% | 0.0% | 3.4% | 14.0% |
| 040138161002 | No | 100.0% | 65.7% | 27.0% | 0.0% | 0.0% | 2.3% | 0.0% | 13.0% | 19.1% |
| 040138161003 | Yes | 100.0% | 60.9% | 32.9% | 6.0% | 0.5% | 5.7% | 0.0% | 6.1% | 20.8% |
| 040138162001 | Yes | 100.0% | 46.6% | 22.9% | 2.1% | 0.0% | 30.4% | 0.0% | 0.8% | 20.1% |
| 040138162002 | No | 100.0% | 65.2% | 10.3% | 7.3% | 0.0% | 1.0% | 0.0% | 1.7% | 24.9% |
| 040138162003 | No | 100.0% | 82.2% | 23.3% | 0.0% | 0.0% | 5.0% | 0.0% | 3.0% | 9.8% |
| 040138163011 | No | 100.0% | 93.2% | 0.0% | 0.0% | 0.0% | 6.8% | 0.0% | 0.0% | 0.0% |
| 040138163012 | No | 100.0% | 94.0% | 1.4% | 1.3% | 0.0% | 1.7% | 0.0% | 1.3% | 1.7% |
| 040138163013 | No | 100.0% | 94.6% | 6.3% | 0.0% | 0.8% | 1.4% | 0.0% | 1.5% | 1.7% |
| 040138163021 | No | 100.0% | 82.4% | 6.0% | 0.4% | 0.0% | 6.5% | 0.0% | 0.0% | 10.7% |
| 040138163022 | No | 100.0% | 73.3% | 30.9% | 0.0% | 0.5% | 10.6% | 0.0% | 7.6% | 7.9% |
| 040138164011 | Yes | 100.0% | 52.8% | 18.6% | 1.4% | 0.0% | 13.2% | 0.0% | 2.8% | 29.9% |
| 040138164012 | No | 100.0% | 85.8% | 7.3% | 3.2% | 0.0% | 0.0% | 0.0% | 0.8% | 10.2% |
| 040138164021 | No | 100.0% | 92.6% | 17.2% | 0.0% | 0.0% | 0.0% | 0.0% | 1.1% | 6.2% |
| 040138164022 | No | 100.0% | 98.6% | 0.0% | 0.0% | 0.0% | 1.4% | 0.0% | 0.0% | 0.0% |
| 040138164023 | No | 100.0% | 80.4% | 4.0% | 0.7% | 0.0% | 11.1% | 0.0% | 0.0% | 7.9% |
| 040138165011 | No | 100.0% | 83.1% | 4.0% | 1.3% | 0.5% | 5.3% | 0.0% | 4.1% | 5.7% |
| 040138165021 | No | 100.0% | 70.2% | 28.5% | 0.0% | 2.4% | 2.2% | 0.0% | 11.5% | 13.8% |
| 040138165022 | No | 100.0% | 79.1% | 20.9% | 5.1% | 0.0% | 12.1% | 0.0% | 1.4% | 2.4% |
| 040138166001 | No | 100.0% | 77.9% | 26.2% | 1.7% | 0.2% | 10.5% | 0.0% | 1.9% | 7.7% |
| 040138166002 | No | 100.0% | 85.6% | 10.5% | 0.2% | 0.0% | 3.0% | 0.0% | 7.0% | 4.2% |
| 040138167001 | No | 100.0% | 80.3% | 26.3% | 1.5% | 0.0% | 1.1% | 0.0% | 0.3% | 16.7% |
| 040138168001 | No | 100.0% | 76.9% | 18.1% | 3.0% | 0.1% | 1.7% | 0.0% | 0.6% | 17.7% |
| 040138168002 | No | 100.0% | 84.1% | 22.2% | 0.0% | 0.4% | 5.6% | 0.0% | 0.8% | 9.2% |
| 040138168003 040138169011 | No No | 100.0% 100.0% | 91.2% 85.0% | 16.2% 5.0% | 5.3% 0.0% | 0.4% | 0.0% | 0.0% | 0.7% | 2.5% 5.0% |
| 040138169011 | No | 100.0% | 77.1% | 23.3% | 5.9% | 0.0% | 2.6% | 0.0% | 7.0% | 6.7% |
| 040138169012 | No | 100.0% | 83.7% | 10.2% | 7.0% | 0.7% | 2.0% | 0.0% | 2.7% | 4.9% |
| 040138169031 | No | 100.0% | 67.2% | 17.7% | 11.8% | 0.0% | 0.0% | 0.0% | 0.0% | 20.9% |
| 040138169032 | No | 100.0% | 80.1% | 17.7% | 1.1% | 1.2% | 5.4% | 0.0% | 0.0% | 12.2% |
| 040138169041 | No | 100.0% | 79.2% | 5.8% | 5.4% | 0.0% | 8.2% | 0.0% | 3.8% | 3.4% |
| 040138169042 | No | 100.0% | 85.6% | 18.2% | 0.0% | 0.0% | 1.5% | 0.0% | 5.1% | 7.7% |
| 040138170001 | No | 100.0% | 72.3% | 34.7% | 1.8% | 0.0% | 2.9% | 0.0% | 0.7% | 22.3% |
| 040138170002 | No | 100.0% | 87.5% | 3.8% | 1.7% | 0.0% | 7.3% | 0.0% | 0.0% | 3.5% |
| 040138171011 | No | 100.0% | 90.0% | 7.9% | 3.4% | 0.0% | 4.5% | 0.0% | 0.0% | 2.1% |
| 040138171012 | No | 100.0% | 73.5% | 15.9% | 2.4% | 0.0% | 2.2% | 0.0% | 9.6% | 12.3% |
| 040138171021 | No | 100.0% | 39.4% | 0.0% | 0.0% | 7.8% | 0.0% | 0.0% | 1.7% | 51.1% |
| 040138171022 | No | 100.0% | 71.8% | 23.6% | 5.2% | 2.6% | 4.8% | 0.0% | 14.2% | 1.5% |
| 040138171023 | No | 100.0% | 93.5% | 7.5% | 3.2% | 0.0% | 0.0% | 0.0% | 1.7% | 1.6% |
| 040138171031 | No | 100.0% | 77.3% | 6.2% | 4.2% | 0.0% | 1.1% | 0.9% | 0.9% | 15.5% |
| 040138171032 | Yes | 100.0% | 70.0% | 45.2% | 2.1% | 0.7% | 0.6% | 0.0% | 0.9% | 25.7% |
| 040138171033 | No | 100.0% | 55.3% | 9.9% | 10.0% | 0.4% | 0.4% | 9.3% | 6.8% | 17.8% |
| 040138172001 | No | 100.0% | 73.2% | 28.0% | 0.0% | 0.8% | 0.0% | 0.0% | 12.3% | 13.7% |
| 040138172002 | No | 100.0% | 76.1% | 16.2% | 0.0% | 0.0% | 0.8% | 0.0% | 1.9% | 21.2% |
| 040138172003 | No | 100.0% | 98.8% | 8.5% | 0.0% | 0.0% | 0.0% | 0.0% | 0.2% | 1.0% |
| 040138172004 | Yes | 100.0% | 70.1% | 39.7% | 0.0% | 0.8% | 0.8% | 0.0% | 3.5% | 24.8% |
| 040138172005 | Yes | 100.0% | 68.7% | 36.0% | 16.8% | 0.0% | 0.0% | 0.0% | 2.0% | 12.5% |
| 040138173001 | No | 100.0% | 97.8% | 0.0% | 2.2% | 0.0% | 0.0% | 0.0% | 0.0% | 0.0% |
| 040138173002 | No | 100.0% | 98.7% | 3.2% | 0.0% | 0.0% | 1.3% | 0.0% | 0.0% | 0.0% |
| 040138173003 | No | 100.0% | 100.0% | 1.7% | 0.0% | 0.0% | 0.0% | 0.0% | 0.0% | 0.0% |
| 040138174001 | No | 100.0% | 95.6% | 0.0% | 2.2% | 1.6% | 0.0% | 0.0% | 0.0% | 0.6% |
| 040138174002 | No | 100.0% | 89.1% | 3.2% | 2.6% | 1.7% | 0.6% | 0.0% | 0.5% | 5.5% |
| 040138175001 040138175002 | No | 100.0% 100.0% | 97.4% 95.0% | 5.0% 1.8% | 0.7% | 0.7% | 0.0% | 0.0% | 0.0% | 1.2% 2.6% |
| 040138175002 | No No | 100.0% | 95.0% | 1.8% | 0.7% | 0.0% | 3.7% | 0.0% | 2.3% | 2.6% |
| 040138176001 040138176002 | Yes | 100.0% 100.0% | 81.1% 92.0% | | 1.9% | 0.2% | 3.7% 0.0% | 0.0% | 2.3% 0.0% | |
| 040130170002 | les | 100.0% | 92.0% | 00.7% | 0.0% | 0.0% | 0.0% | 0.0% | 0.0% | 0.0% |

| | Minority | | | | | | | | | |
|--------------|---------------|------------|--------|--------------|-------|----------|--------|----------|-------|----------|
| | Above Average | Total | | Hispanic or | | American | | Native | | |
| GEO ID | %? | Population | White | Latino | Black | Indian | Asian | Hawaiian | Other | TwoRaces |
| 040138176003 | No | 100.0% | 68.0% | 13.7% | 5.4% | 1.2% | 4.7% | 0.0% | 9.2% | 11.4% |
| 040139407001 | Yes | 100.0% | 0.0% | 0.0% | 0.0% | 100.0% | 0.0% | 0.0% | 0.0% | 0.0% |
| 040139410001 | Yes | 100.0% | 3.4% | 16.1% | 0.2% | 79.1% | 2.1% | 0.9% | 3.1% | 11.2% |
| 040139410002 | Yes | 100.0% | 64.7% | 47.1% | 0.0% | 5.9% | 0.0% | 0.0% | 29.4% | 0.0% |
| 040139411001 | Yes | 100.0% | 0.0% | 0.0% | 0.0% | 0.0% | 100.0% | 0.0% | 0.0% | 0.0% |
| 040139412001 | Yes | 100.0% | 11.1% | 20.0% | 0.3% | 76.4% | 1.3% | 0.0% | 0.9% | 9.9% |
| 040139413001 | Yes | 100.0% | 3.3% | 32.8% | 0.0% | 80.7% | 0.0% | 0.0% | 1.0% | 15.0% |
| 040139413002 | Yes | 100.0% | 4.5% | 5.9% | 0.0% | 95.5% | 0.0% | 0.0% | 0.0% | 0.0% |
| 040139413003 | No | 100.0% | 92.5% | 8.3% | 1.6% | 3.8% | 0.0% | 0.0% | 1.2% | 1.0% |
| 040139413004 | Yes | 100.0% | 2.2% | 16.2% | 0.0% | 85.0% | 0.0% | 0.0% | 2.3% | 10.5% |
| 040139801001 | No | 0.0% | 0.0% | 0.0% | 0.0% | 0.0% | 0.0% | 0.0% | 0.0% | 0.0% |
| 040139804001 | Yes | 100.0% | 46.2% | 30.8% | 15.4% | 23.1% | 0.0% | 0.0% | 15.4% | 0.0% |
| 040139805001 | No | 0.0% | 0.0% | 0.0% | 0.0% | 0.0% | 0.0% | 0.0% | 0.0% | 0.0% |
| 040139807001 | No | 0.0% | 0.0% | 0.0% | 0.0% | 0.0% | 0.0% | 0.0% | 0.0% | 0.0% |
| 040139809001 | No | 100.0% | 100.0% | 26.0% | 0.0% | 0.0% | 0.0% | 0.0% | 0.0% | 0.0% |
| 040139810001 | Yes | 100.0% | 63.1% | 29.3% | 13.4% | 3.8% | 0.0% | 0.0% | 12.2% | 7.4% |

AUGUST 2023

Origin and Destination Survey



Prepared for: Valley Metro[®] and Maricopa Association of Governments (MAG) Developed by ETC Institute



valleymetro.org 602.253.5000 AZ Relay 711





Table of Contents

| EXECUTIVE SUMMARY | 1 |
|-----------------------------------------------------------------------------|----|
| Objectives | 1 |
| COVID-19 Effects | 1 |
| Surveys Collected | 1 |
| Survey Methodology | 1 |
| Regional Transit Rider Profile | 2 |
| Regional Transit Trip Characteristics | 2 |
| Other Key Findings | 2 |
| CHAPTER 1: SURVEY METHODOLOGY | 3 |
| Sampling Plan | 3 |
| Sources of Ridership Data | 3 |
| Sampling Plan for O2O Counts | 3 |
| Sampling Goals for OD Survey | 3 |
| Pilot Test | 4 |
| Routes Involved | 4 |
| Pilot Test Results | 5 |
| Survey Instrument | 6 |
| CHAPTER 2: SURVEY ADMINISTRATION | 9 |
| Data Collection Activities | 9 |
| Labor Recruitment and Training | 9 |
| OD Survey Administration | |
| In-Field Quality Assurance/Quality Control | |
| Data Collection Dashboard | |
| Data Quality Assurance and Processing | |
| O2O QA/QC Plan | |
| Process for Identifying Complete Records | |
| Online Visual Review Tool | 14 |
| Pre-Distance Checks | 14 |
| Pre-Ratio Checks | |
| Transit Review Team | |
| Post-Processing Additional Checks | |
| CHAPTER 3: SURVEY WEIGHTING AND EXPANSION | |
| Data Expansion Overview | |
| Types of Data Expansion | |
| Type 1 Expansion: Rail Routes with APC Data, O2O Counts, and OD Survey Data | |
| Type 2 Expansion: Bus Routes with APC Data, OD Survey Data, but No O2O | |
| Counts Data | |



| Type 3 Expansion: Bus Routes with O2O Counts and OD Survey Data, but without Stop-Level Ridership/APC Data | 27 |
|------------------------------------------------------------------------------------------------------------|----|
| Type 4 Expansion: Bus Routes with OD Survey Data, without O2O Counts Data or Stop-Level | 07 |
| Ridership/APC Data | |
| Types of Data Expansion Breakdown | |
| General Rule for Expansion Factors Linked Trip Expansion Factors for All Records | |
| Decomposition Analysis | |
| CHAPTER 4: SURVEY FINDINGS | |
| Service Ridership | |
| Rider Profile | |
| | |
| Gender | |
| Age Race/Ethnicity | |
| Race/Ethnicity | |
| Household Size | |
| Employed Persons per Household | |
| Employment Status | |
| Student Status | |
| Vehicle Availability | |
| Driver's License | |
| Veterans Status | |
| Resident or Visitor | |
| How Transit Riders Typically Get Transit Schedule Information | |
| Disabilities | |
| Trip Profile | |
| Trip Purpose | |
| How Passengers Access Public Transit | |
| How Passengers Traveled from Transit to Their Final Destination | |
| Transfers | |
| Type of Pass | |
| APPENDIX A: SURVEY INSTRUMENT | |
| APPENDIX B: DATA DICTIONARY | 54 |
| OD Sample Spreadsheet by Station Level Boardings | 71 |
| APPENDIX C: SAMPLE PLANS | 71 |
| OD Sample Plans by Time of Day and Direction | |
| OD Survey Completed by Time of Day and Direction | |
| O2O Sample Plans By Time Of Day And Direction | |
| O2O Sample Plans by Time of Day and Direction | |
| O2O Survey Completed by Time of Day and Direction | |



List of Figures

| FIGURE 1: TABLET SCREENSHOT FOR QUESTION: "WHAT TYPE OF PLACE ARE YOU COMING FROM NOW? | "6 |
|----------------------------------------------------------------------------------------|----|
| FIGURE 2: TABLET SCREENSHOT FOR QUESTION: "HOW DID YOU GET FROM YOUR ORIGIN TO YOUR | |
| VERY FIRST BUS/TRAIN ON THIS ONE-WAY TRIP?" | 7 |
| FIGURE 3: TABLET SCREENSHOT FOR QUESTION: "WHERE DID YOU GET ON THIS BUS?" | 7 |
| FIGURE 4: TABLET SCREENSHOT FOR QUESTIONS ABOUT TRANSIT INFORMATION | 8 |
| FIGURE 5: O2O SOFTWARE INTERFACE SCREENSHOT | 11 |
| FIGURE 6: OD SURVEY RANDOM NUMBER GENERATOR | 11 |
| FIGURE 7: ONLINE VISUAL REVIEW TOOL (EDITABLE VERSION) | 14 |
| FIGURE 8: TYPES OF DATA EXPANSION | 19 |
| FIGURE 8: TYPE 1 EXPANSION/RAIL EXPANSION | 20 |
| FIGURE 10: TYPE 2 EXPANSION/RAIL EXPANSION | 26 |
| FIGURE 11: SAMPLE CALCULATIONS OF LINKED TRIP MULTIPLYING FACTORS | 28 |
| FIGURE 13: PERCENTAGE OF ROUTE TYPE RIDERSHIP | 30 |
| | |



List of Tables

| TABLE 1: WEEKDAY SURVEYS BY SERVICE TYPE | 1 |
|-----------------------------------------------------------------------------------------|----|
| TABLE 2: PROJECT TIME PERIODS | 3 |
| TABLE 3: WEEKDAY SURVEYS BY SERVICE TYPE | 4 |
| TABLE 4: GENERAL ISSUES | 15 |
| TABLE 5: SEGMENTATION WITH STOP-LEVEL RIDERSHIP EXAMPLE | 18 |
| TABLE 6: TABLE EXAMPLE FOR BOARDING/ALIGHTING SEGMENT LOCATIONS | 21 |
| TABLE 7: RAIL DATA EXPANSION TABLE RESULTS OF O2O COUNTS | 21 |
| TABLE 8: RAIL DATA EXPANSION TABLE DISTRIBUTION OF O2O COUNTS | 22 |
| TABLE 9: RAIL DATA EXPANSION TABLE INITIAL ESTIMATE OF RIDERSHIP FLOWS BETWEEN SEGMENTS | 22 |
| TABLE 10: STOP-LEVEL RIDERSHIP/APC DATA | 23 |
| TABLE 11: ITERATIVE BALANCE PROCESS | 24 |
| TABLE 12: FINAL ESTIMATE OF RIDERSHIP FLOWS BETWEEN STATIONS | 24 |
| TABLE 13: NUMBER OF COMPLETED SURVEYS | 25 |
| TABLE 14: WEIGHTING FACTORS | 25 |
| TABLE 15: TYPES OF DATA EXPANSION | 27 |
| TABLE 16: GENDER | 30 |
| TABLE 17: AGES OF TRANSIT USERS | |
| TABLE 18: RACE/ETHNICITY | 31 |
| TABLE 19: ANNUAL HOUSEHOLD INCOME | 32 |
| TABLE 20: ANNUAL HOUSEHOLD INCOME (EXCLUDING REFUSALS) | 33 |
| TABLE 21: HOUSEHOLD SIZE | 34 |
| TABLE 22: NUMBER OF EMPLOYED PERSONS IN THE HOUSEHOLD | |
| TABLE 23: EMPLOYMENT STATUS | |
| TABLE 24: STUDENT STATUS | 36 |
| TABLE 25: NUMBER OF VEHICLES IN THE HOUSEHOLD (WEEKDAY) | 37 |
| TABLE 26: VEHICLE AVAILABILITY | 37 |
| TABLE 27: DRIVER'S LICENSE STATUS | 38 |
| TABLE 28: VETERANS STATUS | |
| TABLE 29: RESIDENT OR VISITOR | 38 |
| TABLE 30: HOW TRANSIT RIDERS GET TRANSIT SCHEDULE INFORMATION | 39 |
| TABLE 31: PERCENTAGE OF RIDERS WITH A DISABILITY | |
| TABLE 32: TRIP PURPOSE | |
| TABLE 33: ACCESS MODE TO TRANSIT SYSTEM | |
| TABLE 34: EGRESS MODE TO DESTINATION | 43 |
| TABLE 35: TOTAL TRANSFERS | |
| TABLE 36: PASS TYPE | 44 |



EXECUTIVE SUMMARY

The Valley Metro AZ Transit (VM) conducted the 2023 Regional Transit Onboard Origin-Destination (OD) Survey in partnership with the Maricopa Association of Governments (MAG). VM contracted ETC Institute to conduct the onboard survey of passengers riding six major transit service categories across the eight-county regional transportation planning area on weekdays and weekends:

- Local bus
- Rapid bus
- Express bus
- Circulator bus
- Streetcar
- Light rail

Objectives

The primary objectives for the survey were as follows:

- Compile statistically accurate information about transit passengers and how they use transit in the region.
- Generate reliable linked OD data needed by VM and MAG to support travel demand modeling and transportation network simulation activities used for regional long-range transportation planning.
- Assess changes in trip characteristics and ridership profiles of transit riders by comparing the 2023 survey results with data from previous surveys by MAG and VM.
- Meet the Title VI Civil Right Requirements per the latest FTA guidance.

COVID-19 Effects

There was a little impact on survey collection methodology due to the 2020 Pandemic. All interview personnel was equipped with a mask and hand sanitizer. Any instance that an individual wearing a mask was approached to complete an interview, the interviewer was instructed to equip his or her mask.

Surveys Collected

The target sample size for the survey was 18,425 completed surveys across all transit services and modes. This was split between 16,409 Weekday and 2,016 Weekend. The actual number of completed surveys was 22,326. The following table documents the ridership, target sample size, and actual number of surveys collected for each transit agency.

TABLE 1: WEEKDAY SURVEYS BY SERVICE TYPE

| Service Type | Target Sample Size | Surveys Collected | |
|----------------|-----------------------|----------------------|--|
| Local Bus | 9,159 | 12,118 | |
| Rapid Bus | 80 | 47 | |
| Express Bus | 64 | 94 | |
| Circulator Bus | 1,075 | 1,140 | |
| Streetcar | 459 | 514 | |
| Light Rail | 5,537 | 5,782 | |
| Total | 16,374 | 19,695 | |

Survey Methodology

ETC interviewers conducted the survey on bus, streetcar, and rail by intercept interviews of passengers. Interviewers randomly selected passengers to participate in the interview while making a trip. If the passenger agreed, the interviewer conducted the survey using a tablet personal computer (tablet), recording responses in real-time. The tablet computers had on-screen mapping features that allowed for geocoding of addresses based on feedback from the passenger. The interviewer was available to answer any passenger questions to ensure the accuracy of the data collected. The passenger could also select the response to the demographic questions directly on the tablet, thus allowing for more privacy.



Per the Scope of Work, ETC maintained a 50% Per the Scope of Work, ETC maintained a 50% Spanish bilingual staffing level for the duration of the project. If an interviewer did not speak the same language as the rider that was approached, they were instructed to turn the tablet and ask the rider to select their native language. This led to the option for the rider to provide their contact information and take a phone survey at a later time in their native language.

Some of the survyes on Express and Rapid routes were collected using self-administered paper surveys. Interviewers distributed the paper surveys as passengers boarded the bus for the morning in-bound and evening out-bound trips. The interviewer then rode the bus trip to be available to answer questions and collect completed surveys.

The final survey database of 22,326 completed surveys provides a 95% confidence interval (CI) with less than a 1% margin of error (ME) for the regional service as a whole.

Regional Transit Rider Profile

The following transit rider profile at the regional level was created from the survey.

- Nearly three-quarters (73.4%) of transit riders in the region are employed either full time (56.7%) or part time (16.7%).
- Less than one-quarter (20.1%) of transit riders in the region are students at a college or university (13.9%), a vocational/technical school (0.4%), a kindergarten through 12th grade school (5.6%), or other form of education (.2%).
- Over half (57.3%) of transit riders in the region are between 25 and 54 years of age.
- The race/ethnicity of transit riders in the region are 40.0% White, 26.6% Hispanic/Latino, 23.5% Black/African American, 6.9% American Indian/Alaskan Native, 6.7% Asian, and 1.1% Native Hawaiian/Pacific Islander.
- Over one-quarter (32.0%) of transit riders in the region report an annual household income of less than \$20,000; 7.0% report an annual household income of \$80,000 or more.
- Nearly three-quarters (72.4%) of transit riders make at least 6 one-way trips per week.

Nearly half (49.1%) of transit riders make at least 10 one-way trips per week.

Regional Transit Trip Characteristics

These statistics focused on transit trip characteristics.

- Over half (46.5%) of all passenger trips came from home, 20.8% came from their usual workplace, and 8.1% came from recreational/ social activities.
- Over three-quarters (91.8%) of passengers walked from their origin to their first transit stop.
- The main destination location for passengers was home (43.0%), 20.7% headed to their usual workplace, and 9.1% headed to recreational/ social activities.
- Nearly all (92.5%) of passengers walked to their destination from their last transit stop.
- Over half (53.2%) of all passenger trips surveyed did not require a transfer, 35.5% required one transfer, and 12.8% required two or more transfers.

Other Key Findings

- The region's transit systems have a positive impact on traffic and air quality by reducing the number of trips that may otherwise have been completed by driving. Of the respondents that have at least one working vehicle available to their household, 37% of them could have used it for their trip.
- Public transit in the region increases mobility and independence for those who cannot drive or have a vehicle. Nearly half (49.0%) of passengers do not possess a valid drivers' license and 55.9% of passengers have zero household vehicles.
- A high amount (40.0%) of passengers in the region live in households that make less than \$25,000.00. By taking public transportation, individuals can eliminate a significant amount of spending each month in avoided gas costs, maintenance, and other expenses (insurance, registration, etc.).



CHAPTER 1: SURVEY METHODOLOGY

Sampling Plan

In coordination with the VM and MAG, ETC established sampling goals for each bus route and light rail station to ensure that the distribution of completed surveys mirrored the population distribution of riders on the region's transit systems which are shown in Appendix C. Table 2 shows the time periods for the weekday collection of this survey. Weekend survey collection did not have official goals by time period, but this was regularly documented to ensure adequate distribution.

TABLE 2: PROJECT TIME PERIODS

| Time Period | Time Range | | |
|-------------|------------------------|--|--|
| AM Peak | 6:00 a.m. to 8:59 a.m. | | |
| Midday | 9:00 a.m. to 2:59 p.m. | | |
| PM Peak | 3:00 p.m. to 5:59 p.m. | | |
| Night | 6:00 p.m. to 5:59 a.m. | | |

Sources of Ridership Data

The source of the ridership used to both plan for and expand the survey came from VM, MAG, and other regional providers. The ridership used to draw the final sample and create a data collection plan was from Fall 2022. This data source was summarized by ETC by route, time-of-day, and direction in order to create cell level percentages (Route/Direction/Time-of-day). Using the route level sample sizes from the request for proposal, ETC created cell level (route/direction/time-ofday) ridership data by normalizing the daily ridership totals. The ridership used for the data expansion was the average weekday ridership from February to May 2023, the period during which the survey was conducted.

Sampling Plan for O2O Counts

On-to-Off (O2O) counts were collected on the VM rail line and the streetcar in order to capture passenger boarding and alighting pairs (stops individual passengers board and alight the rail line). This was done to expand the rail and streetcar data by segmenting station on and offs. The sampling plan for the O2O counts was designed to obtain completed pairs from a minimum of 20% of the daily ridership on both systems operated by VM. The total rail goal was 5,573, and 6,926 pairs were collected. The total Streetcar goal was 460, and 1,249 pairs were collected.

Sampling Goals for OD Survey

VM established route level and rail station level sample sizes using sampling strata shown in Table 3 using the average Fall 2022 ridership. The strata were created for VM Rail, Local Bus, Express Bus, Rapid Bus, and Streetcar. Each strata (i.e., VM Rail, Local Bus ,etc.) contains average weekday daily ridership categories from high to low ridership. For example, there is one route (route 82) with a higher daily ridership than 7,500 weekday boardings. Using the sample strata shown in Table 3, route 82 was assigned a route level target sample of 367 which is a 95% confidence interval with a 5% margin of error.

ETC developed an OD sample plan from the VM route level strata ensuring the completion of at least 15,583 OD surveys across all VM services and the regional providers. Route level goals were provided by VM which used the forementioned strata. Cell level goals were created by route, direction, and time-of-day by utilizing VM ridership data from Fall 2023. The cell level goals were created off a combination of cell level (route/direction/ time-of-day) boarding percentages.

ETC collected 22,326 surveys across VM services. Table 3 shows the sample sizes by Service Type. Appendix C shows all OD Sample Plans by route, direction, time-of-day, and OD completed surveys.

TABLE 3: WEEKDAY SURVEYS BY SERVICE TYPE

| Service Type | Target Sample Size | Surveys Collected |
|----------------|-----------------------|----------------------|
| Local Bus | 9,159 | 12,118 |
| Rapid Bus | 80 | 47 |
| Express Bus | 64 | 94 |
| Circulator Bus | 1,075 | 1,140 |
| Streetcar | 459 | 514 |
| Light Rail | 5,537 | 5,782 |
| Total | 16,374 | 19,695 |

Survey goals were set toward 10% of APC daily ridership numbers. As this survey collection effort was a part of a Before and After Study, ETC conducted oversampling a number of specified routes. Sample goals for these routes were increased to 20% of daily ridership. Several routes that were sampled at the 20% level include Scottsdale Express, Miller/Hayden, Gus 1, Gus 2, and Gus 3.

Pilot Test

ETC conducted an OD Survey pilot test from February 20 through February 23, 2023. The purpose of the pilot test was to assess all aspects of the survey including survey design, the random passenger selection, implementation, and data processing tasks. The overall goal was to complete 200 OD interviews. A total of 238 usable interviews were collected. 112 Surveys were collected on the Rail, and 126 were collected across the four bus routes Completed records were defined as a trip that made logistical sense and all other variables answered.

Routes Involved

The pilot test was administered to transit riders on a mixture of routes between the hours of 6:00am and 10:00pm. The mixture of VM routes included local bus routes, local LEP routes, and VM rail. Routes surveyed for the pilot were:

- Route 29 Thomas Rd (Scottsdale & Phoenix)
- Route 19 19th Ave (Phoenix)

- Route 48 48th St/Rio Salado (Spanish LEP route)
- Route 1 Washington/Jefferson (Spanish LEP route)
- Valley Metro Rail

ETC tested the survey on the VM Rail to evaluate effectiveness on the light rail system and on VM Bus Routes to evaluate how the survey program performed on bus routes of low, high, and limited English proficient ridership. Additionally, the Onto-Off (O2O) survey tool was tested on three full Light Rail Transit (Rail) trips. The specific goals for the pilot test were as follows:

- (1) Assess the full sampling and survey methodology using tablet interview using ETC's smart programming and built in Quality Assurance Quality Control (QAQC)-logic
- (2) Evaluate the process for selecting respondents and data collection procedures
- (3) Evaluate methods used to ensure that customers selected for the survey can participate regardless of disability or English language proficiency
- (4) Evaluate response rates and factors that contribute to non-response
- (5) Assess real-time geocoding procedures as well as transfer feasibility, distance ratio checks, and all other QAQC, both in field and post-survey
- (6) Assess the questions included in the survey instrument and make recommendations for streamlining/modifying questions to improve the clarity and ability to administer the survey in a timely manner
- (7) Assess survey length and make recommendations on shortening or lengthening the survey by service type, etc.
- (8) Assess differences in data accuracy between temporary staff and supervisors
- (9) Check that all the responses are making it successfully into the database file of the instrument and no data is lost



Pilot Test Results

Assessment of Survey Design

Overall, the survey design was good. Passengers were willing to participate in the survey and respondents did not seem to have difficulty understanding the questions. The average survey took 7.4 minutes to complete with the shortest amount of time being 4.75 minutes and the longest being 10.75 minutes.

Assessment of Survey Participation and Usability of Surveys

Limited English Proficient (LEP) Passengers

In total, 33 interviews were conducted in Spanish. Additionally, four Spanish-only speaking passengers refused to provide contact information in order to receive a callback to conduct the survey in Spanish. A total of three bilingual (English/ Spanish) interviewers conducted interviews in the pilot survey spread out among all pilot routes. It was determined that for the full survey, LEP routes would only be surveyed by bilingual staff, while the rest would be spread out across the VM system.

Refusals

A total of 126 passengers refused to participate in the survey out of the 405 passengers approached. Interviewers logged each respondent that refused to participate in the survey and observed of the rider's age, race, and gender.

Key Profile of Refusals

- 53% of the passengers that refused were observed as male while 47% were observed as female.
- Majority appeared to be less than 24 years old.
- 43% of the refusals were observed as Black/ African American, while 17% were observed as Hispanic/Latino.



Survey Instrument

The tablet version was the preferred survey method due to having on-screen mapping that allows for real-time geocoding of addresses and locations. The respondents would then confirm the geocoded location based on the on-screen map. In addition to using the mapping feature to collect the global positioning system (GPS) coordinates of major survey locations (home address, origin address, destination address, boarding location, and alighting location). The respondent could also select the answers to the questions directly on the tablet during the demographic section to allow for more privacy. Respondents who did not have time to complete the survey during their bus or rail trip were also given the option of providing their phone numbers or e-mail address for an online self-administered survey or call back. Those who provided their phone numbers or e-mail were then texted or e-mailed a link to the self-administered survey or contacted by ETC's call center to complete the survey. Overall, two passengers completed the survey through these methods.

Figure 1 to Figure 4 show examples from the tablet survey.

FIGURE 1: TABLET SCREENSHOT FOR QUESTION: "WHAT TYPE OF PLACE ARE YOU COMING FROM NOW?"

Q. What type of place are you COMING FROM NOW? (the starting place for your one-way trip)

| Your usual WORKPLACE | Personal business (bank, post office) |
|-------------------------------------------------------|----------------------------------------------|
| Other work related | Pick up / Drop off someone (daycare, school) |
| Your HOME | Shopping |
| College / University (students only) | Eating / Dining Out |
| School (K-12) (students only) | Hotel (visitors only) |
| Airport (as an air passenger) | Other: |
| Recreation / Social (movies, sports, park, gym, etc.) | |



FIGURE 2: TABLET SCREENSHOT FOR QUESTION: "HOW DID YOU GET FROM YOUR ORIGIN TO YOUR VERY FIRST BUS/TRAIN ON THIS ONE-WAY TRIP?"

Q. How did you GET FROM your origin [Your usual WORKPLACE] TO [59 59th Ave] on this one- way trip?

| Walked all the way | On-Demand Transit | |
|------------------------------------------------|----------------------------------------------------|--|
| Rode Bike (Your own) | Took a Dial-a-Ride or Paratransit service | |
| Rode Bike (Shared) | Was dropped off by someone (not a paid service) | |
| Electric scooter (Your own) | Drove alone and parked | |
| Electric scooter (Shared) | Drove or rode with others and parked | |
| Wheelchair / Mobility Scooter | Other (skateboard, private/courtesy shuttle, etc): | |
| Use Uber, Lyft, Waymo, taxi or similar service | | |

FIGURE 3: TABLET SCREENSHOT FOR QUESTION: "WHERE DID YOU GET ON THIS BUS?"

Q. Where did you GET ON [70 24th St/Glendale Ave WB (Toward Glendale PNR or Luke AFB Lightning Gate)] for this one-way trip?

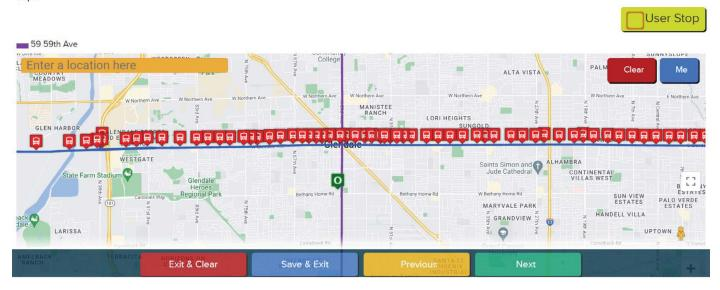




FIGURE 4: TABLET SCREENSHOT FOR QUESTIONS ABOUT TRANSIT INFORMATION

Q. How do you usually get transit information?

| Valley Metro website (Computer) | VM Twitter |
|--------------------------------------|------------------------------------------|
| Valley Metro website (Mobile device) | VM Instagram |
| Call customer service | Other mobile apps (Google Maps, Transit) |
| Posted schedule at bus stop/station | Text NextRide |
| VM Mobile App | Did not do any trip planning |
| VM Facebook | Other (specify) |

For Express and Rapid routes, the respondent generally has a longer ride time and fewer transfers, allowing for the use of paper surveys. The distribution of paper surveys to all passengers on these trips allowed a greater number of passengers to participate without sacrificing data quality. For the PNR routes, interviewers distributed the surveys, assisted riders as needed, and collected the paper questionnaire. The paper surveys that were collected on these routes were then entered into the online database with the tablet surveys. The paper questionnaire is provided in Appendix B The questions on the paper survey were the same as for the tablet surveys.



CHAPTER 2: SURVEY ADMINISTRATION

Data Collection Activities

Labor Recruitment and Training

Assembling a team of high-quality survey staff was one of the most important steps in both the O2O and OD administration process. ETC collaborated with the staffing firm ANIK to provide interviewers for the both the O2O and OD surveys.

ETC conducted two major training sessions for data collection. The first major training session was for the O2O counts, and the second major training session was for the OD survey. There were additional training sessions conducted throughout the data collection process on an as-needed basis with smaller groups.

Training sessions focused on the study's purpose and objectives, the survey instruments, scripts on how to respond to passengers' questions, how to use data collection tools, instructions on how to conduct themselves when working with the public, and safety training. The survey staff were instructed to understand that while they were not VM, MAG, or any of the other transit systems employees, they were representing all agencies while on transit vehicles or property and they needed to act in a manner that reflected positively.

Maximizing participation and legitimizing the survey among passengers depended on the public response to the survey staff. To support a good public image, ETC imposed strict dress code standards that required survey staff to wear clean appropriate clothing to present a casual, yet neat, appearance that ensured professionalism and comfort. Survey staff were provided with surveyor badges and vests, identifying interviewers to VM staff and passengers. The badge and dress code standards promoted a professional appearance and reinforced survey legitimacy, which increased passengers' trust in the interviewers and the process.

ETC provided an in-depth project-specific training

to ensure a successful data collection. The training reviewed project specifics and field procedures and provided training on how to actively engage customers (passengers). Key highlights in the training included courtesy, professionalism, and person-to-person interactions.

Training O2O Surveyors

The ETC field manager created the necessary training materials and conducted the O2O training. The primary tool that was used for the training session was a PowerPoint presentation. The training discussed the following topics:

- Equipment use and set up
- Methodologies for collecting rail boarding and alighting pairs
- How to approach passengers
- How to manage refusals
- How to react in various situations that may be encountered
- Safety training

Surveyors were evaluated on their proficiency and were provided with additional coaching if needed. If the surveyor was deemed unable to perform the O2O count, they were replaced.

Training OD Interviewers

The ETC field manager created the necessary training materials and conducted the OD training. The classroom training session included a PowerPoint presentation to explain the purpose and objectives of the survey, questionnaire content, interviewer procedures and requirements, survey logistics, how to maximize response rates (including hard-to-survey passengers), and the data collection process in a step-by-step format. Other goals of the training included building interview staff confidence, helping interview staff feel that they are an important part of the survey's success, and helping them understand the importance of the survey and its benefits to the community.



ETC ensures that the training addressed the following details:

- Tips on intercepting/interacting with passengers with disabilities
- Tips on intercepting/interacting with limited English proficiency passengers
- Cultural sensitivity
- Importance of understanding the intent of the questions
- Importance of random selection and properly recording all refusals
- Importance of data confidentiality
- Overview of the participating transit systems
- Overview of the topics covered in tablet questionnaire
- How to manage passenger comments and complaints
- Instructions on conveying the purpose of the survey to passengers
- Safety training

Toward the end of training, interviewers conducted mock interviews using the tablets. This exercise allowed ETC staff to gauge each interviewer's comprehension of the survey instrument and provide feedback as needed. Following classroom training, interviewers conducted live interviews with passengers under the supervision of ETC supervisory staff. Supervisors oversaw interviewers and provided feedback on performance throughout the remainder of the training day.

Interviewers who were conducting the survey properly began field training. Interviewers who needed more help, but showed promise, were asked to spend a second day in the field under direct supervision. During this period, the interviewer's productivity and data quality were assessed by ETC staff.

Organization of Survey Team

O2O Surveyors Roles

The O2O surveyors were responsible for the collection of the O2O counts using the tablet program. Surveyors asked the riders at which stop they entered (if not observed) and at what stop they will exit the train.

OD Survey Interviewer Roles

For the OD Survey, interviewers boarded their assigned bus/train and selected riders at random to participate in the survey. While conducting the interview, interviewers asked the respondent each question from the survey tablet and recorded each response provided to them by the passenger.

O2O Program Procedure

The O2O counts were collected using tablets equipped with a survey program consisting of two questions: "Where did you get on this rail line?" and "Where will you get off this rail line?". The riders' route, direction, boarding and alighting information, and time were captured with high degree of accuracy via the following process:

- Transit riders were asked to participate as they entered the rail vehicle.
- Each rider entering the rail line was asked where they got on that line (if not observed from the surveyor) and where they will get off the same rail line by a surveyor.
- The surveyor would select the boarding and alighting stops from a programmed dropdown menu, which was associated with rail line they were collecting O2Os.

The O2O software sent the entered data to the O2O server where a server-side processing system stored the data for review. Before any collection took place, surveyor staff were trained on every aspect of the onboard process. An example screenshot of the O2O software is shown in Figure 5.



FIGURE 5: O2O SOFTWARE INTERFACE SCREENSHOT

Q. Select the ROUTE and [DIRECTION] you are working:

Click to select last used route: 70 24th St/Glendale Ave WB (Toward Glendale PNR or Luke AFB Lightning Gate)

| 0 Central Ave NB (Toward Sunnyslope TC) | 154 Greenway Rd EB (Toward Scottsdale PNR) |
|-----------------------------------------------------------------------------------------------------------|----------------------------------------------------------|
| 0 Central Ave SB (Toward Central Av & ASU University Center) | 154 Greenway Rd WB (Toward 51st Av & Greenway Rd) |
| 0A South Central Shuttle NB (Toward Van Buren St & Central Av) | 156 Chandler Blvd EB (Toward Tiburon Av & Innovation Wy) |
| 0A South Central Shuttle SB (Toward Central Av & Dobbins Rd) | 156 Chandler Blvd WB (Toward 48th St & Chandler Bl) |
| 1 Washington St EB (Toward Priest Dr & Washington St) 170 Bell Rd EB (Toward Raintree Dr & Northsight Bl) | |
| 1 Washington St WB (Toward Central Av & Polk St) | 170 Bell Rd WB (Toward Arrowhead Mall TC North) |
| 3 Van Buren St EB (Toward Phoenix Zoo) Exit & Clear Pre | 184 Power Rd NB (Toward Power Rd PinR) vious Next |

OD Survey Administration

Selection of Participants

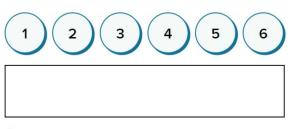
For the OD tablet surveys, a random number generator was used to determine which passengers were asked to participate in the survey after boarding the surveying bus as shown in Figure 6.

If four people boarded a bus, the tablet randomly generated a number from 1 to 4. If the answer was 2, the second person who boarded the bus was asked to participate in the survey. If the answer was 1, the first person was asked to participate in the survey, and so forth. The selection was limited to the first six people who boarded a bus or train at any given stop to ensure the inter-viewer could keep track of the passengers as they boarded.

For example, if 20 people boarded a bus or train, the tablet program would randomly pick one of the first six people for the survey. If the interview is refused by the randomly selected rider, then the rider who boarded before the rider selected would be approached. For the express and rapid routes, a hard copy questionnaire was administered to all boarding passengers to maximize the number of returned complete surveys.

FIGURE 6: OD SURVEY RANDOM NUMBER GENERATOR

Q. Please choose a number between 1 and 6:



THIS ROUTE: 70 24TH ST/GLENDALE AVE WB (TOWARD GLENDALE PNR OR LUK

Respondents who did not have time to complete the survey during their trip or spoke a language other than the interviewers were given the option of providing their contact information to conduct the survey at another time. Those who provided their phone numbers for call back ability were then contacted by ETC's call center to complete the survey. Only 12 surveys were completed by phone. Those interviewers that did speak the foreign language of the rider translated the English tablet version and indicated which language the interview was conducted in.



OD Survey Procedure

Local Bus Routes, Circulator Routes, and Light Rail

All routes that were classified as local, circulator, or light rail were surveyed using tablets. Interviewers selected people for the survey in accordance with the sampling procedures described earlier in this subsection. Once an interviewer had selected a person for the survey, the interviewer did the following tasks:

- Approached the person who was selected and asked him or her to participate in the survey.
- If the person refused, the interviewer ended the survey.
- If the person agreed to participate, the interviewer asked the respondent if he or she had at least 5 minutes to complete the survey.
- If the person did not have at least 5 minutes on the bus, the interviewer asked the person to provide his/her name and contact information to send a link to a self-administered online version. A link was emailed or texted after the interviewer collected the passenger's information. If the passenger did not complete the survey, a phone interviewer from ETC's call center contacted the respondent and asked him/her to provide the information by phone. This methodology ensured that people who completed short trips on public transit were well represented. The vast majority of passengers were able to complete the surveys onboard.
- If the person had at least 5 minutes on the bus or rail, the interviewer began administering the survey to the respondent as a face-to-face interview using a tablet computer to record the answers.

Express and Rapid Route Procedure

As previously described, on Express and Rapid routes the respondent generally has a longer ride time and less complicated trips. The combination of a simpler trip, longer ride time, and the ease of distributing the paper surveys to a larger number of passengers leads to more riders being able to participate than by selecting random passengers and doing interviews. Therefore, survey staff boarded these routes from their trip starting point and handed out self-administered paper surveys to each boarding passenger. When the passenger completed the survey, the surveyor would then collect the survey back and conduct a quick review of the returned survey to check for completeness. If the paper survey was missing fields, the surveyor would then ask the passenger to fill in the missing field. All paper surveys were entered into the survey program after being collected.

In-Field Quality Assurance/Quality Control

Each day, ETC's field supervisors reviewed interviewer's data for the following issues to assess whether the employee was conducting the survey properly:

- Distribution of surveys by demographics
- Distribution of surveys by trip characteristics
- Length of each survey in minutes
- Percentage of refusals
- Percentage of short trips

ETC's field supervisors also conducted checks on the locations where the interviews took place by viewing the surveys in real time using mapping visualization tool. The survey is programmed to project the location of where five of the survey's questions are asked which populates an "S" in the survey when viewing the mapping visualization tool. These checks ensured data integrity and identified if an interviewer was not onboard their vehicle conducting interviews.

Data Collection Dashboard

ETC created a dashboard for VM to view both collection productivity and demographics collected. ETC Supervisors monitored data collection with a similar dashboard to monitor collection goals and conduct quality control on interviewers' data.



Data Quality Assurance and Processing

Many of the processes described in previous sections of this report were elements of the overall quality assurance/quality control (QA/QC) process that was implemented throughout survey administration. The establishment of sampling goals and procedures for managing the goals ensured that a representative sample was obtained from each bus/rail route. Training of interviewers and the high levels of oversight provided by the field manager and the field supervisors ensured that the survey was administered properly. Also, the use of the latest geocoding tools such as ETC's tablet survey with an embedded Google map search, ETC Elvis program, and Caliper® Maptitude Geographic Information System (GIS) software all contributed to the high guality of geocoding accuracy that was achieved.

The following subsections describe the QA/QC processes that were implemented after the data were collected.

020 QA/QC Plan

Pre-Processing QA/QC

An analysis of the rail station stop list within the study area is conducted by ETC's GIS analyst before the survey. Effective stop geocoding depends on the initial quality of the stop data. Some of the specific checks that are conducted during the pre-processing phase include sorting and deleting low confidence records that were created. Confidence levels are created based on the O2O software's QA/QC algorithm.

Post-Processing QA/QC

After boardings/alightings were successfully geocoded, the next step in this process involved the application of a QA/QC check for direction.

Process for Identifying Complete Records

To classify a survey as being completed, the record must contain all elements of the one-way trip, including complete answers to the following:

- Route/direction
- Time of trip
- All transfer routes used
- Home address
- Origin address
- Destination address
- Origin place type
- Destination place type
- Access mode
- Egress mode
- Boarding location
- Alighting location

In addition to the required trip data questions, a survey must be marked as complete by the online survey program, which occurs only if the interviewer has navigated through every required question on the online survey instrument including demographic questions.



Online Visual Review Tool

ETC created an online visual review tool that allows for the review of all completed records within the database. This tool shows all components of each individual trip as well as a series of preprogrammed distance and ratio checks as

described on subsequent pages. After directions were finalized, the next step was to run each record through the speed/distance/time checks.

Figure 7 shows an example of the online visual review tool.



FIGURE 7: ONLINE VISUAL REVIEW TOOL (EDITABLE VERSION)

Pre-Distance Checks

A series of distance and ratio checks are preprogrammed into the online visual review tool to allow for ETC's Transit Review Team (TRT) to take a more systematic approach in reviewing complete records. The TRT process for editing surveys is described later in this section. **Note: The distance and ratio checks described were meant to alert the reviewer that closer evaluation was needed. It did not necessarily indicate that the record was inaccurate or unusable.** The distances used for the checks were created using the great-circle distance formula that is based on a straight line from point A to point B that considers the curvature of the earth. Some of the distance checks ran are listed below:

- Access/Egress Mode Distance Check (distances from origin to boarding and alighting to destination)
- Origin to Destination Check (distance from origin to destination)
- Boarding and Alighting Distance Check (distance checks from boarding to alighting location)



Pre-Ratio Checks

After all transfer checks were completed, the next step in this process involved the application of a series of QA/QC ratio checks.

Three ratio checks were conducted for each record. First, the distance between boarding and alighting was divided by the distance between origin and destination. If the rider had a high ratio, then the rider was on the bus for an extensive time compared to the origin to destination distance. If the check created an extremely low ratio, the use of transit seemed unnecessary.

Second, the distance between origin and boarding was divided by the distance between origin and destination. If the rider had a high ratio, the origin to boarding distance was excessive compared to the origin to destination. Third, the distance between alighting and destination was divided by the distance between origin and destination. If the rider had a high ratio, the alighting to destination distance was excessive compared to the origin to destination.

Transit Review Team

ETC has a dedicated team whose priority is reviewing and editing completed records using an online visual review tool. The TRT reviewed all completed records collected for the survey, paying special attention to records that were automatically flagged automated distance checks. Typically, around 10% of all records receive an automatic flag. Table 4 is used which generally results in actions that allow about 30% of those records that are automatically flagged to be retained, or approximately 3% of all completed surveys.

| Issue | Description of Issue | Action |
|-----------------------------------|---------------------------------------------------------------------------------------------------------------------------------------------|---------------------------------------------------------------------------------------------------------------------------------------------------------------------------------------------------------------------------------------------------------------------------------------------------------------------------------------------------------------------------------------------------------------------------------------------|
| Origin/Destination Condition 1 | Origin/Destination appears incorrect because the wrong location of a multiple-location organization was selected | |
| Origin/Destination Condition 2 | Origin/Destination appears to have been geocoded to the incorrect city/state | If for example, an Origin/Destination appears illogical based on the city/state that was geocoded, but the address/intersection is logical within the trip if the city/ state are changed. This occurs occasionally because the interviewer selects the wrong choice from the list of possible address choices that appear in the online survey instrument, then the appropriate address information will be inserted. |
| Access/Egress Mode | Access/Egress Mode seems illogical based on trip | If the access/egress mode involves the use of a vehicle and the distance from either origin to boarding or alighting to destination is less than 0.2 miles, then the access/egress mode is recoded to walk/walked and that change will be reflected in the database. |
| Directionality of Record | Boarding and alighting locations indicate that the trip is going in the opposite direction of what was selected by the interviewer | Change direction of route selected and if necessary update boarding and alighting locations based on appropriate direction. |

TABLE 4: GENERAL ISSUES



Post-Processing Additional Checks

After all records were reviewed by the TRT, the next step in this process involved the application of a series of QA/QC non-trip checks. Non-trip checks are described as anything not pertaining to the respondent's actual trip (i.e., demographic information).

Non-trip related checks included:

- Ensuring the time of day a survey was completed was reasonable given the published operating schedule for the route. If the time of day was collected by the interviewer was incorrect, the correct time of day was attributed using the time stamp on the survey.
- Ensuring that the appropriate fare type was used in response to the age of respondent. If the fare type was incorrect, the record was researched further in order to provide a correct fare type, if there was no logical explanation, the fare type was left how it was originally answered.
- Removing any personal contact information used for quality control purposes during the data collection portion of the project to protect the anonymity of the respondents. All responses containing the passengers name and phone number for the contest entry was removed.

Once all records had gone through the pre-processing and post-processing QA/QC checks, those that were deemed complete and usable were then used to update the completion report used by the field staff to ensure that all contractual goals had been met. After the final high-level review was completed, a codebook or data dictionary (contained in Appendix C) was created to suitably explain the data in the database.



CHAPTER 3: SURVEY WEIGHTING AND EXPANSION

VM transit interviews were expanded by route, direction, time-of-day, and by segments containing the boarding and corresponding alighting location of the rider. The following sections describe the methodology that was used to develop the unlinked expansion factors. Unlinked expansion factors are weights, when summed up, match the daily ridership of the system.

Data Expansion Overview

When survey quantity goals are created, they are typically based upon a percentage of the average weekday ridership for the routes in the system and desired confidence levels. These are further broken down by time periods and directions. If the route has been deemed a circular or loop route, the ridership is broken down into time periods only, as directional components cannot be obtained accurately. These routes are deemed circular or loop routes because many riders that will board going in one "direction" but alight going the other "direction" due to the functionality of the route. The time periods that are created (e.g., 6 a.m. to 9 a.m.) are based off the specific needs of VM. Once a sample percentage is agreed upon, the goals for the survey collection are based off the ridership for each route by time period and direction then multiplied by the sampling percentage.

The purpose of developing survey quantity goals is to collect an appropriate number of survey records that will be expanded to represent the total average weekday ridership of each route by time period and direction. To further increase the specificity of the expansion process, segments were created for each route. Stops were grouped into segments along that route so that boarding segments could be paired with alighting segments when creating the expansion factor. Routes with stop-level ridership data were separated based on direction then divided into two segments based on the total boardings. After approximately half of the route's total ridership was accounted for, a new segment was created. Table 5 is a simplified example of segmentation with stop-level ridership. The reason for that is you can only accurately determine the flows between two segments when you only have APC data. Those routes are segmented similarly to the process above with the main difference being that the second segment begins after approximately half of the route's total APC ridership has boarded. When a route is segmented in half, you have the possibility of three boarding to alighting cell combinations: board segment 1 to alight segment 1, board segment 1 to alight segment 2, board segment 2 to alight segment 2.

(Note: Iterative Proportional Fitting [IPF] is used in multiple types of expansion discussed later in this document. For IPF to work properly, the boarding totals must match the alighting totals. For this reason, through the process of normalization, ridership alightings are adjusted using a multiplying factor (% of alighting per station/stop) to make sure their totals match the boarding totals. These are typically nominal alterations; however, if there are significant differences in boarding and alighting totals by direction of a route, it may require additional review of the functionality of the route (removing directional components and deeming the route circular or loop) to ensure that the surveys are both collected and expanded appropriately).



TABLE 5: SEGMENTATION WITH STOP-LEVEL RIDERSHIP EXAMPLE

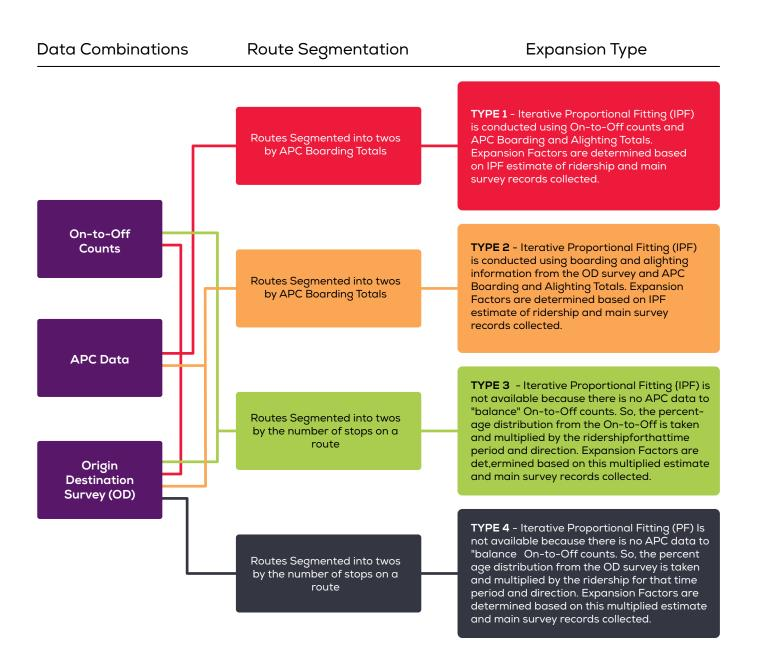
| Segmentation with APC Example | | | | | |
|-------------------------------|-----------|------------|-------------------------------|---------------------------------------------|---------|
| Direction: Eastbound | APC DATA | | Segmentation | | |
| Stops | Boardings | Alightings | Running Total of Boardings | Running Percentage of Total Boardings | Segment |
| Stop 1 | 35 | 0 | 35 | 23.0% | 1 |
| Stop 2 | 5 | 10 | 40 | 26.3% | 1 |
| Stop 3 | 4 | 5 | 44 | 28.9% | 1 |
| Stop 4 | 19 | 10 | 63 | 41.4% | 1 |
| Stop 5 | 12 | 12 | 75 | 49.3% | 1 |
| Stop 6 | 20 | 4 | 95 | 62.5% | 2 |
| Stop 7 | 20 | 4 | 115 | 75.7% | 2 |
| Stop 8 | 15 | 3 | 130 | 85.5% | 2 |
| Stop 9 | 15 | 5 | 145 | 95.4% | 2 |
| Stop 10 | 3 | 10 | 148 | 97.4% | 2 |
| Stop 11 | 2 | 15 | 150 | 98.7% | 2 |
| Stop 12 | 2 | 11 | 152 | 100.0% | 2 |
| Stop 13 | 0 | 10 | 152 | 100.0% | 2 |
| Stop 14 | 0 | 15 | 152 | 100.0% | 2 |
| Stop 15 | 0 | 38 | 152 | 100.0% | 2 |
| | 152 | 152 | | | |

Types of Data Expansion

The type of data expansion conducted depended on the data available for the specific route. There were three types of data that created the combinations that guided the type of expansion used: Stop-Level Ridership/APC Data (from VM), O2O counts data (collected by ETC), and OD Survey Data (collected by ETC). Figure 8 shows the data combinations, the corresponding route segmentation, and type of expansion used.



FIGURE 8: TYPES OF DATA EXPANSION

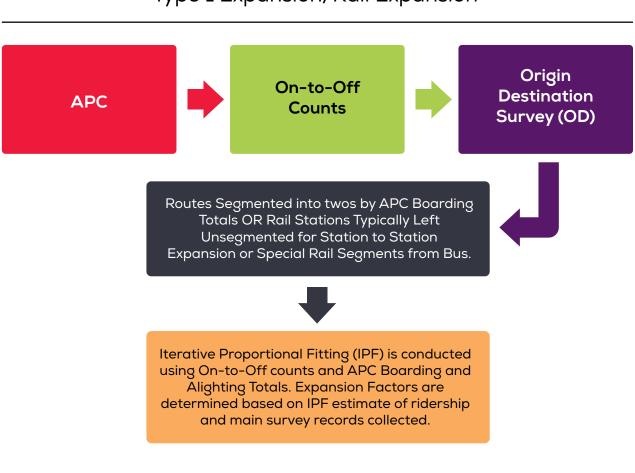




Type 1 Expansion: Rail Routes with APC Data, O2O Counts, and OD Survey Data

Of the four types of bus expansion discussed, Type 1 Expansion is the preferred method as it incorporates all three types of data that were available. Type 1 expansion was used for VM rail. The rail segments were then appended to both the O2O and OD data based on the boarding and alighting locations. Figure 9 explains the methodology for Type 1 expansion.

FIGURE 9: TYPE 1 EXPANSION/RAIL EXPANSION



Type 1 Expansion/Rail Expansion



The process for how the data was expanded in Type 1 Expansion is explained below.

Table 7 shows Table 1 expansion process, the segmented results for the O2O counts that were administered for a route, station/stop, direction, and time period. Each row in the table identifies the segment where passengers boarded the route. The columns in the table identify the segments where people alighted the route. Table 6 shows an example of the boarding and alighting segment location of the tables within the expansion process.

TABLE 6: TABLE EXAMPLE FOR BOARDING/ALIGHTING SEGMENT LOCATIONS

| | | | Alighting Segments | |
|----------------------|---------|-------|--------------------|----|
| | Segment | Total | 1 | 2 |
| Boarding Segments | 1 | х | Х | 15 |
| Boarding Segment | 2 | х | х | × |
| | Total | x | x | x |

For example, 15 of the O2O counts had riders board in segment 1 and alight in segment 2.

TABLE 7: RAIL DATA EXPANSION TABLE RESULTS OF 020 COUNTS

| Route: Example Eastbound (6am-9am) | | ACTUAL RIDERSHIP FROM ON/OFF SURVEY | |
|------------------------------------|-------|-------------------------------------|----|
| Segment | Total | 1 | 2 |
| 1 | 20 | 5 | 15 |
| 2 | 25 | | 25 |
| Total | 45 | 5 | 40 |



Table 8 shows the Table 2 expansion process, the distribution of the data in Table 7 [Table 1 Expansion Process] expressed as a percentage of all boardings for the specific time period and direction. Table 10 was created by dividing each O2O cell in Table 7 [Table 1 Expansion Process] by the sum of all O2O counts in Table 7 [Table 1 Expansion Process], which is 45. For example, 15/45 (33.3% of all trips boarded in segment 1 and alighted in segment 2 is shown in Table 8 [Table 2 Expansion Process].

| Route: Example Eastbound (6am-9am) | | PERCENTAGE OF THE DISTRIBUTION OF RIDERSHIP COUNTS FROM ON/OFF SURVEY | |
|------------------------------------|--------|--------------------------------------------------------------------------|-------|
| Segment | Total | 1 | 2 |
| 1 | 44.4% | 11.1% | 33.3% |
| 2 | 55.6% | | 55.6% |
| Total | 100.0% | 11.1% | 88.9% |

The total ridership for the route, time period, and direction was applied to the O2O distribution percentages shown in Table 8 [Table 2 Expansion Process].

This produces an estimate of the ridership flow for the boarding segment to the alighting segment as shown in Table 9 [Table 3 Expansion Process]. Applying the actual ridership of 320, obtained from the APC data, creates an initial estimate of 107 trips ($33.3\% \times 320$) boarding in segment 1 and alighting in segment 2.

TABLE 9: RAIL DATA EXPANSION TABLE INITIAL ESTIMATE OF RIDERSHIP FLOWS BETWEEN SEGMENTS

| (PERCENTAGES IN TABLE 8 WERE APPLIED TO THE TOTAL BOARDINGS FOR THIS TIME PERIOD FOR THIS DIRECTION) | | | | |
|------------------------------------------------------------------------------------------------------|-------|-----|-----|--|
| Route: Example Eastbound (6am-9am) PROJECTED RIDERSHIP BASED ON THE ON/OFF SURVEY | | | | |
| Segment | Total | 1 2 | | |
| 1 | 142 | 36 | 107 | |
| 2 | 178 | | 178 | |
| Total | 320 | 36 | 248 | |



In order to develop a more accurate estimate of the ridership flows between segments on each route, ETC developed an IPF algorithm to balance the differences between the ridership projected from the O2O counts (shown in Table 9 [Table 3 Expansion Process]) and the APC ridership for each segment (shown in Table 10 [Table 4 Expansion Process]). The IPF process is described below.

TABLE 10: STOP-LEVEL RIDERSHIP/APC DATA

| BOARDINGS AND ALIGHTINGS BY STATION | | | | |
|----------------------------------------|-----|-----|-----|--|
| Route: Example Eastbound (6am-9am) | | | | |
| Average Weekday Ridership Total 1 2 | | | | |
| BOARDINGS | 320 | 100 | 220 | |
| ALIGHTINGS | 320 | 20 | 300 | |
| DIFFERENCE FROM PROJECTED | | | | |
| BOARDINGS | 0 | -42 | 42 | |
| ALIGHTINGS | 0 | -16 | 16 | |

Step 1: Correction for the Boardings. The estimated ridership from the O2O counts for each route (as shown in Table 10 [Table 4 Expansion Process]) was multiplied by the ratio of the actual boardings from Stop-Level Ridership/APC Data for each segment by the estimated boardings for each segment. For example, if the actual boardings for segment 1 were 120 and the estimated boardings were 100, each cell associated with segment 1 would have been multiplied by 1.2 (120/100) to adjust the estimated boardings to actual boardings.

Step 2: Correction for the Alightings. Once the correction in Step 1 was applied, the estimated boardings would be equal to the actual boardings. However, the adjustment to the boardings total may have changed the alighting estimates. To correct the alighting estimates, the new values calculated in Step 1 were adjusted by multiplying the ratio of the actual alightings from the Stop-Level Ridership/APC Data for each stop by the estimated alightings for each segment from Step 1. For example, if the actual alightings for segment 2 were 220 and the estimated alightings from Step 1 were 200, each cell associated with Segment 2 would have been multiplied by 1.1 (220/200) to adjust the estimated alightings from Step 1 to actual alightings.

The processes described in Steps 1 and Steps 2 were repeated sequentially until the difference between the actual and estimated boardings and alightings was zero. Table 11 [Table 5 Expansion Process] shows that after seven balancing iterations in this algorithm, there were no differences between the projected distribution and the actual boardings and alightings.



TABLE 11: ITERATIVE BALANCE PROCESS

| 4th STEP OF ITERATIVE BALANCING TO CORRECT DISTRIBUTION OF RIDERSHIP BY ALIGHTING LOCATION | | | | | | |
|--------------------------------------------------------------------------------------------|-------|----------------------------------------|----|-----|--|--|
| Stop Name | Total | DIFFERENCE FROM ACTUAL BOARDINGS | 1 | 2 | | |
| 1 | 100 | 0 | 20 | 80 | | |
| 2 | 220 | 0 | 0 | 220 | | |
| Total | 320 | ο | 20 | 300 | | |
| DIFFERENCE FROM ACTUAL ALIGHTINGS | 0 | | 0 | 0 | | |

| Stop Name | Total | DIFFERENCE FROM ACTUAL BOARDINGS | 1 | 2 |
|--------------------------------------|-------|----------------------------------------|----|-----|
| 1 | 100 | ο | 20 | 80 |
| 2 | 220 | ο | 0 | 220 |
| Total | 320 | ο | 20 | 300 |
| DIFFERENCE FROM ACTUAL ALIGHTINGS | 0 | | 0 | 0 |

The final estimate for ridership flows is shown in Table 12 [Table 6 Expansion Process].

TABLE 12: FINAL ESTIMATE OF RIDERSHIP FLOWS BETWEEN STATIONS

| Route: Example Eastbound (6am-9am) | | | | | |
|------------------------------------|-------|----|-----|--|--|
| Segment | Total | 1 | 2 | | |
| 1 | 100 | 20 | 80 | | |
| 2 | 220 | | 220 | | |
| Total | 320 | 20 | 300 | | |



The actual number of OD records completed for each boarding to alighting segment pair is shown in Table 9 [Table 3 Expansion Process]. To calculate the expansion factors, the final estimate of ridership between segments shown in Table 12 [Table 6 Expansion Process] was divided by the actual number of OD records collected, as shown in Table 13 [Table 7 Expansion Process]. This calculation produces the expansion factors shown in Table 14 [Table 8 Expansion Process]. For example, the 80 estimated riders projected to board in segment 1 and alight in segment 2 were divided by the 9 OD records to produce an expansion factor of 8.89 to be applied to records who board in segment 1 and alighting in segment 2 during the example Eastbound (6-9 a.m.) Time Period as shown in Table 14 [Table 8 Expansion Process].

| Route: Example Eastbound (6am-9am) | | | | | |
|------------------------------------|-------|---|----|--|--|
| Segment | Total | 1 | 2 | | |
| 1 | 11 | 2 | 9 | | |
| 2 | 23 | | 23 | | |
| Total | 34 | 2 | 32 | | |

TABLE 13: NUMBER OF COMPLETED SURVEYS

TABLE 14: WEIGHTING FACTORS

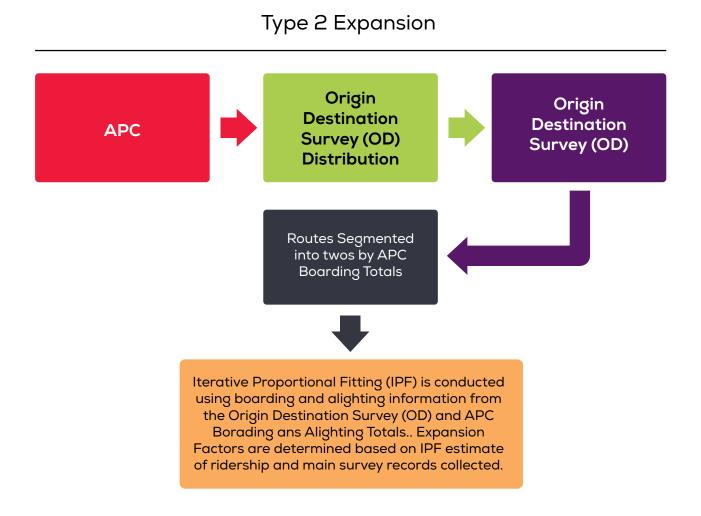
| Route: Example Eastbound (6am-9am) | | | | | |
|------------------------------------|-------|-------|------|--|--|
| Segment | Total | 1 | 2 | | |
| 1 | 19 | 10.00 | 8.89 | | |
| 2 | 10 | | 9.57 | | |
| Total | 28 | 10 | 18 | | |



Type 2 Expansion: Bus Routes with APC Data, OD Survey Data, but No O2O Counts Data

Bus routes with no O2O counts but with APC data were expanding with Type 2 expansion. This type of expansion also divided stops into two segments based on total boarding distribution by direction. These segments were then appended to the OD records based on the boarding and alighting locations. The expansion method is exactly like Type 1 expansion, the only difference being that the distribution of OD records was substituted for the O2O counts data. The VM Bus expansion was conducted this way. The figure below explains the methodology for Type 2 expansion.

FIGURE 10: TYPE 2 EXPANSION/RAIL EXPANSION





Type 3 Expansion: Bus Routes with O2O Counts and OD Survey Data, but without Stop-Level Ridership/APC Data

Expansion Type 3 is used for routes where O2O counts are collected but Stop-Level Ridership/APC Data is not available. Routes without Stop-Level Ridership/APC Data are segmented into three segments based on number of stops along a route. These segments were then appended to the O2O and OD Survey databases. The expansion method is less complex than the two previously discussed types of expansion. *Type 3 expansion was not used for this project*.

Type 4 Expansion: Bus Routes with OD Survey Data, without O2O Counts Data or Stop-Level Ridership/APC Data

For routes that only have OD Survey data, Type 4 expansion is used. These routes were expanded at the route level based on daily ridership reported by the agency.

Types of Data Expansion Breakdown

The table below shows the type of expansion used project routes. Appendix C contains a list containing each route and the type of expansion used.

| Expansion Type | Routes | (%) Route |
|----------------|--------|-----------|
| EXPANSION #1 | 3 | 1.9% |
| EXPANSION #2 | 112 | 71.8% |
| EXPANSION #3 | 0 | 0.0% |
| EXPANSION #4 | 41 | 26.3% |
| Grand Total | 156 | 100.0% |

TABLE 15: TYPES OF DATA EXPANSION

General Rule for Expansion Factors

While there are no specific guidelines for the expansion factor values, ETC tries to keep expansion factors below three times the average expansion factor. This adjustment is made to keep any one record from representing a markedly high number of riders in the system. The formula for determining this guideline is:

Guideline Weight Factor = 1/(Sampling percent) × 3

If the expansion factor for a boarding segment to alighting segment pair is greater than three times the average expansion factor, then it is aggregated into the adjacent boarding-to-alighting segment where it will have the least impact on the previously existing expansion factors. This guideline is used for all the expansion types.



Linked Trip Expansion Factors for All Records

The unlinked weight factor (unlinked passenger trips count each boarding as a separate trip regardless of transfers) matches the daily ridership on the system. The linked-trip expansion factor (transfers are included in the trip) helps to account for the number of transfers that were made by each passenger reducing the daily ridership because a single passenger can account for multiple unlinked ridership. Linked expansion factors are generated after the unlinked expansion factors are created. The equation to create the Multiplying Factor that is used to calculate the linked trip expansion factor is shown below:

Linked Trip Multiplying Factor = [1/(1 + # of transfers)]

If a passenger did not make a transfer, the linked trip multiplying factor would be 1.0 because the person would have only boarded one vehicle. If a person made two transfers, the linked trip expansion factor would be 0.33 because the person would have boarded three transit vehicles during his/her oneway trip. An example of how the linked trip expansion factors were calculated is provided in Figure 11.

| Number of Transfers | Calculation [1/(1+Number of Transfers)] | Linked Trip Multiplying Factor |
|---------------------|-----------------------------------------------|--------------------------------|
| 0 | [1/(1+0)] | 1 |
| 1 | [1/(1+1)] | 0.5 |
| 2 | [1/(1+2)] | 0.33 |
| 3 | [1/(1+3)] | 0.25 |

FIGURE 11: SAMPLE CALCULATIONS OF LINKED TRIP MULTIPLYING FACTORS

Once the linked trip multiplier is created, it is multiplied by the unlinked expansion factor to create the linked expansion factor.

Decomposition Analysis

Decomposition analysis measures the overall representativeness of the survey records relative to linked and unlinked trips on an individual route basis. Self-enumeration surveys, the action of the completion of survey questionnaires by the respondents themselves, have historically suffered from substantial errors in route level boarding levels when linked trips were determined by simply dividing the boarding factor by one plus the number of transfers.

The advent of the personal interview conducted by a trained surveyor, coupled with tablet technology obtaining more accurate locations, and more effective management of interviewers to provide a superior distribution of riders has reduced this issue. The decomposition analysis examines each record and the recorded sequence of routes and tabulates boardings for each route using this information. After all records have been examined, total boardings by route are summarized and compared with the observed level of boardings. The result of this analysis will help to determine the relationship between observed and estimated boardings by route.



The decomposition analysis below and on the following pages shows the summed link factors for the routes on which the survey was conducted. The findings from the decomposition analysis show that the overall results for the on-board survey do an excellent job of representing the system. In fact, at the overall level, there is 0.00% difference between the total boardings calculated from the summed linked weight factors and the observed ridership. The routes that deviate the farthest from the summed linked factors compared to the observed counts are typically low volume ridership routes and therefore have a higher error of probability.



CHAPTER 4: SURVEY FINDINGS

This section highlights demographic and trip-related findings from the project. The results for all questions on the survey were compared using route type (bus only, rail only, and bus & rail). Two major categories of survey findings are presented: (1) rider profile and (2) trip profile.

Service Ridership

FIGURE 13: PERCENTAGE OF ROUTE TYPE RIDERSHIP

| Ridership | Bus | VM Rail | Total |
|-----------------------------|--------|---------|---------|
| Average Weekday Ridership | 90,045 | 27,865 | 117,910 |
| Average Weekday Ridership % | 76.37% | 23.63% | 100% |

Rider Profile

Gender

The gender of riders by service type is presented in Table 16. Sixty-two percent (62.10%) of all transit passengers were male. Thirty-seven percent (37.24%) of all transit passengers were female. There were no significant differences with regard to gender based on the mode of travel. Interestingly male rider-ship increased from 56.94% in 2019 to 62.10% in 2023. Female ridership on the contrary decreased from 42.23% in 2019 to 37.24% in 2023.

TABLE 16: GENDER

| What is your gender? | Bus Only | Bus/Rail | Rail Only | Grand Total |
|-------------------------|----------|----------|-----------|-------------|
| Female | 37.7% | 36.04% | 36.43% | 37.24% |
| Male | 61.63% | 62.99% | 62.99% | 62.10% |
| Non-bimary/third gender | 0.58% | 0.88% | 0.55% | 0.60% |
| Other | 0.03% | 0.00% | 0.00% | 0.02% |
| Refused/No Answer | 0.03% | 0.08% | 0.03% | 0.03% |
| Grand Total | 100.00% | 100.00% | 100.00% | 100.00% |



Age

Table 17 shows the age of transit rider by service type. Just shy of two-thirds of all transit riders indicated that they were between the ages of 19 and 44 (62.46%); 7.89% were 18 and younger, and 29.1% were 45 or older. Bus and rail passengers 45 years or older showed very little difference (28.79% bus only vs. 28.67% rail only). Rail users were more likely to be between the ages of 19-34 than bus passengers (47.06% rail only vs. 43.19% bus only).

TABLE 17: AGES OF TRANSIT USERS

| What is your age? | Bus Only | Bus/Rail | Rail Only | Grand Total |
|----------------------|----------|----------|-----------|-------------|
| Under 16 | 2.44% | 1.22% | 0.98% | 1.96% |
| 16-18 | 6.71% | 4.13% | 4.63% | 5.93% |
| 19-24 | 19.54% | 18.83% | 22.43% | 20.17% |
| 25-34 | 23.65% | 23.89% | 24.62% | 23.91% |
| 35-44 | 18.30% | 19.72% | 18.01% | 18.38% |
| 45-54 | 13.77% | 14.76% | 13.83% | 13.89% |
| 55-64 | 7.47% | 9.92% | 6.40% | 7.47% |
| 65+ | 7.54% | 7.36% | 8.44% | 7.74% |
| Prefer not to answer | 0.58% | 0.17% | 0.65% | 0.55% |
| Grand Total | 100.00% | 100.00% | 100.00% | 100.00% |

Race/Ethnicity

Table 18 shows the race/ethnicity of riders by service type. Thirty-nine percent (40.57%) of transit riders identified themselves as White (39.15% in 2019); 26.47% identified themselves as Hispanic/Latino (23.21% in 2019), and 22.44% identified themselves as Black/African American (21.60% in 2019). Bus passengers were more likely to be Hispanic/Latino than rail passengers (28.75% bus only vs. 21.61% rail only).

TABLE 18: RACE/ETHNICITY

| Race/Ethnicity | Bus Only | Bus/Rail | Rail Only | Grand Total |
|----------------------------------|----------|----------|-----------|-------------|
| American Indian/Alaskan Native | 6.37% | 7.21% | 6.59% | 6.51% |
| Asian | 8.63% | 4.65% | 6.58% | 7.71% |
| Black/African American | 22.26% | 27.29% | 20.85% | 22.44% |
| Hispanic/Latino | 28.75% | 23.59% | 21.61% | 26.47% |
| Native Hawaiian/Pacific Islander | 0.85% | 2.09% | 0.80% | 0.97% |
| White | 38.33% | 39.50% | 46.97% | 40.57% |



Income

Total household income by service type is shown in Tables 19-20 below. Excluding refusals, nearly twenty eight percent (27.66%) of all transit passengers reported annual household incomes below \$15,000. This was a significant 10% increase from 2019 (17.66%). Twenty-three percent (23.34%) indicated they had an annual household income of \$50,000 or more (25.40% in 2019), and only 3.70% (3.40% in 2019) reported an annual household income of \$100,000 or more.

TABLE 19: ANNUAL HOUSEHOLD INCOME

| Annual Household Income | Bus Only | Bus/Rail | Rail Only | Grand Total |
|-------------------------|----------|----------|-----------|-------------|
| Below \$5,000 | 15.23% | 11.29% | 9.87% | 13.51% |
| \$5,000 - \$9,999 | 3.84% | 3.23% | 3.46% | 3.69% |
| \$10,000 - \$14,999 | 3.78% | 5.49% | 4.10% | 4.04% |
| \$15,000 - \$19,999 | 3.86% | 4.07% | 3.80% | 3.87% |
| \$20,000 - \$24,999 | 5.68% | 5.42% | 6.68% | 5.90% |
| \$25,000 - \$29,999 | 6.22% | 6.12% | 7.52% | 6.53% |
| \$30,000 - \$34,999 | 7.07% | 10.46% | 8.70% | 7.82% |
| \$35,000 - \$39,999 | 6.10% | 9.05% | 6.56% | 6.52% |
| \$40,000 - \$49,999 | 6.62% | 7.88% | 7.57% | 6.98% |
| \$50,000 - \$59,999 | 6.77% | 7.13% | 5.74% | 6.56% |
| \$60,000 - \$69,999 | 3.65% | 4.26% | 3.98% | 3.80% |
| \$70,000 - \$79,999 | 2.04% | 2.53% | 2.75% | 2.27% |
| \$80,000 - \$89,999 | 1.33% | 1.79% | 1.76% | 1.48% |
| \$90,000 - \$99,999 | 0.78% | 0.98% | 1.51% | 0.98% |
| \$100,000 - \$119,999 | 0.93% | 1.23% | 1.97% | 1.21% |
| \$120,000 or more | 1.29% | 1.66% | 2.52% | 1.63% |
| Refused/No Answer | 24.82% | 17.41% | 21.50% | 23.23% |
| Grand Total | 100.00% | 100.00% | 100.00% | 100.00% |



TABLE 20: ANNUAL HOUSEHOLD INCOME (EXCLUDING REFUSALS)

| Annual Household Income | Bus Only | Bus/Rail | Rail Only | Grand Total |
|-------------------------|----------|----------|-----------|-------------|
| Below \$5,000 | 20.26% | 13.66% | 12.57% | 17.59% |
| \$5,000 - \$9,999 | 5.11% | 3.91% | 4.41% | 4.80% |
| \$10,000 - \$14,999 | 5.03% | 6.65% | 5.22% | 5.26% |
| \$15,000 - \$19,999 | 5.13% | 4.93% | 4.84% | 5.04% |
| \$20,000 - \$24,999 | 7.55% | 6.57% | 8.51% | 7.68% |
| \$25,000 - \$29,999 | 8.27% | 7.41% | 9.58% | 8.50% |
| \$30,000 - \$34,999 | 9.40% | 12.67% | 11.08% | 10.19% |
| \$35,000 - \$39,999 | 8.11% | 10.95% | 8.36% | 8.49% |
| \$40,000 - \$49,999 | 8.80% | 9.54% | 9.65% | 9.10% |
| \$50,000 - \$59,999 | 9.01% | 8.63% | 7.31% | 8.54% |
| \$60,000 - \$69,999 | 4.86% | 5.15% | 5.08% | 4.94% |
| \$70,000 - \$79,999 | 2.71% | 3.07% | 3.51% | 2.95% |
| \$80,000 - \$89,999 | 1.76% | 2.16% | 2.24% | 1.93% |
| \$90,000 - \$99,999 | 1.03% | 1.18% | 1.93% | 1.27% |
| \$100,000 - \$119,999 | 1.23% | 1.50% | 2.51% | 1.58% |
| \$120,000 or more | 1.71% | 2.01% | 3.21% | 2.12% |
| Grand Total | 100.00% | 100.00% | 100.00% | 100.00% |



Household Size

Table 21 shows the number of household members. Sixteen percent (16.59%) of all transit passengers indicated that they live in households with at least four occupants, which is nearly identical to 2019 (16.37%). In 2023 24.83% of all transit passengers reported that they live alone vs 21.74% in 2019. Bus passengers were slightly more likely to live in households with four or more occupants than rail passengers (32.18% bus only vs. 30.59% rail only). This trend has remained consistent since 2019 (31.56% bus only vs. 26.03% rail only).

TABLE 21: HOUSEHOLD SIZE

| Including YOU, how many people live in your household? | Bus Only | Bus/Rail | Rail Only | Grand Total |
|-----------------------------------------------------------|----------|----------|-----------|-------------|
| One (1) | 23.91% | 27.80% | 26.00% | 24.83% |
| Two (2) | 22.31% | 23.02% | 24.79% | 22.99% |
| Three (3) | 21.60% | 21.03% | 18.61% | 20.81% |
| Four (4) | 17.23% | 14.00% | 16.01% | 16.59% |
| Five (5) | 8.15% | 6.63% | 7.84% | 7.91% |
| Six (6) | 3.75% | 3.28% | 3.47% | 3.63% |
| Seven (7) | 1.42% | 1.36% | 1.24% | 1.37% |
| Eight (8) | 0.67% | 1.23% | 0.59% | 0.71% |
| Nine (9) | 0.20% | 0.43% | 0.35% | 0.26% |
| Ten or More (10+) | 0.76% | 1.22% | 1.10% | 0.89% |
| Grand Total | 100.00% | 100.00% | 100.00% | 100.00% |



Employed Persons per Household

Table 22 shows the number of employed household members by service type. Almost one third (31.34%) of transit passengers reported that they live in households where at least one person is employed. In 2019, 30.33% of transit passengers reported they lived in households with at least one employed person.

TABLE 22: NUMBER OF EMPLOYED PERSONS IN THE HOUSEHOLD

| Including YOU, how many adults (age 16 and older) in your household are employed full or part time? | Bus Only | Bus/Rail | Rail Only | Grand Total |
|-----------------------------------------------------------------------------------------------------|----------|----------|-----------|-------------|
| None (0) | 13.88% | 12.78% | 13.42% | 13.65% |
| One (1) | 31.18% | 33.72% | 30.76% | 31.34% |
| Two (2) | 32.22% | 33.24% | 31.42% | 32.13% |
| Three (3) | 14.52% | 12.52% | 13.92% | 14.16% |
| Four (4) | 5.61% | 5.38% | 7.11% | 5.95% |
| Five (5) | 1.27% | 0.92% | 1.69% | 1.34% |
| Six (6) | 0.58% | 0.26% | 0.38% | 0.50% |
| Seven (7) | 0.15% | 0.18% | 0.16% | 0.16% |
| Eight (8) | 0.19% | 0.05% | 0.45% | 0.24% |
| Nine (9) | 0.08% | 0.29% | 0.08% | 0.11% |
| Ten or More (10+) | 0.31% | 0.65% | 0.62% | 0.42% |
| Grand Total | 100.00% | 100.00% | 100.00% | 100.00% |



Employment Status

Table 23 shows the employment status of riders by service type. Fifty-four percent (54.42%) of all transit passengers indicated that they were employed full time. In 2019, 61.64% of passengers were employed full-time. Rail passengers were slightly more likely to be employed either part-time or full-time than bus only passengers (72.52% rail only vs. 71.44% bus only). On the contrary, rail passengers from 2019 were less likely to be employed either part- or full-time (73.89% rail only vs. 75.30% bus only).

TABLE 23: EMPLOYMENT STATUS

| What is your employment status? (Check the one response that BEST describes you) | Bus Only | Bus/Rail | Rail Only | Grand Total |
|----------------------------------------------------------------------------------|----------|----------|-----------|-------------|
| Employed full-time (at least 35 hours/week) | 54.13% | 58.66% | 53.39% | 54.42% |
| Employed part-time (less than 35 hours/week) | 17.31% | 15.71% | 19.12% | 17.59% |
| Not currently employed, and not seeking work | 13.53% | 8.15% | 10.37% | 12.19% |
| Not currently employed, but seeking work | 8.66% | 11.08% | 10.58% | 9.38% |
| Retired | 5.58% | 6.02% | 5.81% | 5.69% |
| Stay-at-home spouse/partner | 0.79% | 0.38% | 0.73% | 0.73% |
| Grand Total | 100.00% | 100.00% | 100.00% | 100.00% |

Student Status

Table 24 shows the student status of riders by service type. Twenty-two percent (22.12%) of all transit passengers indicated that they were a student of some type vs. 17.38% in 2019. There was not a no-ticeable difference in the student statuses of bus and rail passengers (22.31% rail only vs. 22.87% bus only).

TABLE 24: STUDENT STATUS

| Are you a student? (Check the one response that BEST describes you) | Bus Only | Bus/Rail | Rail Only | Grand Total |
|---------------------------------------------------------------------|----------|----------|-----------|-------------|
| Not a student | 77.13% | 82.96% | 77.69% | 77.88% |
| Yes – Full-time College/University | 12.35% | 8.28% | 14.65% | 12.49% |
| Yes – K-12th grade | 7.51% | 4.47% | 4.32% | 6.41% |
| Yes – Part-time College/University | 2.53% | 3.79% | 2.69% | 2.70% |
| Yes – Vocational/Technical/Trade School | 0.33% | 0.40% | 0.45% | 0.37% |
| Yes – Other | 0.16% | 0.10% | 0.19% | 0.16% |
| Grand Total | 100.00% | 100.00% | 100.00% | 100.00% |



Vehicle Availability

Table 25-26 shows the number of household vehicles for Valley Metro riders by service type. Fifty-four percent (54.82%) of all transit passengers indicated that they do not have a vehicle available to their household, which is over a 3% increase from 2019 (51.09%). Today's rail only passengers (27.99%) were more likely to have at least one vehicle available to their household than bus only passengers (24.63%). This is a notable difference as compared to 2019 household vehicles per service type (36.10% rail only vs. 27.57% bus only). Table 26 shows the number of vehicles available for use for their one-way trip. As in 2019 (57.89% rail only vs. 31.76% bus only), rail passengers are more likely to have their vehicle available to use for their one-way trip compared to bus only passengers (49.29% rail only vs. 31.61% bus only.

| How many working vehicles (cars, trucks or motorcycles) are available to your household? | Bus Only | Bus/Rail | Rail Only | Grand Total |
|------------------------------------------------------------------------------------------|----------|----------|-----------|-------------|
| None (0) | 55.96% | 57.97% | 50.47% | 54.82% |
| One (1) | 24.63% | 25.33% | 27.99% | 25.53% |
| Two (2) | 13.94% | 12.21% | 15.66% | 14.18% |
| Three (3) | 4.01% | 3.21% | 4.06% | 3.94% |
| Four (4) | 0.89% | 0.61% | 1.21% | 0.94% |
| Five (5) | 0.34% | 0.25% | 0.37% | 0.34% |
| Six (6) | 0.14% | 0.13% | 0.13% | 0.13% |
| Seven (7) | 0.04% | 0.11% | 0.07% | 0.06% |
| Eight (8) | 0.01% | 0.05% | 0.00% | 0.01% |
| Nine (9) | 0.02% | 0.00% | 0.00% | 0.01% |
| Ten or More (10+) | 0.02% | 0.14% | 0.03% | 0.04% |
| Grand Total | 100.00% | 100.00% | 100.00% | 100.00% |

TABLE 25: NUMBER OF VEHICLES IN THE HOUSEHOLD (WEEKDAY)

TABLE 26: VEHICLE AVAILABILITY

| Could you have used one of these vehicles for this trip? | Bus Only | Bus/Rail | Rail Only | Grand Total |
|----------------------------------------------------------|----------|----------|-----------|-------------|
| No | 68.39% | 59.14% | 50.71% | 62.75% |
| Yes | 31.61% | 40.86% | 49.29% | 37.25% |
| Grand Total | 100.00% | 100.00% | 100.00% | 100.00% |

NOTES: **RIDERS** INDICATED THEY HAVE AT LEAST ONE WORKING VEHICLE IN THE HOUSEHOLD.



Driver's License

Table 27 displays whether riders have a valid driver's license by service type. More than half (51.05%) of all transit passengers indicated that they do have a driver's license, which is a noticeable 6% drop from 2019 (57.44%). Rail passengers were more likely to have a driver's license than bus passengers (57.61% rail only vs. 48.20% bus only).

TABLE 27: DRIVER'S LICENSE STATUS

| Do you have a valid driver's license? | Bus Only | Bus/Rail | Rail Only | Grand Total |
|---------------------------------------|----------|----------|-----------|-------------|
| No | 51.80% | 46.52% | 42.39% | 48.95% |
| Yes | 48.20% | 53.48% | 57.61% | 51.05% |
| Grand Total | 100.00% | 100.00% | 100.00% | 100.00% |

Veterans Status

Table 28 shows passenger's veteran status by service type. Five percent (5.26%) of all transit passengers indicated they are veterans; a 3% drop from 2019 (8.88%). There is no significant difference between rail passengers and bus passengers.

TABLE 28: VETERANS STATUS

| Are you a United States Veteran? | Bus Only | Bus/Rail | Rail Only | Grand Total |
|----------------------------------|----------|----------|-----------|-------------|
| No | 94.83% | 94.59% | 94.57% | 94.74% |
| Yes | 5.17% | 5.41% | 5.43% | 5.26% |
| Grand Total | 100.00% | 100.00% | 100.00% | 100.00% |

Resident or Visitor

Table 29 shows whether the respondent is a resident or a visitor to the area by service type. Ninety-seven percent (97.35%) of all transit passengers indicated that they are local residents. Visitors were significantly more likely to use rail than bus (5.46% rail only vs. 1.46% bus only). None of these cells changed by a full percentage from 2019.

TABLE 29: RESIDENT OR VISITOR

| Resident or Visitor | Bus Only | Bus/Rail | Rail Only | Grand Total |
|---------------------|----------|----------|-----------|-------------|
| Resident | 98.54% | 96.56% | 94.54% | 97.35% |
| Visitor | 1.46% | 3.44% | 5.46% | 2.65% |
| Grand Total | 100.00% | 100.00% | 100.00% | 100.00% |



How Transit Riders Typically Get Transit Schedule Information

Table 30 shows the preferred tools for transit schedules by service type. The most common ways that all transit riders indicated that they get transit schedule information were: Other mobile apps (Google Maps, Transit) (33.02%), the VM App (21.44%) and the Valley Metro website (mobile device) (14.1%). Bus passengers were more likely to use the VM App than rail passengers (22.4% bus only vs. 18.02% rail only). Rail passengers were more likely to use the Valley Metro website (mobile device) (15.55% rail only vs. 13.52% bus only). While Other mobile apps was still the highest selected choice, it decreased by over 2% (35.24%) from the 2019 study. VM Mobile App (21.44%) was 12.05% higher than Ridekick Mobile App (9.39%) from the 2019 study.

| Source of Information | Bus Only | Bus/Rail | Rail Only | Grand Total |
|------------------------------------------|----------|----------|-----------|-------------|
| Other mobile apps (Google Maps, Transit) | 33.24% | 30.59% | 33.49% | 33.02% |
| Valley Metro Mobile App | 22.44% | 23.22% | 18.02% | 21.44% |
| Did not do any trip planning | 15.44% | 14.46% | 15.89% | 15.45% |
| Valley Metro website (Mobile device) | 13.52% | 14.34% | 15.55% | 14.10% |
| Call customer service | 4.67% | 5.16% | 3.50% | 4.43% |
| Valley Metro website (Computer) | 3.75% | 5.32% | 5.49% | 4.34% |
| Posted schedule at bus stop/station | 3.46% | 2.30% | 2.59% | 3.13% |
| Text NextRide | 2.12% | 2.43% | 3.56% | 2.51% |
| Other | 1.11% | 1.94% | 1.54% | 1.30% |
| Valley Metro Instagram | 0.10% | 0.17% | 0.20% | 0.13% |
| Valley Metro Facebook | 0.08% | 0.06% | 0.07% | 0.07% |
| Valley Metro Twitter | 0.08% | 0.00% | 0.08% | 0.07% |
| Grand Total | 100.00% | 100.00% | 100.00% | 100.00% |

TABLE 30: HOW TRANSIT RIDERS GET TRANSIT SCHEDULE INFORMATION



Disabilities

Table 31 shows the percentage by route type of riders that stated they had a disability. Eighty-eight percent (87.82%) of respondents indicated that they have a disability. This was relatively even between bus and rail passengers.

TABLE 31: PERCENTAGE OF RIDERS WITH A DISABILITY

| Source of Information | Bus Only | Bus/Rail | Rail Only | Grand Total |
|-----------------------|----------|----------|-----------|-------------|
| No | 87.75% | 87.66% | 88.08% | 87.82% |
| Yes | 10.57% | 10.68% | 10.02% | 10.45% |
| Prefer not to answer | 1.68% | 1.66% | 1.90% | 1.73% |
| Grand Total | 100.00% | 100.00% | 100.00% | 100.00% |



Trip Profile

Trip Purpose

Table 32 displays the trip purpose of riders by agency service types. Home-based work trips accounted for nearly eighteen percent (17.78%) of all trips completed on public transit compared to 21.75% in 2019. 7.11% of trips were home-based school trips (college or K-12). 54.25% of trips were non-home based compared to 55.55% in 2019.

Rail passengers were more likely to complete home-based college trips than bus passengers (5.98% rail only vs. 4.13% bus only). Bus passengers were significantly more likely to use public transit to complete home-based work trips (19.08% bus only vs. 13.78% rail only).

TABLE 32: TRIP PURPOSE

| Trip Purpose | Bus Only | Bus/Rail | Rail Only | Grand Total |
|-------------------------------------------------------------|----------|----------|-----------|-------------|
| Home to Your usual WORKPLACE | 19.08% | 19.04% | 13.78% | 17.78% |
| Home to Personal business (bank, post office) | 6.47% | 4.90% | 3.35% | 5.54% |
| Home to Shopping | 5.58% | 2.95% | 5.59% | 5.31% |
| Home to Recreation/Social (movies, sports, park, gym, etc.) | 4.58% | 6.47% | 6.07% | 5.14% |
| Home to College/University (students only) | 4.13% | 3.01% | 5.98% | 4.46% |
| Home to School (K-12) (students only) | 3.01% | 1.62% | 2.10% | 2.64% |
| Home to Eating/Dining Out | 1.91% | 0.86% | 2.16% | 1.86% |
| Home to Medical appointment/doctor's visit | 1.64% | 1.88% | 1.50% | 1.63% |
| Home to Other work related | 0.64% | 0.55% | 0.63% | 0.63% |
| Home to Airport (as an air passenger) | 0.07% | 0.88% | 1.06% | 0.40% |
| Home to Pick up/Drop off someone (daycare, school) | 0.40% | 0.24% | 0.13% | 0.32% |
| Home to Hotel (visitors only) | 0.00% | 0.12% | 0.02% | 0.01% |
| Home to Other | 0.01% | 0.00% | 0.02% | 0.01% |
| Non-Home based trips | 52.48% | 57.45% | 57.59% | 54.25% |
| Grand Total | 100.00% | 100.00% | 100.00% | 100.00% |



How Passengers Access Public Transit

How passengers first access public transit for their one-way trip by service type is shown in Table 33. Most (90.39%) transit passengers indicated that they accessed public transit by walking all the way compared to 86.41% in 2019. Bus passengers were significantly more likely to report walking to public transit than rail passengers (91.85% bus only vs. 83.82% rail only). Rail passengers were slightly more likely than bus passengers to access public transit by driving alone and parking (2.49% rail only vs. 1.20% bus only). Rail passengers were significantly more likely to ride their bike (6.89% rail only vs. 3.30% bus only), but this is significantly lower than bike to rail in 2019 (13.77%). Rail passengers were also significantly more likely to use Bike Share (.29% rail only vs. .05% bus only).

| Access Mode | Bus Only | Bus/Rail | Rail Only | Grand Total |
|-------------------------------------------------|----------|----------|-----------|-------------|
| Walked all the way | 91.85% | 96.65% | 83.82% | 90.39% |
| Rode bike (your own) | 3.30% | 0.97% | 6.89% | 3.94% |
| Was dropped off by someone (not a paid service) | 1.75% | 0.97% | 6.89% | 3.94% |
| Drove alone and parked | 1.20% | 0.28% | 2.49% | 1.42% |
| Electric scooter (your own) | 0.72% | 0.00% | 1.14% | 0.75% |
| Wheelchair/Mobility scooter | 0.61% | 0.42% | 0.33% | 0.52% |
| Use Uber, Lyft, Waymo, taxi or similar service | 0.24% | 0.19% | 0.94% | 0.41% |
| Drove or rode with others and parked | 0.05% | 0.16% | 0.75% | 0.23% |
| On-Demand Transit | 0.13% | 0.21% | 0.23% | 0.16% |
| Rode bike (shared) | 0.05% | 0.02% | 0.29% | 0.10% |
| Electric scooter (shared) | 0.05% | 0.01% | 0.20% | 0.08% |
| Other | 0.03% | 0.05% | 0.04% | 0.04% |
| Took a Dial-a-Ride or Paratransit service | 0.02% | 0.07% | 0.06% | 0.03% |
| Grand Total | 100.00% | 100.00% | 100.00% | 100.00% |

TABLE 33: ACCESS MODE TO TRANSIT SYSTEM



How Passengers Traveled from Transit to Their Final Destination

Table 34 shows how passengers traveled from public transit to their final destination. The majority of transit passengers (90.84%) indicated that they walk all the way to their final destination after using public transit. This increased from 87.12% in 2019. Bus passengers were more likely to walk than rail passengers (92.43% bus only vs. 83.72% rail only). Rail passengers were more likely than bus passengers to drive alone to their destination (2.06% rail only vs. .82% bus only). Rail passengers were also more likely to be picked up by someone else (2.61% rail only vs. 1.30% bus only).

TABLE 34: EGRESS MODE TO DESTINATION

| Egress Mode | Bus Only | Bus/Rail | Rail Only | Grand Total |
|-------------------------------------------------|----------|----------|-----------|-------------|
| Walked all the way | 92.43% | 97.60% | 83.72% | 90.84% |
| Rode bike (your own) | 3.30% | 0.84% | 7.00% | 3.95% |
| Was dropped off by someone (not a paid service) | 1.30% | 0.57% | 2.61% | 1.54% |
| Drove alone and parked | 0.82% | 0.23% | 2.06% | 1.06% |
| Electric scooter (your own) | 0.69% | 0.00% | 1.15% | 0.73% |
| Wheelchair/Mobility scooter | 0.65% | 0.42% | 0.32% | 0.54% |
| Use Uber, Lyft, Waymo, taxi or similar service | 0.26% | 0.05% | 1.28% | 0.49% |
| Drove or rode with others and parked | 0.09% | 0.11% | 0.88% | 0.29% |
| On-Demand Transit | 0.16% | 0.14% | 0.31% | 0.19% |
| Rode bike (shared) | 0.14% | 0.02% | 0.28% | 0.16% |
| Electric scooter (shared) | 0.12% | 0.01% | 0.29% | 0.15% |
| Other | 0.02% | 0.00% | 0.07% | 0.03% |
| Took a Dial-a-Ride or Paratransit service | 0.03% | 0.00% | 0.03% | 0.03% |
| Grand Total | 100.00% | 100.00% | 100.00% | 100.00% |



Transfers

Table 35 shows the number of transfers used by service type. More than thirty percent (35.35%) of public transit users made at least one transfer during their trip. More than eleven percent (11.31%) made two or more transfers. Passengers who used both bus and rail were significantly more likely to make two or more transfers during their trip compared to bus-only users (29.20% bus/rail vs. 9.16% bus only). Passengers in 2023 were slightly more likely (46.66%) to make at least one transfer than in 2019 (45.83%).

TABLE 35: TOTAL TRANSFERS

| Number of Transfers | Bus Only | Bus/Rail | Rail Only | Grand Total |
|---------------------|----------|----------|-----------|-------------|
| None | 55.67% | 0.00% | 100.00% | 53.34% |
| One | 35.17% | 70.80% | 0.00% | 35.35% |
| Two | 8.03% | 24.83% | 0.00% | 9.76% |
| Three or More | 1.13% | 4.37% | 0.00% | 1.55% |
| Grand Total | 100.00% | 100.00% | 100.00% | 100.00% |

Type of Pass

The Table 36 illustrates the pass type by service type. Seventy percent (70.73%) of public transit users pay the regular/full fare. Nearly five percent (4.88%) used an Express/RAPID pass. Rail passengers were more likely to pay regular/full fare compared to bus only users (77.61% rail only vs. 67.30% bus only).

TABLE 36: PASS TYPE

| Fare Type | Bus Only | Bus/Rail | Rail Only | Grand Total |
|--------------------------|----------|----------|-----------|-------------|
| Regular/Full Fare | 67.30% | 75.96% | 77.61% | 70.73% |
| None | 12.16% | 4.60% | 3.35% | 9.21% |
| Senior 65+ | 4.82% | 5.48% | 5.86% | 5.14% |
| Express/RAPID | 4.83% | 5.57% | 4.72% | 4.88% |
| Ages 6-18 | 4.42% | 1.87% | 1.94% | 3.55% |
| Special Event Fare | 3.05% | 2.56% | 3.67% | 3.15% |
| Person with Disabilities | 2.44% | 2.59% | 1.89% | 2.32% |
| Medicare cardholder | 0.97% | 1.38% | 0.97% | 1.01% |
| Grand Total | 100.00% | 100.00% | 100.00% | 100.00% |



APPENDIX A: SURVEY INSTRUMENT

We're doing a quick survey on transit services in the PHOENIX area. Do you mind if I ask you some questions about the trip you are making?

Survey data helps transit providers plan and provide bus service fairly for all customers, without regard to race, color, national origin, income, and language spoken or ability to speak English.

| Yes I can participate in the survey (have 5 min+) | | |
|-------------------------------------------------------------------------------------------|--|--|
| Yes (but no time for full survey) | | |
| No (refused) | | |
| No (but OK to send link to Self-Administered Version of Survey) | | |
| Do not speak the interviewer's language | | |
| No (rider indicates homelessness or appears to be experiencing homelessness) | | |
| A THIS ROUTE: 70 24TH ST/GLENDALE AVE WB (TOWARD GLENDALE PNR OR LUKE AFB LIGHTNING GATE) | | |
| | | |

| Exit & Clear Previous Next | Exit & Clear |
|----------------------------|--------------|
|----------------------------|--------------|

Q. Select your language • Seleccione su idioma • Néididoo'ááł bizaad • Selecione o seu idioma • ﷺ • ﷺ • Chwazi lang ou • Seleziona la tua lingua • اختر لغتك • Sélectionnez votre langue • ជ្រើស ភាសា របស់ អ្នក • Chọn ngôn ngữ của bạn

| ESPAÑOL (SPANISH) | (ARABIC) العربية |
|-------------------------------------------------------------------------------------|-------------------------|
| Diné bizaad (NAVAJO) | Français (FRENCH) |
| Portuguese (PORTUGESE) | រ៍ឌុរ (KHMER) |
| 廣東話 (CHINESE - CANTONESE) | Tiếng Việt (VIETNAMESE) |
| 普通话 (CHINESE - MANDARIN) | REFUSED |
| KREYOL AYISYEN (HAITIAN CREOLE) | Other: |
| Italiano (ITALIAN) | |
| THIS ROUTE 70 24TH STIGLENDALE AVE YE ITOWARD GLENDALE THE OF LIVE AFP. ISHTNING GA | Previous |



Q. Estamos haciendo una breve encuesta para Valley Metro transit para ayudar a planificar mejoras en el transporte. ¿Desea realizar la encuesta por teléfono más tarde?

We're doing a short survey for Valley Metro transit today in order to help plan transportation improvements. Would you like do the survey over the phone later?

| Telefono (PHONE) |
|-------------------------------------------------------------------------------------------|
| Sí, quisiera responder la encuesta en papel en ESPAÑOL (YES, PAPER SURVEY) |
| Sí, quisiera responder la encuesta en línea. (YES, ONLINE SURVEY) |
| No acepta hacer la encuesta (NO, DOES NOT WISH TO DO THE SURVEY) |
| A THIS ROUTE: 70 24TH ST/GLENDALE AVE WB (TOWARD GLENDALE PNR OR LUKE AFB LIGHTNING GATE) |

| Exit & Clear Save & Exit Previous Next |
|----------------------------------------|
|----------------------------------------|

Q. What is your home address? (please be specific, ex: 123 W Main St)

(If you are visiting the Phoenix area, please list the **hotel name** or address where you are staying)

| Homeless | | Homeless |
|-----------------------|--------------------------------------------------------------------------------------------------------------------------------------------------------------------------------------------------------------------------------------------------------------------------------------------------------------------------------------------------------------------------------------------------------------------------------------------------------------------------------------------------------------------------------------------------------------------------------------------------------------------------------------------------------------------------------------------------------------------------------------------------------------------------------------------------------------------------------------------------------------------------------------------------------------------------------------------------------------------------------------------------------------------------------------------------------------------------------------------------------------------------------------------------------------------------------------------------------------------------------------------------------------------------------------------------------------------------------------------------------------------------------------------------------------------------------------------------------------------------------------------------------------------------------------------------------------------------------------------------------------------------------------------------------------------------------------------------------------------------------------------------------------------------------------------------------------------------------------------------------------------------------------------------------------------------------------------------------------------------------------------------------------------------------------------------------------------------------------------------------------------------------------------------------------------------------------------------------------------------------------------------------------------------------------------------------------------------------------------------------------------------------------------------------------------------------------------------------------------------------------------------------------------------------------------------------|--------------------------------------------|
| Enter a location here | (1) Cave Creek Wittmann 603 Sonoran Preserve Desert Vista Trailhead | (Dear Me |
| | White Tank Surprise White Tank Mountain Reg1 Pk Waddell Surprise Surprise Surprise Surprise Surprise Surprise Surprise Surprise Surprise Surprise Surprise Surprise Surprise Surprise Surprise Surprise Surprise Surprise Surprise Surprise Surprise Surprise Surprise Surprise Surprise Surprise Surprise Surprise Surprise Surprise Surprise Surprise Surprise Surprise Surprise Surprise Surprise Surprise Surprise Surprise Surprise Surprise Surprise Surprise Surprise Surprise Surprise Surprise Surprise Surprise Surprise Surprise Surprise Surprise Surprise Surprise Surprise Surprise Surprise Surprise Surprise Surprise Surprise Surprise Surprise Surprise Surprise Surprise Surprise Surprise Surprise Surprise Surprise Surprise Surprise Surprise Surprise Surprise Surprise Surprise Surprise Surprise Surprise Surprise Surprise Surprise Surprise Surprise Surprise Surprise Surprise Surprise Surprise Surprise Surprise Surprise Surprise Surprise Surprise Surprise Surprise Surprise Surprise Surprise Surprise Surprise Surprise Surprise Surprise Surprise Surprise Surprise Surprise Surprise Surprise Surprise Surprise Surprise Surprise Surprise Surprise Surprise Surprise Surprise Surprise Surprise Surprise Surprise Surprise Surprise Surprise Surprise Surprise Surprise Surprise Surprise Surprise Surprise Surprise Surprise Surprise Surprise Surprise Surprise Surprise Surprise Surprise Surprise Surprise Surprise Surprise Surprise Surprise Surprise Surprise Surprise Surprise Surprise Surprise Surprise Surprise Surprise Surprise Surprise Surprise Surprise Surprise Surprise Surprise Surprise Surprise Surprise Surprise Surprise Surprise Surprise Surprise Surprise Surprise Surprise Surprise Surprise Surprise Surprise Surprise Surprise Surprise Surprise Surprise Surprise Surprise Surprise Surprise Surprise Surprise Surprise Surprise Surprise Surp | Salt Ro |
| Tonopah | Giendale Paradise Valley Litchfield Park Scottsdale Tolleson Phoenix Control C | Tortilla Flat Superstition Mountains |
| Wintersburg | Exit & Clear Save & Exit Manual Previous Gilbert | Apache Junction Next Cold Earton |



Q. What type of place are you COMING FROM NOW? (the starting place for your one-way trip)

| Your usual WORKPLACE | Personal business (bank, post office) |
|-------------------------------------------------------|----------------------------------------------|
| Other work related | Pick up / Drop off someone (daycare, school) |
| Your HOME | Shopping |
| College / University (students only) | Eating / Dining Out |
| School (K-12) (students only) | Hotel (visitors only) |
| Airport (as an air passenger) | Other: |
| Recreation / Social (movies, sports, park, gym, etc.) | |

Q. How many buses/trains did you travel on BEFORE you boarded [**70 24th St/Glendale Ave WB (Toward Glendale PNR or** Luke AFB Lightning Gate)] since leaving [Your usual WORKPLACE]?

| (0) None | (1) One | (2) Two | (3) Three | (4+) Four or more |
|---------------------------|----------------------------------|-------------------|-----------|-------------------|
| Q. Which bus or train did | you board <u>FIRST</u> on this c | one-way trip? | | |
| Other : | | | Clear | |
| Q. Which bus or train did | you board <u>SECOND</u> on th | nis one-way trip? | | |
| Other: | | | ✓ Clear | |
| - | | na fi Fuite | New | |



Q. How did you GET FROM your origin [Your usual WORKPLACE] TO [59 59th Ave] on this one- way trip?

| Walked all the way | On-Demand Transit |
|------------------------------------------------|----------------------------------------------------|
| Rode Bike (Your own) | Took a Dial-a-Ride or Paratransit service |
| Rode Bike (Shared) | Was dropped off by someone (not a paid service) |
| Electric scooter (Your own) | Drove alone and parked |
| Electric scooter (Shared) | Drove or rode with others and parked |
| Wheelchair / Mobility Scooter | Other (skateboard, private/courtesy shuttle, etc): |
| Use Uber, Lyft, Waymo, taxi or similar service | |

Q. How far did you walk? (in minutes)

| 1 | 6 | 11 | 16-20 |
|---|----|----|-----------------|
| 2 | 7 | 12 | 21-25 |
| 3 | 8 | 13 | 26-30 |
| 4 | 9 | 14 | Greater than 30 |
| 5 | 10 | 15 | |

| Exit & Clear Save & Exit Previous Next |
|----------------------------------------|
|----------------------------------------|



Q. What type of place are you GOING TO NOW? (the ending place for your one-way trip)

| Other work related | Personal business (bank, post office) | | |
|------------------------------------------------------------------------------------|----------------------------------------------|--|--|
| Your HOME | Pick up / Drop off someone (daycare, school) | | |
| College / University (students only) | Shopping | | |
| School (K-12) (students only) | Eating / Dining Out | | |
| Airport (as an air passenger) | Hotel (visitors only) | | |
| Recreation / Social (movies, sports, park, gym, etc.) | Non-destination Trip | | |
| Medical appointment / doctor's visit | Other: | | |
| THIS ROUTE 70 24TH ST/GLENDALE AVE WE (TOWARD GLENDALE FAR OR LUKE AFELIGHTAING GA | Previous Next | | |

Q. Where did you GET ON [70 24th St/Glendale Ave WB (Toward Glendale PNR or Luke AFB Lightning Gate)] for this one-way trip?

| Wolendale Ave | FLORALCROFT | Stath Are W Northview Are West Myrtls Ave West Myrtls Ave | West Myrtie Ave | W Nicolet Ave West Myrtle W Palmaire Ave |
|------------------------------------------------------------------------------------------------------------------------------------------------------------------------------------------------------------------------------------------------------------------------------------------------------------------------------------------------------------------------------------------------------------------------------------------------------------------------------------------------------------------------------------------------------------------------------------------------------------------------------------------------------------------------------------------------------------------------------------------------------------------------------------------------------------------------------------------------------------------------------------------------------------------------------------------------------------------------------------------------------------------------------------------------------------------------------------------------------------------------------------------------------------------------------------------------------------------------------------------------------------------------------------------------------------------------------------------------------------------------------------------------------------------------------------------------------------------------------------------------------------------------------------------------------------------------------------------------------------------------------------------------------------------------------------------------------------------------------------------------------------------------------------------------------------------------------------------------------------------------------------------------------------------------------------------------------------------------------------------------------------------------------------------------------------------------------------------------------------------------------------------------------------------------------------------------------------------------------------------------------------------------------------------------------------------------------------------------------------------------------------------------------------------------------------------------------------------|-----------------------------------------------------------------------------------------------------------------------------------------------------------------------------------------------------------------------------------------------------------------------------------------------------------------------------------------------------------------------------------------------------------------------------------------------------------------------------------------------------------------------------------------------------------------------------------------------------------------------------------------------------------------------------------------------------------------------------------------------------------------------------------------------------------------------------------------------------------------------------------------------------------------------------------------------------------------------------------------------------------------------------------------------------------------------------------------------------------------------------------------------------------------------------------------------------------------------------------------------------------------------------------------------------------------------------------------------------------------------------------------------------------------------------------------------------------------------------------------------------------------------------------------------------------------------------------------------------------------------------------------------------------------------------------------------------------------------------------------------------------------------------------------------------------------------------------------------------------------------------------------------------------------------------------------------------------------------------------------------------------------------------------------------------------------------------------------------------------------------------------|--------------------------------------------------------------------|-------------------------------------------------|------------------------------------------------|
| Wolendale Ave | | | | N 48th Ave |
| Z 0 0 0 | z a | z z z z z | S W Olendale Ave | W Glandal z z |
| 4 Chin Are W Company of Lin Are Desert Garden Preschool © | 61st 4465 N W Astrony Strategy | Solo Dr. Solo Dr. W Lamar Solo Dr. W Contillo Rd W Octobello Rd | Rd W Lawrence Rd | 45th Av [] |
| W Krall St W McLellan Rd D W MCLE W MCLE | W McLellan Rd | W Ocotillo Rd W Ocotillo | Rd W Krall St W W Tuckey Ln W McLellan Rd | v Ocotillo Rd B Elementar |

User Stop



Q. How many buses/trains will you ride <u>AFTER</u> you get off [70 24th St/Glendale Ave WB (Toward Glendale PNR or Luke AFB Lightning Gate)] on your way to [Your HOME]?

| | (0) None | (1) One | (2) Two | (3) Three | (4+) Four or more |
|--|----------|---------|---------|-----------|-------------------|
|--|----------|---------|---------|-----------|-------------------|

Q. Which bus or train will you board <u>NEXT</u> on this one-way trip?

| 83 83rd Ave | Clear |
|-------------|-------|

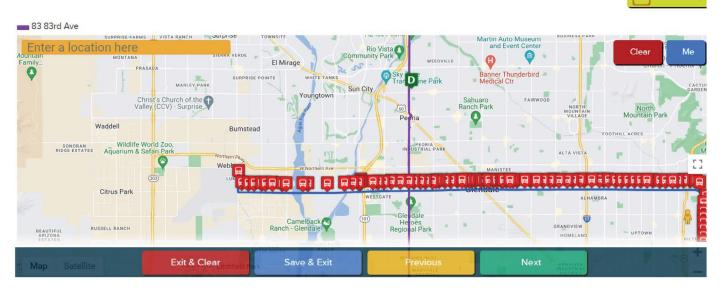
Q. Where did you GET ON [70 24th St/Glendale Ave WB (Toward Glendale PNR or Luke AFB Lightning Gate)] for this one-trip?

| istance: 0.9mi Enter a location he | re | First United | ¥ | Ave | Clear |
|---------------------------------------|----------------------|----------------------------------------------------------------|--------------|--------------|------------|
| W Glenn Dr | W Glenn Dr Noting | W Glenn Dr Glendale Arizona Glendale Arizona Murphy Park | C W Glenn Dr | Presbyteriar | w Glenn Dr |
| Housing to a | | Pella Communities | Glendale Ave | N Seth Ave | N SSth Ave |
| | Exit & Clear | Save & Exit | Previous | Next | |

User S



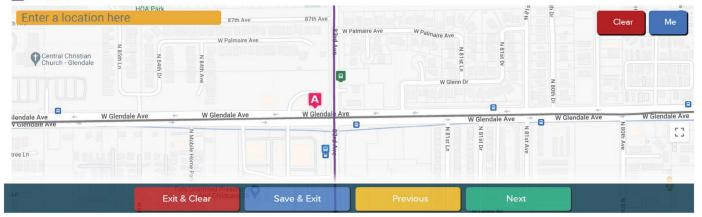
Q. Where will you GET OFF [70 24th St/Glendale Ave WB (Toward Glendale PNR or Luke AFB Lightning Gate)] on this oneway trip?



Q. Where will you GET ON [83 83rd Ave] on this one-way trip? (at which bus stop, rail station, nearest intersection, or nearby landmark)

83rd Av & Glendale Av

70 24th St/Glendale Ave WB (Toward Glendale PNR or Luke AFB Lightning Gate)
 83 83rd Ave





Q. What time did you BOARD this bus? [70 24th St/Glendale Ave WB (Toward Glendale PNR or Luke AFB Lightning Gate)]

| Before 6:00 am | 2:00 pm - 2:59 pm | | |
|----------------------------------------------|--------------------------------|--|--|
| 6:00 am - 6:59 am | 3:00 pm - 3:59 pm | | |
| 7:00 am - 7:59 am | 4:00 pm - 4:59 pm | | |
| 8:00 am - 8:59 am | 5:00 pm - 5:59 pm | | |
| 9:00 am - 9:59 am | 6:00 pm - 6:59 pm | | |
| 10:00 am - 10:59 am | 7:00 pm - 7:59 pm | | |
| 11:00 am - 11:59 am | 8:00 pm - 8:59 pm | | |
| 12:00 pm - 12:59 pm Exit & Clear Save & Exit | After 9:00 pm Previous Next | | |

Distance from ORIGIN to 1ST TRANSIT 0.1mi. Distance from LAST TRANSIT to DESTINATION 0.13mi.

After that, you will [Walked all the way] from THE VERY LAST bus/train YOU ARE USING FOR THIS TRIP to get to your destination which is [Your HOME] called [], located at: [, ,]

| Q. |
|----|
|----|

| Exit & Clear | Save & Exit | Previous | Next | |
|--------------|-------------|----------|------|--|
|--------------|-------------|----------|------|--|



Q. How long did you wait before boarding the very first bus or train on this one-way trip? [59 59th Ave]

| 5 minutes or less | 35-44 minutes |
|-------------------|------------------|
| 6-14 minutes | 45-54 minutes |
| 15-24 minutes | 55+ minutes |
| 25-34 minutes | Did not transfer |

Q. Will you (or did you) make this same trip on exactly the same routes in opposite direction today?

| Yes | No |
|-----|----|
| | |

CURRENT TRIP FROM YOUR USUAL WORKPLACE (ORIGIN) TO YOUR HOME (DESTINATION)

| | | Next | Previous | Save & Exit | Exit & Clear | |
|--|--|------|----------|-------------|--------------|--|
|--|--|------|----------|-------------|--------------|--|



APPENDIX B: DATA DICTIONARY

| FIELD NAME | DESCRIPTION | CODE VALUES |
|---------------------|----------------------------------------------------------------------------------------|------------------------------------------------------------|
| ID | Unique Identifier for each record | Actual Value |
| DATE_COMPLETED | Date survey was marked completed on | Actual Value |
| DAY_TYPE | Date type was marked completed on | Actual Value |
| ROUTE_DIRECTION | Route survey was conducted on | Actual Value |
| RESIDENT_VISITOR | Are you a visitor to the Phoenix area? | 1 = No |
| RESIDENT_VISITOR | Are you a visitor to the Phoenix area? | 2 = Yes |
| RESIDENT_VISITOR | Are you a visitor to the Phoenix area? | 98 = Other |
| RESIDENT_VISITOR | Are you a visitor to the Phoenix area? | 99 = Refused/No Answer |
| HOME_ADDRESS [LAT] | Respondent's home latitude, which could be a nearby intersection. | Approximate Value |
| HOME_ADDRESS [LONG] | Respondent's home longitude, which could be a nearby intersection. | Approximate Value |
| ORIGIN_PLACE_TYPE | What type of place are you COMING FROM NOW? (the starting place for your one-way trip) | 1 = Your usual WORKPLACE |
| ORIGIN_PLACE_TYPE | What type of place are you COMING FROM NOW? (the starting place for your one-way trip) | 2 = Your HOME |
| ORIGIN_PLACE_TYPE | What type of place are you COMING FROM NOW? (the starting place for your one-way trip) | 3 = Hotel (visitors only) |
| ORIGIN_PLACE_TYPE | What type of place are you COMING FROM NOW? (the starting place for your one-way trip) | 4 = Other work related |
| ORIGIN_PLACE_TYPE | What type of place are you COMING FROM NOW? (the starting place for your one-way trip) | 5 = College/University (students only) |
| ORIGIN_PLACE_TYPE | What type of place are you COMING FROM NOW? (the starting place for your one-way trip) | 6 = School (K-12) (students only) |
| ORIGIN_PLACE_TYPE | What type of place are you COMING FROM NOW? (the starting place for your one-way trip) | 7 = Recreation/Social (movies, sports, park, gym, etc.) |
| ORIGIN_PLACE_TYPE | What type of place are you COMING FROM NOW? (the starting place for your one-way trip) | 8 = Medical appointment/ doctor's visit |
| ORIGIN_PLACE_TYPE | What type of place are you COMING FROM NOW? (the starting place for your one-way trip) | 9 = Personal business (bank, post office) |
| ORIGIN_PLACE_TYPE | What type of place are you COMING FROM NOW? (the starting place for your one-way trip) | 10 = Pick up/Drop off someone (daycare, school) |
| ORIGIN_PLACE_TYPE | What type of place are you COMING FROM NOW? (the starting place for your one-way trip) | 11 = Shopping |



| FIELD NAME | DESCRIPTION | CODE VALUES |
|-----------------------|-------------------------------------------------------------------------------------------|---------------------------------------|
| ORIGIN_PLACE_TYPE | What type of place are you COMING FROM NOW? (the starting place for your one-way trip) | 12 = Airport (as an air passenger) |
| ORIGIN_PLACE_TYPE | What type of place are you COMING FROM NOW? (the starting place for your one-way trip) | 13 = Eating/Dining Out |
| ORIGIN_PLACE_TYPE | What type of place are you COMING FROM NOW? (the starting place for your one-way trip) | 15 = Shelter |
| ORIGIN_PLACE_TYPE | What type of place are you COMING FROM NOW? (the starting place for your one-way trip) | 16 = Where you typically stay |
| ORIGIN_PLACE_TYPE | What type of place are you COMING FROM NOW? (the starting place for your one-way trip) | 98 = Other |
| ORIGIN_PLACE_TYPE | What type of place are you COMING FROM NOW? (the starting place for your one-way trip) | 99 = Refused/No Answer |
| ORIGIN_ADDRESS [LAT] | Respondent's origin latitude, which could be a nearby intersection. | Approximate Value |
| ORIGIN_ADDRESS [LONG] | Respondent's origin longitude, which could be a nearby intersection. | Approximate Value |
| PREV_TRANSFERS | How many buses/trains did you travel on BEFORE you boarded | 0 = (0) None |
| PREV_TRANSFERS | How many buses/trains did you travel on BEFORE you boarded | 1 = (1) One |
| PREV_TRANSFERS | How many buses/trains did you travel on BEFORE you boarded | 2 = (2) Two |
| PREV_TRANSFERS | How many buses/trains did you travel on BEFORE you boarded | 3 = (3) Three |
| PREV_TRANSFERS | How many buses/trains did you travel on BEFORE you boarded | 4 = (4+) Four or more |
| PREV_TRANSFERS | How many buses/trains did you travel on BEFORE you boarded | 98 = Other |
| PREV_TRANSFERS | How many buses/trains did you travel on BEFORE you boarded | 99 = Refused/No Answer |
| TRIP_FIRST_ROUTE | First transfer respondent took from origin | Actual Value |
| TRIP_SECOND_ROUTE | Second transfer respondent took from origin | Actual Value |
| TRIP_THIRD_ROUTE | Third transfer respondent took from origin | Actual Value |
| TRIP_FOURTH_ROUTE | Fourth transfer respondent took from origin | Actual Value |
| ORIGIN_TRANSPORT | How did you GET FROM your origin | 1 = Walked all the way |
| ORIGIN_TRANSPORT | How did you GET FROM your origin | 2 = Rode Bike (Your own) |
| ORIGIN_TRANSPORT | How did you GET FROM your origin | 3 = Rode Bike (Shared) |
| ORIGIN_TRANSPORT | How did you GET FROM your origin | 4 = Electric scooter (Your own) |
| ORIGIN_TRANSPORT | How did you GET FROM your origin | 5 = Electric scooter (Shared) |



| FIELD NAME | DESCRIPTION | CODE VALUES |
|-------------------|-----------------------------------------------------------------------------------|------------------------------------------------------------|
| ORIGIN_TRANSPORT | How did you GET FROM your origin | 6 = Wheelchair/Mobility Scooter |
| ORIGIN_TRANSPORT | How did you GET FROM your origin | 7 = Use Uber, Lyft, Waymo, taxi or similar service |
| ORIGIN_TRANSPORT | How did you GET FROM your origin | 8 = On-Demand Transit |
| ORIGIN_TRANSPORT | How did you GET FROM your origin | 9 = Took a Dial-a-Ride or Paratransit service |
| ORIGIN_TRANSPORT | How did you GET FROM your origin | 10 = Was dropped off by someone (not a paid service) |
| ORIGIN_TRANSPORT | How did you GET FROM your origin | 11 = Drove alone and parked |
| ORIGIN_TRANSPORT | How did you GET FROM your origin | 12 = Drove or rode with others and parked |
| ORIGIN_TRANSPORT | How did you GET FROM your origin | 98 = Other |
| ORIGIN_TRANSPORT | How did you GET FROM your origin | 99 = Refused/No Answer |
| DESTIN_PLACE_TYPE | What type of place are you GOING TO NOW? (the ending place for your one-way trip) | 1 = Your usual WORKPLACE |
| DESTIN_PLACE_TYPE | What type of place are you GOING TO NOW? (the ending place for your one-way trip) | 2 = Your HOME |
| DESTIN_PLACE_TYPE | What type of place are you GOING TO NOW? (the ending place for your one-way trip) | 3 = Hotel (visitors only) |
| DESTIN_PLACE_TYPE | What type of place are you GOING TO NOW? (the ending place for your one-way trip) | 4 = Other work related |
| DESTIN_PLACE_TYPE | What type of place are you GOING TO NOW? (the ending place for your one-way trip) | 5 = College/University (students only) |
| DESTIN_PLACE_TYPE | What type of place are you GOING TO NOW? (the ending place for your one-way trip) | 6 = School (K-12) (students only) |
| DESTIN_PLACE_TYPE | What type of place are you GOING TO NOW? (the ending place for your one-way trip) | 7 = Recreation/Social (movies, sports, park, gym, etc.) |
| DESTIN_PLACE_TYPE | What type of place are you GOING TO NOW? (the ending place for your one-way trip) | 8 = Medical appointment/ doctor's visit |
| DESTIN_PLACE_TYPE | What type of place are you GOING TO NOW? (the ending place for your one-way trip) | 9 = Personal business (bank, post office) |
| DESTIN_PLACE_TYPE | What type of place are you GOING TO NOW? (the ending place for your one-way trip) | 10 = Pick up/Drop off someone (daycare, school) |
| DESTIN_PLACE_TYPE | What type of place are you GOING TO NOW? (the ending place for your one-way trip) | 11 = Shopping |
| DESTIN_PLACE_TYPE | What type of place are you GOING TO NOW? (the ending place for your one-way trip) | 12 = Airport (as an air passenger) |
| DESTIN_PLACE_TYPE | What type of place are you GOING TO NOW? (the ending place for your one-way trip) | 13 = Eating/Dining Out |



| FIELD NAME | DESCRIPTION | CODE VALUES |
|-----------------------|-----------------------------------------------------------------------------------|-------------------------------------------------------|
| DESTIN_PLACE_TYPE | What type of place are you GOING TO NOW? (the ending place for your one-way trip) | 22 = Non-destination Trip |
| DESTIN_PLACE_TYPE | What type of place are you GOING TO NOW? (the ending place for your one-way trip) | 98 = Other |
| DESTIN_PLACE_TYPE | What type of place are you GOING TO NOW? (the ending place for your one-way trip) | 99 = Refused/No Answer |
| DESTIN_ADDRESS [LAT] | Respondent's destination latitude, which could be a nearby intersection. | Approximate Value |
| DESTIN_ADDRESS [LONG] | Respondent's destination longitude, which could be a nearby intersection. | Approximate Value |
| NEXT_TRANSFERS | How many buses/trains will you ride AFTER you get off | 0 = (0) None |
| NEXT_TRANSFERS | How many buses/trains will you ride AFTER you get off | 1 = (1) One |
| NEXT_TRANSFERS | How many buses/trains will you ride AFTER you get off | 2 = (2) Two |
| NEXT_TRANSFERS | How many buses/trains will you ride AFTER you get off | 3 = (3) Three |
| NEXT_TRANSFERS | How many buses/trains will you ride AFTER you get off | 4 = (4+) Four or more |
| NEXT_TRANSFERS | How many buses/trains will you ride AFTER you get off | 98 = Other |
| NEXT_TRANSFERS | How many buses/trains will you ride AFTER you get off | 99 = Refused/No Answer |
| TRIP_NEXT_ROUTE | First transfer respondent took to destination | Actual Value |
| TRIP_AFTER_ROUTE | Second transfer respondent took to destination | Actual Value |
| TRIP_3RD_ROUTE | Third transfer respondent took to destination | Actual Value |
| TRIP_LAST4TH_RTE | Fourth transfer respondent took to destination | Actual Value |
| DESTIN_TRANSPORT | How will you GET TO your destination | 1 = Walked all the way |
| DESTIN_TRANSPORT | How will you GET TO your destination | 2 = Rode Bike (Your own) |
| DESTIN_TRANSPORT | How will you GET TO your destination | 3 = Rode Bike (Shared) |
| DESTIN_TRANSPORT | How will you GET TO your destination | 4 = Electric scooter (Your own) |
| DESTIN_TRANSPORT | How will you GET TO your destination | 5 = Electric scooter (Shared) |
| DESTIN_TRANSPORT | How will you GET TO your destination | 6 = Wheelchair/Mobility Scooter |
| DESTIN_TRANSPORT | How will you GET TO your destination | 7 = Use Uber, Lyft, Waymo, taxi or similar service |
| DESTIN_TRANSPORT | How will you GET TO your destination | 8 = On-Demand Transit |



| FIELD NAME | DESCRIPTION | CODE VALUES |
|-------------------------------|------------------------------------------------------------------------------------|-------------------------------------------------------|
| DESTIN_TRANSPORT | How will you GET TO your destination | 9 = Took a Dial-a-Ride or Paratransit service |
| DESTIN_TRANSPORT | How will you GET TO your destination | 10 = Be picked up by someone (not a paid service) |
| DESTIN_TRANSPORT | How will you GET TO your destination | 11 = Get in a parked vehicle & drive alone |
| DESTIN_TRANSPORT | How will you GET TO your destination | 12 = Get in a parked vehicle & drive/ride w/others |
| DESTIN_TRANSPORT | How will you GET TO your destination | 98 = Other |
| DESTIN_TRANSPORT | How will you GET TO your destination | 99 = Refused/No Answer |
| STOP_ON [ADDR] | Respondent's boarding address | Actual Value |
| STOP_ON [CLNTID] | Stop ID of respondent's boarding address | Actual Value |
| STOP_ON [LAT] | Latitude for respondent's boarding address | Actual Value |
| STOP_ON [LONG] | Longitude for respondent's boarding address | Actual Value |
| STOP_OFF [ADDR] | Respondent's alighting address | Actual Value |
| STOP_OFF [CLNTID] | Stop ID of respondent's alighting address | Actual Value |
| STOP_OFF [LAT] | Latitude for respondent's alighting address | Actual Value |
| STOP_OFF [LONG] | Longitude for respondent's alighting address | Actual Value |
| PREV_TRAN_1_ON_BUS [LAT] | Latitude of respondent's boarding location for their first transfer from origin | Actual Value |
| PREV_TRAN_1_ON_BUS [LONG] | Longitude of respondent's boarding location for their first transfer from origin | Actual Value |
| PREV_TRAN_1_OFF_BUS [LAT] | Latitude of respondent's alighting location for their first transfer from origin | Actual Value |
| PREV_TRAN_1_OFF_BUS [LONG] | Longitude of respondent's alighting location for their first transfer from origin | Actual Value |
| PREV_TRAN_2_ON_BUS [LAT] | Latitude of respondent's boarding location for their second transfer from origin | Actual Value |
| PREV_TRAN_2_ON_BUS [LONG] | Longitude of respondent's boarding location for their second transfer from origin | Actual Value |
| PREV_TRAN_2_OFF_BUS [LAT] | Latitude of respondent's alighting location for their second transfer from origin | Actual Value |
| PREV_TRAN_2_OFF_BUS [LONG] | Longitude of respondent's alighting location for their second transfer from origin | Actual Value |
| PREV_TRAN_3_ON_BUS [LAT] | Latitude of respondent's boarding location for their third transfer from origin | Actual Value |
| PREV_TRAN_3_ON_BUS [LONG] | Longitude of respondent's boarding location for their third transfer from origin | Actual Value |



| FIELD NAME | DESCRIPTION | CODE VALUES |
|-------------------------------|---------------------------------------------------------------------------------------|--------------|
| PREV_TRAN_3_OFF_BUS [LAT] | Latitude of respondent's alighting location for their third transfer from origin | Actual Value |
| PREV_TRAN_3_OFF_BUS [LONG] | Longitude of respondent's alighting location for their third transfer from origin | Actual Value |
| PREV_TRAN_4_ON_BUS [LAT] | Latitude of respondent's boarding location for their fourth transfer from origin | Actual Value |
| PREV_TRAN_4_ON_BUS [LONG] | Longitude of respondent's boarding location for their fourth transfer from origin | Actual Value |
| PREV_TRAN_4_OFF_BUS [LAT] | Latitude of respondent's alighting location for their fourth transfer from origin | Actual Value |
| PREV_TRAN_4_OFF_BUS [LONG] | Longitude of respondent's alighting location for their fourth transfer from origin | Actual Value |
| NEXT_TRAN_1_ON_BUS [LAT] | Latitude of respondent's boarding location for their first transfer to destination | Actual Value |
| NEXT_TRAN_1_ON_BUS [LONG] | Longitude of respondent's boarding location for their first transfer to destination | Actual Value |
| NEXT_TRAN_1_OFF_BUS [LAT] | Latitude of respondent's alighting location for their first transfer to destination | Actual Value |
| NEXT_TRAN_1_OFF_BUS [LONG] | Longitude of respondent's alighting location for their first transfer to destination | Actual Value |
| NEXT_TRAN_2_ON_BUS [LAT] | Latitude of respondent's boarding location for their second transfer to destination | Actual Value |
| NEXT_TRAN_2_ON_BUS [LONG] | Longitude of respondent's boarding location for their second transfer to destination | Actual Value |
| NEXT_TRAN_2_OFF_BUS [LAT] | Latitude of respondent's alighting location for their second transfer to destination | Actual Value |
| NEXT_TRAN_2_OFF_BUS [LONG] | Longitude of respondent's alighting location for their second transfer to destination | Actual Value |
| NEXT_TRAN_3_ON_BUS [LAT] | Latitude of respondent's boarding location for their third transfer to destination | Actual Value |
| NEXT_TRAN_3_ON_BUS [LONG] | Longitude of respondent's boarding location for their third transfer to destination | Actual Value |
| NEXT_TRAN_3_OFF_BUS [LAT] | Latitude of respondent's alighting location for their third transfer to destination | Actual Value |
| NEXT_TRAN_3_OFF_BUS [LONG] | Longitude of respondent's alighting location for their third transfer to destination | Actual Value |
| NEXT_TRAN_4_ON_BUS [LAT] | Latitude of respondent's boarding location for their fourth transfer to destination | Actual Value |
| NEXT_TRAN_4_ON_BUS [LONG] | Longitude of respondent's boarding location for their fourth transfer to destination | Actual Value |
| NEXT_TRAN_4_OFF_BUS [LAT] | Latitude of respondent's alighting location for their fourth transfer to destination | Actual Value |



| FIELD NAME | DESCRIPTION | CODE VALUES |
|-------------------------------|---------------------------------------------------------------------------------------|----------------------------|
| NEXT_TRAN_4_OFF_BUS [LONG] | Longitude of respondent's alighting location for their fourth transfer to destination | Actual Value |
| TIME_ON | What time did you BOARD this bus? | 98 = Other |
| TIME_ON | What time did you BOARD this bus? | 99 = Refused/No Answer |
| TIME_ON | What time did you BOARD this bus? | MID1 = 9:00 am - 9:59 am |
| TIME_ON | What time did you BOARD this bus? | MID2 = 10:00 am - 10:59 am |
| TIME_ON | What time did you BOARD this bus? | MID3 = 11:00 am - 11:59 am |
| TIME_ON | What time did you BOARD this bus? | MID4 = 12:00 pm - 12:59 pm |
| TIME_ON | What time did you BOARD this bus? | MID6 = 2:00 pm - 2:59 pm |
| TIME_ON | What time did you BOARD this bus? | PM1 = 3:00 pm - 3:59 pm |
| TIME_ON | What time did you BOARD this bus? | PM2 = 4:00 pm - 4:59 pm |
| TIME_ON | What time did you BOARD this bus? | PM3 = 5:00 pm - 5:59 pm |
| TIME_ON | What time did you BOARD this bus? | PM4 = 6:00 pm - 6:59 pm |
| TIME_ON | What time did you BOARD this bus? | PM5 = 7:00 pm - 7:59 pm |
| TIME_ON | What time did you BOARD this bus? | PM6 = 8:00 pm - 8:59 pm |
| TIME_ON | What time did you BOARD this bus? | PM7 = After 9:00 pm |
| TIME_ON | What time did you BOARD this bus? | MID5 = 1:00 pm - 1:59 pm |
| TIME_ON | What time did you BOARD this bus? | AM1 = Before 6:00 am |
| TIME_ON | What time did you BOARD this bus? | AM2 = 6:00 am - 6:59 am |
| TIME_ON | What time did you BOARD this bus? | AM3 = 7:00 am - 7:59 am |
| TIME_ON | What time did you BOARD this bus? | AM4 = 8:00 am - 8:59 am |
| TIME_PERIOD | Time period respondent boarded this bus/rail | 98 = Other |
| TIME_PERIOD | Time period respondent boarded this bus/rail | 99 = Refused/No Answer |
| TIME_PERIOD | Time period respondent boarded this bus/rail | Actual Value |
| HOW_LONG_WAIT | How long did you wait before boarding this bus or train on this one-way trip? | 98 = Other |
| HOW_LONG_WAIT | How long did you wait before boarding this bus or train on this one-way trip? | 99 = Refused/No Answer |
| HOW_LONG_WAIT | How long did you wait before boarding this bus or train on this one-way trip? | A7 = 55+ minutes |
| HOW_LONG_WAIT | How long did you wait before boarding this bus or train on this one-way trip? | A1 = 5 minutes or less |
| HOW_LONG_WAIT | How long did you wait before boarding this bus or train on this one-way trip? | A2 = 6-14 minutes |



| FIELD NAME | DESCRIPTION | CODE VALUES |
|--------------------|---------------------------------------------------------------------------------------------------|------------------------|
| HOW_LONG_WAIT | How long did you wait before boarding this bus or train on this one-way trip? | A3 = 15-24 minutes |
| HOW_LONG_WAIT | How long did you wait before boarding this bus or train on this one-way trip? | A4 = 25-34 minutes |
| HOW_LONG_WAIT | How long did you wait before boarding this bus or train on this one-way trip? | A5 = 35-44 minutes |
| HOW_LONG_WAIT | How long did you wait before boarding this bus or train on this one-way trip? | A6 = 45-54 minutes |
| HOW_LONG_PREVIOUS | How long did you wait before boarding the very first bus or train on this one-way trip? | 98 = Other |
| HOW_LONG_PREVIOUS | How long did you wait before boarding the very first bus or train on this one-way trip? | 99 = Refused/No Answer |
| HOW_LONG_PREVIOUS | How long did you wait before boarding the very first bus or train on this one-way trip? | A3 = 15-24 minutes |
| HOW_LONG_PREVIOUS | How long did you wait before boarding the very first bus or train on this one-way trip? | A4 = 25-34 minutes |
| HOW_LONG_PREVIOUS | How long did you wait before boarding the very first bus or train on this one-way trip? | A5 = 35-44 minutes |
| HOW_LONG_PREVIOUS | How long did you wait before boarding the very first bus or train on this one-way trip? | A6 = 45-54 minutes |
| HOW_LONG_PREVIOUS | How long did you wait before boarding the very first bus or train on this one-way trip? | A7 = 55+ minutes |
| HOW_LONG_PREVIOUS | How long did you wait before boarding the very first bus or train on this one-way trip? | A8 = Did not transfer |
| HOW_LONG_PREVIOUS | How long did you wait before boarding the very first bus or train on this one-way trip? | A1 = 5 minutes or less |
| HOW_LONG_PREVIOUS | How long did you wait before boarding the very first bus or train on this one-way trip? | A2 = 6-14 minutes |
| TRIP_IN_OPPO_DIR | Will you (or did you) make this same trip on exactly the same routes in opposite direction today? | 1 = Yes |
| TRIP_IN_OPPO_DIR | Will you (or did you) make this same trip on exactly the same routes in opposite direction today? | 2 = No |
| TRIP_IN_OPPO_DIR | Will you (or did you) make this same trip on exactly the same routes in opposite direction today? | 98 = Other |
| TRIP_IN_OPPO_DIR | Will you (or did you) make this same trip on exactly the same routes in opposite direction today? | 99 = Refused/No Answer |
| OPPO_DIR_TRIP_TIME | At what time did/will you leave for this trip in the opposite direction? | 98 = Other |



| FIELD NAME | DESCRIPTION | CODE VALUES |
|--------------------|--------------------------------------------------------------------------|---------------------------------------------|
| OPPO_DIR_TRIP_TIME | At what time did/will you leave for this trip in the opposite direction? | 99 = Refused/No Answer |
| OPPO_DIR_TRIP_TIME | At what time did/will you leave for this trip in the opposite direction? | PM7 = After 9:00 pm |
| OPPO_DIR_TRIP_TIME | At what time did/will you leave for this trip in the opposite direction? | PM3 = 5:00 pm - 5:59 pm |
| OPPO_DIR_TRIP_TIME | At what time did/will you leave for this trip in the opposite direction? | AM1 = Before 6:00 am |
| OPPO_DIR_TRIP_TIME | At what time did/will you leave for this trip in the opposite direction? | AM2 = 6:00 am - 6:59 am |
| OPPO_DIR_TRIP_TIME | At what time did/will you leave for this trip in the opposite direction? | AM3 = 7:00 am - 7:59 am |
| OPPO_DIR_TRIP_TIME | At what time did/will you leave for this trip in the opposite direction? | AM4 = 8:00 am - 8:59 am |
| OPPO_DIR_TRIP_TIME | At what time did/will you leave for this trip in the opposite direction? | MID1 = 9:00 am - 9:59 am |
| OPPO_DIR_TRIP_TIME | At what time did/will you leave for this trip in the opposite direction? | MID2 = 10:00 am - 10:59 am |
| OPPO_DIR_TRIP_TIME | At what time did/will you leave for this trip in the opposite direction? | MID3 = 11:00 am - 11:59 am |
| OPPO_DIR_TRIP_TIME | At what time did/will you leave for this trip in the opposite direction? | MID4 = 12:00 pm - 12:59 pm |
| OPPO_DIR_TRIP_TIME | At what time did/will you leave for this trip in the opposite direction? | MID5 = 1:00 pm - 1:59 pm |
| OPPO_DIR_TRIP_TIME | At what time did/will you leave for this trip in the opposite direction? | MID6 = 2:00 pm - 2:59 pm |
| OPPO_DIR_TRIP_TIME | At what time did/will you leave for this trip in the opposite direction? | PM1 = 3:00 pm - 3:59 pm |
| TYPE_OF_FARE | What fare category did you pay? | 4 = Person with Disabilities |
| TYPE_OF_FARE | What fare category did you pay? | 5 = Medicare cardholder |
| TYPE_OF_FARE | What fare category did you pay? | 6 = Express/RAPID |
| TYPE_OF_FARE | What fare category did you pay? | 7 = Special Event Fare |
| TYPE_OF_FARE | What fare category did you pay? | 8 = None |
| TYPE_OF_FARE | What fare category did you pay? | 98 = Other |
| TYPE_OF_FARE | What fare category did you pay? | 99 = Refused/No Answer |
| TRANSIT_INFO | How do you usually get transit information? | 1 = Valley Metro website (Computer) |
| TRANSIT_INFO | How do you usually get transit information? | 2 = Valley Metro website (Mobile device) |
| TRANSIT_INFO | How do you usually get transit information? | 3 = Call customer service |



| FIELD NAME | DESCRIPTION | CODE VALUES |
|--------------|-------------------------------------------------------------------------------------------|-------------------------------------------------|
| TRANSIT_INFO | How do you usually get transit information? | 4 = Posted schedule at bus stop/station |
| TRANSIT_INFO | How do you usually get transit information? | 5 = VM Mobile App |
| TRANSIT_INFO | How do you usually get transit information? | 6 = VM Facebook |
| TRANSIT_INFO | How do you usually get transit information? | 7 = VM Twitter |
| TRANSIT_INFO | How do you usually get transit information? | 8 = VM Instagram |
| TRANSIT_INFO | How do you usually get transit information? | 9 = Other mobile apps (Google Maps, Transit) |
| TRANSIT_INFO | How do you usually get transit information? | 10 = Text NextRide |
| TRANSIT_INFO | How do you usually get transit information? | 11 = Did not do any trip planning |
| TRANSIT_INFO | How do you usually get transit information? | 98 = Other |
| TRANSIT_INFO | How do you usually get transit information? | 99 = Refused/No Answer |
| COUNT_VH_HH | How many working vehicles (cars, trucks, or motorcycles) are available to your household? | 0 = None (0) |
| COUNT_VH_HH | How many working vehicles (cars, trucks, or motorcycles) are available to your household? | 1 = One (1) |
| COUNT_VH_HH | How many working vehicles (cars, trucks, or motorcycles) are available to your household? | 2 = Two (2) |
| COUNT_VH_HH | How many working vehicles (cars, trucks, or motorcycles) are available to your household? | 3 = Three (3) |
| COUNT_VH_HH | How many working vehicles (cars, trucks, or motorcycles) are available to your household? | 4 = Four (4) |
| COUNT_VH_HH | How many working vehicles (cars, trucks, or motorcycles) are available to your household? | 5 = Five (5) |
| COUNT_VH_HH | How many working vehicles (cars, trucks, or motorcycles) are available to your household? | 6 = Six (6) |
| COUNT_VH_HH | How many working vehicles (cars, trucks, or motorcycles) are available to your household? | 7 = Seven (7) |
| COUNT_VH_HH | How many working vehicles (cars, trucks, or motorcycles) are available to your household? | 8 = Eight (8) |
| COUNT_VH_HH | How many working vehicles (cars, trucks, or motorcycles) are available to your household? | 9 = Nine (9) |
| COUNT_VH_HH | How many working vehicles (cars, trucks, or motorcycles) are available to your household? | 10 = Ten or more (10+) |
| COUNT_VH_HH | How many working vehicles (cars, trucks, or motorcycles) are available to your household? | 98 = Other |
| COUNT_VH_HH | How many working vehicles (cars, trucks, or motorcycles) are available to your household? | 99 = Refused/No Answer |



| FIELD NAME | DESCRIPTION | CODE VALUES |
|----------------|-----------------------------------------------------------------------------------------------------|------------------------|
| USED_VEH_TRIP | Could you have used one of these vehicles for this trip? | 98 = Other |
| USED_VEH_TRIP | Could you have used one of these vehicles for this trip? | 99 = Refused/No Answer |
| USED_VEH_TRIP | Could you have used one of these vehicles for this trip? | YES = Yes |
| USED_VEH_TRIP | Could you have used one of these vehicles for this trip? | NO = No |
| HH_SIZE | Including YOU, how many people live in your household? | 1 = One (1) |
| HH_SIZE | Including YOU, how many people live in your household? | 2 = Two (2) |
| HH_SIZE | Including YOU, how many people live in your household? | 3 = Three (3) |
| HH_SIZE | Including YOU, how many people live in your household? | 4 = Four (4) |
| HH_SIZE | Including YOU, how many people live in your household? | 5 = Five (5) |
| HH_SIZE | Including YOU, how many people live in your household? | 6 = Six (6) |
| HH_SIZE | Including YOU, how many people live in your household? | 7 = Seven (7) |
| HH_SIZE | Including YOU, how many people live in your household? | 8 = Eight (8) |
| HH_SIZE | Including YOU, how many people live in your household? | 9 = Nine (9) |
| HH_SIZE | Including YOU, how many people live in your household? | 10 = Ten or more (10+) |
| HH_SIZE | Including YOU, how many people live in your household? | 98 = Other |
| HH_SIZE | Including YOU, how many people live in your household? | 99 = Refused/No Answer |
| EMPLOYED_IN_HH | Including YOU, how many adults (age 16 and older) in your household are employed full or part-time? | 0 = None (0) |
| EMPLOYED_IN_HH | Including YOU, how many adults (age 16 and older) in your household are employed full or part-time? | 1 = One (1) |
| EMPLOYED_IN_HH | Including YOU, how many adults (age 16 and older) in your household are employed full or part-time? | 2 = Two (2) |



| FIELD NAME | DESCRIPTION | CODE VALUES | | |
|-------------------|-----------------------------------------------------------------------------------------------------|-----------------------------------------------------|--|--|
| EMPLOYED_IN_HH | Including YOU, how many adults (age 16 and older) in your household are employed full or part-time? | 3 = Three (3) | | |
| EMPLOYED_IN_HH | Including YOU, how many adults (age 16 and older) in your household are employed full or part-time? | 4 = Four (4) | | |
| EMPLOYED_IN_HH | Including YOU, how many adults (age 16 and older) in your household are employed full or part-time? | 5 = Five (5) | | |
| EMPLOYED_IN_HH | Including YOU, how many adults (age 16 and older) in your household are employed full or part-time? | 6 = Six (6) | | |
| EMPLOYED_IN_HH | Including YOU, how many adults (age 16 and older) in your household are employed full or part-time? | 7 = Seven (7) | | |
| EMPLOYED_IN_HH | Including YOU, how many adults (age 16 and older) in your household are employed full or part-time? | 8 = Eight (8) | | |
| EMPLOYED_IN_HH | Including YOU, how many adults (age 16 and older) in your household are employed full or part-time? | 9 = Nine (9) | | |
| EMPLOYED_IN_HH | Including YOU, how many adults (age 16 and older) in your household are employed full or part-time? | 10 = Ten or more (10+) | | |
| EMPLOYED_IN_HH | Including YOU, how many adults (age 16 and older) in your household are employed full or part-time? | 98 = Other | | |
| EMPLOYED_IN_HH | Including YOU, how many adults (age 16 and older) in your household are employed full or part-time? | 99 = Refused/No Answer | | |
| EMPLOYMENT_STATUS | What is your employment status? (Check the one response that BEST describes you) | 1 = Employed full-time (at least 35 hours/week) | | |
| EMPLOYMENT_STATUS | What is your employment status? (Check the one response that BEST describes you) | 2 = Employed part-time (less than 35 hours/week) | | |
| EMPLOYMENT_STATUS | What is your employment status? (Check the one response that BEST describes you) | 3 = Not currently employed, but seeking work | | |
| EMPLOYMENT_STATUS | What is your employment status? (Check the one response that BEST describes you) | 4 = Not currently employed, and not seeking work | | |
| EMPLOYMENT_STATUS | What is your employment status? (Check the one response that BEST describes you) | 5 = Retired | | |
| EMPLOYMENT_STATUS | What is your employment status? (Check the one response that BEST describes you) | 6 = Stay-at-home spouse/ partner | | |
| EMPLOYMENT_STATUS | What is your employment status? (Check the one response that BEST describes you) | 98 = Other | | |



| FIELD NAME | DESCRIPTION | CODE VALUES | | |
|-------------------|----------------------------------------------------------------------------------|---------------------------------------------------|--|--|
| EMPLOYMENT_STATUS | What is your employment status? (Check the one response that BEST describes you) | 99 = Refused/No Answer | | |
| IS_YOUR_WORK | ls your work: | 98 = Other | | |
| IS_YOUR_WORK | ls your work: | 99 = Refused/No Answer | | |
| IS_YOUR_WORK | ls your work: | A1 = Fully Remote | | |
| IS_YOUR_WORK | ls your work: | A2 = Partially remote/Hybrid | | |
| IS_YOUR_WORK | ls your work: | A3 = Not Remote | | |
| STUDENT_STATUS | Are you a student? (Check the one response that BEST describes you) | 1 = Not a student | | |
| STUDENT_STATUS | Are you a student? (Check the one response that BEST describes you) | 2 = Yes - Full-time College/ University | | |
| STUDENT_STATUS | Are you a student? (Check the one response that BEST describes you) | 3 = Yes - Part-time College/ University | | |
| STUDENT_STATUS | Are you a student? (Check the one response that BEST describes you) | 4 = Yes - Vocational/ Technical/Trade School | | |
| STUDENT_STATUS | Are you a student? (Check the one response that BEST describes you) | 5 = Yes - K-12th grade | | |
| STUDENT_STATUS | Are you a student? (Check the one response that BEST describes you) | 6 = Yes - Other | | |
| STUDENT_STATUS | Are you a student? (Check the one response that BEST describes you) | 98 = Other | | |
| STUDENT_STATUS | Are you a student? (Check the one response that BEST describes you) | 99 = Refused/No Answer | | |
| HAVE_DL | Do you have a valid driver's license? | 1 = Yes | | |
| HAVE_DL | Do you have a valid driver's license? | 2 = No | | |
| HAVE_DL | Do you have a valid driver's license? | 98 = Other | | |
| HAVE_DL | Do you have a valid driver's license? | 99 = Refused/No Answer | | |
| PHONE_DATA_PLAN | Do you have a smartphone with a data plan? | 98 = Other | | |
| PHONE_DATA_PLAN | Do you have a smartphone with a data plan? | 99 = Refused/No Answer | | |
| PHONE_DATA_PLAN | Do you have a smartphone with a data plan? | A1 = Yes | | |
| PHONE_DATA_PLAN | Do you have a smartphone with a data plan? | A2 = No, no smartphone | | |
| PHONE_DATA_PLAN | Do you have a smartphone with a data plan? | A3 = No, I have a smartphone with no data plan | | |
| US_VETERAN | Are you a United States Veteran? | 98 = Other | | |
| US_VETERAN | Are you a United States Veteran? | 99 = Refused/No Answer | | |
| US_VETERAN | Are you a United States Veteran? | A1 = Yes | | |
| US_VETERAN | Are you a United States Veteran? | A2 = No | | |



| FIELD NAME | DESCRIPTION | CODE VALUES | | |
|-------------------------|-----------------------------------------------------------------------------------------------------------------------------------|---------------------------|--|--|
| VISIT_DURATION | What is the duration of your stay? | 98 = Other | | |
| VISIT_DURATION | What is the duration of your stay? | 99 = Refused/No Answer | | |
| HAVE_DISABILITY | Are you a person with a disability? | 98 = Other | | |
| HAVE_DISABILITY | Are you a person with a disability? | 99 = Refused/No Answer | | |
| HAVE_DISABILITY | Are you a person with a disability? | A1 = Yes | | |
| HAVE_DISABILITY | Are you a person with a disability? | A2 = No | | |
| HAVE_DISABILITY | Are you a person with a disability? | A3 = Prefer not to answer | | |
| TYPE_DISABILITY [SQ001] | Which of the following types of disabilities apply, if any? (select all that apply)Low vision | Actual Value | | |
| TYPE_DISABILITY [SQ002] | Which of the following types of disabilities apply, if any? (select all that apply)Blindness | Actual Value | | |
| TYPE_DISABILITY [SQ003] | Which of the following types of disabilities apply, if any? (select all that apply)Dead/Hard of hearing | Actual Value | | |
| TYPE_DISABILITY [SQ004] | Which of the following types of disabilities apply, if any? (select all that apply)Mental health/ neurocognitive disability | Actual Value | | |
| TYPE_DISABILITY [SQ005] | Which of the following types of disabilities apply, if any? (select all that apply)Mobility need - use a wheelchair | Actual Value | | |
| TYPE_DISABILITY [SQ006] | Which of the following types of disabilities apply, if any? (select all that apply)Mobility need - do NOT use wheelchair | Actual Value | | |
| TYPE_DISABILITY [SQ007] | Which of the following types of disabilities apply, if any? (select all that apply)Declined | Actual Value | | |
| YOUR_AGE | What is your age? | 1 = Under 16 | | |
| YOUR_AGE | What is your age? | 2 = 16 - 18 | | |
| YOUR_AGE | What is your age? | 3 = 19 - 24 | | |
| YOUR_AGE | What is your age? | 4 = 25 - 34 | | |
| YOUR_AGE | What is your age? | 5 = 35 - 44 | | |
| YOUR_AGE | What is your age? | 6 = 45 - 54 | | |
| YOUR_AGE | What is your age? | 7 = 55 - 64 | | |
| YOUR_AGE | What is your age? | 8 = 65+ | | |
| YOUR_AGE | What is your age? | 11 = Prefer not to answer | | |
| YOUR_AGE | What is your age? | 98 = Other | | |
| YOUR_AGE | What is your age? | 99 = Refused/No Answer | | |



| FIELD NAME | DESCRIPTION | CODE VALUES |
|-------------|------------------------------------------------------------------------------------------------------|-----------------------------|
| RACE [1] | What is your race/ethnicity? (check all that apply)American Indian/Alaska Native | Actual Value |
| RACE [3] | What is your race/ethnicity? (check all that apply)Asian | Actual Value |
| RACE [2] | What is your race/ethnicity? (check all that apply)Black/African American | Actual Value |
| RACE [6] | What is your race/ethnicity? (check all that apply)Hispanic/Latino | Actual Value |
| RACE [5] | What is your race/ethnicity? (check all that apply)Native Hawaiian/Pacific Islander | Actual Value |
| RACE [4] | What is your race/ethnicity? (check all that apply)White | Actual Value |
| YOUR_GENDER | What is your gender? | 1 = Male |
| YOUR_GENDER | What is your gender? | 2 = Female |
| YOUR_GENDER | What is your gender? | 3 = Non-binary/third gender |
| YOUR_GENDER | What is your gender? | 98 = Other |
| YOUR_GENDER | What is your gender? | 99 = Refused/No Answer |
| INCOME | Which of the following BEST describes your TOTAL ANNUAL HOUSEHOLD INCOME in 2022 before taxes? | 1 = Below \$5,000 |
| INCOME | Which of the following BEST describes your TOTAL ANNUAL HOUSEHOLD INCOME in 2022 before taxes? | 2 = \$5,000 - \$9,999 |
| INCOME | Which of the following BEST describes your TOTAL ANNUAL HOUSEHOLD INCOME in 2022 before taxes? | 3 = \$10,000 - \$14,999 |
| INCOME | Which of the following BEST describes your TOTAL ANNUAL HOUSEHOLD INCOME in 2022 before taxes? | 4 = \$15,000 - \$19,999 |
| INCOME | Which of the following BEST describes your TOTAL ANNUAL HOUSEHOLD INCOME in 2022 before taxes? | 5 = \$20,000 - \$24,999 |
| INCOME | Which of the following BEST describes your TOTAL ANNUAL HOUSEHOLD INCOME in 2022 before taxes? | 6 = \$25,000 - \$29,999 |
| INCOME | Which of the following BEST describes your TOTAL ANNUAL HOUSEHOLD INCOME in 2022 before taxes? | 7 = \$30,000 - \$34,999 |
| INCOME | Which of the following BEST describes your TOTAL ANNUAL HOUSEHOLD INCOME in 2022 before taxes? | 8 = \$35,000 - \$39,999 |



| FIELD NAME | DESCRIPTION | CODE VALUES | | | |
|-----------------|------------------------------------------------------------------------------------------------------|----------------------------|--|--|--|
| INCOME | Which of the following BEST describes your TOTAL ANNUAL HOUSEHOLD INCOME in 2022 before taxes? | 9 = \$40,000 - \$49,999 | | | |
| INCOME | Which of the following BEST describes your TOTAL ANNUAL HOUSEHOLD INCOME in 2022 before taxes? | 10 = \$50,000 - \$59,999 | | | |
| INCOME | Which of the following BEST describes your TOTAL ANNUAL HOUSEHOLD INCOME in 2022 before taxes? | 11 = \$60,000 - \$69,999 | | | |
| INCOME | Which of the following BEST describes your TOTAL ANNUAL HOUSEHOLD INCOME in 2022 before taxes? | 12 = \$70,000 - \$79,999 | | | |
| INCOME | Which of the following BEST describes your TOTAL ANNUAL HOUSEHOLD INCOME in 2022 before taxes? | 13 = \$80,000 - \$89,999 | | | |
| INCOME | Which of the following BEST describes your TOTAL ANNUAL HOUSEHOLD INCOME in 2022 before taxes? | 14 = \$90,000 - \$99,999 | | | |
| INCOME | Which of the following BEST describes your TOTAL ANNUAL HOUSEHOLD INCOME in 2022 before taxes? | 15 = \$100,000 - \$119,999 | | | |
| INCOME | Which of the following BEST describes your TOTAL ANNUAL HOUSEHOLD INCOME in 2022 before taxes? | 16 = \$120,000 or more | | | |
| INCOME | Which of the following BEST describes your TOTAL ANNUAL HOUSEHOLD INCOME in 2022 before taxes? | 98 = Other | | | |
| INCOME | Which of the following BEST describes your TOTAL ANNUAL HOUSEHOLD INCOME in 2022 before taxes? | 99 = Refused/No Answer | | | |
| INCOME | Which of the following BEST describes your TOTAL ANNUAL HOUSEHOLD INCOME in 2022 before taxes? | REFUSED = | | | |
| REFUSED_INCOME | Is your annual household income more than | 98 = Other | | | |
| REFUSED_INCOME | Is your annual household income more than | 99 = Refused/No Answer | | | |
| REFUSED_INCOME | Is your annual household income more than | A1 = Yes | | | |
| REFUSED_INCOME | Is your annual household income more than | A2 = No | | | |
| HOME_LANG_OTHER | Do you speak a language other than English at home? | 1 = Yes | | | |
| HOME_LANG_OTHER | Do you speak a language other than English at home? | 2 = No | | | |
| HOME_LANG_OTHER | Do you speak a language other than English at home? | 98 = Other | | | |



| FIELD NAME | DESCRIPTION | CODE VALUES | | |
|---------------------|-------------------------------------------------------------------------------------------|------------------------|--|--|
| HOME_LANG_OTHER | Do you speak a language other than English at home? | 99 = Refused/No Answer | | |
| HOME_OTHER_LANG | Language respondent speaks at home other than English | Actual Value | | |
| ENGLISH_ABILITY | How well do you speak English? | 1 = Very well | | |
| ENGLISH_ABILITY | How well do you speak English? | 2 = Well | | |
| ENGLISH_ABILITY | How well do you speak English? | 3 = Less than well | | |
| ENGLISH_ABILITY | How well do you speak English? | 4 = Not at all | | |
| ENGLISH_ABILITY | How well do you speak English? | 98 = Other | | |
| ENGLISH_ABILITY | How well do you speak English? | 99 = Refused/No Answer | | |
| ROUTE_DIR_TIME_CODE | ID given for specific route/direction/time period | Actual Value | | |
| UNLINKED_WGHT_FCTR | Weight factor given to each record based off expansion | Actual Value | | |
| SYSTEM_TRANSFERS | Total number of in-system transfers | Actual Value | | |
| LINKED_MULTP | Multiplier used to get the linked weight factor | Actual Value | | |
| LINKED_WGHT_FCTR | Linked weight factor given to each record based off unlinked weight factor and multiplier | Actual Value | | |



APPENDIX C: SAMPLE PLANS

OD Sample Spreadsheet by Station Level Boardings

VM Rail Station level

| Rail Station | Direction | Over Sampling Needs | AM PEAK 6AM- 859AM | MIDDAY 9AM- 259PM | PM PEAK 3PM- 559PM | NIGHT 6PM- 559AM | Direction TOTAL | Station TOTALS |
|---------------------------|-----------|---------------------------|--------------------------|-------------------------|--------------------------|------------------------|--------------------|-------------------|
| Dunlap/19th Ave | Eastbound | | 69 | 122 | 58 | 103 | 351 | 351 |
| Dunlap/19th Ave | Westbound | | 0 | 0 | 0 | 0 | 0 | |
| Northern/19th Ave | Eastbound | | 22 | 41 | 20 | 31 | 114 | 147 |
| Northern/19th Ave | Westbound | | 5 | 11 | 6 | 12 | 33 | |
| Glendale/19th Ave | Eastbound | | 27 | 45 | 23 | 38 | 133 | 189 |
| Glendale/19th Ave | Westbound | | 8 | 19 | 11 | 19 | 56 | |
| Montebello/19th Ave | Eastbound | | 26 | 58 | 33 | 47 | 163 | 265 |
| Montebello/19th Ave | Westbound | | 8 | 31 | 23 | 40 | 102 | |
| 19th Ave/Camelback | Eastbound | | 39 | 44 | 21 | 34 | 139 | 230 |
| 19th Ave/Camelback | Westbound | | 10 | 30 | 21 | 31 | 91 | |
| 7th Ave/Camelback | Eastbound | | 15 | 21 | 11 | 15 | 62 | 119 |
| 7th Ave/Camelback | Westbound | | 6 | 19 | 16 | 16 | 57 | |
| Central Ave/Camelback | Eastbound | | 13 | 18 | 11 | 15 | 56 | 90 |
| Central Ave/Camelback | Westbound | | 3 | 11 | 10 | 10 | 34 | |
| Campbell/Central Ave | Eastbound | | 7 | 20 | 23 | 8 | 58 | 116 |
| Campbell/Central Ave | Westbound | | 4 | 19 | 31 | 5 | 58 | |
| Indian School/Central Ave | Eastbound | | 18 | 35 | 21 | 22 | 97 | 156 |
| Indian School/Central Ave | Westbound | | 11 | 19 | 14 | 14 | 58 | |
| Osborn/Central Ave | Eastbound | | 8 | 18 | 10 | 10 | 46 | 82 |
| Osborn/Central Ave | Westbound | | 5 | 13 | 10 | 8 | 36 | |
| Thomas/Central Ave | Eastbound | | 17 | 37 | 22 | 21 | 97 | 171 |
| Thomas/Central Ave | Westbound | | 10 | 26 | 20 | 18 | 74 | |
| Encanto/Central Ave | Eastbound | | 5 | 9 | 7 | 7 | 28 | 47 |
| Encanto/Central Ave | Westbound | | 3 | 6 | 5 | 5 | 19 | |
| McDowell/Central Ave | Eastbound | | 16 | 33 | 21 | 21 | 91 | 170 |
| McDowell/Central Ave | Westbound | | 11 | 28 | 21 | 18 | 79 | |



| Rail Station | Direction | Over Sampling Needs | AM PEAK 6AM- 859AM | MIDDAY 9AM- 259PM | PM PEAK 3PM- 559PM | NIGHT 6PM- 559AM | Direction TOTAL | Station TOTALS |
|---------------------------|-----------|---------------------------|--------------------------|-------------------------|--------------------------|------------------------|--------------------|-------------------|
| Roosevelt/Central Ave | Eastbound | | 8 | 15 | 10 | 15 | 48 | 118 |
| Roosevelt/Central Ave | Westbound | | 11 | 23 | 14 | 22 | 70 | |
| Van Buren/1st Ave | Eastbound | | 24 | 56 | 40 | 46 | 166 | 166 |
| Van Buren/Central Ave | Westbound | | 17 | 42 | 27 | 24 | 111 | 111 |
| Jefferson/1st Ave | Eastbound | | 11 | 37 | 35 | 29 | 112 | 112 |
| Washington/Central Ave | Westbound | | 6 | 25 | 20 | 17 | 69 | 69 |
| 3rd St/Jefferson | Eastbound | | 5 | 20 | 17 | 28 | 71 | 71 |
| 3rd St/Washington | Westbound | | 5 | 15 | 13 | 19 | 52 | 52 |
| 12th St/Jefferson | Eastbound | | 7 | 14 | 8 | 10 | 39 | 39 |
| 12th St/Washington | Westbound | | 6 | 14 | 7 | 7 | 33 | 33 |
| 24th St/Jefferson | Eastbound | | 9 | 16 | 11 | 16 | 52 | 52 |
| 24th St/Washington | Westbound | | 11 | 23 | 13 | 20 | 67 | 67 |
| 38th St/Washington | Eastbound | | 9 | 14 | 7 | 9 | 40 | 83 |
| 38th St/Washington | Westbound | | 7 | 16 | 9 | 11 | 43 | |
| 44th St/Washington | Eastbound | | 13 | 33 | 20 | 39 | 106 | 215 |
| 44th St/Washington | Westbound | | 13 | 35 | 22 | 39 | 109 | |
| 50th/Washington | Eastbound | | 6 | 10 | 6 | 5 | 26 | 55 |
| 50th/Washington | Westbound | | 5 | 10 | 6 | 8 | 29 | |
| Priest Dr/Washington St | Eastbound | | 6 | 11 | 9 | 13 | 39 | 105 |
| Priest Dr/Washington St | Westbound | | 8 | 15 | 14 | 29 | 65 | |
| Center Pkwy/Washington St | Eastbound | | 4 | 7 | 3 | 5 | 18 | 35 |
| Center Pkwy/Washington St | Westbound | | 3 | 5 | 2 | 6 | 16 | |
| Mill Ave/Third St | Eastbound | | 6 | 19 | 13 | 21 | 58 | 133 |
| Mill Ave/Third St | Westbound | | 9 | 20 | 20 | 27 | 75 | |
| Veterans Way/College Ave | Eastbound | | 9 | 28 | 27 | 24 | 88 | 185 |
| Veterans Way/College Ave | Westbound | | 12 | 33 | 25 | 27 | 97 | |
| University Dr/Rural Rd | Eastbound | | 5 | 16 | 12 | 20 | 54 | 106 |
| University Dr/Rural Rd | Westbound | | 13 | 20 | 8 | 12 | 52 | |
| Dorsey Ln/Apache Blvd | Eastbound | | 10 | 51 | 52 | 46 | 159 | 266 |
| Dorsey Ln/Apache Blvd | Westbound | | 15 | 35 | 25 | 31 | 107 | |
| McClintock Dr/Apache Blvd | Eastbound | | 6 | 19 | 14 | 21 | 60 | 200 |
| McClintock Dr/Apache Blvd | Westbound | | 30 | 58 | 21 | 30 | 139 | |
| Smith-Martin/Apache Blvd | Eastbound | | 4 | 9 | 5 | 7 | 25 | 68 |



| Rail Station | Direction | Over Sampling Needs | AM PEAK 6AM- 859AM | MIDDAY 9AM- 259PM | PM PEAK 3PM- 559PM | NIGHT 6PM- 559AM | Direction TOTAL | Station TOTALS |
|--------------------------|----------------------------|---------------------------|--------------------------|-------------------------|--------------------------|------------------------|--------------------|-------------------|
| Smith-Martin/Apache Blvd | Westbound | | 8 | 19 | 7 | 10 | 43 | |
| Price-101/Apache Blvd | Eastbound | | 6 | 11 | 5 | 10 | 32 | 103 |
| Price-101/Apache Blvd | Westbound | | 18 | 30 | 10 | 13 | 71 | |
| Sycamore/Main St | Eastbound | | 9 | 24 | 15 | 21 | 69 | 167 |
| Sycamore/Main St | Westbound | | 17 | 35 | 18 | 28 | 98 | |
| Alma School Rd/Main St | Eastbound | | 9 | 22 | 13 | 22 | 65 | 161 |
| Alma School Rd/Main St | Westbound | | 18 | 34 | 17 | 27 | 96 | |
| Country Club Dr/Main St | Eastbound | | 6 | 15 | 9 | 12 | 42 | 142 |
| Country Club Dr/Main St | Westbound | | 18 | 35 | 19 | 28 | 100 | |
| Center St/Main St | Eastbound | | 2 | 8 | 3 | 5 | 19 | 70 |
| Center St/Main St | Westbound | | 8 | 19 | 11 | 13 | 51 | |
| Mesa Dr/Main St | Eastbound | | 4 | 9 | 6 | 12 | 30 | 115 |
| Mesa Dr/Main St | Westbound | | 16 | 28 | 16 | 25 | 85 | |
| Stapley Dr/Main St | Eastbound | | 2 | 6 | 2 | 5 | 16 | 75 |
| Stapley Dr/Main St | Westbound | | 11 | 21 | 12 | 16 | 60 | |
| Gilbert Rd/Main St | Eastbound | | 0 | 0 | 0 | 0 | 0 | 270 |
| Gilbert Rd/Main St | Westbound | | 57 | 93 | 43 | 77 | 270 | |
| | GRAND TOTAL FOR RAIL | | 888 | 1,899 | 1,211 | 1,575 | 5,573 | 5,573 |



OD Sample Plans by Time of Day and Direction

VM Bus OD Sampling Plan by Time of Day and Direction

| | | SAMPLE GOALS | | | | | | |
|----------------------------|-----------------|--------------|--------------------|--------------------|-----------------|--------------------|----------------|--|
| FINAL ROUTE DIRECTION | Service Type | 1 = PRE 9A | 2 = 900A - 300P | 3 = 300P - 600P | 4 = Aft 600P | Direction TOTAL | Route TOTAL | |
| 0 Central Ave [North] | Local | 8 | 14 | 8 | 8 | 37 | 70 | |
| 0 Central Ave [South] | Local | 8 | 14 | 8 | 8 | 37 | 73 | |
| 1 Washington St [East] | Local | 2 | 4 | 2 | 3 | 12 | 05 | |
| 1 Washington St [West] | Local | 2 | 5 | 2 | 4 | 13 | 25 | |
| 3 Van Buren St [East] | Key Local | 22 | 49 | 28 | 27 | 127 | 050 | |
| 3 Van Buren St [West] | Key Local | 23 | 51 | 29 | 28 | 132 | 259 | |
| 7 7th St [North] | Key Local | 26 | 52 | 27 | 26 | 131 | 222 | |
| 7 7th St [South] | Key Local | 26 | 52 | 27 | 26 | 131 | 262 | |
| 8 7th Ave [North] | Local | 11 | 24 | 13 | 13 | 62 | 100 | |
| 8 7th Ave [South] | Local | 12 | 26 | 14 | 14 | 66 | 128 | |
| 10 Roosevelt St [East] | Local | 3 | 7 | 4 | 4 | 17 | | |
| 10 Roosevelt St [West] | Local | 3 | 7 | 4 | 4 | 19 | 36 | |
| 12 12th St [North] | Local | 7 | 12 | 7 | 7 | 33 | | |
| 12 12th St [South] | Local | 7 | 14 | 7 | 8 | 37 | 70 | |
| 13 Buckeye Rd [East] | Local | 6 | 12 | 8 | 11 | 37 | | |
| 13 Buckeye Rd [West] | Local | 7 | 13 | 10 | 13 | 43 | 74 | |
| 15 15th Ave [North] | Local | 5 | 12 | 7 | 8 | 33 | 00 | |
| 15 15th Ave [South] | Local | 7 | 15 | 9 | 10 | 41 | 80 | |
| 16 16th St [North] | Local | 20 | 37 | 23 | 21 | 101 | 010 | |
| 16 16th St [South] | Local | 22 | 40 | 25 | 23 | 109 | 210 | |
| 17 McDowell Rd [East] | Local | 39 | 82 | 49 | 44 | 214 | | |
| 17 McDowell Rd [West] | Local | 42 | 88 | 53 | 47 | 230 | 444 | |
| 19 19th Ave [North] | Key Local | 40 | 88 | 52 | 55 | 236 | 450 | |
| 19 19th Ave [South] | Key Local | 38 | 83 | 49 | 52 | 222 | 458 | |
| 27 27th Ave [North] | Local | 18 | 44 | 24 | 30 | 116 | 222 | |
| 27 27th Ave [South] | Local | 19 | 44 | 24 | 31 | 118 | 233 | |
| 28 Lower Buckeye Rd [East] | Local | 1 | 3 | 2 | 3 | 9 | 10 | |
| 28 Lower Buckeye Rd [West] | Local | 1 | 3 | 3 | 3 | 10 | 19 | |
| 29 Thomas Rd [East] | Key Local | 54 | 105 | 56 | 47 | 263 | 501 | |
| 29 Thomas Rd [West] | Key Local | 55 | 107 | 57 | 48 | 268 | 531 | |



| FINAL ROUTE DIRECTION | | SAMPLE GOALS | | | | | | |
|-------------------------------|-----------------|--------------|--------------------|--------------------|-----------------|--------------------|----------------|--|
| | Service Type | 1 = PRE 9A | 2 = 900A - 300P | 3 = 300P - 600P | 4 = Aft 600P | Direction TOTAL | Route TOTAL | |
| 30 University Dr [East] | Local | 12 | 23 | 14 | 15 | 64 | 131 | |
| 30 University Dr [West] | Local | 13 | 24 | 14 | 16 | 67 | | |
| 32 32nd St/40th St [North] | Local | 13 | 20 | 14 | 13 | 60 | 113 | |
| 32 32nd St/40th St [South] | Local | 11 | 17 | 12 | 12 | 53 | | |
| 35 35th Ave [North] | Local | 31 | 62 | 35 | 39 | 167 | 329 | |
| 35 35th Ave [South] | Local | 30 | 61 | 34 | 38 | 162 | | |
| 39 North 40th St [North] | Local | 1 | 3 | 1 | 2 | 7 | | |
| 39 North 40th St [South] | Local | 1 | 2 | 1 | 1 | 6 | 13 | |
| 40 Main St [East] | Key Local | 7 | 19 | 10 | 11 | 47 | | |
| 40 Main St [West] | Key Local | 7 | 18 | 10 | 11 | 46 | 93 | |
| 41 Indian School Rd [East] | Key Local | 39 | 91 | 51 | 45 | 225 | 464 | |
| 41 Indian School Rd [West] | Key Local | 42 | 96 | 54 | 48 | 239 | | |
| 43 43rd Ave [North] | Local | 11 | 22 | 13 | 14 | 59 | 119 | |
| 43 43rd Ave [South] | Local | 11 | 22 | 13 | 14 | 61 | | |
| 44 44th St/Tatum Blvd [North] | Local | 11 | 22 | 14 | 16 | 64 | | |
| 44 44th St/Tatum Blvd [South] | Local | 12 | 23 | 15 | 17 | 66 | 130 | |
| 45 Broadway Rd [East] | Local | 14 | 27 | 17 | 16 | 74 | 150 | |
| 45 Broadway Rd [West] | Local | 16 | 31 | 20 | 18 | 85 | 159 | |
| 48 48th St [North] | Local | 2 | 5 | 3 | 4 | 14 | 33 | |
| 48 48th St [South] | Local | 3 | 7 | 4 | 5 | 19 | | |
| 50 Camelback Rd [East] | Key Local | 52 | 101 | 51 | 56 | 259 | | |
| 50 Camelback Rd [West] | Key Local | 51 | 100 | 51 | 55 | 256 | 516 | |
| 51 51st Ave [North] | Local | 12 | 32 | 20 | 25 | 89 | 189 | |
| 51 51st Ave [South] | Local | 14 | 36 | 22 | 28 | 100 | | |
| 52 Roeser Rd [East] | Local | 5 | 6 | 4 | 4 | 18 | 35 | |
| 52 Roeser Rd [West] | Local | 5 | 5 | 3 | 3 | 17 | | |
| 56 Priest Dr [North] | Local | 5 | 12 | 8 | 7 | 32 | | |
| 56 Priest Dr [South] | Local | 5 | 12 | 8 | 7 | 31 | 64 | |
| 59 59th Ave [North] | Local | 17 | 33 | 16 | 14 | 80 | 162 | |
| 59 59th Ave [South] | Local | 17 | 34 | 16 | 14 | 81 | | |
| 60 Bethany Home Rd [East] | Local | 15 | 36 | 23 | 18 | 93 | 184 | |
| 60 Bethany Home Rd [West] | Local | 15 | 35 | 23 | 18 | 91 | | |



| | | SAMPLE GOALS | | | | | | |
|---------------------------------------|-----------------|--------------|--------------------|--------------------|-----------------|--------------------|----------------|--|
| FINAL ROUTE DIRECTION | Service Type | 1 = PRE 9A | 2 = 900A - 300P | 3 = 300P - 600P | 4 = Aft 600P | Direction TOTAL | Route TOTAL | |
| 61 Southern Ave [East] | Local | 21 | 45 | 22 | 26 | 114 | 228 | |
| 61 Southern Ave [West] | Local | 21 | 45 | 22 | 26 | 114 | | |
| 62 Hardy Dr [North] | Local | 4 | 10 | 7 | 8 | 30 | 61 | |
| 62 Hardy Dr [South] | Local | 4 | 11 | 8 | 8 | 32 | | |
| 66 Mill Ave/Kyrene Rd [North] | Local | 7 | 12 | 8 | 7 | 34 | 70 | |
| 66 Mill Ave/Kyrene Rd [South] | Local | 8 | 14 | 9 | 8 | 40 | 73 | |
| 67 67th Ave [North] | Local | 12 | 24 | 15 | 13 | 63 | 100 | |
| 67 67th Ave [South] | Local | 12 | 24 | 15 | 13 | 63 | 126 | |
| 70 24th St/Glendale Ave [East] | Local | 46 | 89 | 53 | 52 | 239 | 475 | |
| 70 24th St/Glendale Ave [West] | Local | 45 | 88 | 52 | 51 | 236 | 475 | |
| 72 Scottsdale Rd/Rural Rd [North] | Local | 28 | 56 | 32 | 34 | 149 | | |
| 72 Scottsdale Rd/Rural Rd [South] | Local | 26 | 51 | 29 | 31 | 137 | 286 | |
| 75 75th Ave [North] | Local | 3 | 7 | 5 | 5 | 21 | | |
| 75 75th Ave [South] | Local | 3 | 7 | 5 | 5 | 20 | 41 | |
| 77 Baseline Rd [East] | Local | 14 | 27 | 13 | 18 | 72 | | |
| 77 Baseline Rd [West] | Local | 14 | 26 | 13 | 18 | 71 | 144 | |
| 80 Northern Ave/Shea Blvd [East] | Local | 10 | 21 | 12 | 13 | 55 | 112 | |
| 80 Northern Ave/Shea Blvd [West] | Local | 10 | 21 | 12 | 13 | 56 | | |
| 81 Hayden Rd/McClintock Dr [North] | Local | 13 | 27 | 17 | 18 | 74 | 154 | |
| 81 Hayden Rd/McClintock Dr [South] | Local | 14 | 29 | 18 | 19 | 80 | | |
| 83 83rd Ave [North] | Local | 4 | 9 | 6 | 6 | 26 | 54 | |
| 83 83rd Ave [South] | Local | 5 | 10 | 6 | 7 | 28 | 54 | |
| 90 Dunlap Ave/Cave Creek Rd [East] | Local | 14 | 32 | 19 | 19 | 85 | 165 | |
| 90 Dunlap Ave/Cave Creek Rd [West] | Local | 14 | 31 | 18 | 18 | 80 | | |
| 96 Dobson Rd [North] | Local | 8 | 18 | 12 | 10 | 48 | 00 | |
| 96 Dobson Rd [South] | Local | 8 | 17 | 11 | 9 | 45 | 93 | |
| 104 Alma School Rd [North] | Local | 5 | 11 | 7 | 5 | 28 | 50 | |
| 104 Alma School Rd [South] | Local | 5 | 9 | 6 | 4 | 24 | 52 | |
| 106 Peoria Ave [East] | Local | 10 | 26 | 15 | 14 | 64 | | |
| 106 Peoria Ave [West] | Local | 10 | 26 | 15 | 14 | 65 | 129 | |



| | | | | SAMPLE G | OALS | | |
|--------------------------------------------|-----------------|------------|--------------------|--------------------|-----------------|--------------------|----------------|
| FINAL ROUTE DIRECTION | Service Type | 1 = PRE 9A | 2 = 900A - 300P | 3 = 300P - 600P | 4 = Aft 600P | Direction TOTAL | Route TOTAL |
| 108 Elliot Rd/48th St [East] | Local | 5 | 10 | 7 | 6 | 28 | 50 |
| 108 Elliot Rd/48th St [West] | Local | 6 | 11 | 7 | 6 | 30 | 58 |
| 112 Country Club Dr/Arizona Ave [North] | Key Local | 16 | 34 | 20 | 18 | 88 | 170 |
| 112 Country Club Dr/Arizona Ave [South] | Key Local | 15 | 33 | 19 | 17 | 84 | 172 |
| 120 Mesa Dr [North] | Local | 2 | 7 | 4 | 3 | 16 | 29 |
| 120 Mesa Dr [South] | Local | 2 | 5 | 3 | 3 | 13 | 29 |
| 122 Cactus Rd [East] | Local | 4 | 9 | 5 | 8 | 26 | 40 |
| 122 Cactus Rd [West] | Local | 3 | 7 | 4 | 6 | 21 | 46 |
| 128 Stapley Dr [North] | Local | 2 | 5 | 3 | 2 | 12 | 0.4 |
| 128 Stapley Dr [South] | Local | 2 | 5 | 3 | 2 | 12 | 24 |
| 136 Gilbert Rd [North] | Local | 5 | 11 | 6 | 5 | 27 | C1 |
| 136 Gilbert Rd [South] | Local | 5 | 14 | 8 | 7 | 34 | 61 |
| 138 Thunderbird Rd [East] | Local | 10 | 20 | 11 | 13 | 55 | 10.4 |
| 138 Thunderbird Rd [West] | Local | 9 | 18 | 10 | 12 | 49 | 104 |
| 140 Ray Rd [East] | Local | 3 | 5 | 3 | 2 | 13 | |
| 140 Ray Rd [West] | Local | 2 | 5 | 3 | 2 | 13 | 26 |
| 154 Greenway Rd [East] | Local | 9 | 13 | 9 | 10 | 41 | 70 |
| 154 Greenway Rd [West] | Local | 8 | 11 | 8 | 8 | 35 | 76 |
| 156 Chandler Blvd [East] | Local | 9 | 20 | 12 | 11 | 52 | 110 |
| 156 Chandler Blvd [West] | Local | 10 | 23 | 13 | 12 | 58 | 110 |
| 170 Bell Rd [East] | Local | 18 | 47 | 27 | 30 | 121 | 240 |
| 170 Bell Rd [West] | Local | 18 | 48 | 27 | 31 | 125 | 246 |
| 184 Power Rd [North] | Local | 3 | 6 | 4 | 3 | 16 | 05 |
| 184 Power Rd [South] | Local | 4 | 7 | 4 | 4 | 19 | 35 |
| 186 Union Hills Dr/Mayo Blvd [East] | Local | 7 | 12 | 7 | 8 | 34 | 0F |
| 186 Union Hills Dr/Mayo Blvd [West] | Local | 6 | 11 | 6 | 7 | 31 | 65 |
| 514 Scottsdale Express [Inbound] | Express | 0 | 0 | 0 | 0 | 1 | 1 |
| 514 Scottsdale Express [Outbound] | Express | 0 | 0 | 0 | 0 | 0 | 1 |
| 515 FH-Mesa Connector [Inbound] | Express | 0 | 0 | 0 | 0 | 0 | - |
| 515 FH-Mesa Connector [Outbound] | Express | 0 | 0 | 0 | 0 | 0 | 0 |



| | | | | SAMPLE G | OALS | | |
|--------------------------------------------|-----------------|------------|--------------------|--------------------|-----------------|--------------------|----------------|
| FINAL ROUTE DIRECTION | Service Type | 1 = PRE 9A | 2 = 900A - 300P | 3 = 300P - 600P | 4 = Aft 600P | Direction TOTAL | Route TOTAL |
| 521 Central Tempe Express [Inbound] | Express | 1 | 0 | 1 | 0 | 1 | 0 |
| 521 Central Tempe Express [Outbound] | Express | 1 | 0 | 1 | 0 | 1 | 3 |
| 522 South Tempe Express [Inbound] | Express | 1 | 0 | 1 | 0 | 1 | |
| 522 South Tempe Express [Outbound] | Express | 1 | 0 | 0 | 0 | 1 | 2 |
| 531 Mesa/Gilbert Express [Inbound] | Express | 1 | 0 | 1 | 0 | 2 | |
| 531 Mesa/Gilbert Express [Outbound] | Express | 1 | 0 | 1 | 0 | 2 | 4 |
| 533 Mesa Express [Inbound] | Express | 2 | 0 | 2 | 1 | 5 | 10 |
| 533 Mesa Express [Outbound] | Express | 2 | 0 | 2 | 1 | 5 | 10 |
| 535 Northeast Mesa Express [Inbound] | Express | 1 | 0 | 2 | 0 | 3 | 8 |
| 535 Northeast Mesa Express [Outbound] | Express | 2 | 0 | 3 | 1 | 5 | 0 |
| 542 Chandler Express [Inbound] | Express | 4 | 0 | 4 | 0 | 8 | 15 |
| 542 Chandler Express [Outbound] | Express | 4 | 0 | 3 | 0 | 7 | 15 |
| 562 Goodyear Express [Inbound] | Express | 1 | 0 | 1 | 0 | 3 | 6 |
| 562 Goodyear Express [Outbound] | Express | 1 | 0 | 1 | 0 | 3 | 0 |
| 563 Avondale/Buckeye Express [Inbound] | Express | 1 | 0 | 1 | 0 | 2 | 5 |
| 563 Avondale/Buckeye Express [Outbound] | Express | 1 | 0 | 2 | 0 | 3 | 5 |
| 571 Surprise Express [Inbound] | Express | 0 | 0 | 1 | 1 | 2 | 3 |
| 571 Surprise Express [Outbound] | Express | 0 | 0 | 0 | 1 | 1 | 5 |
| 573 West Glendale Express [Inbound] | Express | 0 | 0 | 1 | 2 | 3 | 4 |
| 573 West Glendale Express [Outbound] | Express | 0 | 0 | 0 | 1 | 1 | 4 |
| 575 North Glendale Express [Inbound] | Express | 2 | 0 | 0 | 0 | 2 | 2 |
| 575 North Glendale Express [Outbound] | Express | 0 | 0 | 0 | 0 | 0 | 3 |
| 685 Ajo/Gila Bend [North] | | - | - | - | - | 0 | - |
| 685 Ajo/Gila Bend [South] | | - | - | - | - | 0 | 0 |



| | | | | SAMPLE G | OALS | | |
|----------------------------------------|-----------------|------------|--------------------|--------------------|-----------------|--------------------|----------------|
| FINAL ROUTE DIRECTION | Service Type | 1 = PRE 9A | 2 = 900A - 300P | 3 = 300P - 600P | 4 = Aft 600P | Direction TOTAL | Route TOTAL |
| 0A South Central Shuttle [North] | Key Local | 17 | 37 | 20 | 16 | 90 | 000 |
| 0A South Central Shuttle [South] | Key Local | 21 | 46 | 24 | 20 | 112 | 202 |
| 16s 16th St [South] | Local | - | - | - | - | 0 | 0 |
| 17s McDowell Rd [East] | Local | - | - | - | - | 0 | 0 |
| 32s 32nd St/40th St [North] | Local | - | - | - | - | 0 | 0 |
| 32s 32nd St/40th St [South] | Local | - | - | - | - | 0 | 0 |
| 52s Roeser Rd [East] | Local | - | - | - | - | 0 | 0 |
| 59s 59th Ave [North] | Local | - | - | - | - | 0 | 0 |
| 59s 59th Ave [South] | Local | - | - | - | - | 0 | 0 |
| 61s Southern Ave [West] | Local | - | - | - | - | 0 | 0 |
| 62s Hardy Dr [North] | Local | - | - | - | - | 0 | 0 |
| 68CM 68th St/Camelback Rd [North] | Key Local | 10 | 16 | 8 | 1 | 35 | |
| 68CM 68th St/Camelback Rd [South] | Key Local | 12 | 19 | 9 | 1 | 41 | 76 |
| 81s Hayden Rd/McClintock Dr [North] | | - | - | - | - | 0 | 0 |
| ALEX ALEX Circulator [East] | Circulator | 2 | 3 | 2 | 0 | 7 | 10 |
| ALEX ALEX Circulator [West] | Circulator | 2 | 2 | 1 | 0 | 5 | 12 |
| DASH Downtown DASH [East] | Circulator | 6 | 17 | 6 | 1 | 29 | |
| DASH Downtown DASH [West] | Circulator | 3 | 8 | 3 | 0 | 14 | 43 |
| DBUZ Downtown BUZZ [East] | Circulator | 2 | 4 | 3 | 2 | 11 | - |
| DBUZ Downtown BUZZ [West] | Circulator | 2 | 3 | 3 | 2 | 10 | 21 |
| EART Orbit Earth [East] | Circulator | 7 | 18 | 12 | 10 | 48 | <u> </u> |
| EART Orbit Earth [West] | Circulator | 6 | 15 | 11 | 9 | 41 | 89 |
| FBUZ Fiesta BUZZ [North] | Circulator | 2 | 5 | 3 | 3 | 13 | 6 0 |
| FBUZ Fiesta BUZZ [South] | Circulator | 2 | 5 | 4 | 4 | 15 | 28 |
| FLSH FLASH [North] | Circulator | 1 | 3 | 2 | 1 | 7 | 10 |
| FLSH FLASH [South] | Circulator | 1 | 5 | 2 | 2 | 11 | 18 |
| GAL Grand Ave Limited [East] | Local | 0 | 0 | 0 | 0 | 1 | _ |
| GAL Grand Ave Limited [West] | Local | 0 | 0 | 0 | 0 | 1 | 1 |



| | | | | SAMPLE G | OALS | | |
|--------------------------------------------|-----------------|------------|--------------------|--------------------|-----------------|--------------------|----------------|
| FINAL ROUTE DIRECTION | Service Type | 1 = PRE 9A | 2 = 900A - 300P | 3 = 300P - 600P | 4 = Aft 600P | Direction TOTAL | Route TOTAL |
| GUS1 GUS 1 [Counterclockwise] | Circulator | 18 | 0 | 0 | 0 | 18 | |
| GUS2 GUS 2 [Clockwise] | Circulator | 18 | 0 | 0 | 0 | 18 | 54 |
| GUS3 GUS 3 [Counterclockwise] | Circulator | 18 | 0 | 0 | 0 | 18 | |
| 110E I-10 East RAPID [Inbound] | Rapid | 6 | 0 | 3 | 0 | 9 | 15 |
| 110E I-10 East RAPID [Outbound] | Rapid | 3 | 0 | 2 | 0 | 5 | 15 |
| I10W I-10 West RAPID [Inbound] | Rapid | 5 | 0 | 2 | 1 | 8 | 10 |
| I10W I-10 West RAPID [Outbound] | Rapid | 3 | 0 | 1 | 0 | 4 | 12 |
| I17 I-17 RAPID [Inbound] | Rapid | 7 | 0 | 9 | 1 | 17 | 00 |
| I17 I-17 RAPID [Outbound] | Rapid | 8 | 0 | 9 | 1 | 18 | 36 |
| JUPI Orbit Jupiter [North] | Circulator | 9 | 20 | 16 | 10 | 54 | 100 |
| JUPI Orbit Jupiter [South] | Circulator | 10 | 24 | 19 | 12 | 66 | 120 |
| MARS Orbit Mars [North] | Circulator | 14 | 39 | 24 | 26 | 103 | 015 |
| MARS Orbit Mars [South] | Circulator | 16 | 42 | 26 | 28 | 112 | 215 |
| MARY MARY Circulator [Clockwise] | Circulator | 0 | 3 | 1 | 0 | 4 | |
| MARY MARY Circulator [Counterclockwise] | Circulator | 1 | 3 | 1 | 0 | 6 | 10 |
| MARz Orbit Mars [North] | Circulator | - | - | - | - | 0 | 0 |
| MERC Orbit Mercury [East] | Circulator | 9 | 33 | 21 | 18 | 81 | 455 |
| MERC Orbit Mercury [West] | Circulator | 9 | 30 | 19 | 16 | 73 | 155 |
| MLHD Miller Rd/Hayden Rd [North] | Circulator | 5 | 13 | 7 | 1 | 26 | 0.0 |
| MLHD Miller Rd/Hayden Rd [South] | Circulator | 10 | 26 | 15 | 2 | 54 | 80 |
| MSTG Mustang [North] | Circulator | 3 | 6 | 3 | 1 | 13 | 00 |
| MSTG Mustang [South] | Circulator | 4 | 8 | 4 | 1 | 17 | 30 |
| PGOB Peoria POGO Blue Route [North] | Circulator | 0 | 0 | 0 | 0 | 0 | _ |
| PGOB Peoria POGO Blue Route [South] | Circulator | 0 | 0 | 0 | 0 | 0 | 0 |
| PGOG Peoria POGO Green Route [North] | Circulator | 0 | 0 | 0 | 0 | 0 | |
| PGOG Peoria POGO Green Route [South] | Circulator | 0 | 0 | 0 | 0 | 0 | 1 |
| PGOR Peoria POGO Red Route [North] | Circulator | 0 | 0 | 0 | 0 | 0 | 0 |
| PGOR Peoria POGO Red Route [South] | Circulator | 0 | 0 | 0 | 0 | 0 | 0 |



| | | | | SAMPLE G | OALS | | |
|---------------------------------------------|-----------------|------------|--------------------|--------------------|-----------------|--------------------|----------------|
| FINAL ROUTE DIRECTION | Service Type | 1 = PRE 9A | 2 = 900A - 300P | 3 = 300P - 600P | 4 = Aft 600P | Direction TOTAL | Route TOTAL |
| RAIL Valley Metro Rail [East] | Express | 461 | 968 | 625 | 814 | 2868 | 5573 |
| RAIL Valley Metro Rail [West] | Express | 426 | 931 | 586 | 761 | 2705 | 55/3 |
| S Valley Metro Streetcar [North] | Express | 21 | 89 | 58 | 79 | 247 | 450 |
| S Valley Metro Streetcar [South] | Express | 30 | 84 | 40 | 59 | 213 | 459 |
| SKYT PHX Sky Train [West] | | - | - | - | - | 0 | 0 |
| SKYT PHX Sky Train [East] | | - | - | - | - | 0 | 0 |
| SME South Mountain East RAPID [Inbound] | Rapid | 0 | 0 | 0 | 0 | 0 | 2 |
| SME South Mountain East RAPID [Outbound] | Rapid | 0 | 0 | 0 | 0 | 0 | 0 |
| SMRT SMART Circulator [East] | Circulator | 3 | 7 | 4 | 0 | 13 | 07 |
| SMRT SMART Circulator [West] | Circulator | 3 | 7 | 4 | 0 | 14 | 27 |
| SMW South Mountain West RAPID [Inbound] | Rapid | 1 | 0 | 0 | 0 | 1 | 0 |
| SMW South Mountain West RAPID [Outbound] | Rapid | 0 | 0 | 0 | 0 | 1 | 2 |
| SR51 SR 51 RAPID [Inbound] | Rapid | 6 | 0 | 3 | 1 | 10 | 10 |
| SR51 SR 51 RAPID [Outbound] | Rapid | 3 | 0 | 2 | 1 | 5 | 16 |
| STRN Orbit Saturn [East] | Circulator | 2 | 4 | 3 | 2 | 11 | |
| STRN Orbit Saturn [West] | Circulator | 2 | 5 | 4 | 2 | 12 | 23 |
| VENU Orbit Venus [Clockwise] | Circulator | 10 | 19 | 16 | 15 | 59 | |
| VENU Orbit Venus [Counterclockwise] | Circulator | 10 | 20 | 16 | 15 | 62 | 121 |
| ZOOM Avondale Circulator [North] | Circulator | 3 | 8 | 3 | 2 | 15 | 22 |
| ZOOM Avondale Circulator [South] | Circulator | 2 | 6 | 2 | 2 | 13 | 28 |



OD Survey Completed by Time of Day and Direction

VM Bus OD Surveys Completed By Time Of Day And Direction

| | | | | COLLEC | ΓΙΟΝ | | |
|----------------------------|-----------------|------------|--------------------|--------------------|-----------------|--------------------|----------------|
| FINAL ROUTE DIRECTION | Service Type | 1 = PRE 9A | 2 = 900A - 300P | 3 = 300P - 600P | 4 = Aft 600P | Direction TOTAL | ROUTE TOTAL |
| 0 Central Ave [North] | Local | 19 | 16 | 12 | 19 | 66 | 100 |
| 0 Central Ave [South] | Local | 17 | 21 | 11 | 5 | 54 | 120 |
| 1 Washington St [East] | Local | 1 | 5 | 6 | 4 | 16 | 44 |
| 1 Washington St [West] | Local | 3 | 10 | 7 | 5 | 25 | 41 |
| 3 Van Buren St [East] | Key Local | 28 | 76 | 32 | 43 | 179 | 0.07 |
| 3 Van Buren St [West] | Key Local | 46 | 63 | 41 | 38 | 188 | 367 |
| 7 7th St [North] | Key Local | 35 | 73 | 32 | 26 | 166 | 0.07 |
| 7 7th St [South] | Key Local | 42 | 56 | 35 | 28 | 161 | 327 |
| 8 7th Ave [North] | Local | 19 | 27 | 12 | 11 | 69 | 140 |
| 8 7th Ave [South] | Local | 18 | 29 | 22 | 11 | 80 | 149 |
| 10 Roosevelt St [East] | Local | 3 | 10 | 3 | 3 | 19 | 22 |
| 10 Roosevelt St [West] | Local | 9 | 8 | 2 | 0 | 19 | 38 |
| 12 12th St [North] | Local | 24 | 30 | 11 | 14 | 79 | 100 |
| 12 12th St [South] | Local | 22 | 34 | 12 | 13 | 81 | 160 |
| 13 Buckeye Rd [East] | Local | 9 | 18 | 13 | 17 | 57 | 110 |
| 13 Buckeye Rd [West] | Local | 13 | 19 | 12 | 15 | 59 | 116 |
| 15 15th Ave [North] | Local | 8 | 21 | 11 | 9 | 49 | 00 |
| 15 15th Ave [South] | Local | 10 | 15 | 6 | 8 | 39 | 88 |
| 16 16th St [North] | Local | 27 | 46 | 39 | 22 | 134 | 250 |
| 16 16th St [South] | Local | 33 | 45 | 23 | 24 | 125 | 259 |
| 17 McDowell Rd [East] | Local | 53 | 101 | 61 | 70 | 285 | CO1 |
| 17 McDowell Rd [West] | Local | 54 | 123 | 72 | 67 | 316 | 601 |
| 19 19th Ave [North] | Key Local | 50 | 120 | 89 | 65 | 324 | 600 |
| 19 19th Ave [South] | Key Local | 57 | 105 | 70 | 67 | 299 | 623 |
| 27 27th Ave [North] | Local | 25 | 48 | 29 | 34 | 136 | 270 |
| 27 27th Ave [South] | Local | 28 | 42 | 27 | 37 | 134 | 270 |
| 28 Lower Buckeye Rd [East] | Local | 1 | 4 | 5 | 5 | 15 | 20 |
| 28 Lower Buckeye Rd [West] | Local | 2 | 4 | 3 | 6 | 15 | 30 |



| | | | | COLLECT | ΓΙΟΝ | | |
|-------------------------------|-----------------|------------|--------------------|--------------------|-----------------|--------------------|----------------|
| FINAL ROUTE DIRECTION | Service Type | 1 = PRE 9A | 2 = 900A - 300P | 3 = 300P - 600P | 4 = Aft 600P | Direction TOTAL | ROUTE TOTAL |
| 29 Thomas Rd [East] | Key Local | 70 | 133 | 67 | 67 | 337 | 660 |
| 29 Thomas Rd [West] | Key Local | 57 | 126 | 82 | 60 | 325 | 662 |
| 30 University Dr [East] | Local | 20 | 37 | 19 | 25 | 101 | 100 |
| 30 University Dr [West] | Local | 22 | 21 | 28 | 26 | 97 | 198 |
| 32 32nd St/40th St [North] | Local | 16 | 30 | 19 | 20 | 85 | 170 |
| 32 32nd St/40th St [South] | Local | 14 | 35 | 16 | 22 | 87 | 172 |
| 35 35th Ave [North] | Local | 38 | 81 | 39 | 50 | 208 | 410 |
| 35 35th Ave [South] | Local | 41 | 81 | 37 | 49 | 208 | 416 |
| 39 North 40th St [North] | Local | 3 | 2 | 3 | 0 | 8 | 10 |
| 39 North 40th St [South] | Local | 3 | 3 | 3 | 1 | 10 | 18 |
| 40 Main St [East] | Key Local | 14 | 31 | 17 | 16 | 78 | 155 |
| 40 Main St [West] | Key Local | 15 | 29 | 15 | 18 | 77 | 155 |
| 41 Indian School Rd [East] | Key Local | 71 | 115 | 65 | 59 | 310 | 0.01 |
| 41 Indian School Rd [West] | Key Local | 50 | 124 | 73 | 64 | 311 | 621 |
| 43 43rd Ave [North] | Local | 17 | 29 | 19 | 13 | 78 | 15.4 |
| 43 43rd Ave [South] | Local | 15 | 28 | 15 | 18 | 76 | 154 |
| 44 44th St/Tatum Blvd [North] | Local | 17 | 41 | 20 | 22 | 100 | 170 |
| 44 44th St/Tatum Blvd [South] | Local | 8 | 31 | 21 | 19 | 79 | 179 |
| 45 Broadway Rd [East] | Local | 22 | 48 | 25 | 24 | 119 | 0.41 |
| 45 Broadway Rd [West] | Local | 23 | 43 | 30 | 26 | 122 | 241 |
| 48 48th St [North] | Local | 0 | 8 | 5 | 17 | 30 | 50 |
| 48 48th St [South] | Local | 5 | 7 | 7 | 10 | 29 | 59 |
| 50 Camelback Rd [East] | Key Local | 81 | 115 | 70 | 67 | 333 | 0.40 |
| 50 Camelback Rd [West] | Key Local | 57 | 109 | 64 | 77 | 307 | 640 |
| 51 51st Ave [North] | Local | 15 | 31 | 20 | 29 | 95 | |
| 51 51st Ave [South] | Local | 16 | 45 | 20 | 27 | 108 | 203 |
| 52 Roeser Rd [East] | Local | 10 | 5 | 3 | 1 | 19 | 10 |
| 52 Roeser Rd [West] | Local | 4 | 14 | 5 | 6 | 29 | 48 |
| 56 Priest Dr [North] | Local | 15 | 13 | 12 | 26 | 66 | 100 |
| 56 Priest Dr [South] | Local | 8 | 23 | 15 | 21 | 67 | 133 |
| 59 59th Ave [North] | Local | 23 | 32 | 19 | 18 | 92 | 170 |
| 59 59th Ave [South] | Local | 17 | 34 | 20 | 10 | 81 | 173 |



| | | | | COLLEC | ΓΙΟΝ | | |
|---------------------------------------|-----------------|------------|--------------------|--------------------|-----------------|--------------------|----------------|
| FINAL ROUTE DIRECTION | Service Type | 1 = PRE 9A | 2 = 900A - 300P | 3 = 300P - 600P | 4 = Aft 600P | Direction TOTAL | ROUTE TOTAL |
| 60 Bethany Home Rd [East] | Local | 20 | 42 | 25 | 26 | 113 | |
| 60 Bethany Home Rd [West] | Local | 16 | 43 | 28 | 22 | 109 | 222 |
| 61 Southern Ave [East] | Local | 38 | 70 | 27 | 30 | 165 | 220 |
| 61 Southern Ave [West] | Local | 24 | 74 | 31 | 34 | 163 | 328 |
| 62 Hardy Dr [North] | Local | 13 | 22 | 12 | 16 | 63 | 11.4 |
| 62 Hardy Dr [South] | Local | 6 | 23 | 12 | 10 | 51 | 114 |
| 66 Mill Ave/Kyrene Rd [North] | Local | 10 | 16 | 21 | 16 | 63 | 101 |
| 66 Mill Ave/Kyrene Rd [South] | Local | 10 | 19 | 14 | 15 | 58 | 121 |
| 67 67th Ave [North] | Local | 14 | 30 | 13 | 17 | 74 | 150 |
| 67 67th Ave [South] | Local | 17 | 37 | 13 | 17 | 84 | 158 |
| 70 24th St/Glendale Ave [East] | Local | 58 | 98 | 78 | 72 | 306 | |
| 70 24th St/Glendale Ave [West] | Local | 39 | 110 | 75 | 77 | 301 | 607 |
| 72 Scottsdale Rd/Rural Rd [North] | Local | 38 | 83 | 42 | 46 | 209 | |
| 72 Scottsdale Rd/Rural Rd [South] | Local | 36 | 60 | 44 | 40 | 180 | 389 |
| 75 75th Ave [North] | Local | 9 | 11 | 4 | 8 | 32 | |
| 75 75th Ave [South] | Local | 5 | 8 | 7 | 8 | 28 | 60 |
| 77 Baseline Rd [East] | Local | 15 | 22 | 20 | 13 | 70 | 10.4 |
| 77 Baseline Rd [West] | Local | 14 | 33 | 22 | 25 | 94 | 164 |
| 80 Northern Ave/Shea Blvd [East] | Local | 25 | 40 | 15 | 18 | 98 | 100 |
| 80 Northern Ave/Shea Blvd [West] | Local | 17 | 34 | 27 | 20 | 98 | 196 |
| 81 Hayden Rd/McClintock Dr [North] | Local | 18 | 26 | 30 | 23 | 97 | |
| 81 Hayden Rd/McClintock Dr [South] | Local | 24 | 40 | 21 | 24 | 109 | 206 |
| 83 83rd Ave [North] | Local | 5 | 14 | 7 | 11 | 37 | |
| 83 83rd Ave [South] | Local | 5 | 13 | 13 | 9 | 40 | 77 |
| 90 Dunlap Ave/Cave Creek Rd [East] | Local | 24 | 38 | 28 | 34 | 124 | 242 |
| 90 Dunlap Ave/Cave Creek Rd [West] | Local | 23 | 39 | 32 | 24 | 118 | 242 |
| 96 Dobson Rd [North] | Local | 6 | 28 | 18 | 13 | 65 | 1 / 1 |
| 96 Dobson Rd [South] | Local | 16 | 26 | 18 | 16 | 76 | 141 |
| 104 Alma School Rd [North] | Local | 8 | 15 | 11 | 8 | 42 | 80 |
| 104 Alma School Rd [South] | Local | 9 | 20 | 9 | 6 | 44 | 86 |



| | | | | COLLEC | ΓΙΟΝ | | |
|--------------------------------------------|-----------------|------------|--------------------|--------------------|-----------------|--------------------|----------------|
| FINAL ROUTE DIRECTION | Service Type | 1 = PRE 9A | 2 = 900A - 300P | 3 = 300P - 600P | 4 = Aft 600P | Direction TOTAL | ROUTE TOTAL |
| 106 Peoria Ave [East] | Local | 15 | 32 | 21 | 18 | 86 | 170 |
| 106 Peoria Ave [West] | Local | 14 | 34 | 20 | 22 | 90 | 176 |
| 108 Elliot Rd/48th St [East] | Local | 9 | 16 | 12 | 8 | 45 | 05 |
| 108 Elliot Rd/48th St [West] | Local | 8 | 15 | 13 | 14 | 50 | 95 |
| 112 Country Club Dr/Arizona Ave [North] | Key Local | 16 | 49 | 41 | 40 | 146 | 251 |
| 112 Country Club Dr/Arizona Ave [South] | Key Local | 23 | 46 | 17 | 19 | 105 | 251 |
| 120 Mesa Dr [North] | Local | 8 | 11 | 9 | 3 | 31 | 56 |
| 120 Mesa Dr [South] | Local | 9 | 11 | 3 | 2 | 25 | 20 |
| 122 Cactus Rd [East] | Local | 4 | 14 | 15 | 11 | 44 | 83 |
| 122 Cactus Rd [West] | Local | 4 | 8 | 11 | 16 | 39 | 83 |
| 128 Stapley Dr [North] | Local | 0 | 9 | 4 | 10 | 23 | 40 |
| 128 Stapley Dr [South] | Local | 0 | 7 | 6 | 4 | 17 | 40 |
| 136 Gilbert Rd [North] | Local | 11 | 16 | 16 | 11 | 54 | 100 |
| 136 Gilbert Rd [South] | Local | 19 | 19 | 15 | 13 | 66 | 120 |
| 138 Thunderbird Rd [East] | Local | 11 | 26 | 16 | 19 | 72 | 150 |
| 138 Thunderbird Rd [West] | Local | 11 | 31 | 13 | 23 | 78 | 150 |
| 140 Ray Rd [East] | Local | 4 | 5 | 4 | 2 | 15 | 28 |
| 140 Ray Rd [West] | Local | 4 | 6 | 3 | 0 | 13 | 20 |
| 154 Greenway Rd [East] | Local | 11 | 16 | 6 | 9 | 42 | 85 |
| 154 Greenway Rd [West] | Local | 8 | 16 | 10 | 9 | 43 | 80 |
| 156 Chandler Blvd [East] | Local | 12 | 34 | 18 | 16 | 80 | 151 |
| 156 Chandler Blvd [West] | Local | 17 | 25 | 14 | 15 | 71 | 151 |
| 170 Bell Rd [East] | Local | 27 | 43 | 26 | 31 | 127 | 202 |
| 170 Bell Rd [West] | Local | 23 | 53 | 26 | 33 | 135 | 262 |
| 184 Power Rd [North] | Local | 5 | 12 | 8 | 2 | 27 | 50 |
| 184 Power Rd [South] | Local | 8 | 10 | 4 | 9 | 31 | 58 |
| 186 Union Hills Dr/Mayo Blvd [East] | Local | 8 | 12 | 11 | 6 | 37 | 70 |
| 186 Union Hills Dr/Mayo Blvd [West] | Local | 6 | 15 | 7 | 8 | 36 | 73 |
| 514 Scottsdale Express [Inbound] | Express | 0 | 1 | 0 | 0 | 1 | 1 |
| 514 Scottsdale Express [Outbound] | Express | 0 | 0 | 0 | 0 | 0 | 1 |



| | | | | COLLEC | ΓΙΟΝ | | |
|--------------------------------------------|-----------------|------------|--------------------|--------------------|-----------------|--------------------|----------------|
| FINAL ROUTE DIRECTION | Service Type | 1 = PRE 9A | 2 = 900A - 300P | 3 = 300P - 600P | 4 = Aft 600P | Direction TOTAL | ROUTE TOTAL |
| 515 FH-Mesa Connector [Inbound] | Express | 0 | 0 | 0 | 0 | 0 | 0 |
| 515 FH-Mesa Connector [Outbound] | Express | 0 | 0 | 0 | 0 | 0 | 0 |
| 521 Central Tempe Express [Inbound] | Express | 0 | 1 | 0 | 0 | 1 | 7 |
| 521 Central Tempe Express [Outbound] | Express | 0 | 0 | 5 | 1 | 6 | , |
| 522 South Tempe Express [Inbound] | Express | 1 | 0 | 0 | 0 | 1 | |
| 522 South Tempe Express [Outbound] | Express | 0 | 0 | 7 | 0 | 7 | 8 |
| 531 Mesa/Gilbert Express [Inbound] | Express | 3 | 0 | 0 | 1 | 4 | |
| 531 Mesa/Gilbert Express [Outbound] | Express | 0 | 1 | 5 | 1 | 7 | 11 |
| 533 Mesa Express [Inbound] | Express | 3 | 0 | 0 | 1 | 4 | 11 |
| 533 Mesa Express [Outbound] | Express | 0 | 0 | 7 | 0 | 7 | 11 |
| 535 Northeast Mesa Express [Inbound] | Express | 4 | 0 | 1 | 0 | 5 | 15 |
| 535 Northeast Mesa Express [Outbound] | Express | 0 | 1 | 9 | 0 | 10 | 15 |
| 542 Chandler Express [Inbound] | Express | 2 | 0 | 0 | 5 | 7 | 23 |
| 542 Chandler Express [Outbound] | Express | 0 | 0 | 16 | 0 | 16 | 23 |
| 562 Goodyear Express [Inbound] | Express | 1 | 0 | 0 | 1 | 2 | 4 |
| 562 Goodyear Express [Outbound] | Express | 0 | 0 | 2 | 0 | 2 | 4 |
| 563 Avondale/Buckeye Express [Inbound] | Express | 1 | 0 | 0 | 0 | 1 | 2 |
| 563 Avondale/Buckeye Express [Outbound] | Express | 0 | 0 | 1 | 0 | 1 | 2 |
| 571 Surprise Express [Inbound] | Express | 0 | 1 | 0 | 2 | 3 | 6 |
| 571 Surprise Express [Outbound] | Express | 0 | 1 | 1 | 1 | 3 | 0 |
| 573 West Glendale Express [Inbound] | Express | 2 | 0 | 0 | 0 | 2 | 4 |
| 573 West Glendale Express [Outbound] | Express | 0 | 0 | 2 | 0 | 2 | 4 |
| 575 North Glendale Express [Inbound] | Express | 0 | 0 | 0 | 0 | 0 | 2 |
| 575 North Glendale Express [Outbound] | Express | 0 | 0 | 2 | 0 | 2 | 2 |
| 685 Ajo/Gila Bend [North] | | 0 | 0 | 0 | 0 | 0 | 1 |
| 685 Ajo/Gila Bend [South] | | 0 | 0 | 1 | 0 | 1 | 1 |



| | | | | COLLECT | ΓΙΟΝ | | |
|----------------------------------------|-----------------|------------|--------------------|--------------------|-----------------|--------------------|----------------|
| FINAL ROUTE DIRECTION | Service Type | 1 = PRE 9A | 2 = 900A - 300P | 3 = 300P - 600P | 4 = Aft 600P | Direction TOTAL | ROUTE TOTAL |
| 0A South Central Shuttle [North] | Key Local | 13 | 33 | 27 | 25 | 98 | 206 |
| 0A South Central Shuttle [South] | Key Local | 25 | 37 | 24 | 22 | 108 | 200 |
| 16s 16th St [South] | Local | 0 | 0 | 0 | 0 | 0 | 0 |
| 17s McDowell Rd [East] | Local | 0 | 0 | 0 | 0 | 0 | 0 |
| 32s 32nd St/40th St [North] | Local | 0 | 0 | 0 | 0 | 0 | 0 |
| 32s 32nd St/40th St [South] | Local | 0 | 0 | 0 | 0 | 0 | 0 |
| 52s Roeser Rd [East] | Local | 0 | 0 | 0 | 0 | 0 | 0 |
| 59s 59th Ave [North] | Local | 0 | 0 | 0 | 0 | 0 | 0 |
| 59s 59th Ave [South] | Local | 0 | 0 | 0 | 0 | 0 | 0 |
| 61s Southern Ave [West] | Local | 0 | 0 | 0 | 0 | 0 | 0 |
| 62s Hardy Dr [North] | Local | 0 | 0 | 0 | 0 | 0 | 0 |
| 68CM 68th St/Camelback Rd [North] | Key Local | 4 | 8 | 3 | 1 | 16 | 22 |
| 68CM 68th St/Camelback Rd [South] | Key Local | 4 | 7 | 2 | 3 | 16 | 32 |
| 81s Hayden Rd/McClintock Dr [North] | | 0 | 0 | 0 | 0 | 0 | 0 |
| ALEX ALEX Circulator [East] | Circulator | 2 | 5 | 4 | 0 | 11 | 01 |
| ALEX ALEX Circulator [West] | Circulator | 2 | 3 | 4 | 1 | 10 | 21 |
| DASH Downtown DASH [East] | Circulator | 5 | 15 | 4 | 1 | 25 | 40 |
| DASH Downtown DASH [West] | Circulator | 2 | 12 | 8 | 1 | 23 | 48 |
| DBUZ Downtown BUZZ [East] | Circulator | 1 | 7 | 5 | 2 | 15 | 24 |
| DBUZ Downtown BUZZ [West] | Circulator | 2 | 4 | 0 | 3 | 9 | 24 |
| EART Orbit Earth [East] | Circulator | 6 | 19 | 11 | 11 | 47 | 100 |
| EART Orbit Earth [West] | Circulator | 11 | 20 | 13 | 9 | 53 | 100 |
| FBUZ Fiesta BUZZ [North] | Circulator | 3 | 9 | 1 | 1 | 14 | 21 |
| FBUZ Fiesta BUZZ [South] | Circulator | 0 | 15 | 1 | 1 | 17 | 31 |
| FLSH FLASH [North] | Circulator | 0 | 2 | 1 | 0 | 3 | 7 |
| FLSH FLASH [South] | Circulator | 1 | 2 | 1 | 0 | 4 | 7 |
| GAL Grand Ave Limited [East] | Local | 0 | 0 | 0 | 0 | 0 | 0 |
| GAL Grand Ave Limited [West] | Local | 0 | 0 | 0 | 0 | 0 | 0 |
| GUS1 GUS 1 [Counterclockwise] | Circulator | 7 | 10 | 1 | 0 | 18 | |
| GUS2 GUS 2 [Clockwise] | Circulator | 0 | 11 | 7 | 0 | 18 | 56 |
| GUS3 GUS 3 [Counterclockwise] | Circulator | 0 | 18 | 2 | 0 | 20 | |



| | | | | COLLECT | ΓΙΟΝ | | |
|--------------------------------------------|-----------------|------------|--------------------|--------------------|-----------------|--------------------|----------------|
| FINAL ROUTE DIRECTION | Service Type | 1 = PRE 9A | 2 = 900A - 300P | 3 = 300P - 600P | 4 = Aft 600P | Direction TOTAL | ROUTE TOTAL |
| 110E I-10 East RAPID [Inbound] | Rapid | 4 | 0 | 0 | 0 | 4 | 0 |
| 110E I-10 East RAPID [Outbound] | Rapid | 0 | 0 | 4 | 0 | 4 | 8 |
| I10W I-10 West RAPID [Inbound] | Rapid | 3 | 0 | 0 | 0 | 3 | 2 |
| I10W I-10 West RAPID [Outbound] | Rapid | 0 | 0 | 0 | 0 | 0 | 3 |
| 117 I-17 RAPID [Inbound] | Rapid | 10 | 0 | 0 | 2 | 12 | 0.4 |
| 117 I-17 RAPID [Outbound] | Rapid | 0 | 0 | 12 | 0 | 12 | 24 |
| JUPI Orbit Jupiter [North] | Circulator | 14 | 27 | 19 | 14 | 74 | 1 47 |
| JUPI Orbit Jupiter [South] | Circulator | 17 | 20 | 19 | 17 | 73 | 147 |
| MARS Orbit Mars [North] | Circulator | 15 | 57 | 25 | 14 | 111 | 010 |
| MARS Orbit Mars [South] | Circulator | 14 | 38 | 22 | 33 | 107 | 218 |
| MARY MARY Circulator [Clockwise] | Circulator | 0 | 9 | 1 | 0 | 10 | |
| MARY MARY Circulator [Counterclockwise] | Circulator | 0 | 1 | 1 | 0 | 2 | 12 |
| MARz Orbit Mars [North] | Circulator | 0 | 0 | 0 | 0 | 0 | 0 |
| MERC Orbit Mercury [East] | Circulator | 6 | 33 | 28 | 24 | 91 | 170 |
| MERC Orbit Mercury [West] | Circulator | 19 | 38 | 13 | 9 | 79 | 170 |
| MLHD Miller Rd/Hayden Rd [North] | Circulator | 3 | 16 | 7 | 2 | 28 | 50 |
| MLHD Miller Rd/Hayden Rd [South] | Circulator | 4 | 10 | 5 | 5 | 24 | 52 |
| MSTG Mustang [North] | Circulator | 2 | 9 | 2 | 4 | 17 | 40 |
| MSTG Mustang [South] | Circulator | 4 | 12 | 5 | 2 | 23 | 40 |
| PGOB Peoria POGO Blue Route [North] | Circulator | 0 | 1 | 0 | 0 | 1 | 2 |
| PGOB Peoria POGO Blue Route [South] | Circulator | 0 | 0 | 0 | 1 | 1 | 2 |
| PGOG Peoria POGO Green Route [North] | Circulator | 0 | 0 | 0 | 0 | 0 | 0 |
| PGOG Peoria POGO Green Route [South] | Circulator | 0 | 0 | 0 | 0 | 0 | 0 |
| PGOR Peoria POGO Red Route [North] | Circulator | 0 | 0 | 0 | 0 | 0 | 0 |
| PGOR Peoria POGO Red Route [South] | Circulator | 0 | 0 | 0 | 0 | 0 | U |
| RAIL Valley Metro Rail [East] | Express | 506 | 1032 | 618 | 752 | 2908 | E700 |
| RAIL Valley Metro Rail [West] | Express | 495 | 955 | 683 | 741 | 2874 | 5782 |



| | | | | COLLECT | ΓΙΟΝ | | |
|---------------------------------------------|-----------------|------------|--------------------|--------------------|-----------------|--------------------|----------------|
| FINAL ROUTE DIRECTION | Service Type | 1 = PRE 9A | 2 = 900A - 300P | 3 = 300P - 600P | 4 = Aft 600P | Direction TOTAL | ROUTE TOTAL |
| S Valley Metro Streetcar [North] | Express | 52 | 120 | 59 | 41 | 272 | 514 |
| S Valley Metro Streetcar [South] | Express | 21 | 104 | 49 | 68 | 242 | 514 |
| SKYT PHX Sky Train [West] | | 1 | 4 | 3 | 8 | 16 | 31 |
| SKYT PHX Sky Train [East] | | 5 | 3 | 0 | 7 | 15 | 31 |
| SME South Mountain East RAPID [Inbound] | Rapid | 0 | 0 | 0 | 0 | 0 | 0 |
| SME South Mountain East RAPID [Outbound] | Rapid | 0 | 0 | 0 | 0 | 0 | 0 |
| SMRT SMART Circulator [East] | Circulator | 1 | 10 | 1 | 1 | 13 | 28 |
| SMRT SMART Circulator [West] | Circulator | 4 | 8 | 1 | 2 | 15 | 28 |
| SMW South Mountain West RAPID [Inbound] | Rapid | 3 | 0 | 0 | 0 | 3 | 2 |
| SMW South Mountain West RAPID [Outbound] | Rapid | 0 | 0 | 0 | 0 | 0 | 3 |
| SR51 SR 51 RAPID [Inbound] | Rapid | 6 | 0 | 0 | 0 | 6 | 0 |
| SR51 SR 51 RAPID [Outbound] | Rapid | 0 | 0 | 2 | 1 | 3 | 9 |
| STRN Orbit Saturn [East] | Circulator | 0 | 2 | 0 | 0 | 2 | C |
| STRN Orbit Saturn [West] | Circulator | 0 | 1 | 2 | 1 | 4 | 6 |
| VENU Orbit Venus [Clockwise] | Circulator | 7 | 26 | 27 | 12 | 72 | |
| VENU Orbit Venus [Counterclockwise] | Circulator | 13 | 35 | 15 | 14 | 77 | 149 |
| ZOOM Avondale Circulator [North] | Circulator | 0 | 6 | 4 | 3 | 13 | 29 |
| ZOOM Avondale Circulator [South] | Circulator | 1 | 11 | 2 | 2 | 16 | 29 |



O2O Sample Plans By Time Of Day And Direction

VM Rail O2O Sampling Plan By Station, Time Of Day, and Direction

| | | O2O Goals (20%) See Row 83 and 83 | | | | | | |
|---------------------------|-----------|-----------------------------------|--------------------------|---------------------------|-------------------------|--------------------|-------------------|--|
| Rail Station | Direction | AM PEAK 6AM- 8:59AM | MIDDAY 9AM- 2:59PM | PM PEAK 3PM- 5:59PM | NIGHT 6PM- 5:59AM | Direction TOTAL | Station TOTALS | |
| Dunlap/19th Ave | Eastbound | 69 | 122 | 58 | 103 | 351 | 351 | |
| Dunlap/19th Ave | Westbound | 0 | 0 | 0 | 0 | 0 | | |
| Northern/19th Ave | Eastbound | 22 | 41 | 20 | 31 | 114 | 147 | |
| Northern/19th Ave | Westbound | 5 | 11 | 6 | 12 | 33 | | |
| Glendale/19th Ave | Eastbound | 27 | 45 | 23 | 38 | 133 | 189 | |
| Glendale/19th Ave | Westbound | 8 | 19 | 11 | 19 | 56 | | |
| Montebello/19th Ave | Eastbound | 26 | 58 | 33 | 47 | 163 | 265 | |
| Montebello/19th Ave | Westbound | 8 | 31 | 23 | 40 | 102 | | |
| 19th Ave/Camelback | Eastbound | 39 | 44 | 21 | 34 | 139 | 230 | |
| 19th Ave/Camelback | Westbound | 10 | 30 | 21 | 31 | 91 | | |
| 7th Ave/Camelback | Eastbound | 15 | 21 | 11 | 15 | 62 | 119 | |
| 7th Ave/Camelback | Westbound | 6 | 19 | 16 | 16 | 57 | | |
| Central Ave/Camelback | Eastbound | 13 | 18 | 11 | 15 | 56 | 90 | |
| Central Ave/Camelback | Westbound | 3 | 11 | 10 | 10 | 34 | | |
| Campbell/Central Ave | Eastbound | 7 | 20 | 23 | 8 | 58 | 116 | |
| Campbell/Central Ave | Westbound | 4 | 19 | 31 | 5 | 58 | | |
| Indian School/Central Ave | Eastbound | 18 | 35 | 21 | 22 | 97 | 156 | |
| Indian School/Central Ave | Westbound | 11 | 19 | 14 | 14 | 58 | | |
| Osborn/Central Ave | Eastbound | 8 | 18 | 10 | 10 | 46 | 82 | |
| Osborn/Central Ave | Westbound | 5 | 13 | 10 | 8 | 36 | | |
| Thomas/Central Ave | Eastbound | 17 | 37 | 22 | 21 | 97 | 171 | |
| Thomas/Central Ave | Westbound | 10 | 26 | 20 | 18 | 74 | | |
| Encanto/Central Ave | Eastbound | 5 | 9 | 7 | 7 | 28 | 47 | |
| Encanto/Central Ave | Westbound | 3 | 6 | 5 | 5 | 19 | | |
| McDowell/Central Ave | Eastbound | 16 | 33 | 21 | 21 | 91 | 170 | |
| McDowell/Central Ave | Westbound | 11 | 28 | 21 | 18 | 79 | | |
| Roosevelt/Central Ave | Eastbound | 8 | 15 | 10 | 15 | 48 | 118 | |
| Roosevelt/Central Ave | Westbound | 11 | 23 | 14 | 22 | 70 | | |
| Van Buren/1st Ave | Eastbound | 24 | 56 | 40 | 46 | 166 | 166 | |



| | | O2O Goals (20%) See Row 83 and 83 | | | | | | | |
|---------------------------|-----------|-----------------------------------|--------------------------|---------------------------|-------------------------|--------------------|-------------------|--|--|
| Rail Station | Direction | AM PEAK 6AM- 8:59AM | MIDDAY 9AM- 2:59PM | PM PEAK 3PM- 5:59PM | NIGHT 6PM- 5:59AM | Direction TOTAL | Station TOTALS | | |
| Van Buren/Central Ave | Westbound | 17 | 42 | 27 | 24 | 111 | 111 | | |
| Jefferson/1st Ave | Eastbound | 11 | 37 | 35 | 29 | 112 | 112 | | |
| Washington/Central Ave | Westbound | 6 | 25 | 20 | 17 | 69 | 69 | | |
| 3rd St/Jefferson | Eastbound | 5 | 20 | 17 | 28 | 71 | 71 | | |
| 3rd St/Washington | Westbound | 5 | 15 | 13 | 19 | 52 | 52 | | |
| 12th St/Jefferson | Eastbound | 7 | 14 | 8 | 10 | 39 | 39 | | |
| 12th St/Washington | Westbound | 6 | 14 | 7 | 7 | 33 | 33 | | |
| 24th St/Jefferson | Eastbound | 9 | 16 | 11 | 16 | 52 | 52 | | |
| 24th St/Washington | Westbound | 11 | 23 | 13 | 20 | 67 | 67 | | |
| 38th St/Washington | Eastbound | 9 | 14 | 7 | 9 | 40 | 83 | | |
| 38th St/Washington | Westbound | 7 | 16 | 9 | 11 | 43 | | | |
| 44th St/Washington | Eastbound | 13 | 33 | 20 | 39 | 106 | 215 | | |
| 44th St/Washington | Westbound | 13 | 35 | 22 | 39 | 109 | | | |
| 50th/Washington | Eastbound | 6 | 10 | 6 | 5 | 26 | 55 | | |
| 50th/Washington | Westbound | 5 | 10 | 6 | 8 | 29 | | | |
| Priest Dr/Washington St | Eastbound | 6 | 11 | 9 | 13 | 39 | 105 | | |
| Priest Dr/Washington St | Westbound | 8 | 15 | 14 | 29 | 65 | | | |
| Center Pkwy/Washington St | Eastbound | 4 | 7 | 3 | 5 | 18 | 35 | | |
| Center Pkwy/Washington St | Westbound | 3 | 5 | 2 | 6 | 16 | | | |
| Mill Ave/Third St | Eastbound | 6 | 19 | 13 | 21 | 58 | 133 | | |
| Mill Ave/Third St | Westbound | 9 | 20 | 20 | 27 | 75 | | | |
| Veterans Way/College Ave | Eastbound | 9 | 28 | 27 | 24 | 88 | 185 | | |
| Veterans Way/College Ave | Westbound | 12 | 33 | 25 | 27 | 97 | | | |
| University Dr/Rural Rd | Eastbound | 5 | 16 | 12 | 20 | 54 | 106 | | |
| University Dr/Rural Rd | Westbound | 13 | 20 | 8 | 12 | 52 | | | |
| Dorsey Ln/Apache Blvd | Eastbound | 10 | 51 | 52 | 46 | 159 | 266 | | |
| Dorsey Ln/Apache Blvd | Westbound | 15 | 35 | 25 | 31 | 107 | | | |
| McClintock Dr/Apache Blvd | Eastbound | 6 | 19 | 14 | 21 | 60 | 200 | | |
| McClintock Dr/Apache Blvd | Westbound | 30 | 58 | 21 | 30 | 139 | | | |
| Smith-Martin/Apache Blvd | Eastbound | 4 | 9 | 5 | 7 | 25 | 68 | | |
| Smith-Martin/Apache Blvd | Westbound | 8 | 19 | 7 | 10 | 43 | | | |



| | | O2O Goals (20%) See Row 83 and 83 | | | | | |
|-------------------------|-------------|-----------------------------------|--------------------------|---------------------------|-------------------------|--------------------|-------------------|
| Rail Station | Direction | AM PEAK 6AM- 8:59AM | MIDDAY 9AM- 2:59PM | PM PEAK 3PM- 5:59PM | NIGHT 6PM- 5:59AM | Direction TOTAL | Station TOTALS |
| Price-101/Apache Blvd | Eastbound | 6 | 11 | 5 | 10 | 32 | 103 |
| Price-101/Apache Blvd | Westbound | 18 | 30 | 10 | 13 | 71 | |
| Sycamore/Main St | Eastbound | 9 | 24 | 15 | 21 | 69 | 167 |
| Sycamore/Main St | Westbound | 17 | 35 | 18 | 28 | 98 | |
| Alma School Rd/Main St | Eastbound | 9 | 22 | 13 | 22 | 65 | 161 |
| Alma School Rd/Main St | Westbound | 18 | 34 | 17 | 27 | 96 | |
| Country Club Dr/Main St | Eastbound | 6 | 15 | 9 | 12 | 42 | 142 |
| Country Club Dr/Main St | Westbound | 18 | 35 | 19 | 28 | 100 | |
| Center St/Main St | Eastbound | 2 | 8 | 3 | 5 | 19 | 70 |
| Center St/Main St | Westbound | 8 | 19 | 11 | 13 | 51 | |
| Mesa Dr/Main St | Eastbound | 4 | 9 | 6 | 12 | 30 | 115 |
| Mesa Dr/Main St | Westbound | 16 | 28 | 16 | 25 | 85 | |
| Stapley Dr/Main St | Eastbound | 2 | 6 | 2 | 5 | 16 | 75 |
| Stapley Dr/Main St | Westbound | 11 | 21 | 12 | 16 | 60 | |
| Gilbert Rd/Main St | Eastbound | 0 | 0 | 0 | 0 | 0 | 270 |
| Gilbert Rd/Main St | Westbound | 57 | 93 | 43 | 77 | 270 | |
| GRAND TOTA | AL FOR RAIL | 888 | 1,899 | 1,211 | 1,575 | 5,573 | 5,573 |



O2O Sample Plans by Time of Day and Direction

VM Rail O2O Sampling Plan by Station, Time of Day, and Direction

| | | O2O Goals (20%) See Row 83 and 83 | | | | | | |
|---------------------------|-----------|-----------------------------------|--------------------------|---------------------------|-------------------------|--------------------|-------------------|--|
| Rail Station | Direction | AM PEAK 6AM- 8:59AM | MIDDAY 9AM- 2:59PM | PM PEAK 3PM- 5:59PM | NIGHT 6PM- 5:59AM | Direction TOTAL | Station TOTALS | |
| Dunlap/19th Ave | Eastbound | 69 | 122 | 58 | 103 | 351 | 351 | |
| Dunlap/19th Ave | Westbound | 0 | 0 | 0 | 0 | 0 | | |
| Northern/19th Ave | Eastbound | 22 | 41 | 20 | 31 | 114 | 147 | |
| Northern/19th Ave | Westbound | 5 | 11 | 6 | 12 | 33 | | |
| Glendale/19th Ave | Eastbound | 27 | 45 | 23 | 38 | 133 | 189 | |
| Glendale/19th Ave | Westbound | 8 | 19 | 11 | 19 | 56 | | |
| Montebello/19th Ave | Eastbound | 26 | 58 | 33 | 47 | 163 | 265 | |
| Montebello/19th Ave | Westbound | 8 | 31 | 23 | 40 | 102 | | |
| 19th Ave/Camelback | Eastbound | 39 | 44 | 21 | 34 | 139 | 230 | |
| 19th Ave/Camelback | Westbound | 10 | 30 | 21 | 31 | 91 | | |
| 7th Ave/Camelback | Eastbound | 15 | 21 | 11 | 15 | 62 | 119 | |
| 7th Ave/Camelback | Westbound | 6 | 19 | 16 | 16 | 57 | | |
| Central Ave/Camelback | Eastbound | 13 | 18 | 11 | 15 | 56 | 90 | |
| Central Ave/Camelback | Westbound | 3 | 11 | 10 | 10 | 34 | | |
| Campbell/Central Ave | Eastbound | 7 | 20 | 23 | 8 | 58 | 116 | |
| Campbell/Central Ave | Westbound | 4 | 19 | 31 | 5 | 58 | | |
| Indian School/Central Ave | Eastbound | 18 | 35 | 21 | 22 | 97 | 156 | |
| Indian School/Central Ave | Westbound | 11 | 19 | 14 | 14 | 58 | | |
| Osborn/Central Ave | Eastbound | 8 | 18 | 10 | 10 | 46 | 82 | |
| Osborn/Central Ave | Westbound | 5 | 13 | 10 | 8 | 36 | | |
| Thomas/Central Ave | Eastbound | 17 | 37 | 22 | 21 | 97 | 171 | |
| Thomas/Central Ave | Westbound | 10 | 26 | 20 | 18 | 74 | | |
| Encanto/Central Ave | Eastbound | 5 | 9 | 7 | 7 | 28 | 47 | |
| Encanto/Central Ave | Westbound | 3 | 6 | 5 | 5 | 19 | | |
| McDowell/Central Ave | Eastbound | 16 | 33 | 21 | 21 | 91 | 170 | |
| McDowell/Central Ave | Westbound | 11 | 28 | 21 | 18 | 79 | | |
| Roosevelt/Central Ave | Eastbound | 8 | 15 | 10 | 15 | 48 | 118 | |
| Roosevelt/Central Ave | Westbound | 11 | 23 | 14 | 22 | 70 | | |
| Van Buren/1st Ave | Eastbound | 24 | 56 | 40 | 46 | 166 | 166 | |



| | | O2O Goals (20%) See Row 83 and 83 | | | | | | |
|---------------------------|-----------|-----------------------------------|--------------------------|---------------------------|-------------------------|--------------------|-------------------|--|
| Rail Station | Direction | AM PEAK 6AM- 8:59AM | MIDDAY 9AM- 2:59PM | PM PEAK 3PM- 5:59PM | NIGHT 6PM- 5:59AM | Direction TOTAL | Station TOTALS | |
| Van Buren/Central Ave | Westbound | 17 | 42 | 27 | 24 | 111 | 111 | |
| Jefferson/1st Ave | Eastbound | 11 | 37 | 35 | 29 | 112 | 112 | |
| Washington/Central Ave | Westbound | 6 | 25 | 20 | 17 | 69 | 69 | |
| 3rd St/Jefferson | Eastbound | 5 | 20 | 17 | 28 | 71 | 71 | |
| 3rd St/Washington | Westbound | 5 | 15 | 13 | 19 | 52 | 52 | |
| 12th St/Jefferson | Eastbound | 7 | 14 | 8 | 10 | 39 | 39 | |
| 12th St/Washington | Westbound | 6 | 14 | 7 | 7 | 33 | 33 | |
| 24th St/Jefferson | Eastbound | 9 | 16 | 11 | 16 | 52 | 52 | |
| 24th St/Washington | Westbound | 11 | 23 | 13 | 20 | 67 | 67 | |
| 38th St/Washington | Eastbound | 9 | 14 | 7 | 9 | 40 | 83 | |
| 38th St/Washington | Westbound | 7 | 16 | 9 | 11 | 43 | | |
| 44th St/Washington | Eastbound | 13 | 33 | 20 | 39 | 106 | 215 | |
| 44th St/Washington | Westbound | 13 | 35 | 22 | 39 | 109 | | |
| 50th/Washington | Eastbound | 6 | 10 | 6 | 5 | 26 | 55 | |
| 50th/Washington | Westbound | 5 | 10 | 6 | 8 | 29 | | |
| Priest Dr/Washington St | Eastbound | 6 | 11 | 9 | 13 | 39 | 105 | |
| Priest Dr/Washington St | Westbound | 8 | 15 | 14 | 29 | 65 | | |
| Center Pkwy/Washington St | Eastbound | 4 | 7 | 3 | 5 | 18 | 35 | |
| Center Pkwy/Washington St | Westbound | 3 | 5 | 2 | 6 | 16 | | |
| Mill Ave/Third St | Eastbound | 6 | 19 | 13 | 21 | 58 | 133 | |
| Mill Ave/Third St | Westbound | 9 | 20 | 20 | 27 | 75 | | |
| Veterans Way/College Ave | Eastbound | 9 | 28 | 27 | 24 | 88 | 185 | |
| Veterans Way/College Ave | Westbound | 12 | 33 | 25 | 27 | 97 | | |
| University Dr/Rural Rd | Eastbound | 5 | 16 | 12 | 20 | 54 | 106 | |
| University Dr/Rural Rd | Westbound | 13 | 20 | 8 | 12 | 52 | | |
| Dorsey Ln/Apache Blvd | Eastbound | 10 | 51 | 52 | 46 | 159 | 266 | |
| Dorsey Ln/Apache Blvd | Westbound | 15 | 35 | 25 | 31 | 107 | | |
| McClintock Dr/Apache Blvd | Eastbound | 6 | 19 | 14 | 21 | 60 | 200 | |
| McClintock Dr/Apache Blvd | Westbound | 30 | 58 | 21 | 30 | 139 | | |
| Smith-Martin/Apache Blvd | Eastbound | 4 | 9 | 5 | 7 | 25 | 68 | |
| Smith-Martin/Apache Blvd | Westbound | 8 | 19 | 7 | 10 | 43 | | |
| | | | | | | | | |



| | | O2O Goals (20%) See Row 83 and 83 | | | | | |
|-------------------------|-------------|-----------------------------------|--------------------------|---------------------------|-------------------------|--------------------|-------------------|
| Rail Station | Direction | AM PEAK 6AM- 8:59AM | MIDDAY 9AM- 2:59PM | PM PEAK 3PM- 5:59PM | NIGHT 6PM- 5:59AM | Direction TOTAL | Station TOTALS |
| Price-101/Apache Blvd | Eastbound | 6 | 11 | 5 | 10 | 32 | 103 |
| Price-101/Apache Blvd | Westbound | 18 | 30 | 10 | 13 | 71 | |
| Sycamore/Main St | Eastbound | 9 | 24 | 15 | 21 | 69 | 167 |
| Sycamore/Main St | Westbound | 17 | 35 | 18 | 28 | 98 | |
| Alma School Rd/Main St | Eastbound | 9 | 22 | 13 | 22 | 65 | 161 |
| Alma School Rd/Main St | Westbound | 18 | 34 | 17 | 27 | 96 | |
| Country Club Dr/Main St | Eastbound | 6 | 15 | 9 | 12 | 42 | 142 |
| Country Club Dr/Main St | Westbound | 18 | 35 | 19 | 28 | 100 | |
| Center St/Main St | Eastbound | 2 | 8 | 3 | 5 | 19 | 70 |
| Center St/Main St | Westbound | 8 | 19 | 11 | 13 | 51 | |
| Mesa Dr/Main St | Eastbound | 4 | 9 | 6 | 12 | 30 | 115 |
| Mesa Dr/Main St | Westbound | 16 | 28 | 16 | 25 | 85 | |
| Stapley Dr/Main St | Eastbound | 2 | 6 | 2 | 5 | 16 | 75 |
| Stapley Dr/Main St | Westbound | 11 | 21 | 12 | 16 | 60 | |
| Gilbert Rd/Main St | Eastbound | 0 | 0 | 0 | 0 | 0 | 270 |
| Gilbert Rd/Main St | Westbound | 57 | 93 | 43 | 77 | 270 | |
| GRAND TOT | AL FOR RAIL | 888 | 1,899 | 1,211 | 1,575 | 5,573 | 5,573 |



O2O Survey Completed by Time of Day and Direction

VM Rail O2O Surveys Completed by Station, Time of Day, and Direction

| | | | | 020 Survey | s Collected | | |
|---------------------------|-----------|---------------------------|--------------------------|---------------------------|-------------------------|--------------------|-------------------|
| Rail Station | Direction | AM PEAK 6AM- 8:59AM | MIDDAY 9AM- 2:59PM | PM PEAK 3PM- 5:59PM | NIGHT 6PM- 5:59AM | Direction TOTAL | Station TOTALS |
| Dunlap/19th Ave | Eastbound | 86 | 168 | 68 | 142 | 464 | 464 |
| Dunlap/19th Ave | Westbound | 0 | 0 | 0 | 0 | 0 | |
| Northern/19th Ave | Eastbound | 35 | 67 | 25 | 35 | 162 | 198 |
| Northern/19th Ave | Westbound | 1 | 8 | 9 | 18 | 36 | |
| Glendale/19th Ave | Eastbound | 30 | 60 | 19 | 40 | 149 | 189 |
| Glendale/19th Ave | Westbound | 3 | 13 | 13 | 11 | 40 | |
| Montebello/19th Ave | Eastbound | 27 | 71 | 58 | 32 | 188 | 237 |
| Montebello/19th Ave | Westbound | 5 | 11 | 11 | 22 | 49 | |
| 19th Ave/Camelback | Eastbound | 60 | 66 | 46 | 30 | 202 | 253 |
| 19th Ave/Camelback | Westbound | 5 | 16 | 19 | 11 | 51 | |
| 7th Ave/Camelback | Eastbound | 21 | 25 | 13 | 13 | 72 | 109 |
| 7th Ave/Camelback | Westbound | 6 | 16 | 8 | 7 | 37 | |
| Central Ave/Camelback | Eastbound | 28 | 29 | 9 | 22 | 88 | 130 |
| Central Ave/Camelback | Westbound | 7 | 8 | 15 | 12 | 42 | |
| Campbell/Central Ave | Eastbound | 7 | 23 | 10 | 3 | 43 | 74 |
| Campbell/Central Ave | Westbound | 3 | 6 | 13 | 9 | 31 | |
| Indian School/Central Ave | Eastbound | 22 | 56 | 20 | 21 | 119 | 191 |
| Indian School/Central Ave | Westbound | 9 | 11 | 37 | 15 | 72 | |
| Osborn/Central Ave | Eastbound | 13 | 25 | 14 | 9 | 61 | 106 |
| Osborn/Central Ave | Westbound | 11 | 5 | 14 | 15 | 45 | |
| Thomas/Central Ave | Eastbound | 6 | 45 | 15 | 29 | 95 | 160 |
| Thomas/Central Ave | Westbound | 3 | 20 | 27 | 15 | 65 | |
| Encanto/Central Ave | Eastbound | З | 16 | 10 | 3 | 32 | 51 |
| Encanto/Central Ave | Westbound | | 6 | 9 | 4 | 19 | |
| McDowell/Central Ave | Eastbound | 13 | 28 | 17 | 18 | 76 | 124 |
| McDowell/Central Ave | Westbound | 8 | 13 | 19 | 8 | 48 | |
| Roosevelt/Central Ave | Eastbound | 9 | 21 | 10 | 10 | 50 | 103 |
| Roosevelt/Central Ave | Westbound | 8 | 9 | 17 | 19 | 53 | |
| Van Buren/1st Ave | Eastbound | 23 | 24 | 43 | 21 | 111 | 200 |



| | | O2O Surveys Collected | | | | | | |
|---------------------------|-----------|---------------------------|--------------------------|---------------------------|-------------------------|--------------------|-------------------|--|
| Rail Station | Direction | AM PEAK 6AM- 8:59AM | MIDDAY 9AM- 2:59PM | PM PEAK 3PM- 5:59PM | NIGHT 6PM- 5:59AM | Direction TOTAL | Station TOTALS | |
| Van Buren/Central Ave | Westbound | 18 | 22 | 27 | 22 | 89 | | |
| Jefferson/1st Ave | Eastbound | 11 | 29 | 26 | 18 | 84 | 168 | |
| Washington/Central Ave | Westbound | 4 | 24 | 35 | 21 | 84 | | |
| 3rd St/Jefferson | Eastbound | 14 | 56 | 80 | 58 | 208 | 327 | |
| 3rd St/Washington | Westbound | 9 | 14 | 33 | 63 | 119 | | |
| 12th St/Jefferson | Eastbound | 16 | 16 | 11 | 11 | 54 | 112 | |
| 12th St/Washington | Westbound | 12 | 13 | 16 | 17 | 58 | | |
| 24th St/Jefferson | Eastbound | 14 | 21 | 17 | 9 | 61 | 118 | |
| 24th St/Washington | Westbound | 9 | 19 | 16 | 13 | 57 | | |
| 38th St/Washington | Eastbound | 7 | 17 | 6 | 2 | 32 | 81 | |
| 38th St/Washington | Westbound | 12 | 13 | 15 | 9 | 49 | | |
| 44th St/Washington | Eastbound | 25 | 20 | 23 | 35 | 103 | 216 | |
| 44th St/Washington | Westbound | 11 | 23 | 30 | 49 | 113 | | |
| 50th/Washington | Eastbound | 10 | 7 | 5 | 3 | 25 | 64 | |
| 50th/Washington | Westbound | 13 | 10 | 13 | 3 | 39 | | |
| Priest Dr/Washington St | Eastbound | 12 | 8 | 13 | 4 | 37 | 104 | |
| Priest Dr/Washington St | Westbound | 8 | 16 | 23 | 20 | 67 | | |
| Center Pkwy/Washington St | Eastbound | 8 | 4 | 7 | 5 | 24 | 66 | |
| Center Pkwy/Washington St | Westbound | 3 | 11 | 18 | 10 | 42 | | |
| Mill Ave/Third St | Eastbound | 6 | 7 | 23 | 20 | 56 | 192 | |
| Mill Ave/Third St | Westbound | 14 | 41 | 39 | 42 | 136 | | |
| Veterans Way/College Ave | Eastbound | 10 | 13 | 25 | 16 | 64 | 187 | |
| Veterans Way/College Ave | Westbound | 22 | 22 | 53 | 26 | 123 | | |
| University Dr/Rural Rd | Eastbound | 18 | 29 | 55 | 46 | 148 | 288 | |
| University Dr/Rural Rd | Westbound | 24 | 41 | 44 | 31 | 140 | | |
| Dorsey Ln/Apache Blvd | Eastbound | 25 | 28 | 12 | 6 | 71 | 179 | |
| Dorsey Ln/Apache Blvd | Westbound | 33 | 45 | 22 | 8 | 108 | | |
| McClintock Dr/Apache Blvd | Eastbound | 14 | 12 | 18 | 8 | 52 | 206 | |
| McClintock Dr/Apache Blvd | Westbound | 48 | 55 | 29 | 22 | 154 | | |
| Smith-Martin/Apache Blvd | Eastbound | 8 | 7 | 7 | 9 | 31 | 91 | |
| Smith-Martin/Apache Blvd | Westbound | 12 | 19 | 17 | 12 | 60 | | |



| | | O2O Surveys Collected | | | | | |
|-------------------------|------------|---------------------------|--------------------------|---------------------------|-------------------------|--------------------|-------------------|
| Rail Station | Direction | AM PEAK 6AM- 8:59AM | MIDDAY 9AM- 2:59PM | PM PEAK 3PM- 5:59PM | NIGHT 6PM- 5:59AM | Direction TOTAL | Station TOTALS |
| Price-101/Apache Blvd | Eastbound | 11 | 5 | 7 | 5 | 28 | 129 |
| Price-101/Apache Blvd | Westbound | 42 | 29 | 11 | 19 | 101 | |
| Sycamore/Main St | Eastbound | 7 | 22 | 14 | 6 | 49 | 162 |
| Sycamore/Main St | Westbound | 22 | 30 | 34 | 27 | 113 | |
| Alma School Rd/Main St | Eastbound | 6 | 18 | 10 | 8 | 42 | 148 |
| Alma School Rd/Main St | Westbound | 31 | 36 | 24 | 15 | 106 | |
| Country Club Dr/Main St | Eastbound | 4 | 13 | 8 | 3 | 28 | 130 |
| Country Club Dr/Main St | Westbound | 20 | 42 | 22 | 18 | 102 | |
| Center St/Main St | Eastbound | 1 | 9 | 3 | 8 | 21 | 72 |
| Center St/Main St | Westbound | 5 | 24 | 10 | 12 | 51 | |
| Mesa Dr/Main St | Eastbound | 2 | 8 | 1 | 3 | 14 | 141 |
| Mesa Dr/Main St | Westbound | 30 | 40 | 31 | 26 | 127 | |
| Stapley Dr/Main St | Eastbound | 6 | 6 | 3 | 1 | 16 | 89 |
| Stapley Dr/Main St | Westbound | 18 | 34 | 15 | 6 | 73 | |
| Gilbert Rd/Main St | Eastbound | 0 | 0 | 0 | 0 | 0 | 326 |
| GRAND TOTA | L FOR RAIL | 1199 | 1977 | 1599 | 1410 | | 6185 |

CHAPTER 6: MONITORING TRANSIT SERVICE

SECTION 6.1 OVERVIEW OF MONITORING TRANSIT SERVICE

The FTA requires transit providers to monitor the performance of their transit system relative to their system-wide service standards and service policies. The City of Phoenix regularly monitors its bus services and the siting of transit amenities objectively to identify any potential adverse, disproportionately high, or disparate impacts on minority populations. in accordance with FTA requirements, the monitoring report will be used to provide suggested corrective actions for consideration, awareness, and approval by City Council.

The City of Phoenix's Title VI 2024 Monitoring Program is guided by FTA Circular 4702.1B, Chapter IV-9 and the City's System-Wide Standard and Policies.

The City has completed an evaluation of transit services based on the System-Wide Standards and Policies outlined in Chapter 4 of the program. This report aims to monitor compliance with these Standards and Policies for fixed-route services. Please refer to Section 6.2: 2024 Monitoring Report for details.

Section 6.2 City of Phoenix Title VI Service Monitoring Report

City of Phoenix

Title VI Service Monitoring Report

June 2024





| Contents Introduction | 3 |
|-------------------------------------------------|----|
| Phoenix Public Transit Service Overview | |
| Minority Route Designation | 6 |
| Service Standards Assessment | 8 |
| Vehicle Load Standard | 8 |
| Vehicle Headway Standard | 10 |
| Circulator Routes Not Meeting Headway Standards | 12 |
| On-Time Performance Standard | 13 |
| Service Availability Standard | 15 |
| Service Policy Assessment | 17 |
| Distribution of Transit Amenities | 17 |
| Seating Distribution Assessment | |
| Shelter Distribution Assessment | |
| Passenger Information Assessment | 19 |
| Escalators Distribution Assessment | 19 |
| Elevators Distribution Assessment | 19 |
| Waste Receptacles Distribution Assessment | 19 |
| Vehicle Assignment Policy | 20 |
| Vehicle Assignment Assessment | 20 |



Introduction

The purpose of this document is to report the results of the City of Phoenix Public Transit Department Title VI Service Monitoring Program. This program was undertaken in 2024 to identify disparities in the level and quality of City of Phoenix Public Transit Department operated transit service provided to different demographic groups, in particular minority populations. This report also reviews the siting of transit amenities provided to different demographic groups in the City of Phoenix.

Title VI of the Civil Rights Acts of 1964 prohibits discrimination on the basis of race, color, or national origin in programs and activities receiving federal financial assistance. Federal Transit Administration (FTA) Title VI guidelines require the City of Phoenix to conduct service monitoring at least once every three years to compare the level and quality of service provided to predominantly minority areas with service provided in other areas. This purpose of this evaluation is to ensure that service and policy changes result in equitable service.

This report will evaluate bus services and the siting of transit amenities in an objective manner to identify the potential for adverse, disproportionately high, or disparate impacts to minority populations. Per FTA requirements, this report will be utilized to provide suggested corrective actions for consideration, awareness and approval by the City of Phoenix Public Transit Department Director and the City of Phoenix Council.

The following Title VI service and amenity analysis addresses each of the program monitoring requirements set forth by the FTA by comparing the level and quality of service provided to predominantly minority areas with service provided in other areas to ensure that the end result of policies and decision-making reflects equitable service.

Service distribution and service performance are assessed separately. System performance is measured and evaluated against set standards. Service distribution is treated as a relative measure. Instead of standards, the proximity of service to populations is compared to assure that there is equal or more service available to minority populations.

<u>Guidelines:</u> The City of Phoenix Title VI Service Monitoring Program is guided by FTA Circular 4702.1B, Chapters 4-9, and the City of Phoenix Title VI Program Chapter 4.

Per FTA Circular 4702.1B Chapter IV guidance, providers of public transportation that operate 50 or more fixed route vehicles in peak service and are located in a UZA of 200,000 or more in population are required to monitor the performance of their transit system relative to their system-wide service standards and service policies using the following method:



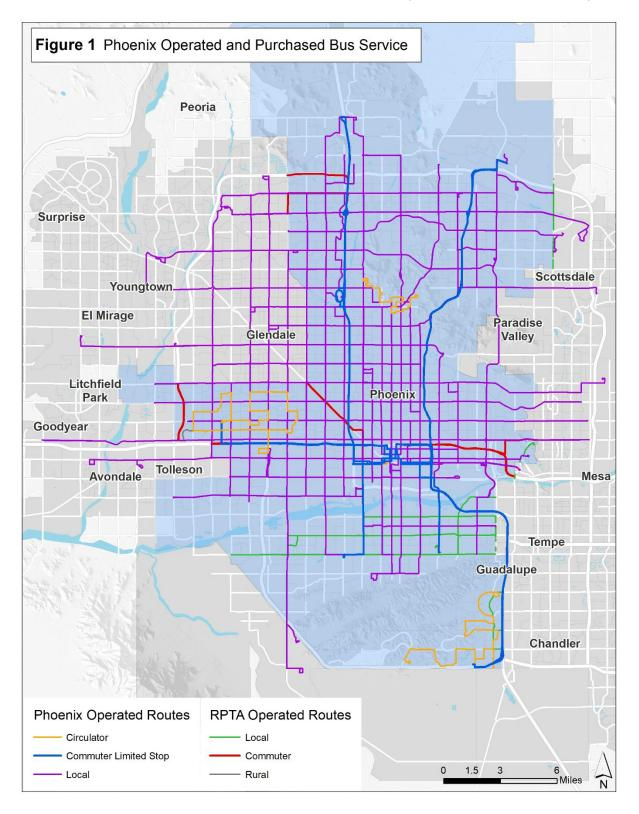
- 1. Select a sample of minority and non-minority routes from all modes of service provided. The sample shall include routes that provide service to predominantly minority areas and non-minority areas.
- 2. Assess the performance of each minority and non-minority route in the sample for each of the transit provider's service standards and service policies.
- 3. Compare the transit service observed in the assessment to the transit provider's established service policies and standards.
- 4. Analyze any route that exceeds or fails to meet the standard or policy, depending on the metric measured to determine why the discrepancies exist, and take steps to reduce the potential effects.
- 5. Evaluate their transit amenities policy to ensure amenities are being distributed throughout the transit system in an equitable manner.
- 6. Develop a policy or procedure to determine whether disparate impacts exist on the basis of race, color, or national origin, and apply that policy or procedure to the results of the monitoring activities.
- 7. Brief and obtain approval from the transit providers' policy-making officials regarding the results of the monitoring program.
- 8. Submit the results of the monitoring program as well as documentation to verify the policy board's or governing entity's consideration, awareness, and approval of the monitoring results to FTA every three years as part of the Title VI program.
- 9. Monitoring shall be conducted, at a minimum, once every three years.

Phoenix Public Transit Service Overview

<u>Current Bus Service</u>: The City of Phoenix operates thirty-nine local, four circulators and six Commuter routes. Some of these services extend into ten neighboring jurisdictions. In addition, the City of Phoenix also purchases the service of eleven local and fourteen express routes from Valley Metro. Phoenix purchased routes will be included in the service availability analysis. These route's performance and service standard adherence will be monitored by the Regional Public Transit Authority (RPTA). For standards, policies, and the monitoring of those services operated by Glendale, Scottsdale, and RPTA, please refer to their Title VI program. *Figure 1: Phoenix Operated and Purchased Bus Service* illustrates the routes assessed in this report.



2024 Title VI Service Monitoring Report City of Phoenix Public Transit Department





Minority Route Designation

FTA defined a minority transit route as a route in which at least one-third of the revenue miles are located in a Census block, Census block group, or traffic analysis zone where the percentage minority population exceeds the percentage minority population in the service area. FTA allows transit provider to supplement the minority route designation with ridership data. For example, a commuter bus that picks up passengers in generally non-minority area and then travels through predominantly minority neighborhoods but does not pick up passengers who live closer to downtown might be more appropriately classified as a non-minority route, even if one-third of the route mileage is located in predominantly minority Census blocks or block groups.

For the purpose of the City of Phoenix Title VI Monitoring Program, the following methodologies are used to define minority routes:

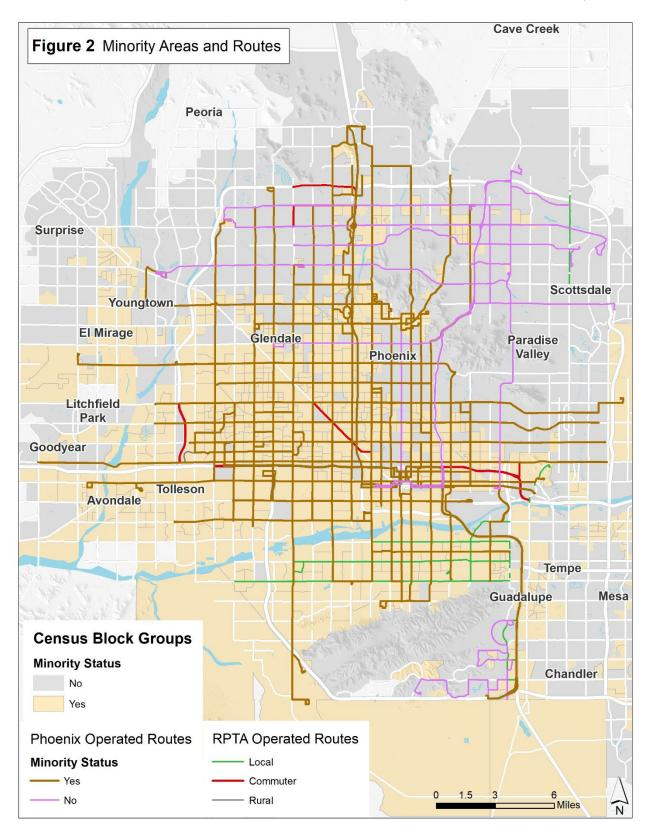
<u>Local and Circulator Routes</u>: At least one-third of the revenue miles are located in a Census block group where the percentage minority population exceeds the percentage minority population in the service area. According to the 2022 American Community Survey, the region's local transit network service area minority population is at 52.75%.

<u>Commuter, RAPID, and Limited Stop Routes:</u> At least one-third of the revenue miles are located in a Census block group where the percentage minority population exceeds the percentage minority population in the service area. According to the 2022 American Community Survey, the region's commuter transit network service area minority population is at 49.21%.

<u>Service Area Minority Population</u>: The most recent American Community Survey estimates shows the Valley Metro's service area having 50.24% of the population as minority. Minority census block groups and minority routes designations are indicated in *Figure 2: Minority Areas and Routes* and *Table 1: Minority Routes*



2024 Title VI Service Monitoring Report City of Phoenix Public Transit Department





2024 Title VI Service Monitoring Report City of Phoenix Public Transit Department

| Route | Route Type | Minority Status | Route | Route Type | Minority Status |
|-------|------------|-----------------|-------|------------------|-----------------|
| 0 | Local | No | 59 | Local | Yes |
| 0A | Local | Yes | 60 | Local | Yes |
| 1 | Local | Yes | 67 | Local | Yes |
| 3 | Local | Yes | 70 | Local | Yes |
| 7 | Local | Yes | 75 | Local | Yes |
| 8 | Local | Yes | 80 | Local | No |
| 10 | Local | Yes | 83 | Local | Yes |
| 12 | Local | Yes | 90 | Local | Yes |
| 13 | Local | Yes | 106 | Local | Yes |
| 15 | Local | Yes | 122 | Local | Yes |
| 16 | Local | Yes | 138 | Local | No |
| 17 | Local | Yes | 154 | Local | No |
| 19 | Local | Yes | 170 | Local | No |
| 27 | Local | Yes | 186 | Local | No |
| 28 | Local | Yes | ALEX | Circulator | No |
| 29 | Local | Yes | DASH | Circulator | Yes |
| 32 | Local | Yes | MARY | Circulator | Yes |
| 35 | Local | Yes | SMRT | Circulator | Yes |
| 39 | Local | No | 110E | Commuter Express | Yes |
| 41 | Local | Yes | 110W | Commuter Express | Yes |
| 43 | Local | Yes | 117 | Commuter Express | Yes |
| 44 | Local | No | SME | Commuter Express | Yes |
| 50 | Local | Yes | SMW | Commuter Express | Yes |
| 51 | Local | Yes | SR51 | Commuter Express | No |
| 52 | Local | Yes | | | |

Table 1: Minority Routes

Service Standards Assessment

Vehicle Load Standard

All Phoenix operated between January 2024 and April 2024 met the vehicle load standard by route. *Table 3*: *Vehicle Load Standards* summarized peak and off-peak vehicle load by route:



Table 3: Vehicle Load Standards

Local

| Route | Route Type | Minority Status | Peak Load, Standard: 1.25 | Off-Peak Load, Standard 1.25 |
|-------|------------|-----------------|---------------------------|------------------------------|
| 0 | Local | No | 0.34 | 0.38 |
| 0A | Local | Yes | 0.57 | 0.44 |
| 1 | Local | Yes | 0.19 | 0.27 |
| 3 | Local | Yes | 0.85 | 0.90 |
| 7 | Local | Yes | 0.88 | 0.83 |
| 8 | Local | Yes | 0.78 | 0.64 |
| 10 | Local | Yes | 0.29 | 0.33 |
| 12 | Local | Yes | 0.72 | 0.85 |
| 13 | Local | Yes | 0.56 | 0.50 |
| 15 | Local | Yes | 0.51 | 0.50 |
| 16 | Local | Yes | 0.77 | 0.69 |
| 17 | Local | Yes | 0.95 | 0.79 |
| 19 | Local | Yes | 0.89 | 1.07 |
| 27 | Local | Yes | 0.60 | 0.64 |
| 28 | Local | Yes | 0.34 | 0.25 |
| 29 | Local | Yes | 0.78 | 1.04 |
| 32 | Local | Yes | 0.75 | 0.47 |
| 35 | Local | Yes | 1.08 | 1.06 |
| 39 | Local | No | 0.13 | 0.18 |
| 41 | Local | Yes | 0.78 | 0.82 |
| 43 | Local | Yes | 0.76 | 0.89 |
| 44 | Local | No | 0.59 | 0.65 |
| 50 | Local | Yes | 0.85 | 1.16 |
| 51 | Local | Yes | 0.73 | 0.95 |
| 52 | Local | Yes | 0.49 | 0.61 |
| 59 | Local | Yes | 0.66 | 0.80 |
| 60 | Local | Yes | 0.87 | 0.81 |
| 67 | Local | Yes | 0.63 | 0.59 |
| 70 | Local | Yes | 0.81 | 0.92 |
| 75 | Local | Yes | 0.47 | 0.45 |
| 80 | Local | No | 0.64 | 0.55 |
| 83 | Local | Yes | 0.39 | 0.40 |
| 90 | Local | Yes | 0.58 | 0.50 |
| 106 | Local | Yes | 0.51 | 0.65 |
| 122 | Local | Yes | 0.24 | 0.22 |
| 138 | Local | No | 0.39 | 0.40 |
| 154 | Local | No | 0.76 | 0.57 |
| 170 | Local | No | 0.94 | 0.81 |
| 186 | Local | No | 0.40 | 0.52 |



Circulators

| Route | Route Type | Minority Status | Peak Load, Standard: 1.25 | Off-Peak Load, Standard 1.25 |
|-------|------------|-----------------|---------------------------|------------------------------|
| ALEX | Circulator | No | 0.47 | 0.39 |
| DASH | Circulator | Yes | 0.30 | 0.33 |
| MARY | Circulator | Yes | 0.30 | 0.25 |
| SMRT | Circulator | Yes | 0.78 | 0.57 |

Commuter Express

| Route | Route Type | Minority Status | Peak 1.25 | Load, | Standard: | Off-Peak Load, Standard 1.25 |
|-------|------------------|--------------------|--------------|-------|-----------|---------------------------------|
| 110E | Commuter Express | Yes | | | 0.35 | N/A |
| 110W | Commuter Express | Yes | | | 0.45 | N/A |
| 117 | Commuter Express | Yes | | | 0.42 | N/A |
| SME | Commuter Express | Yes | | | 0.08 | N/A |
| SMW | Commuter Express | Yes | | | 0.11 | N/A |
| SR51 | Commuter Express | No | | | 0.36 | N/A |

To determine whether disparate impacts exist on the basis of race, color, or national origin on vehicle load standards, Phoenix will compare the number of minority routes not meeting the standards to number of non-minority routes not meeting the vehicle load standards. If the number of minority routes not meeting the standard is higher than number of non-minority routes not meeting the standard, disparate impacts exists, and corrective actions should be explored.

On vehicle load standards, all minority and non-minority routes meet the standard. No disparate impact exists on vehicle load standard.

Vehicle Headway Standard

The City of Phoenix Vehicle Headway Standards are based on the region's Transit Standards and Performance Measures (TSPM). These are standards and performance measures the region agreed to for services operating under the brand Valley Metro. *Table 4*: *Route Headway Standards* summarizes headway standard adherence by route.



Table 4: Route Headway Standards

| Route | Route Type | Minority Status | Minimum Headway Standard | April 2024 Minimum Headway | Meets Standard? |
|-------|------------|--------------------|-----------------------------|----------------------------------|--------------------|
| 0 | Local | No | 30 minutes | 30 minutes | Yes |
| 0A | Local | Yes | 30 minutes | 30 minutes | Yes |
| 1 | Local | Yes | 30 minutes | 30 minutes | Yes |
| 3 | Local | Yes | 30 minutes | 30 minutes | Yes |
| 7 | Local | Yes | 30 minutes | 30 minutes | Yes |
| 8 | Local | Yes | 30 minutes | 30 minutes | Yes |
| 10 | Local | Yes | 30 minutes | 30 minutes | Yes |
| 12 | Local | Yes | 30 minutes | 30 minutes | Yes |
| 13 | Local | Yes | 30 minutes | 30 minutes | Yes |
| 15 | Local | Yes | 30 minutes | 30 minutes | Yes |
| 16 | Local | Yes | 30 minutes | 30 minutes | Yes |
| 17 | Local | Yes | 30 minutes | 30 minutes | Yes |
| 19 | Local | Yes | 30 minutes | 30 minutes | Yes |
| 27 | Local | Yes | 30 minutes | 30 minutes | Yes |
| 28 | Local | Yes | 30 minutes | 30 minutes | Yes |
| 29 | Local | Yes | 30 minutes | 30 minutes | Yes |
| 32 | Local | Yes | 30 minutes | 30 minutes | Yes |
| 35 | Local | Yes | 30 minutes | 30 minutes | Yes |
| 39 | Local | No | 30 minutes | 30 minutes | Yes |
| 41 | Local | Yes | 30 minutes | 30 minutes | Yes |
| 43 | Local | Yes | 30 minutes | 30 minutes | Yes |
| 44 | Local | No | 30 minutes | 30 minutes | Yes |
| 50 | Local | Yes | 30 minutes | 30 minutes | Yes |
| 51 | Local | Yes | 30 minutes | 30 minutes | Yes |
| 52 | Local | Yes | 30 minutes | 30 minutes | Yes |
| 59 | Local | Yes | 30 minutes | 30 minutes | Yes |
| 60 | Local | Yes | 30 minutes | 30 minutes | Yes |
| 67 | Local | Yes | 30 minutes | 30 minutes | Yes |
| 70 | Local | Yes | 30 minutes | 30 minutes | Yes |
| 75 | Local | Yes | 30 minutes | 30 minutes | Yes |
| 80 | Local | No | 30 minutes | 30 minutes | Yes |
| 83 | Local | Yes | 30 minutes | 30 minutes | Yes |
| 90 | Local | Yes | 30 minutes | 30 minutes | Yes |
| 106 | Local | Yes | 30 minutes | 30 minutes | Yes |
| 122 | Local | Yes | 30 minutes | 30 minutes | Yes |
| 138 | Local | No | 30 minutes | 30 minutes | Yes |



| 154 | Local | No | 30 minutes | 30 minutes | Yes |
|------|------------------|-----|---------------------------|-----------------------------|-----|
| 170 | Local | No | 30 minutes | 30 minutes | Yes |
| 186 | Local | No | 30 minutes | 30 minutes | Yes |
| ALEX | Circulator | No | 30 minutes | 60 minutes | NO |
| DASH | Circulator | Yes | 30 minutes | 12 minutes | Yes |
| MARY | Circulator | Yes | 30 minutes | 60 minutes | NO |
| SMRT | Circulator | Yes | 30 minutes | 35 minutes | NO |
| 110E | Commuter Express | Yes | 4 trips AM/ 4 trips PM | 11 trips AM/ 11 trips PM | Yes |
| 110W | Commuter Express | Yes | 4 trips AM/ 4 trips PM | 10 trips AM/ 10 trips PM | Yes |
| 117 | Commuter Express | Yes | 4 trips AM/ 4 trips PM | 22 trips AM/ 22 trips PM | Yes |
| SME | Commuter Express | Yes | 4 trips AM/ 4 trips PM | 4 trips AM/ 4 trips PM | Yes |
| SMW | Commuter Express | Yes | 4 trips AM/ 4 trips PM | 4 trips AM/ 4 trips PM | Yes |
| SR51 | Commuter Express | No | 4 trips AM/ 4 trips PM | 11 trips AM/ 12 trips PM | Yes |

Based on April 2024 service levels, all Phoenix operated local routes meet the minimum headway standard of every 30 minutes, three circulator routes (ALEX, SMART, and MARY) do not meet the headway standard, and all Commuter Express routes meet the minimum headway standard of 4 AM trips and 4 PM trips.

To determine whether disparate impacts exist on the basis of race, color, or national origin on route headway standards, Phoenix will compare the number of minority routes not meeting the standards to number of non-minority routes not meeting the vehicle load standards. If the number of minority routes not meeting the standard is higher than number of non-minority routes not meeting the standard, disparate impacts exists, and corrective actions should be explored.

On route headway standards, no disparate impact exists on local routes or commuter routes since all routes meet the standard. Disparate impacts are found on Circulator routes with two minority routes not meeting standard and one non-minority route not meeting standard.

Circulator Routes Not Meeting Headway Standards

Among three Circulator routes not meeting headway standards, two are minority routes.



In 2010, circulator services were reduced to every 60 minutes in Phoenix as a result of reduced funding. In the 2018 City of Phoenix Title VI Monitoring Program, Phoenix set a goal to improve all circulators routes in Phoenix to operate at least every 30 minutes by 2023. While this continues to be Phoenix's goal, due to recent declines in transit demand, the implementation date may be pushed back slightly while Phoenix and the region work on restoring all services reduced in response to the pandemic.

On-Time Performance Standard

The City of Phoenix on-time performance for fixed route bus service is calculated by obtaining departure times at all designated time points along a route; this includes published time points contained within a route schedule. For the region's bus services, a bus is considered on time if it arrives at a time point no more than one minute before the scheduled time and departs no more than five minutes and fifty-nine seconds past the scheduled time. A bus is considered early if it departs at a time point one or more minutes before the scheduled time, and late if it departs a time point six or more minutes past the scheduled time.

The City of Phoenix On-Time Performance Standard for fixed route transit service operated is 85% for local bus, express bus, and circulators. *Table 5*: *Route On-Time Performance Standards* summarizes on-time standard adherence by route.

| Route | Route Type | Minority Status | OTP Standard | April 2024 OTP | Meets Standard? |
|-------|------------|-----------------|--------------|----------------|-----------------|
| 0 | Local | No | 85% | 81% | NO |
| 0A | Local | Yes | 85% | 66% | NO |
| 1 | Local | Yes | 85% | 75% | NO |
| 3 | Local | Yes | 85% | 70% | NO |
| 7 | Local | Yes | 85% | 65% | NO |
| 8 | Local | Yes | 85% | 62% | NO |
| 10 | Local | Yes | 85% | 79% | NO |
| 12 | Local | Yes | 85% | 77% | NO |
| 13 | Local | Yes | 85% | 74% | NO |
| 15 | Local | Yes | 85% | 82% | NO |
| 16 | Local | Yes | 85% | 70% | NO |
| 17 | Local | Yes | 85% | 64% | NO |
| 19 | Local | Yes | 85% | 70% | NO |
| 27 | Local | Yes | 85% | 65% | NO |
| 28 | Local | Yes | 85% | 83% | NO |
| 29 | Local | Yes | 85% | 73% | NO |
| 32 | Local | Yes | 85% | 63% | NO |
| 35 | Local | Yes | 85% | 70% | NO |

Table 5: Route On-Time Performance Standards



2024 Title VI Service Monitoring Report City of Phoenix Public Transit Department

| 39 | Local | No | 85% | 86% | Yes |
|------|------------------|-----|-----|-----|-----|
| 41 | Local | Yes | 85% | 71% | NO |
| 43 | Local | Yes | 85% | 71% | NO |
| 44 | Local | No | 85% | 77% | NO |
| 50 | Local | Yes | 85% | 60% | NO |
| 51 | Local | Yes | 85% | 60% | NO |
| 52 | Local | Yes | 85% | 84% | NO |
| 59 | Local | Yes | 85% | 69% | NO |
| 60 | Local | Yes | 85% | 65% | NO |
| 67 | Local | Yes | 85% | 72% | NO |
| 70 | Local | Yes | 85% | 67% | NO |
| 75 | Local | Yes | 85% | 74% | NO |
| 80 | Local | No | 85% | 75% | NO |
| 83 | Local | Yes | 85% | 71% | NO |
| 90 | Local | Yes | 85% | 78% | NO |
| 106 | Local | Yes | 85% | 77% | NO |
| 122 | Local | Yes | 85% | 76% | NO |
| 138 | Local | No | 85% | 71% | NO |
| 154 | Local | No | 85% | 77% | NO |
| 170 | Local | No | 85% | 74% | NO |
| 186 | Local | No | 85% | 76% | NO |
| ALEX | Circulator | No | 85% | 71% | NO |
| DASH | Circulator | Yes | 85% | 94% | Yes |
| MARY | Circulator | Yes | 85% | 70% | NO |
| SMRT | Circulator | Yes | 85% | 78% | NO |
| 110E | Commuter Express | Yes | 85% | 94% | Yes |
| 110W | Commuter Express | Yes | 85% | 91% | Yes |
| 117 | Commuter Express | Yes | 85% | 84% | NO |
| SME | Commuter Express | Yes | 85% | 91% | Yes |
| SMW | Commuter Express | Yes | 85% | 70% | NO |
| SR51 | Commuter Express | No | 85% | 91% | Yes |

The on-time Performance (OTP) measurements were based on Phoenix-operated service between January 2024 and April 2024. The result indicates only one local route (39), one circulator route (DASH), and four commuter express routes (I10E, I10W, SME, and SR51) in Phoenix meets the OTP target of 85%.

The City of Phoenix previously used the Orbital Services CAD/AVL system to monitor and track buses, focusing on arrival times at time points to measure and calculate On-Time Performance (OTP). Since the Clever Devices CAD/AVL system was installed in June



2020, OTP is now calculated based on departure times from these time points. Given the shift from arrival-based to departure-based OTP metrics, a thorough analysis of the OTP data from the new Clever Devices system was conducted.

The department has now had the opportunity to review two years of system performance data from the Clever Devices CAD/AVL system. This review helped assess the accuracy and reliability of the OTP measurements under the new departure-based system compared to the previous arrival-based system. The performance standard for the transit system has been set at 85% for both fixed routes and RAPID bus services.

The City of Phoenix Public Transit Department is collaborating with contractors to improve our OTP. Over the past few months, the contractor has steadily progressed and hired a Subject Matter Expert to oversee OTP. As a result, the average OTP has increased from 71.10% in February 2024 to 76.11% in April 2024.

Service Availability Standard

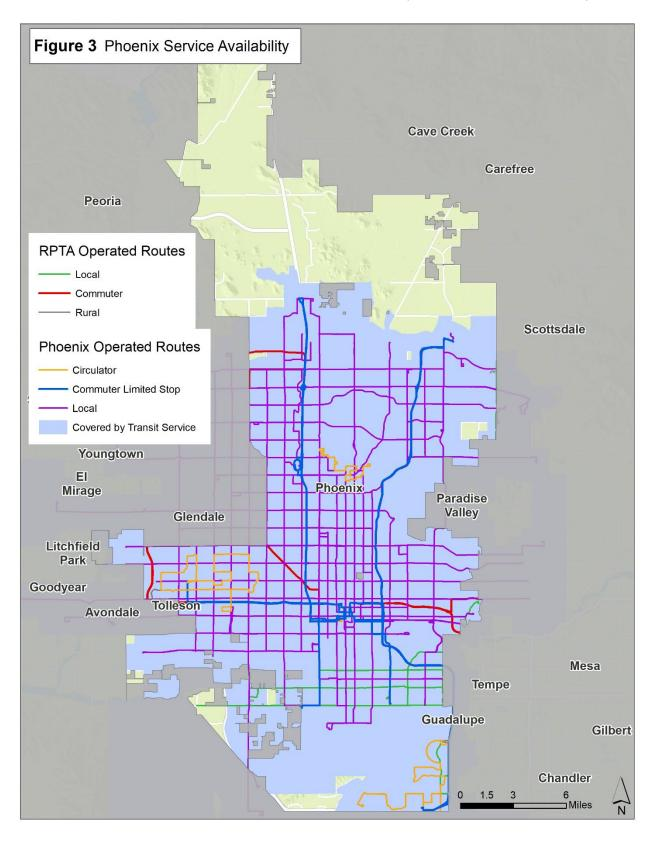
Service availability is a general measure of the distribution of routes within a transit provider's service area. The City of Phoenix's Service Availability Standard is that at least 75% of the City of Phoenix population shall reside in census block groups within one-half mile of fixed route service.

The April 2024 transit service in Phoenix are estimated to cover approximately 90% of all residents in Phoenix.

Figure 3: Phoenix Transit Coverage illustrates Census block groups within one-half mile of existing transit service in Phoenix.



2024 Title VI Service Monitoring Report City of Phoenix Public Transit Department





To determine whether disparate impacts exist on the basis of race, color, or national origin on service availability standards, Phoenix will compare the percentage of minority population reside within one-half mile of transit service to the percentage of non-minority population reside within one-half mile of transit service. If the percentage of minority population reside within one-half mile of transit service is lower than the percentage of non-minority population, disparate impacts exists, and corrective actions needs to be taken. **Table 6**: **Service Availability Summary** summarizes service availability between minority and non-minority populations.

| | anniary | | |
|----------------------------|------------------|-----------|--------------|
| Transit Coverage | Total Population | Minority | Non-Minority |
| Phoenix Total | 1,752,696 | 1,003,871 | 748,825 |
| Covered by Phoenix Transit | 1,570,738 | 946,549 | 624,189 |
| Percent Covered | 90% | 94% | 83% |

Table 6: Service Availability Summary

According to Table 6, 94% of minority population in Phoenix are covered by transit service compared to 83% of non-minority population. With a higher percentage of minority population covered by transit service, no disparate impacts are found on service availability.

Service Policy Assessment

Distribution of Transit Amenities

To determine whether disparate impacts exist on the basis of race, color, or national origin on service availability standards, Phoenix will compare the percentage of bus stops in minority areas with transit amenities to bus stops in non-minority areas in Phoenix. If the percentage of bus stops in minority areas without transit amenities are lower than that of non-minority area bus stops, disparate impacts are found, and corrective actions needs to be taken. **Table 7: Transit Amenities Policy** summarizes transit amenities policy for Phoenix.

| Table 7. Transit Amenities Folicy | | | | | |
|-----------------------------------|------------------------------|-----------------------------------------|--|--|--|
| | Type of Transit Stops | | | | |
| Transit Amenities | Transit Centers | Bus Stops | | | |
| Seating | Provided | Optional- Provided based on ridership | | | |
| Shelters | Provided | Optional- Provided based on ridership | | | |
| Passenger | Provided- System Maps, | Provided- Bus stop Sign, Stop ID | | | |
| Information | Route Identifier, Stop ID | | | | |
| Escalators | Provides escalators and/or | Provides escalators and/or elevators at | | | |
| | elevators at stations not at | stations not at grade | | | |
| | grade | | | | |

Table 7: Transit Amenities Policy



| Elevators | Provides | escalators | and/or | Provides escalators and/or elevators at |
|-------------------|-----------|-------------|--------|-----------------------------------------|
| | elevators | at stations | not at | stations not at grade |
| | grade | | | |
| Waste Receptacles | Provided | | | Optional-Provided based on ridership |

Seating Distribution Assessment

Seating is a standard amenity Phoenix provides at transit centers and park and rides. The number of seating provided is determined by the ridership of the transit center. At bus stops, seating is an optional amenity where higher ridership stops will be prioritized to have seating available. *Table 8: Seating Distribution* summarized seating distribution throughout Phoenix.

Table 8: Seating Distribution

| Minority Status | All Bus Stops | Bus Stop with Seating | Percentage of Stops With Seating |
|--------------------|---------------|-----------------------|-------------------------------------|
| Minority Bus Stops | 2,358 | 1,936 | 82% |
| Non-Minority Bus | | | |
| Stops | 1,744 | 1,385 | 79% |
| Total | 4,102 | 3,321 | 81% |

82% of minority bus stops in Phoenix are equipped with seating compared to 79% of nonminority bus stops. With higher percentage of minority bus stops having seats available to passengers, no disparate impact is present in seating distribution.

Shelter Distribution Assessment

Shelters or shade structures are a standard amenity Phoenix provides at transit centers and park and rides. The number of shelters or shade structures provided are determined by the ridership of the transit center. At bus stops, shelters/shade structures are an optional amenity where higher ridership stops will be prioritized to have shelter/shade structure available. *Table 9: Shelter Distribution* summarized shelter distribution throughout Phoenix.

Table 9: Shelter Distribution

| Minority Status | All Bus Stops | | th Percentage of Stops With Shelters |
|------------------------|---------------|-------|-----------------------------------------|
| Minority Bus Stops | 2,358 | 1,850 | 78% |
| Non-Minority Bus Stops | 1,702 | 1,262 | 74% |
| Total | 4,060 | 3,112 | 77% |

78% of minority bus stops in Phoenix are equipped with shelter compared to 74% of nonminority bus stops. With higher percentage of minority bus stops having shelters available to passengers, no disparate impact is present in shelter distribution.



Passenger Information Assessment

Phoenix provide route maps and schedules at transit centers and park and rides. In Downtown Phoenix, select bus stops with high ridership and served by multiple routes have displays that provide transit information such as routes servicing the stop and the scheduled arrival time.

To evaluate if there are disparate impacts on passenger information distribution, the percentage of transit centers and park and rides located in the minority area will be compared to transit centers and park and rides located in the non-minority area. *Table 10: Transit Centers and Park and Rides Distribution* summarized their distribution throughout Phoenix.

| Location | Minority Areas | Non-Minority Areas | Percentage in Minority Areas |
|-----------------|----------------|--------------------|------------------------------|
| Transit Centers | 4 | 3 | 57% |
| Park and Rides | 11 | 7 | 61% |

Table 10: Transit Centers and Park and Rides Distribution

57% of transit centers and 61% of park and rides throughout Phoenix are located in minority areas. With more transit center located in minority area and the same amount of park and rides in minority and non-minority areas, there are no disparate impact on the distribution of passenger information throughout Phoenix.

Escalators Distribution Assessment

Phoenix does not have any transit centers or bus stops with escalators. Regional transit amenities may include escalators at stations not at grade. In 2024, Valley Metro Rail's Metro Pkwy Station located at the Thelda Williams Transit Center became the system's first elevated station. This elevated station is built with multiple escalators and elevators connecting passengers between at-grade bus stops and the elevated rail station.

Elevators Distribution Assessment

Phoenix does not have any transit centers or bus stops with elevators. Regional transit amenities may include escalators at stations not at grade. In 2024, Valley Metro Rail's Metro Pkwy Station located at the Thelda Williams Transit Center became the system's first elevated station. This elevated station is built with multiple escalators and elevators connecting passengers between at-grade bus stops and the elevated rail station.

Waste Receptacles Distribution Assessment

Waste receptacles are a standard feature Phoenix provides at transit centers. All bus stops with shelters would also have a waste receptacle. At higher ridership stops, there may be multiple waste receptacles provided. *Table 11: Waste Receptacles Distribution* summarized waste receptacles distribution throughout Phoenix.



| Minority Status | All Bus Stops | Bus Stop with Waste Receptacles | Percentage of Bus Stop with Waste Receptacles |
|------------------------|------------------|------------------------------------|--------------------------------------------------|
| Minority Bus Stops | 2,358 | 1,936 | 82% |
| Non-Minority Bus Stops | 1,702 | 1,385 | 81% |
| Total | 4,060 | 3,321 | 82% |

Table 11: Waste Receptacles Distribution

82% of minority bus stops in Phoenix are equipped with waste receptacles compared to 81% of non-minority bus stops. With higher percentage of minority bus stops having waste receptacles available to passengers, no disparate impact is present in waste receptacle distribution.

Vehicle Assignment Policy

To ensure equitable assignment of vehicles, Phoenix's vehicle assignment policy is that the average age of vehicles by type assigned to predominantly minority routes should be approximately equal to the average age of vehicles assigned to other routes by type. For assessment purposes, average age of the fleet difference less than two years would be considered equal.

Vehicle Assignment Assessment

To evaluate vehicle assignment policy adherence, average age of vehicles assigned to each route as well as average age of vehicles assigned to each mode (Local, Circulator, Commuter Express) are calculated based on vehicle assignments between January 2024 and April 2024. *Table 12: Vehicle Assignment by Age* summarizes average of vehicle assigned by route in Phoenix.

| Route | Route Type | Minority Status | Average Age of Vehicle Assigned | Average Age of Vehicle Assigned by Mode | |
|-------|------------|--------------------|---------------------------------------|-----------------------------------------------|-----|
| 0 | Local | No | 3.8 | 5.7 | No |
| 0A | Local | Yes | 7.0 | 5.7 | Yes |
| 1 | Local | Yes | 7.1 | 5.7 | Yes |
| 3 | Local | Yes | 7.0 | 5.7 | Yes |
| 7 | Local | Yes | 5.4 | 5.7 | No |
| 8 | Local | Yes | 6.1 | 5.7 | Yes |
| 10 | Local | Yes | 7.1 | 5.7 | Yes |
| 12 | Local | Yes | 4.7 | 5.7 | No |
| 13 | Local | Yes | 7.3 | 5.7 | Yes |

Table 12: Vehicle Assignment by Age



2024 Title VI Service Monitoring Report City of Phoenix Public Transit Department

| 15 | Local | Yes | 7.1 | 5.7 | Yes |
|------|------------------|-----|-----|-----|-----|
| 16 | Local | Yes | 5.6 | 5.7 | No |
| 17 | Local | Yes | 7.2 | 5.7 | Yes |
| 19 | Local | Yes | 5.6 | 5.7 | No |
| 27 | Local | Yes | 6.0 | 5.7 | Yes |
| 28 | Local | Yes | 7.0 | 5.7 | Yes |
| 29 | Local | Yes | 7.0 | 5.7 | Yes |
| 32 | Local | Yes | 7.1 | 5.7 | Yes |
| 35 | Local | Yes | 5.2 | 5.7 | No |
| 39 | Local | No | 2.9 | 5.7 | No |
| 41 | Local | Yes | 7.1 | 5.7 | Yes |
| 43 | Local | Yes | 7.0 | 5.7 | Yes |
| 44 | Local | No | 4.0 | 5.7 | No |
| 50 | Local | Yes | 6.4 | 5.7 | Yes |
| 51 | Local | Yes | 7.9 | 5.7 | Yes |
| 52 | Local | Yes | 7.0 | 5.7 | Yes |
| 59 | Local | Yes | 7.7 | 5.7 | Yes |
| 60 | Local | Yes | 6.2 | 5.7 | Yes |
| 67 | Local | Yes | 7.8 | 5.7 | Yes |
| 70 | Local | Yes | 6.2 | 5.7 | Yes |
| 75 | Local | Yes | 7.7 | 5.7 | Yes |
| 80 | Local | No | 3.0 | 5.7 | No |
| 83 | Local | Yes | 8.0 | 5.7 | Yes |
| 90 | Local | Yes | 3.3 | 5.7 | No |
| 106 | Local | Yes | 3.3 | 5.7 | No |
| 122 | Local | Yes | 2.8 | 5.7 | No |
| 138 | Local | No | 2.9 | 5.7 | No |
| 154 | Local | No | 2.7 | 5.7 | No |
| 170 | Local | No | 3.0 | 5.7 | No |
| 186 | Local | No | 2.8 | 5.7 | No |
| ALEX | Circulator | No | 3.1 | 3.8 | No |
| DASH | Circulator | Yes | 7.6 | 3.8 | Yes |
| MARY | Circulator | Yes | 2.9 | 3.8 | No |
| SMRT | Circulator | Yes | 1.6 | 3.8 | No |
| 110E | Commuter Express | Yes | 5.4 | 5.8 | No |
| 110W | Commuter Express | Yes | 5.7 | 5.8 | No |
| 117 | Commuter Express | Yes | 5.5 | 5.8 | No |
| SME | Commuter Express | Yes | 5.6 | 5.8 | No |
| SMW | Commuter Express | Yes | 6.0 | 5.8 | Yes |
| SR51 | Commuter Express | No | 6.5 | 5.8 | Yes |



Table 13: Vehicle Assignment by Age by Route Type summarizes average of vehicle assigned by route type in Phoenix.

| Route Type | Local | Commuter Express | Circulator |
|----------------------------------------------|-------|------------------|------------|
| Minority routes | 6.39 | 5.64 | 4.06 |
| Non-Minority routes | 3.13 | 6.46 | 3.15 |
| Difference between Minority and non-Minority | 3.26 | -0.81 | 0.91 |

Table 13: Vehicle Assignment by Age by Route Type

Local Routes Vehicle Assignment

Average age of vehicles assigned to operate on minority local routes are 3.26 years more than non-minority local routes. With on average older vehicles operating on minority local routes versus non-minority local routes by more than 2 years, disparate impacts are found in local routes vehicles distribution.

The reason for the fleet distribution discrepancy is related to the fleet replacement schedule and the distribution of minority and non-minority routes in the city.

In Phoenix, more non-minority routes are in the northern part of the city. Due to North yard's proximity, more non-minority routes are operated out of the North yard.

The assessment of the vehicle assignments was conducted between January 2024 and April 2024. Prior to this period, Phoenix's North and South facility had on average an older fleet that was being replaced with newer vehicles. Since then, Phoenix's fleet replacement efforts have shifted to renew west facility's transit fleet. Between January 2024 and August 2024, 18 vehicles were replaced from the North facility and 34 vehicles were replaced from the West facility. We are also projecting more west vehicles being replaced in the coming months with an additional 25 vehicles scheduled for replacement by the Spring of 2025.

The fleet replacement efforts in 2024 have already shown its effectiveness in balancing newer fleet distribution. Between January and April 2024, average age of vehicles operated on north and south local routes is 5.13 years compared to 7.05 years out of the west facility, making west fleet distribution on average 1.92 years older than north and south fleet. In July and August 2024, the difference on average age of fleet distributed between the north/south facility and the west facility have reduced to 1.26 years.



Commuter Express Routes Vehicle Assignment

Average age of vehicles assigned to operate on minority commuter express routes are 0.81 years younger compared to non-minority commuter express routes. With on average younger vehicles operating on minority commuter routes versus non-minority commuter routes, no disparate impacts are found in commuter express routes vehicles distribution.

Circulator Routes Vehicle Assignment

Average age of vehicles assigned to operate on minority circulator routes are 0.91 years older than non-minority circulator routes. The difference in average age of vehicles operating on minority circulator routes versus non-minority circulator routes is less than 2 years. Disparate impacts are not found in circulator routes vehicles distribution.

CHAPTER 7: SERVICE AND FARE CHANGES

FTA Circular C 4702.1B requires transit providers that operate 50 or more fixed-route vehicles during peak service in a UZA with populations of 200,000 or more to prepare and submit service and fare equity policies, along with associated analyses.

SECTION 7.1 MAJOR SERVICE CHANGE POLICY OVERVIEW

The purpose of the Major Service Change and Service Equity Policy is to establish thresholds for identifying major service changes to transit services and to determine whether such changes will result in disparate impact based on race, color, or national origin. Additionally, the policy aims to assess whether potential service changes will have a disproportionately high or adverse effects on minority and/or low-income populations or riders.

SECTION 7.2 BASIS FOR MAJOR SERVICE CHANGE POLICY STANDARDS

Federal law requires the City of Phoenix and Valley Metro evaluate changes to transit services, as outlined in FTA Circular 4702.1B, effective October 1, 2012. To comply with 49 CFR Section 21.5(b)(a), 49 CFR Section 21.5(b)(7) and Appendix C to 49 CFR Part 21, recipients must develop procedures for analyzing all service changes (service equity analysis) that exceed the region's major service change threshold to determine whether the proposed service changes will have a discriminatory impact. This analysis must be conducted prior to the implementation of any service changes.

The purpose of conducting service change analyses prior to their implementation is to identify whether the proposed changes will have a disparate impact on minority populations and/or impose a disproportionate burden on low-income populations. The standard method for measuring disparate and disproportionate impacts involves comparing the proportion of persons in a protected class (minority and low-income—see definition below) with the proportion of persons not in these protected classes affected by the proposed service change.

Before analyzing service changes, all recipients must develop a Major Service Change Policy that specifies what constitutes a major service change, as only major service changes are subject to a service equity analysis. This policy sets the threshold for when a service change is considered a major change and therefore subject to analysis. Additionally, recipients must define potential adverse effects of major service changes and develop a Disparate Impact Policy and a Disproportionate Burden Policy. These policies establish thresholds for determining when adverse effects would result in a disparate impact on minority populations or riders and a disproportionate burden on lowincome populations or riders.

Valley Metro and the City of Phoenix have jointly developed a Major Service Change Policy, Disparate Impact Policy, and Disproportionate Burden Policy. These policies, along with the defined potential adverse effects, are discussed in the following sections pursuant to FTA Circular 4702.1B.

SECTION 7.3 MAJOR SERVICE CHANGE POLICY

The following criteria define what constitutes a major service change (unless otherwise noted under Exemptions) and will be evaluated in accordance with regulatory requirements set forth in FTA Circular 4702.1B:

Route-level Service Reduction or Elimination

- Reducing an existing route by more than 25 percent of weekday route revenue miles^{1, 2} or
- Reducing an existing route by more than 25 percent of Saturday route revenue miles; or
- Reducing an existing route by more than 25 percent of Sunday route revenue miles; or
- Reducing the number of route directional miles more than 25 percent^{1, 2} or
- A change in a route alignment resulting in a 25 percent or greater variance from the existing route alignment^{1,2}.

Route-level Expansion or Addition of a New Route

- Adding a new route; or
- Expansion of an existing route that increases weekday route revenue miles by more than 25 percent; or
- Expansion of an existing route that increases Sunday route revenue miles by more than 25 percent; or
- Expansion of an existing route that increases Sunday route revenue miles by more than 25 percent; or
- Expanding the number of route directional miles more than 25 percent; or
- A change in a route alignment resulting in a 25 percent^{1,2} or greater variance from the existing route alignment.

SECTION 7.4 MAJOR SERVICE CHANGE ADVERSE EFFECT

An adverse effect is defined as any reduction or addition in service, including but not limited to changes in the span of service, changes to the frequency of service, the addition of new routes, the elimination of routes or route segments, or the modification of routes or route segments.

¹ A change of 25 percent in weekly route revenue miles and/or route directional miles is the City of Phoenix threshold for determining whether a potential transit service change qualifies as a major service change (or "substantial" service change), according to the City of Phoenix resolution (1990). This percentage is generally an industry-wide percentage threshold used by peer transit systems throughout the United States. The City of Phoenix resolution also specifies that a public comment period will be initiated when a change in transit service of 25 percent or more is determined. Valley Metro has adopted the same thresholds.

² A change of 25 percent in Express/RAPID service route revenue miles and/or route directional miles does not apply to the portion of the routes that are on the freeway/highway because there are no stops or service. Only the portion of the routes that occurs on surface streets applies to the 25 percent threshold for a major service change.

SECTION 7.5 MAJOR SERVICE CHANGE DISPARATE IMPACT POLICY

When conducting a service change equity analysis, the following threshold will be used to determine if the adverse effects of a major service change will have a disparate impact on minority populations or riders:

Disparate Impact Policy

A disparate impact occurs when the difference in adverse impacts between minority ridership³ and/or population⁴ and non-minority ridership and/or population on the affected service is equal to or greater than five percent compared to the transit system's overall minority and non-minority ridership⁵ and/or population.

Finding a Disparate Impact

If Valley Metro or the City of Phoenix find that minority populations or riders experience disparate impact(s) from the proposed service change(s), steps will be taken to avoid, minimize or mitigate the impact(s). If the additional steps do not mitigate the potential disparate impact(s) on minority populations or riders, pursuant to FTA Circular 4702.1B, the proposed service change(s) may proceed only if Valley Metro or the City of Phoenix can show that:

- A substantial legitimate justification for the proposed major service change(s) exists, and
- There are no alternative(s) serving the same legitimate objectives that would have less disproportionate impact on minority populations or riders.

SECTION 7.6 MAJOR SERVICE CHANGE DISPROPORTIONATE BURDEN POLICY

When conducting a service change equity analysis, the following threshold will be used to determine if a service change would impose a disproportionate burden on low-income populations or riders:

Disproportionate Burden Policy

A disproportionate burden impact occurs When the difference in adverse impacts between low-income ridership³ and/or population⁴ and non-low-income ridership and/or population on an affected service is equal to or greater than five percent compared to the transit system's low-income and non-low income ridership⁵ and/or population.

³ The determination of the transit system and an affected route's minority and/or low-income ridership will be derived from the most recently completed, statistically valid regional on-board origin/destination survey.

⁴ The determination of the potential ridership for service expansion or the addition of a new service will be derived from the most recent American Community Survey data for the census tract or census block group surrounding the expanded route or new route.

⁵ The transit system's ridership is separated into Local Bus Service (local fixed bus routes, key local service, light rail, streetcar and circulator bus service) and Express/RAPID Service (commuter bus service). The affected service would be compared to the overall transit system's ridership by Local Bus Service or Express/RAPID Bus Service.

Disproportionate Burden Impact

If Valley Metro or the City of Phoenix finds that low-income populations or riders would experience disproportionate burden impacts from the proposed service change(s), steps will be taken to avoid, minimize or mitigate impacts where practicable, in accordance with FTA Circular 4701.1B. Valley Metro or the City of Phoenix will also describe alternatives available to low-income populations affected by the proposed service change(s). However, since low-income populations are not a protected class under Title VI of the Civil Rights Act of 1964, failure to complete this analysis will not result in a finding of noncompliance under Title VI.

SECTION 7.7 MAJOR SERVICE CHANGE EXISTING ROUTES ANALYSIS

The system's overall ridership is 49 percent minority and 51 percent non-minority. If Route A's ridership (based on the Origin & Destination survey) is 55 percent minority and 45 percent non-minority, then the minority group would bear 55 percent of the burden while the non-minority group would bear 45 percent of the burden. This results in a disparate impact to the minority group because it would bear 6 percent more than its expected share (55 percent of the burden compared to 49 percent of the overall ridership [55 – 49 = 6]); Conversely, the non-minority group bears 6 percent less than its expected share (45 percent burden compared to 51 percent of the overall ridership [45 – 51 = -6). Applying the 5 percent disparate impact policy, this situation constitutes a disparate impact.

SECTION 7.8 MAJOR SERVICE CHANGE ROUTE ADDITION/EXPANSION ANALYSIS

The analysis for the expansion of an existing route or the addition of a new route follows the same methodology as the analysis for changes to an existing route. However, because there would be no Origin & Destination (O&D) survey data for the area of the new or expanded route, census data around the route would be added instead. *(Table 16)*

| Category | Action | Sub Action | Evaluation Method |
|------------------------------|--------------|--------------------------|-----------------------------|
| Service Level ^a | Reduction | on Not Applicable | |
| Change | Expansion | Not Applicable | O/D⁵ Data |
| Route Length | Reduction | Not Applicable | O/D Data |
| | Expansion | Not Applicable | Census Data |
| | Reduction | Not Applicable | O/D Data |
| Route Alignment Change | Expansion | Not Applicable | O/D Data and Census Data |
| | Modification | Eliminated Segment(s) | O/D Data and Census Data |

TABLE 16: EQUITY ANALYSIS DATA

| Category | Action | Sub Action | Evaluation Method |
|----------------------|---------------|----------------------------|--------------------------|
| | | Segment(s) to New Areas | Census Data |
| | Elimination | Not Applicable | O/D Data |
| New Route | New Route | Not Applicable | Census Data |
| Fare Media Access | Modifications | Not Applicable | O/D Data Census Data |

^a Service Level – Refers to the span of service (hours of operation), days of operation, trips, and headways (service frequencies) for a transit route or the regional transit system.

^b Origin/Destination Survey Data

SECTION 7.9 MAJOR SERVICE CHANGE SERVICE EXEMPTIONS

The major service change thresholds exclude any changes to service that result from the following:

- <u>Experimental, Pilot or Demonstration</u> These services may be instituted for up to 12 cumulative months without performing a Title VI equity analysis. If an experimental, pilot or demonstration service is to be operated for more than 12 cumulative months, a Title VI equity analysis must be completed before the end of the first 12 months of operation Experimental, pilot or demonstration services that are modified and continue beyond 12 cumulative months are considered a continuation of the same service and are subject to a Title VI equity analysis. To be considered a new experimental, pilot or demonstration service, the service must not have operated for 12 consecutive months.
- <u>Minor Headway Adjustments</u> Headways for transit routes adjusted by up to 5 minutes during peak hour periods, and by up to 15 minutes during non-peak hour periods.
- <u>New Transit Service "Break-In" Period</u> Adjustments to service frequencies and/or span of service for new transit routes that have been in revenue service for less than 365 days.
- <u>Other Service Providers or Agencies</u> Actions of other service providers or public agencies that administer or provide transit services that are not the responsibility of Valley Metro or the City of Phoenix.
- <u>Emergency Service and Service Responding to Natural or Catastrophic Disasters</u> Service changes implemented in response to forces of nature such as earthquakes, wildfires, pandemics, or other natural disasters; human-caused catastrophic events; or other disruptions that may require the suspension or expansion of scheduled transit service for public safety, financial or technical reasons.
- <u>Service Responding to Auxiliary Transportation Infrastructure Failures</u> Service changes implemented in response to failures of auxiliary transportation infrastructure such as vehicular bridges, highway bridge overpasses, tunnels or elevated highways that require the suspension of transit service.

- <u>Overlapping Services</u> A reduction in revenue miles on one line that is offset by an increase in revenue miles on the overlapping section of an alternative transit route (an overlapping section is where two or more bus routes or rail lines share the same alignment, stops or stations for a short distance).
- <u>Seasonal and Special Event Service</u> Changes to bus service levels on routes to accommodate seasonal ridership changes, as well as temporary dedicated bus routes or increased service frequencies put in place to serve event activities or mitigate traffic congestion caused by activities such as road construction.
- <u>Temporary Route Detours</u> Short-term changes to a route due to road construction, routine road maintenance, road closures, emergency road conditions, fiscal crisis, civil demonstrations, or other uncontrollable circumstance.

SECTION 7.10 MAJOR SERVICE CHANGE DEFINITIONS

<u>Disparate Impact</u> – A facially neutral policy or practice that has a disproportionately adverse effect on minority riders or populations within the service area.

<u>Disparate Treatment</u> – An action that results in minority riders or populations being treated differently than others because of their race, color and national origin.

<u>Disproportionate Burden</u> – A facially neutral policy or practice that has a disproportionately adverse effect on low-income riders or populations within the service area.

<u>Express Transit Service</u> – Includes Valley Metro designated express bus and RAPID bus services.

<u>High-Capacity Transit (HCT)</u> – A transit facility or service that operates at a consistent, high frequency of service.

<u>Local Transit Service</u> – Includes light rail transit, streetcar, local fixed-route bus, local limited-stop bus and circulator/shuttle bus services.

<u>Low-income Person</u> – A person whose median household income is at or below 150 percent of the U.S. Department of Health and Human Services poverty line.

<u>Low-income Areas</u> – A census tract or other geographically defined area that has a higher percentage of low-income persons (as defined above) than the overall average percentage of low-income persons in the route service area.

<u>Minority Person</u> – A person who is classified as American Indian and Alaska Native, Asian, Black or African American, Hispanic or Latino, Native Hawaiian or Other Pacific Islander, as defined in the FTA Title VI Circular.

<u>Minority Populations</u> – A readily identifiable group of minority persons who live in geographic proximity to residential land use areas within census tracts where the percentage of minority persons is higher than the average Valley Metro service area.

<u>Minority Route</u> – A route with at least 1/3 of its total revenue miles within a census block, block group, or traffic analysis zone(s) where a percentage of the minority population exceeds the percentage of minority population in the transit service area, as defined in the FTA Title VI Circular. In cases where ridership does not reflect the characteristics of

the census block, block group, or traffic analysis zone, recipients may supplement this service area data with route-specific ridership data.

<u>Route-level</u> – Refers to the geographic level of analysis at the route alignment level, by which the performance of a transit route is measured for equity.

<u>Route Service Area</u> – A three-quarter-mile radial buffer on either side of a transit route's alignment.

<u>Service Level</u> –The span of service (hours of operation), days of operation, number of trips, and headways (service frequencies) for a transit route or the regional transit system.

<u>Service Span</u> – The span of hours over which service is operated (e.g., 6 a.m. to 10 p.m.). The service span may vary between weekdays, Saturdays, and Sundays.

<u>System-wide</u> – Refers to the geographic level of analysis by which the performance of the entire transit system is measured for equity.

<u>Transit Service Area</u> –For local bus service, the service area is defined as a three-quartermile buffer around the transit system. For express/RAPID service, it is a three-mile-buffer around park-and-ride and transit facilities.

<u>Transit System</u> – A coordinated urban network of scheduled public passenger modes, including fixed-route local and express buses, light rail, streetcar transit, bus rapid transit, and circulator bus services, providing mobility for people from one place to another.

SECTION 7.11 PUBLIC PARTICIPATION PROCEDURES

For all proposed service changes, Valley Metro and/or the City of Phoenix will conduct public outreach as outlined in the Public Participation Plan Section 2.6.

SECTION 7.12 SERVICE EQUITY ANALYSIS

Service Equity Analysis conducted between October 2021 and April 2024 are included in this section.

SECTION 7.13 FARE EQUITY POLICY OVERVIEW

The purpose of the Fare Equity Policy is to establish a threshold for determining whether potential changes to existing transit fares, by transit mode and/or fare media will have a discriminatory impact based on race, color, or national origin. It also assesses whether a potential fare adjustment will have a disproportionately high or adverse impact on minority and/or low-income populations.

If the availability of or access to fare media is impacted, such as by the addition or removal of sales channels, it will be evaluated under the provisions of the Major Service Change and Service Equity Policy. Any changes involving the pricing of fare media will be evaluated according to the sections below.

SECTION 7.14 FARE EQUITY POLICY STANDARDS

Federal law requires the City of Phoenix and Valley Metro to evaluate all fare changes, regardless of the number of increases or decreases, as outlined in FTA Circular 4702.1B, effective October 1, 2012. To comply with 49 CFR Section 21.5(b)(a), 49 CFR Section 21.5(b)(7) and Appendix C to 49 CFR Part 21, recipients must develop procedures for analyzing all fare changes to determine whether the proposed fare change(s) will have a discriminatory impact. This analysis must be done prior to implementation of any fare adjustments.

The purpose for conducting fare change analyses before implementation is to determine whether a proposed change will have a disparate impact on minority users and/or a disproportionate burden on low-income riders. The standard method for measuring disparate and disproportionate impacts involves comparing the proportion of persons in a protected class (minority and low-income—see definition in Section 7.10) to the overall users that are affected by the proposed fare adjustment(s).

To analyze the proposed fare changes, FTA Circular 4702.1B requires Valley Metro and the City of Phoenix to develop a Disparate Impact Policy and a Disproportionate Burden Policy for measuring potential disparate impacts and disproportionate burdens resulting from the proposed fare adjustment(s). Valley Metro and the City of Phoenix have coordinated on the development of these two policies in accordance with FTA Circular 4702.1B.

The following section identifies the data that will be used to conduct an analysis.

SECTION 7.15 FARE EQUITY DATA ANALYSIS

All proposed increases or decreases in fares for the entire system or specific transit modes (such as local bus service, circulator service, Express and RAPID bus service, light rail service and streetcar service) or changes to fare media (such as single pass, all-day pass, 31-day pass or other multiday passes, including mobile fares) are required to be analyzed. Information generated from ridership surveys (O&D survey) will be used to identify ridership by transit mode and fare media to determine whether minority and/or low-income riders would be disproportionately impacted by the proposed fare and/or fare media changes. Census data cannot to be used because it does not indicate what type of payment or type of fare media people are using. The following process shall be used to conduct the analysis:

- Determine the numbers and percentage of riders for each fare media and for each transit mode being changed;
- *Review all the fares before and after the proposed change;*
- Compare the differences for each particular fare media between minority riders and non-minority riders and between low-income riders and non-low-income riders; and
- Compare the differences for each particular fare media between local and express services, and between minority riders and non-minority riders, and between low-income riders and non-low-income riders.

SECTION 7.16 FARE EQUITY DISPARATE IMPACT POLICY

When there is any fare adjustment, Valley Metro and the City of Phoenix will compare the percentage change between minority riders and non-minority riders. A fare adjustment is considered to have a disparate impact when the absolute difference results in minority riders bearing a rate change that is equal to or greater than 5 percent as compared to non-minority riders.

Disparate Impact

If Valley Metro or the City of Phoenix finds that minority riders experience disparate impact(s) from the proposed fare adjustments, steps will be taken to avoid, minimize, or mitigate this disparate impact. It is possible adjust the fare adjustments to avoid disparate impacts. Once the fare(s) have been adjusted another analysis must be conducted to determine if the changes have removed the disparate impact.

If Valley Metro or the City of Phoenix chooses to not alter the proposed fare adjustments despite the disparate impact, or if even after a revision, minority riders continue to bear a disproportionate share of the proposed fare change, Valley Metro or the City of Phoenix may implement the proposed fare change only if, pursuant to FTA Circular 4702.1B:

- A substantial legitimate justification for the proposed fare change(s) exists, and
- There are no alternative(s) that serve the same legitimate objectives with less of a disproportionate impact on minority populations or riders.

Note that to demonstrate this, Valley Metro or the City of Phoenix must consider and analyze alternatives to determine whether the alternatives would have less of a disparate impact on minority users. Then the least discriminatory alternative must be implemented.

SECTION 7.17 FARE EQUITY DISPROPORTIONATE BURDEN POLICY

When there is any fare adjustment, Valley Metro and the City of Phoenix will compare the percent change for each fare adjustment between low-income riders and non-low-income riders. A fare change is considered a disproportionate burden when the absolute difference results in low-income riders experiencing a rate change that is equal to or greater than 5 percent compared to non-low-income riders.

Disproportionate Burden Impact

If Valley Metro or the City of Phoenix finds that low-income riders experience a disproportionate burden from the proposed fare adjustment(s), steps should be taken to avoid, minimize, or mitigate these impacts were practicable, in accordance with FTA Circular 4701.1B, Valley Metro or the City of Phoenix will also describe alternatives available to low-income riders affected by the proposed fare adjustment(s).

SECTION 7.18 FARE EQUITY POLICY EXEMPTIONS

- Fares charged for demand-response service.
- Temporary or promotional fares lasting 6 or fewer months.

SECTION 7.19 FARE EQUITY POLICY DEFINITIONS

Disparate Impact – A facially neutral policy or practice that has a disproportionately adverse effect on minority riders or population of the service area.

Disparate Treatment – An action that results in circumstance in which minority riders or populations are treated differently than others because of their race, color or national origin.

Disproportionate Burden – A facially neutral policy or practice that has a disproportionately adverse effect on low-income riders or population of the service area.

Express Transit Service – Includes Valley Metro-designated Express bus and City of Phoenix RAPID bus services.

Fare Media – The type of fare media that Valley Metro and the City of Phoenix offer or plan to offer transit passengers (single ride fare, all-day fare, multiday fare, mobile fare, Express and RAPID bus fare).

High-capacity Transit – A transit facility or service that operates at a consistent, high frequency of service.

Local Transit Service – Includes light rail transit, streetcar and local fixed-route bus, local limited stop bus and circulator/shuttle bus services.

Low-income Person – A person whose median household income is at or below 150 percent of the U.S. Department of Health and Human Services poverty line.

Low-income Areas – A census tract or other geographic bound area that has a higher percentage of low-income persons (defined above) than the overall average percentage pf low-income persons in the route service area.

Minority Person – A person who is American Indian or Alaska Native, Asian, Black or African American, Hispanic or Latino, Native Hawaiian or Pacific Islander, as defined in the FTA Title VI Circular.

Minority Populations – A readily identifiable group of minority persons who live in geographic proximity-residential land use areas within census tracts where the percentage of minority persons is higher than the Valley Metro service area coverage.

Minority Route – A route that has at least one-third of its total revenue miles in a census block or block group, or traffic analysis zone, with percentage of minority population that exceeds the percentage of minority population in the transit service are, as defined in the FTA Title VI Circular. A recipient may supplement this service area data with route-specific ridership data in cases where ridership does not reflect the characteristics of the census block, block group or traffic analysis zone.

Route-level – Reference to the geographic level of analysis at the route alignment level by which the performance of the transit route is measured for equity.

Route Service Area – A three-quarter mile radial buffer on either side of a transit route's alignment

SECTION 7.20 FARE EQUITY POLICY PUBLIC PARTICIPATORY PROCEDURES

For all proposed fare changes, Valley Metro and/or City of Phoenix will conduct public outreach as outlined in the Public Participation Plan.

SECTION 7.21 FARE EQUITY ANALYSIS

Since the last triennial Title VI Program plan submittal, the City of Phoenix has <u>not</u> implemented any fare changes.

CHAPTER 8: SECTION 5310 GRANT PLANNING AND ADMINISTRATION

SECTION 8.1 5310 GRANT PROGRAM PLANNING OVERVIEW

In accordance with FTA Circular 4702.1B, Chap V-2, Sec 3, the City of Phoenix is committed to ensuring the 5310-planning process complies with FTA Title VI regulations.

Section 5310 Grant: The FTA Section 5310 Grant Program, Enhanced Mobility of Seniors and Individuals with Disabilities is a grant program that provides and strengthens the transportation services available to meet the mobility needs of seniors and individuals with disabilities. It is recognized that these populations often have transportation needs that are not adequately met by personal vehicles or public transportation, and require specialized assistance to access services, employment, and medical care. All Section 5310 projects must provide service to seniors (65 years and over) and/or persons with disabilities of all ages.

SECTION 8.2 5310 GRANT PLANNING RESPONSIBILITIES

As designated by the Governor of the State of Arizona, the City of Phoenix administers Federal Transit Administration funds for large, urbanized areas (population greater than 200,000) within the Maricopa County region. Currently, this includes projects within the Phoenix-Mesa-Scottsdale and Phoenix West-Goodyear-Avondale urban areas. The City of Phoenix ensures all subrecipients comply with Federal requirements.

The City of Phoenix administers the Section 5310 Enhanced Mobility of Seniors and Individuals with Disabilities Program, as well as all other FTA funds passed through to subrecipients without regard to race, color, or national origin. This ensures that minority populations are not being denied the benefit of or excluded participation in these programs.

The Maricopa Association of Governments (MAG) serves as the regional Metropolitan Planning Organization (MPO) for Maricopa County in the State of Arizona. In conjunction with the City of Phoenix, MAG is responsible for coordinating the Human Services Coordination Transportation Planning (HSCTP) process and administering the pre-award regional competitive process for the grant program.

The goal of the HSCTP is to identify the transportation needs of individuals with disabilities, older adults, minorities, and persons with low income. Plans are developed in collaboration with a diverse group of stakeholders including transportation and human services providers, the metropolitan planning organization, local governments, and state agencies. Specifically, the HSCTP creates a comprehensive inventory of service providers; establishes a formal process to build sub-regional collaborations focused on improving coordination efforts within the region; establishes regionally focused strategies as a priority for funding under specified FTA programs; and lays the foundation for considering more expansive coordination strategies in future years.

SECTION 8.3 DESCRIPTION OF THE PLANNING PROCESS

As documented in the City of Phoenix's Program Management Plan, the City of Phoenix and MAG have developed a process within the Human Services Coordination Transportation Planning Program that helps identify and capture demographic information on agencies who serve minority populations. MAG is responsible for notifying eligible local entities of funding availability, grant application workshop opportunities and has established a technical committee, the Elderly and Persons with Disabilities Transportation (EPDT) Committee that is responsible for reviewing, scoring, and providing recommendations on funding projects.

Public notifications of all 5310 program activities are advertised on MAG's website at <u>https://www.azmag.gov/Committees/Technical-Committees/Elderly-and-Persons-</u> <u>with-Disabilities-Transportation-Committee</u>. MAG forwards notices of all workshops via email to stakeholders of the Human Services Coordination Transportation Planning program. MAG also utilizes the GovDelivery system to increase public outreach to members of the community.

SECTION 8.4 5310 GRANT PROGRAM ADMINISTRATION

In accordance with FTA Circular 4702.1B, Chap V-3, Sec 4, the City of Phoenix is committed to ensuring the 5310-administration process complies with FTA Title VI regulations.

Pre-Award Program Administration:

The City of Phoenix follows an application process administered by MAG to pass through FTA financial assistance to subrecipients in a non-discriminatory manner. MAG conducts an annual regional competitive process for the Section 5310 grant program. The application process and procedures are extensively documented and publicized in both the Phoenix-Mesa-Scottsdale and Phoenix West-Goodyear-Avondale Urban Area Handbook & Program Guidelines, City of Phoenix Program Management Plan, as well as application materials that are updated and disseminated during each application cycle. MAG is responsible for notifying eligible local entities of funding availability and has established the Elderly and Persons with Disabilities Transportation (EPDT) Committee, a technical committee.

MAG, the EPDT Committee and the City of Phoenix work in conjunction to develop project selection criteria, determining applicant eligibility. The EPDT committee reviews, scores, and recommend projects for funding. The recommended projects are then forwarded through the MAG committee process for recommendation and approval by the MAG Regional Council, which consist of elected officials from 27 cities and towns, three Native nations, Maricopa County, and portions of Pinal County member agencies. The recommended projects are ultimately submitted to the City of Phoenix, the designated recipient, for final approval.

Post Award Program Administration:

The City of Phoenix is responsible for overseeing the 5310 program post-award functions, which includes funding projects such as capital equipment purchases (predominately

accessible van and bus replacements), reimbursement of staffing and training cost under mobility management, reimbursement of preventative maintenance cost, and reimbursement of operating expenses like driver salaries, fuel and insurance. The City procures capital equipment on behalf of the subrecipients in accordance with FTA and City procurement regulations. Additionally, the City provides technical assistance and guidance to subrecipients, and conducts compliance reviews to ensure adherence to all FTA regulations, including Title VI.

8.5 AWARD PROCESS

The Award Process is based on a ranking of applications against pre-determined evaluation criteria in line with the goal and priorities of each grant program identified at the federal and local/regional level. Awards are made initially based on application requests and ability of applicants to meet these pre-determined criteria. After initial awards are determined, final award amounts are developed by considering the Title VI minority and protected classes' populations by service area.

In regard to any award adjustments based on the evaluation of Title VI categories, for 5310, this is only done if there is not a solid, justifiable policy decision (either made at the local/regional or federal level) that supports the reason the discrepancy between the awarded amounts of funding and the number of minorities in a given population area. An alteration of the award or reconsideration of the information and type of award to be made is completed if there is a potential adverse effect that not funding a particular project or program would cause and the application/applicant meets the baseline threshold and evaluation criteria requirements of the 5310 program.

8.6 ASSISTANCE TO POTENTIAL SUBRECIPIENTS

MAG and the City of Phoenix offer a variety of tools to assist potential subrecipients with grant and Title VI requirements. MAG has developed a mapping tool that is available to all potential applicants to create service area maps, as well as minority population data. The City of Phoenix has provided a dedicated email address to respond to Section 5310 inquires available to potential and current subrecipients, the email is Section5310@phoenix.gov.

MAG, with the support of the City of Phoenix, provides outreach and training regarding these documented procedures to explain the requirements of the grant program and how new applicants can become eligible for potential funding. This public information provided notates all requirements for Title VI distribution of funding and applicants are notified that financial assistance is awarded in a non-discriminatory manner.

8.7 RECORD RETENTION

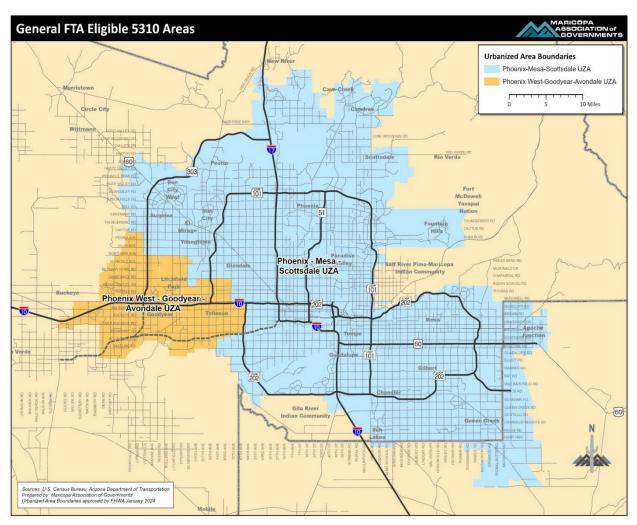
Files are maintained in collaboration with MAG. MAG records all information on a priority listing and provides the listing to the City of Phoenix Grants Section for all planning and administration documentation. Grant management staff maintains the files for three years after grant or project completion. The City of Phoenix, Compliance Section maintains all Title VI program plans.

SECTION 8.8 5310 GRANT DEMOGRAPHICS MAPS

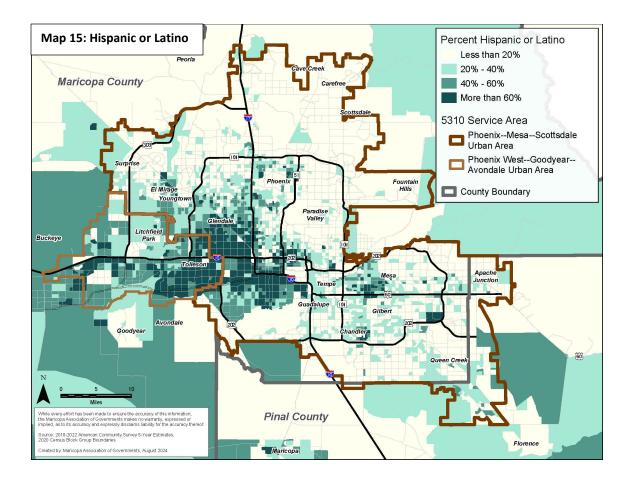
Maricopa Association of Governments (MAG) Regional Analytics Division currently makes available a free online service area mapping tool for applicants to create maps of their service area as required by the Section 5310 application. Additionally, MAG provides a free online Arizona Demographic viewer tool which allows users to overlay demographic data, such as the percentage of minority and non-minority populations as identified by the Census or American Community Survey, at the Census Tract level.

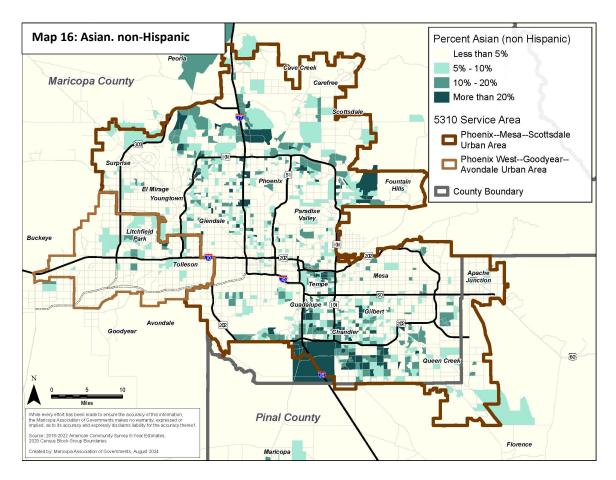
The following Demographic maps for the populations are provided below.

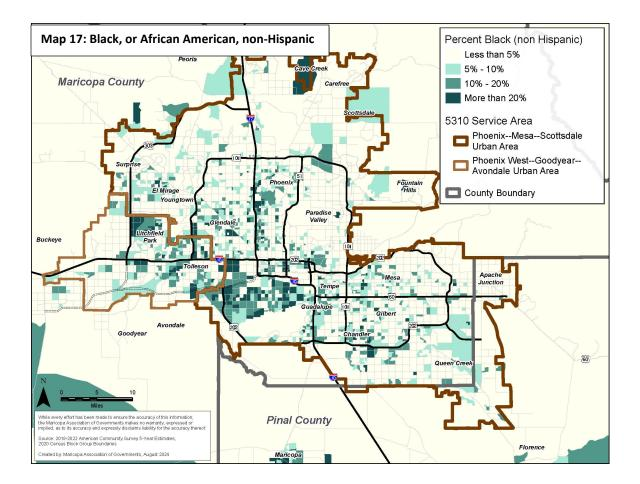
- Map 14: Section 5310 Grant Service Area
- Map 15: Hispanic or Latino
- Map 16: Asian
- Map 17: Black or African American
- Map 18: Hawaiian and Other Pacific Islander
- Map 19: Two or More Races
- Map 20: American Indian and Alaska Native
- Map 21: Other
- Map 22: White

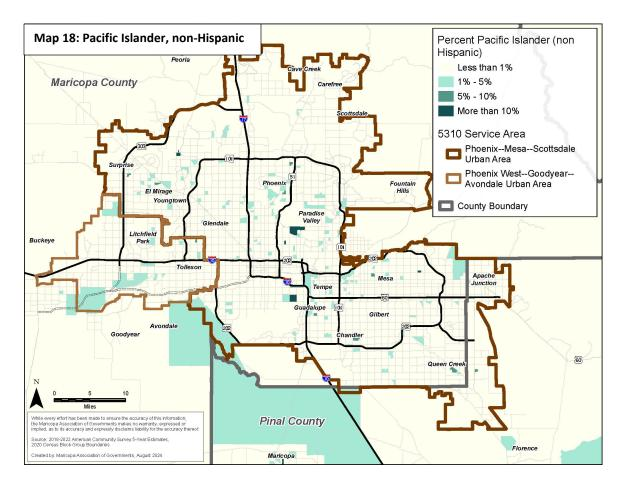


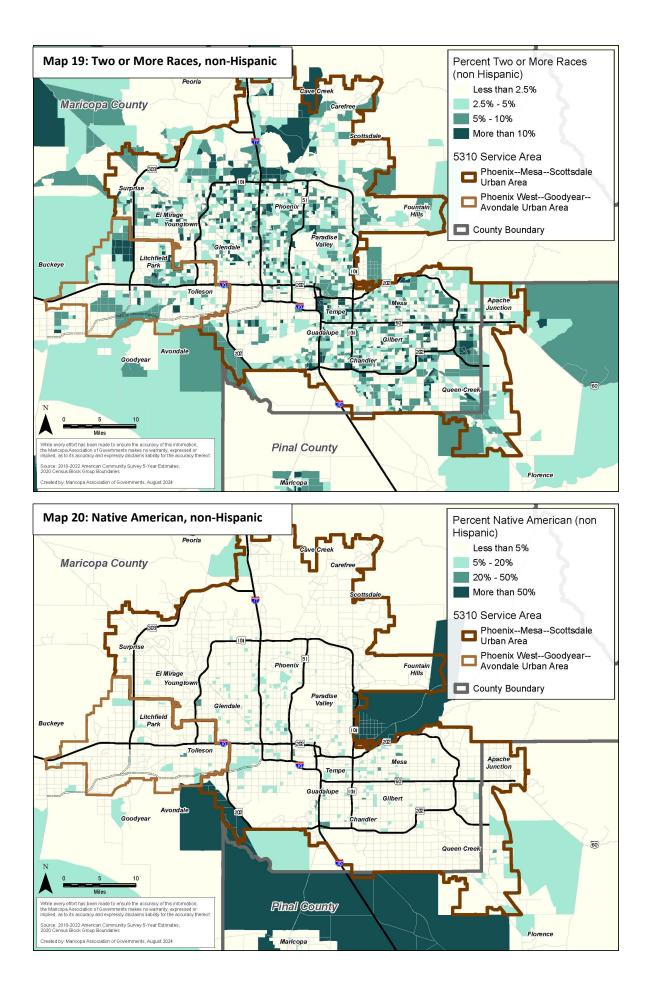
MAP 14: SECTION 5310 GRANT SERVICE AREA

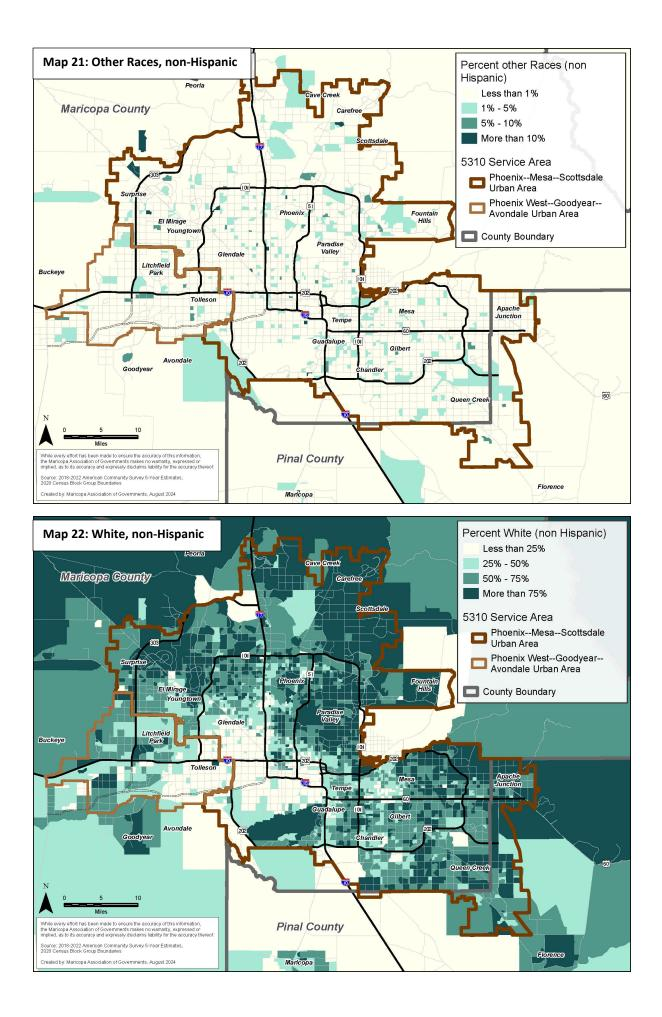












8.9 DEMOGRAPHIC ANALYSIS

Based on the maps and other information provided from the U.S. Census Bureau or American Community Surveys, the City of Phoenix conducts an analysis that evaluates the impacts of distribution of State and Federal funds in the aggregate for public transportation purposes. MAG posts the aggregate maps on the MAG website under the Section 5310 Human Services Transportation page.

Steps in the analysis process include:

- 1. MAG creates a heat map indicating the minority populations based upon US Census and American Community Survey data within the urbanized area boundaries and including an aggregate outline of the areas served by the subrecipients who were awarded grants.
- 2. Utilizing the map of the Section 5310 awarded nonprofits service coverage are compared within the Phoenix-Mesa urbanized area.
- 3. Evaluate any disparate impacts determined by the area of service coverage within the minority populations service area by evaluating the percent of total awards given within the service area to the percent of requested dollars by minority and non-minority.
- 5. Evaluate any disparate impacts based on these areas determined.
- 6. MAG also considers individual impacts of the different Title VI and non-Title VI protected classes to ensure that no individuals areas are disparately impacted.

Disparate impact is a negative adverse effect for a community of people that may not receive a transportation service if an applicant's request is not funded.

City of Phoenix City Council Formal Meeting September 18, 2024

Legislative File Meeting Minutes - Item #73



City of Phoenix

Meeting Location: City Council Chambers 200 W. Jefferson St. Phoenix, Arizona 85003

Results

City Council Formal Meeting

| Wednesday, September 18, 2024 | 2:30 PM | phoenix.gov |
|--------------------------------------------------------|--------------------------------------------|-------------|
| ***Once finalized, the approved min permanent recor | utes will supersed rd of this meeting a | |
| CALL TO ORDER AND ROLL CALL | | |
| MINUTES OF MEETINGS | | |

1 For Approval or Correction, the Minutes of the Formal Meeting on February 1, 2023

This item was approved.

2 For Approval or Correction, the Minutes of the Formal Meeting on May 3, 2023

This item was approved.

3 For Approval or Correction, the Minutes of the Formal Meeting on June 14, 2023

This item was approved.

BOARDS AND COMMISSIONS

4 Mayor and Council Appointments to Boards and Commissions

This item was approved.

LIQUOR LICENSES, BINGO, AND OFF-TRACK BETTING LICENSE APPLICATIONS

5 Liquor License - Special Event - Our Lady of Czestochowa Roman Catholic Parish Phoenix

This item was recommended for approval.

6 Liquor License - Special Event - Tender Little Hearts Mini Tales

This item was recommended for approval.

7 Liquor License - Center Court Pickleball Club

| City Co | uncil Formal Meeting | Results | September 18, 2024 |
|---------|----------------------------------------------------------------------------------|-----------------------------------|--------------------|
| | This item was recommer | ided for approval. | |
| 8 | Liquor License - Special Event - St. Luke Roman Catholic Parish Phoenix | | |
| | This item was recommended for approval. | | |
| 9 | Liquor License - Carbon & Salt Taco Shop This item was recommended for approval. | | |
| | | | |
| 10 | Liquor License - Walker's Liquor | | |
| | This item was recommer | ided for approval. | |
| 11 | Liquor License - Special E High School | Event - Xavier College Preparator | y Roman Catholic |
| | This item was recommer | ided for approval. | |
| 12 | Liquor License - Special E Cathedral Phoenix | Event - SS. Simon & Jude Roman | Catholic |
| | This item was recommer | ided for approval. | |
| 13 | Liquor License - Special E | Event - Kiwanis Club of Ahwatuke | e Foundation, Inc. |
| | This item was recommended for approval. | | |
| 14 | Liquor License - Special E | Event - Treasure House | |
| | This item was recommer | ided for approval. | |
| 15 | Liquor License - Americar | ו Way Pasta | |
| | This item was recommer | ided for approval. | |
| 16 | Liquor License - Foothills | Beer & Wine | |
| | This item was recommer | ided for disapproval. | |
| 17 | Liquor License - Special E | Event - Network of Executive Won | nen in Hospitality |
| | This item was recommer | ided for approval. | |
| 18 | Liquor License - Special E | Event - The Walter Hive | |
| | This item was recommer | ided for approval. | |
| 19 | Liquor License - Industry | Standard | |
| | This item was recommer | ided for approval. | |
| 20 | Liquor License - Special E | Event - Alwun House Foundation | (10/4/24) |
| | This item was recommer | ided for approval. | |

| 21 | Liquor License - Special Event - Alwun House Foundation (10/26/24) |
|------|--------------------------------------------------------------------------------------------------------|
| | This item was recommended for approval. |
| 22 | Liquor License - Special Event - Alwun House Foundation (2/7/25) |
| | This item was recommended for approval. |
| 23 | Liquor License - Special Event - Alwun House Foundation (2/14/25) |
| | This item was recommended for approval. |
| 24 | Liquor License - Special Event - Alwun House Foundation (2/21/25) |
| | This item was recommended for approval. |
| 25 | Liquor License - Special Event - Girl Scouts - Arizona Cactus - Pine Council, Inc. |
| | This item was recommended for approval. |
| 26 | Liquor License - Special Event - Horses Help Foundation |
| | This item was recommended for approval. |
| 27 | Liquor License - Special Event - One Love Arizona: Rescue, Advocacy & Sterilization |
| | This item was recommended for approval. |
| 28 | Liquor License - Special Event - Saint Sava Serbian Orthodox Church |
| | This item was recommended for approval. |
| 29 | Liquor License - Special Event - The National Society of Black Sports Professionals Phoenix Chapter |
| | This item was recommended for approval. |
| 30 | Liquor License - Celebrity Theatre |
| | This item was recommended for approval. |
| 31 | Liquor License - Desert Botanical Distillery |
| | This item was recommended for approval. |
| PAYM | ENT ORDINANCE (Ordinance S-51233) (Items 32-37) |

32 National League of Cities

This item was adopted.

33 Jack Doheny Company Inc. (JDC)

This item was adopted.

34 City of Glendale

This item was adopted.

35 Settlement of Claim(s) Drabik v. City of Phoenix

This item was adopted.

36 Settlement of Claim(s) Simon v. City of Phoenix

This item was adopted.

37 Settlement of Claim(s) Warren (Terrell) v. City of Phoenix

This item was adopted.

ADMINISTRATION

38 Customer Engagement Software Contract - EXC 23-003 - Amendment (Ordinance S-51240)

This item was adopted.

39 Acquisition of a Storm Drain Easement South of E. Washington Street and East of State Route 202 (Ordinance S-51239)

This item was adopted.

40 Acquisition of Real Property Along E. Camelback Road Between N. 12th and 16th Streets for Sidewalk Improvements (Ordinance S-51242)

This item was adopted.

41 Acquisition of Real Property for Traffic Safety Improvements at N. 32nd Street and E. Thomas Road, and N. 32nd Street and E. Windsor Avenue (Ordinance S-51278)

This item was adopted.

42 Acquisition of Real Property Located on the Northwest Corner of W. Baseline Road and S. 67th Avenue for Future Fire Station 73 (Ordinance S-51279)

This item was adopted.

43 Acceptance of Easements for Water and Drainage Purposes (Ordinance S-51252)

| | This item was adopted. |
|----|-------------------------------------------------------------------------------------------------------------------------------------------------------------------------|
| 44 | Acceptance and Dedication of a Deed and Easements for Roadway, Public Utility and Sidewalk Purposes (Ordinance S-51253) |
| | This item was adopted. |
| 45 | Real Estate and Brokerage Services for Citywide Projects- RFQ 17-003 - Amendment (Ordinance S-51258) |
| | This item was adopted. |
| 46 | ITB-CLIPS Contract - RFA-24-0143 Request for Award (Ordinance S-51255) |
| | This item was adopted. |
| 47 | Parts Washer Maintenance and Repair Contract - IFB-24-0373 Request for Award (Ordinance S-51256) |
| | This item was adopted. |
| 48 | Ice and Ice Storage - IFB 18-319 - Amendment (Ordinance S-51271) |
| | This item was adopted. |
| 49 | Long Term Disability Program Clinical Consulting Services - RFP BEN 18-07- Amendment (Ordinance S-51257) |
| | This item was adopted. |
| 50 | Affordable Care Act (ACA) Reporting Services- RFP HR 22-018 - Amendment (Ordinance S-51272) |
| | This item was adopted. |
| 51 | Amendments to the City's Combined Classification and Pay Ordinance (S-51144) in Accordance with Human Resources Committee 628 Recommendations (Ordinance S-51280) |
| | This item was adopted. |
| | IUNITY SERVICES |
| 52 | American Rescue Plan Act Phoenix Resilient Food System Program Amendments to Ordinance S-49889 (Ordinance S-51274) |

This item was adopted.

53 Authorization to Amend Federal Community Development Block Grant Construction Loan Agreement, City Contract 85077 with Chicanos Por La Causa (Ordinance S-51251)

This item was adopted. 54 Amend Ordinance to Add Section 18/32 Home Ownership Programs Funding to Accurate Appraisals U.S.A., LLC Contract (Ordinance S-51260) This item was adopted. 55 Property Management Services for Affordable Housing Portfolio Groups A and B - Amendments to Ordinance S-46029 (Ordinance S-51262) This item was adopted. 56 Authorization to Enter Into Contract for Consulting Services for Fiscal Monitoring Request for Proposals Contract Award (Ordinance S-51264) This item was adopted. 57 Poultry Ordinance Amendment (Ordinance G-7300) This item was adopted. 58 Abandoned Shopping Cart Program Retrieval Fee Update (Ordinance S-51261) This item was adopted. 59 Midwest Art Conservation Center's Protecting Public Art Collections Grant (Ordinance S-51275) This item was adopted. 60 Trailhead Custodial Maintenance Services (Ordinance S-51277) This item was adopted. **PUBLIC SAFETY** 61 Letter of Agreement with Mayo Clinic School of Graduate Medical Education for Clinical Experiences (Ordinance S-51235) This item was adopted.

2 Enter into 2024 Readiness Cooperative Agreem

62 Enter into 2024 Readiness Cooperative Agreement with FEMA (Ordinance S-51263)

This item was adopted.

63 Request to Apply for and Accept 100 Club of Arizona's Safety Enhancement Stipend Program Funds (Ordinance S-51268)

This item was adopted.

| City Co | ouncil Formal Meeting | Results | September 18, 2024 |
|-------------------------------------------------------------------------------------------------------------------------|----------------------------------------------------------------|------------------------------------------------------------------------------|--------------------|
| 64 Subrecipient Agreement with Maricopa County for Participation in the Securing the Cities Program (Ordinance S-51276) | | tion in the | |
| | This item was adopted | J. | |
| 65 | Authorization to Enter i Police (Ordinance S-5 ⁻ | nto an Agreement with the United Sta I241) | ates Capitol |
| | This item was adopted | J. | |
| 66 | • • | eement with Valley Metro Rail, Inc. fo ss Video (Ordinance S-51250) | r Public Safety |
| | This item was adopted | J. | |
| 67 | Request to Enter into F (Ordinance S-51266) | Partnership Agreement with Grand Ca | anyon University |
| | This item was adopted | ł. | |
| 68 | | nto an Agreement with the Maricopa ficer Training (Ordinance S-51270) | County Sheriff's |
| | This item was adopted | J. | |
| TRA | NSPORTATION AND INI | RASTRUCTURE | |
| 69 | • | rchitectural and Engineering Support htracts (Ordinance S-51245) | Services for |
| | This item was adopted | J. | |
| 70 | • | ternational Airport Terminal 4 Central eering Services Amendment - AV2100 | • |
| | This item was adopted. | | |
| 71 | | ntification System - Hardware Mainte at for Award (Ordinance S-51248) | nance Contract |
| | This item was adopted | J. | |
| 72 | | ntification System Software Maintena for Award (Ordinance S-51249) | ince Contract - |

This item was adopted.

73 Public Transit Department 2024 Title VI Plan Update

This item was approved.

74 Building Property Management Services Agreement for Public Transit Department (Ordinance S-51237)

This item was adopted.

75 Apply for Federal Transit Administration Pilot Program for Transit-Oriented Development Planning Grant Opportunity for Federal Fiscal Year 2023-24 -Federal Bipartisan Infrastructure Law Funding (Ordinance S-51267)

This item was adopted.

76 AZ Wastewater Industries Inc. Parts and Service RFA 25-FSD-010 - Request for Award (Ordinance S-51236)

This item was adopted.

77 Original Equipment Manufacturer Parts and Service Contract RFA 25-FSD-023 - Request for Award (Ordinance S-51238)

This item was adopted.

78 Evaporation Cooler Maintenance and Repair Contract IFB 24-FMD-042 -Request for Award (Ordinance S-51243)

This item was adopted.

79 Security Access Controls - Request for Agreement (Ordinance S-51244)

This item was adopted.

80 Transportation Funding through Maricopa Association of Governments in Federal Fiscal Year 2025 (Ordinance S-51234)

This item was adopted.

81 56th Street: Thomas Road to Camelback Road - Engineering Services Amendment - ST87210047-1 (Ordinance S-51273)

This item was adopted.

82 Request to Enter into the Development Agreement with Honor Health for a Wastewater Main Project (Ordinance S-51247)

This item was adopted.

83 Water Resources Technical Strategy Development Requirements Contract -RFA 2425-WRD-644 Request for Award (Ordinance S-51254)

This item was adopted.

84 Fire Life Safety Systems Inspection Testing and Repair - IFB 2425-WAD-641

- Request for Award (Ordinance S-51259)

This item was adopted.

85 Liquid Copper Sulfate - IFB-2425-WPP-651 Request for Award (Ordinance S-51265)

This item was adopted.

86 Hauling of Water Sludge and Screening Hauling- IFB
 2122-WPP-351-Amendment Ordinance S-48111 (Ordinance S-51269)

This item was adopted.

PLANNING AND ZONING MATTERS

87 Abandonment of Easement - ABND 230035 - 22600 North 15th Avenue (Resolution 22246)

This item was adopted.

88 Abandonment of Easement - ABND 240030 - 3406 North 97th Drive (Resolution 22245)

This item was adopted.

89 Amend City Code - Official Supplementary Zoning Map 1267 (Ordinance G-7298)

This item was adopted.

90 Amend City Code - Official Supplementary Zoning Map 1268 (Ordinance G-7299)

This item was adopted.

91 Remove/Replace Zoning District - 9th Avenue and Happy Valley Road -Annexation 534 - Northwest Corner of 9th Avenue and Happy Valley Road (Ordinance G-7301)

This item was adopted.

92 Remove/Replace Zoning District - Old 27th Avenue - Annexation 546 - Approximately 325 Feet South of the Southeast Corner of Old 27th Avenue and Baseline Road (Ordinance G-7297)

This item was adopted.

93** ***REQUEST TO WITHDRAW (SEE ATTACHED MEMO) (CONTINUED FROM JUNE 26, 2024) - Amend City Code - Ordinance Adoption - Rezoning

Application Z-87-22-6 (Broadstone 56 PUD) - Approximately 875 Feet South of the Southwest Corner of 56th Street and Van Buren Street (Ordinance G-7234)

This item was withdrawn.

ADD-ON ITEMS

PAYMENT ORDINANCE (Ordinance S-51281) (Item 94)

*94 ***REQUEST TO ADD-ON (SEE ATTACHED MEMO)*** Settlement of Claim(s) Wells v. City of Phoenix

This item was adopted.

REPORTS FROM CITY MANAGER, COMMITTEES OR CITY OFFICIALS

000 CITIZEN COMMENTS

ADJOURN



Report

Agenda Date: 9/18/2024, Item No. 73

Public Transit Department 2024 Title VI Plan Update

Request City Council approval of the City of Phoenix Public Transit Department's (PTD) Title VI Plan update as required by the Federal Transit Administration (FTA). The updated plan will take effect on October 1, 2024, and continue through September 30, 2027.

Summary

As required by Title VI of the Civil Rights Act of 1964, "No person in the United States shall, on the grounds of race, color, and national origin, be excluded from participation in, be denied the benefits of, or be subjected to discrimination under any program or activity receiving federal financial assistance." Accordingly, The FTA requires that all recipients of federal funds document their compliance by submitting an updated Title VI Plan every three years. As the designated recipient of FTA funding for the regional areas surrounding Phoenix, PTD has updated its Title VI Plan in coordination with Valley Metro.

PTD's current Title VI Plan will expire on September 30, 2024. The updated Title VI Plan will remain effective from October 1, 2024, through September 30, 2027. A summary of changes to the Title VI Plan resulting from this update is provided in **Attachment A.**

The Title VI Plan is available to the public on the PTD website or by contacting the department.

Responsible Department

This item is submitted by Deputy City Manager Mario Paniagua and the Public Transit Department.